2024 Media Guide



— PRESENTED BY ——





MUIRFIELD VILLAGE GOLF CLUB • DUBLIN, OHIO

JUNE 3-9, 2024

Table of Contents

Helping the Youth of Ohio	2
Schedule of Events & Broadcasts	3
Tournament Honorees & The Captains Club	4
2024 Memorial Tournament Honorees	5
Memorial Golf Journalism Award Winners	6
2024 Memorial Golf Journalism Award Winner	7
Categories of Player Eligibility	8
Prize Money Distribution Chart	
Memorial Tournament Records	
Tournament Winners, Runners-up	
Golf Course Scorecard	
Tournament Winners' Records	12-13
Tournament Scoring Records	
Tournament Field Records	
Tournament Cut Records	22
Hole-by-Hole Ringer Scores	
Hole Average and Rank by Year	
Round Scoring Summaries by Year	
Top Finishers' Position by Round	
Weather Delays	
Course Changes	
Tournament Yearly Results 1976-2023	
2023 Memorial Tournament	
2022 Memorial Tournament	44-45
2021 Memorial Tournament	46-47
2020 Memorial Tournament	48-49
2019 Memorial Tournament	50-51
2018 Memorial Tournament	52-53
2017 Memorial Tournament	54-55
2016 Memorial Tournament	56-57
2015 Memorial Tournament	58-59
2014 Memorial Tournament	60-61
2013 Memorial Tournament	62-63
2012 Memorial Tournament	64-65
2011 Memorial Tournament	66-67
2010 Memorial Tournament	68-69
2009 Memorial Tournament	70-71
2008 Memorial Tournament	72-73
2007 Memorial Tournament	
2007 Womonar Toarramont	74-75
2006 Memorial Tournament	
	76-77

2003 Memorial Tournament	82-8
2002 Memorial Tournament	84-8
2001 Memorial Tournament	86-87
2000 Memorial Tournament	88-89
1999 Memorial Tournament	90-9′
1998 Memorial Tournament	92-93
1997 Memorial Tournament	94-9
1996 Memorial Tournament	96-97
1995 Memorial Tournament	98-99
1994 Memorial Tournament	. 100-101
1993 Memorial Tournament	. 102-103
1992 Memorial Tournament	. 104-105
1991 Memorial Tournament	. 106-107
1990 Memorial Tournament	. 108-109
1989 Memorial Tournament	
1988 Memorial Tournament	
1987 Memorial Tournament	114-11
1986 Memorial Tournament	
1985 Memorial Tournament	
1984 Memorial Tournament	. 120-12 ⁻
1983 Memorial Tournament	
1982 Memorial Tournament	
1981 Memorial Tournament	. 126-127
1980 Memorial Tournament	
1979 Memorial Tournament	. 130-13′
1978 Memorial Tournament	. 132-133
1977 Memorial Tournament	. 134-13
1976 Memorial Tournament	. 136-137
Player Records	. 138-19
Media Information	198
Tournament Black-and-White Logos	199
Notes	200

The Memorial Tournament...Helping the Youth of Ohio and Beyond



2023 Charity Check Presentation

Pictured left to right: Dan Sullivan (the Memorial Tournament), Tim Robinson (Nationwide Children's Hospital), Lindsey Weatherford (Workday),

Youth is being served in Central Ohio and beyond.

To that worthy endeavor, and true to the hearts of Jack and Barbara Nicklaus, the Memorial Tournament presented by Workday is a regular and enthusiastic contributor.

Each year, a portion of the proceeds from the Memorial Tournament are passed on to Central Ohio charities and beyond. The total contribution has eclipsed \$52 million, with nearly \$37 million going to Nationwide Children's Hospital, which has been a primary beneficiary of the Memorial Tournament since its inception in 1976.

In June 2010, a charitable alliance was announced among the Memorial Tournament, Nationwide Children's Hospital and Nicklaus Children's Health Care Foundation for the benefit and advancement of pediatric care. The 2024 Memorial Tournament will mark the third year in which Stephen and Ayesha Curry's Eat. Learn. Play. Foundation has been a part of that shared vision and will be recognized by the Tournament as a charity beneficiary. As a result, Eat. Learn. Play. receives general support from the Memorial with a portion of the official PGA TOUR event's charitable proceeds benefiting the Oakland, California, based foundation. Furthermore, Nationwide Children's Hospital and Eat. Learn. Play. collaboratively focus on programs and services that provide access to nutritious meals, quality reading resources and support, and safe places for all children to play and be active.

Advancing newborn critical care in the Memorial Tournament NICU is already evident with its family-centered environment that provides the highest quality of medical care for premature and sick infants. As part of the largest neonatal network in the country, the Memorial Tournament NICU is comprised of rigorously trained neonatologists, advanced practice nurses and therapists who utilize an interdisciplinary care approach to diagnose and treat patients suffering from complications of prematurity, complex birth defects, respiratory distress and metabolic diseases. This combined expertise makes the Memorial Tournament NICU at Nationwide Children's one of the finest in the nation.

Eat. Learn. Play. is an Oakland-based public charity dedicated to unleashing the amazing potential of every child. Founded in 2019 by Stephen and Ayesha Curry, Eat. Learn. Play. launched with a focus on improving the lives of kids and families in Oakland, the Bay Area and across the country. Eat. Learn. Play. works to transform the school experience for a generation of students by providing access to nutritious meals, quality reading resources and support, and opportunities to play and be active. Since its launch, Workday and its Co-Founder and Executive Chairman, Aneel Bhusri, have been integral partners and champions of Eat. Learn. Play. They have contributed and helped raise millions of dollars to support various Eat. Learn. Play. programs and initiatives for Oakland youth.









2024 Schedule of Events & Broadcasts

Monday, June 3

- Practice Rounds

Tuesday, June 4

- Practice Rounds
- Family Night presented by Scotts,
 6 p.m., Safari Golf Club

Wednesday, June 5

- Practice Rounds
- Salute to Service Day
- Junior Golf Day
- Workday Golden Bear Pro-Am, 7 a.m.
- Memorial Honoree Ceremony, 2 p.m., Practice Range
- Tournament Tailgate, 3:30 p.m., Champions Pavilion

Thursday, June 6

- First round, 7:30 a.m.*, No. 1 tee

Friday, June 7

- Second round, 7:30 a.m.*, No. 1 tee
- Fore! Fest, 5-10 p.m., Bridge Park, Dublin
- National Anthem and Patriot Parachute Team presentation, 6 p.m., Hole No. 18

Saturday, June 8

- Third round, 9:00 a.m.*
- Fore! Fest, 5-10 p.m., Bridge Park, Dublin

Sunday, June 9

- Final round, 9:00 a.m.*
- Trophy presentation following play
- Play Yellow Sunday (wear yellow to support Nationwide Children's Hospital)
- * Start times approximate. Gates open at 7 a.m. Monday, Tuesday, Thursday and Friday; 6:30 a.m. Wednesday, and 8 a.m. Saturday and Sunday.

TELEVISION

(times EDT*)

Wednesday, June 5

Honoree ceremony, 2-3 p.m., Peacock/GolfChannel.com

Thursday, June 6

Golf Channel, 2–6 p.m. Golf Channel replay, 7–11 p.m., 12–4 a.m.

Friday, June 7

Golf Channel, 2-6 p.m.

Golf Channel replay, 9 p.m.-1 a.m.

Saturday, June 8

Golf Channel, 12:30-2:30 p.m.

CBS Sports, 2:30-6 p.m.

Golf Channel replay, 9 p.m.-1 a.m., 3-7 a.m.

Sunday, June 9

Golf Channel, 12:30-2:30 p.m.

CBS Sports, 2:30-6 p.m.

Golf Channel replay, 8:30 p.m.-12:30 a.m., 2:30-6 a.m.

Monday, June 10

Golf Channel replay, 2-5 p.m.

*Subject to change

RADIO

- PGA Tour radio on SiriusXM channel 92.





- PRESENTED BY -



Memorial Tournament Honorees

1976	Robert T. Jones, Jr.	1996	Billy Casper	2008	Tony Jacklin	2017	Greg Norman
1977	Walter Hagen	1997	Gary Player		Ralph Guldahl		Tony Lema
1978	Francis Ouimet	1998	Peter Thomson		Charles Blair Macdonald		Ken Venturi
1979	Gene Sarazen	1999	Ben Hogan		Craig Wood		Harvie Ward
1980	Byron Nelson	2000	Jack Nicklaus	2009	JoAnne Carner	2018	Hale Irwin
1981	Harry Vardon	2001	Payne Stewart		Jack Burke, Jr.		Jock Hutchison
1982	Glenna Collett Vare	2002	Bobby Locke	2010	Seve Ballesteros		Willie Turnesa
1983	Tommy Armour		Kathy Whitworth	2011	Nancy Lopez	2019	Judy Rankin
1984	Sam Snead	2003	William C. Campbell	2012	Tom Watson	2020-	Nick Price
1985	Chick Evans		Julius Boros	2013	Raymond Floyd	2021	Gene Littler
1986	Roberto De Vicenzo	2004	Lee Trevino	2014	Annika Sorenstam		Ted Ray
1987	Tom Morris, Jr. & Sr.		Joyce Wethered		Jim Barnes	2022	Ben Crenshaw
1988	Patty Berg	2005	Betsy Rawls		Joe Carr		Charlie Sifford
1989	Sir Henry Cotton		Cary Middlecoff		Willie Park, Sr.	2023	Larry Nelson
1990	Jimmy Demaret	2006	Sir Michael Bonallack	2015	Sir Nick Faldo	2024	Juli Inkster
1991	Babe Zaharias		Charlie Coe		Dorothy Campbell		Tom Weiskopf
1992	Joseph C. Dey, Jr.		Lawson Little		Jerome Travers		
1993	Arnold Palmer		Henry Picard		Walter Travis		
1994	Mickey Wright		Paul Runyan	2016	Johnny Miller		
1995	Willie Anderson		Denny Shute		Leo Diegel		
	John Ball	2007	Mae Louise Suggs		Horton Smith		
	James Braid		Dow H. Finsterwald, Sr.				
	Harold Hilton						
	J.H. Taylor						
	·				'		

The Captains Club

The Captains Club, an international group of authorities on the game of golf, has advised on the constitution and conduct of the Memorial Tournament since it was first played in 1976.

One of the Captains' main tasks is to select the person or persons in whose honor the Memorial Tournament is played each year. All members of the Captains Club give their time and advice on an honorary basis, and Memorial founder and host Jack Nicklaus and the Executive Committee are most grateful for their contributions to the Tournament's success.

Members of the Captains Club

Paul Azinger - 1993 Memorial Tournament and PGA Championship winner; winning U.S. Ryder Cup Captain 2008.

Judy Bell – United States Golf Association president 1996-97.

Aneel Bhusri - co-founder, co-chief executive officer and chair of Workday.

O. Gordon Brewer, Jr. – Pine Valley Golf Club president 1998-2010.

A.S. "Sandy" Dawson - Royal & Ancient Golf Club of St. Andrews, Scotland, president 2013-14.

Tim Finchem – PGA TOUR commissioner 1994-2016.

Jim Furyk – winner of 17 PGA TOUR events, including the 2002 Memorial Tournament and 2003 U.S. Open Championship; 2018 U.S. Ryder Cup captain.

Trey Holland – USGA president 2000-02.

Juli Inkster – Winner of 31 LPGA tournaments, including seven major championships; U.S. Solheim Cup team captain.

Hale Irwin - Winner of U.S. Open three times and Memorial Tournament twice; 45 PGA Tour Champions wins.

Tony Jacklin - 1969 British Open and 1970 U.S. Open champion; four-time captain of European Ryder Cup team 1983-89.

Ken Lindsay - PGA of America president 1997-98.

Charles S. Mechem, Jr. – LPGA commissioner 1989-95; Taft Broadcasting CEO 1967-86.

Barbara B. Nicklaus – Recognized as the "First Lady of Golf" and a tireless worker for charitable causes. Andy North – U.S. Open champion 1978, 1985; ESPN golf analyst.

Hisamitsu Ohnishi – Japanese golf course designer; leader in development of Japan Golf Tour.

Gary Player - Winner of nine major championships, one of four golfers to win each modern "Grand Slam" tournament.

Judy Rankin – Winner of 26 LPGA tournaments; television golf analyst; U.S. Solheim Cup winning captain 1996, 1998. Fred S. Ridley – Augusta National Golf Club chair; 1975 U.S. Amateur champion; USGA president 2004-05.

Johann Rupert - Sunshine Tour of South Africa chair; South African Golf Development Board founder and chair.

Carol Semple Thompson - Winner of seven USGA championships; member of record 12 U.S. Curtis Cup teams and two-time winning captain.

Tom Watson – Winner of eight major championships, including British Open five times; two-time Memorial Tournament winner.

Non-Voting Members

Jay Monahan, PGA TOUR commissioner; Mollie Marcoux Samaan, LPGA commissioner; Sellers Shy, CBS Sports lead golf producer; Martin Slumbers, R&A chief executive officer; Seth Waugh, PGA of America chief executive officer; Mike Whan, USGA chief executive officer.

The 2024 Memorial Tournament Honorees

The Memorial Tournament is themed each year around a person who has played golf with conspicuous honor. This was Jack Nicklaus' idea as a contribution to perpetuating the achievements of the game's greatest players. The honoree is selected by the Captains Club, a group of statesmen who act independently of the Tournament organization but who also advise on player invitations and the conduct of the event generally.



JULI INKSTER

At every step along the way to an eventual induction into the World Golf Hall of Fame in 2000, Juli Inkster not only enjoyed success but was a dominating presence in women's golf, a player who exhibited a unique flair to match her immense talent.

Born Juli Simpson on June 24, 1960, in Santa Cruz, Calif., Inkster learned the game at nearby Pasatiempo

Golf Club after her parents moved into a home along the 14th fairway. Inkster, whose father Jack played professional baseball in the 1950s, competed in a number of sports growing up, including track, swimming, softball, basketball and tennis, but as a teenager she picked up golf and the game eventually consumed her. Through countless hours of practice, Inkster became good enough to play for the boys golf team at Harbor Hills High School.

She began to separate herself from her peers while attending San Jose State University. Inkster set a school record with 17 victories and was a three-time All-American, in 1979, '81 and '83. In 1980, she married Brian Inkster, the golf pro at Pasatiempo, and that same year she won the first of three straight U.S. Women's Amateur championships—the first player since Virginia Van Wie in 1934 to capture the title three years running. During that time, Inkster also won the California Amateur and contributed to the triumphant 1982 U.S. Curtis Cup team.

Inkster made a seamless transition to the LPGA Tour in 1983, winning her first tournament in her fifth start. In her first full season in 1984, she was voted LPGA Rookie of the Year after becoming the first rookie to win two major championships in one season, the Nabisco Dinah Shore and the du Maurier Classic. She won 31 times in all, including seven major titles.

The fiercely competitive Inkster captured several of her majors after starting a family, and competitors marveled at her ability to succeed while raising two daughters with Brian.

"Golf is just what I do," Inkster once said. "It's not who I am. Everyone has their own little niche, and I was fortunate to find mine."

Perhaps her most fulfilling season was 1999, when Inkster captured the first of her two U.S. Women's Open titles and the McDonald's LPGA Championship to complete the LPGA career grand slam. Only six women have accomplished the feat.

In 2002, a final-round 66 at Prairie Dunes in Hutchinson, Kan., enabled Inkster, 42, to rally past Annika Sorenstam for her second U.S. Women's Open title. She joined Babe Zaharias as the only women to win two majors after age 40. She added four victories on the LPGA Legends Tour after turning 45.

Inkster played on nine U.S. Solheim Cup teams, compiling a record of 15-12-7, and she captained three teams, winning twice. in 2015 and '17.



TOM WEISKOPF

Tom Weiskopf once said that the game of golf was, "endlessly fascinating" to him and, in turn, he made the game fascinating for others as a top-flight player with an exquisite swing, an accomplished course designer and a television broadcaster.

Weiskopf was born in Massillon, Ohio, on Nov. 9, 1942. His parents, Tom and Eva, were outstanding golfers who

introduced the game to their three children. Tom Sr., a railroad worker, had been a standout amateur in Pennsylvania, while Eva excelled to the point that she played collegiately on men's teams at the College of Wooster and Mount Union.

The Weiskopfs oldest child, Tom began to caddie at age 13 and received his first set of clubs a year later. He learned quickly. After reaching the state tournament three times for Benedictine High School in Cleveland, Weiskopf headed to Ohio State University, where in 1962 he earned All-American honors in his one season with the Buckeyes.

"Unquestionably, the best years of my life were those spent in Columbus, at Ohio State," Weiskopf once said. "Those years gave me the confidence to become successful."

With a golf swing that was described as "a mixture of grace and power," Weiskopf turned pro in 1964 and won the first of his 16 PGA TOUR titles at the Andy Williams-San Diego Open Invitational in 1968. His biggest year came in 1973 when he won five times, including his lone major championship, a wire-to-wire victory in The Open at Troon, in Scotland. Weiskopf called the performance, "the best golf of my life."

Weiskopf competed sparingly on the PGA Tour Champions but posted four victories, among them the 1995 U.S. Senior Open, where he beat fellow Buckeye Jack Nicklaus at Congressional by four shots.

By this time, Weiskopf had transitioned to course design, crediting Nicklaus for getting him started. His body of work includes more than 70 designs or renovations, many in partnership with architect Jay Morrish. He also served as a television analyst for ABC/ESPN and CBS.

Tony Jacklin called Weiskopf "a perfectionist" who expected too much of himself, and Weiskopf agreed that he often was hard on himself, which held him back from accomplishing more. Nevertheless, his peers considered him one of the best in the game.

"When you have a run like Tom had in 1973, there's two ways of looking at greatness," Johnny Miller said. "It's not just always being consistently good, but there's some point in your career where you might have been the best in the world. That's big to me."

Weiskopf died August 20, 2022, in Big Sky, Montana, at the age of 79 after a long bout with pancreatic cancer. Less than a year later, he was voted into the World Golf Hall of Fame.

Memorial Golf Journalism Award

The Memorial Golf Journalism Award was created to honor golf journalists who have made a major contribution to the profession. The recipient each year is chosen by a committee of active and retired golf journalists. Committee members are Jeff Babineau, golf journalist; Bob Baptist, Columbus Dispatch (retired); Jaime Diaz, Golf Digest; Larry Dorman, New York Times (retired); Doug Ferguson, Associated Press; Ron Green Jr., Global Golf Post; Dave Hackenberg, Toledo Blade (retired); Melanie Hauser, golf journalist and author; Ann Liguori, radio, television and print journalist; Jim McCabe, golf journalist; Marino Parascenzo, Pittsburgh Post-Gazette (retired); Jimmy Roberts, NBC Sports; Helen Ross, PGATour.com; Dave Shedloski, Memorial Magazine; Jerry Tarde, Golf Digest; Scott Tolley, golf publicist and former journalist; Gary Van Sickle, golf journalist.

RECIPIENTS

1982 – Bernard Darwin, Herb Graffis, O.B. Keeler, Henry Longhurst, Grantland Rice

1983 - Charles A. Bartlett, Pat Ward-Thomas

1984 - Tom Scott, Herbert Warren Wind

1985 - Charles Price

1986 - Will Grimsley

1987 - Leonard Crawley

1988 – Bob Harlow

1989 - William D. Richardson

1990 - Percy Huggins

1991 - Dick Taylor

1992 – Jack Whitaker

1993 - Peter Dobereiner

1994 - Dan Jenkins

1995 – Jim Murray

1996 – Bob Green

1997 - Furman Bisher

1998 - Michael Williams

1999 – Bob Drum, Ronald Heager, Peter Ryde, Lincoln A. Werden

2000 - Dave Anderson, Renton Laidlaw, Nick Seitz

2001 – Leonard Kamsler, Michael McDonnell, Tom Ramsey, Robert Sommer

2002 - Kave Kessler

2003 – Al Barkow

2004 - Marino Parascenzo

2005 – Jim McKav

2006 - Sadao Iwata

2007 – Frank Chirkinian

2008 - Ken Bowden

2009 - David "Dai" Davies. Tom Place

2010 - Ron Green Sr.

2011 – Art Spander

2012 – Bob Verdi

2013 - Dave Kindred

2014 - Jaime Diaz

2015 - Donald "Doc" Giffin

2016 - John Garrity, Rhonda Glenn

2017 - Jerry Tarde

2018 - Ron Balicki, Larry Dorman

2019 - Peter Alliss

2020 – Jim Nantz

2021 - Tim Rosaforte

2022 - Michael Bamberger

2023 - John Huggan

2024 - Doug Ferguson

2024 Memorial Golf Journalism Award Inductee



Doug Ferguson La Jolla, California (April 5, 1963)

Introduced to golf at an early age, Doug Ferguson seemed destined for a career immersed in the game. But the road to becoming one of the most widely read golf writers in the world took a few turns first

A native of southern California, Ferguson's breakthrough into golf journalism began in Oklahoma. After earning a degree in Spanish at Abilene Christian University in Texas and pondering his career path, he moved with his family to Norman, Oklahoma, and enrolled at the University of Oklahoma. Soon thereafter, he volunteered at the school newspaper, The Oklahoma Daily. His first assignment was a women's volleyball game, "and it just went from there," he said.

An internship with the Associated Press in Oklahoma City in 1987 became a crucial next step. Eventually, he was hired for its Tulsa bureau covering general news. Among his assignments was the bombing of the Alfred P. Murrah Federal Building in 1995. The year prior, Ferguson had gotten his introduction to golf coverage at the PGA Championship at Southern Hills Country Club in Tulsa, won by Nick Price. The following year, he was on the scene at Southern Hills again for the PGA TOUR's season finale, the TOUR Championship.

After being reassigned to Jacksonville, Florida, as the bureau's sportswriter, Ferguson became the full-time AP national golf writer in 1998. He has covered every major championship, important tournament and significant news story in the game ever since. His love of golf has fueled his excellence in covering it.

"It's the best sport to cover," he said. "There's so much personality, so much nuance about it. If you didn't really like golf, there's no way you could do it."

In 2009, Ferguson was one of two recipients of the Associated Press' highest honor, the Gramling Journalism Award. A decade later, he was awarded the PGA of America's Lifetime Achievement Award in Journalism.

Ferguson lives in Jacksonville with his wife, Tiffany. Together they have two daughters, Tess and Brooke, and two grandchildren, Riley and Rudy.



2024 Categories of Eligibility and PGA TOUR Signature Event Overview

2024 PGA TOUR Signature Events are the eight limited-field events featuring top players with increased prize money and FedExCup points (700 points to the winner). (These tournaments were called "Designated Events" in 2023.)

Three player-hosted Signature Events—The Genesis Invitational, Arnold Palmer presented by Mastercard and the Memorial Tournament presented by Workday—feature a 36-hole cut to the top 50 and ties plus any player within 10 shots of the lead. The player-hosted Signature Events feature redistributed prize money, awarding 20 percent to the winner (\$4 million), up from 18 percent. The remaining five Signature Events will have no cut and continue to award 18 percent to the winner.

The 2024 schedule cadence connects events through new eligibility paths. Trending players can earn Signature Event starts, providing all members the chance to qualify and compete alongside the game's best.

Players are eligible for a Signature Event through their highest eligibility category.

June 6-9 Muirfield Village Golf Club, Dublin, Ohio—the Memorial Tournament presented by Workday ELIGIBILITY CRITERIA & PRIORITY RANKING

- 1. Top 50 players from the 2022-2023 FedExCup Playoffs and Eligibility Points List (50)
 - The top 50 players from the prior season's FedExCup points list through the TOUR Championship are eligible for all Signature Events during the current season.
- 2. Next 10 10 highest ranking players from the current season's FedExCup Points List (not already exempt above)
 - The Aon Next 10 includes the top 10 players on the current FedExCup point list, not otherwise exempt via a higher priority category, through the tournament before the next Signature Event.
- 3. Swing 5 Five players earning the most FedExCup points in the swing of events (Charles Schwab Challenge & RBC Canadian Open)
 - The Aon Swing 5 includes the top five FedExCup point earners who accumulate the most FedExCup Points during the swing of tournaments between Signature Events.
 - The top five players that accrue the most points during the swing of events between Signature Events, and who are not otherwise exempt via a higher priority category, are eligible via this category.
- 4. Tournament winners of full field events (if not already captured above)
 - Players who win a PGA TOUR tournament during the current year (excluding Additional Events) are eligible to
 participate in the remaining Signature Events that year, if not otherwise exempt via a higher priority category.
 (i.e., Aon Next 10 or Aon Swing 5)
- 5. Four (4) Sponsor Exemptions
 - Each Signature Event has a certain amount of sponsor exemptions they can grant to players who are not
 otherwise eligible. Sponsor exemptions are earmarked for PGA TOUR members.
- 6. One (1) exemption for the Jack Nicklaus Award Winner—2024 Division I Collegiate Player of the Year
- 7. Any PGA TOUR Member in the top 30 of the Official World Golf Ranking (if not already captured above)
- 8. The Next 10 / Swing 5 / OWGR players will fill in on Monday of Tournament week.


Prize Money Distribution Chart

Total Purse \$20,000,000

Pos	s. Pct.	Amount	2 Tied	3 Tied	4 Tied	5 Tied	6 Tied	7 Tied	8 Tied	9 Tied	10 Tied
	20.000%	4,000,000.00	3,100,000.00	2,533,333.33	2,150,000.00	1,888,000.00	1,700,000.00	1,557,142.86	1,443,250.00	1,349,555.56	1,270,200.00
2	11.000%	2,200,000.00	1,800,000.00	1,533,333.33	1,360,000.00	1,240,000.00	1,150,000.00	1,078,000.00	1,018,250.00	966,888.89	921,600.00
3	7.000%	1,400,000.00	1,200,000.00	1,080,000.00	1,000,000.00	940,000.00	891,000.00	849,428.57	812,750.00	779,555.56	748,800.00
4	5.000%	1,000,000.00	920,000.00	866,666.67	825,000.00	789,200.00	757,666.67	728,857.14	702,000.00	676,444.44	651,800.00
5	4.200%	840,000.00	800,000.00	766,666.67	736,500.00	709,200.00	683,666.67	659,428.57	636,000.00	613,111.11	590,700.00
6	3.800%	760,000.00	730,000.00	702,000.00	676,500.00	652,400.00	629,333.33	606,857.14	584,750.00	563,000.00	543,600.00
7	3.500%	700,000.00	673,000.00	648,666.67	625,500.00	603,200.00	581,333.33	559,714.29	538,375.00	519,555.56	502,500.00
8	3.230%	646,000.00	623,000.00	600,666.67	579,000.00	557,600.00	536,333.33	515,285.71	497,000.00	480,555.56	465,400.00
9	3.000%	600,000.00	578,000.00	556,666.67	535,500.00	514,400.00	493,500.00	475,714.29	459,875.00	445,333.33	431,700.00
10	2.780%	556,000.00	535,000.00	514,000.00	493,000.00	472,200.00	455,000.00	439,857.14	426,000.00	413,000.00	400,600.00
11 12	2.570% 2.360%	514,000.00	493,000.00	472,000.00 430,333.33	451,250.00	434,800.00 401,800.00	420,500.00 389,666.67	407,428.57	395,125.00	383,333.33 356,111.11	371,900.00
13	2.150%	472,000.00 430,000.00	451,000.00 409,500.00	396,000.00	415,000.00 384,250.00	373,200.00	362,500.00	378,142.86 352,000.00	367,000.00 341,625.00	331,444.44	345,500.00 321,600.00
14	1.945%	389,000.00	379,000.00	369,000.00	359,000.00	349,000.00	339,000.00	329,000.00	319,125.00	309,555.56	300,200.00
15	1.845%	369,000.00	359,000.00	349,000.00	339,000.00	329,000.00	319,000.00	309,142.86	299,625.00	290,333.33	281,300.00
16	1.745%	349.000.00	339.000.00	329.000.00	319.000.00	309.000.00	299,166.67	289.714.29	280.500.00	271,555.56	262.800.00
17	1.645%	329,000.00	319,000.00	309,000.00	299,000.00	289,200.00	279,833.33	270,714.29	261,875.00	253,222.22	244,700.00
18	1.545%	309,000.00	299,000.00	289,000.00	279,250.00	270,000.00	261,000.00	252,285.71	243,750.00	235,333.33	227,900.00
19	1.445%	289,000.00	279,000.00	269,333.33	260,250.00	251,400.00	242,833.33	234,428.57	226,125.00	218,888.89	212,400.00
20	1.345%	269,000.00	259,500.00	250,666.67	242,000.00	233,600.00	225,333.33	217,142.86	210,125.00	203,888.89	198,200.00
21	1.250%	250,000.00	241,500.00	233,000.00	224,750.00	216,600.00	208,500.00	201,714.29	195,750.00	190,333.33	185,300.00
22	1.165%	233,000.00	224,500.00	216,333.33	208,250.00	200,200.00	193,666.67	188,000.00	182,875.00	178,111.11	173,600.00
23	1.080%	216,000.00	208,000.00	200,000.00	192,000.00	185,800.00	180,500.00	175,714.29	171,250.00	167,000.00	162,900.00
24	1.000%	200,000.00	192,000.00	184,000.00	178,250.00	173,400.00	169,000.00	164,857.14	160,875.00	157,000.00	153,200.00
25	.920%	184,000.00	176,000.00	171,000.00	166,750.00	162,800.00	159,000.00	155,285.71	151,625.00	148,000.00	144,600.00
26	.840%	168,000.00	164,500.00	161,000.00	157,500.00	154,000.00	150,500.00	147,000.00	143,500.00	140,222.22	137,100.00
27	.805%	161,000.00	157,500.00	154,000.00	150,500.00	147,000.00	143,500.00	140,000.00	136,750.00	133,666.67	130,700.00
28	.770%	154,000.00	150,500.00	147,000.00	143,500.00	140,000.00	136,500.00	133,285.71	130,250.00	127,333.33	124,500.00
29	.735%	147,000.00	143,500.00	140,000.00	136,500.00	133,000.00	129,833.33	126,857.14	124,000.00	121,222.22	118,500.00
30	.700%	140,000.00	136,500.00	133,000.00	129,500.00	126,400.00	123,500.00	120,714.29	118,000.00	115,333.33	112,800.00
31	.665%	133,000.00	129,500.00	126,000.00	123,000.00	120,200.00	117,500.00	114,857.14	112,250.00	109,777.78	107,400.00
32 33	.630% .595%	126,000.00	122,500.00	119,666.67	117,000.00	114,400.00	111,833.33	109,285.71	106,875.00	104,555.56	102,300.00
34	.595%	119,000.00	116,500.00	114,000.00	111,500.00	109,000.00	106,500.00	104,142.86	101,875.00	99,666.67	97,500.00
35	.545%	114,000.00 109,000.00	111,500.00 106,500.00	109,000.00 104,000.00	106,500.00 101,500.00	104,000.00 99,200.00	101,666.67 97,000.00	99,428.57 94,857.14	97,250.00 92,750.00	95,111.11 90,666.67	93,000.00 88,600.00
36	.520%	104,000.00	100,500.00	99,000.00	96,750.00	94,600.00	92,500.00	90,428.57	88,375.00	86,333.33	84,300.00
37	.495%	99.000.00	96.500.00	94.333.33	92,250.00	90.200.00	88,166.67	86.142.86	84,125.00	82.111.11	80.100.00
38	.470%	94,000.00	92,000.00	90,000.00	88,000.00	86,000.00	84,000.00	82,000.00	80,000.00	78,000.00	76,000.00
39	.450%	90,000.00	88,000.00	86,000.00	84,000.00	82,000.00	80,000.00	78,000.00	76,000.00	74,000.00	72,200.00
40	.430%	86,000.00	84,000.00	82,000.00	80,000.00	78,000.00	76,000.00	74,000.00	72,000.00	70,222.22	68,600.00
41	.410%	82,000.00	80,000.00	78,000.00	76,000.00	74,000.00	72,000.00	70,000.00	68,250.00	66,666.67	65,200.00
42	.390%	78,000.00	76,000.00	74,000.00	72,000.00	70,000.00	68,000.00	66,285.71	64,750.00	63,333.33	62,100.00
43	.370%	74,000.00	72,000.00	70,000.00	68,000.00	66,000.00	64,333.33	62,857.14	61,500.00	60,333.33	59,300.00
44	.350%	70,000.00	68,000.00	66,000.00	64,000.00	62,400.00	61,000.00	59,714.29	58,625.00	57,666.67	56,800.00
45	.330%	66,000.00	64,000.00	62,000.00	60,500.00	59,200.00	58,000.00	57,000.00	56,125.00	55,333.33	54,600.00
46	.310%	62,000.00	60,000.00	58,666.67	57,500.00	56,400.00	55,500.00	54,714.29	54,000.00	53,333.33	52,700.00
47	.290%	58,000.00	57,000.00	56,000.00	55,000.00	54,200.00	53,500.00	52,857.14	52,250.00	51,666.67	51,100.00
48	.280%	56,000.00	55,000.00	54,000.00	53,250.00	52,600.00	52,000.00	51,428.57	50,875.00	50,333.33	49,800.00
49	.270%	54,000.00	53,000.00	52,333.33	51,750.00	51,200.00	50,666.67	50,142.86	49,625.00	49,111.11	48,600.00
50	.260%	52,000.00	51,500.00	51,000.00	50,500.00	50,000.00	49,500.00	49,000.00	48,500.00	48,000.00	47,500.00
51	.255%	51,000.00	50,500.00	50,000.00	49,500.00	49,000.00	48,500.00	48,000.00	47,500.00	47,000.00	46,500.00
52	.250%	50,000.00	49,500.00	49,000.00	48,500.00	48,000.00	47,500.00	47,000.00	46,500.00	46,000.00	45,500.00
53	.245%	49,000.00	48,500.00	48,000.00	47,500.00	47,000.00	46,500.00	46,000.00	45,500.00	45,000.00	44,500.00
54	.240%	48,000.00	47,500.00	47,000.00	46,500.00	46,000.00	45,500.00	45,000.00	44,500.00	44,000.00	43,500.00
55 56	.235%	47,000.00 46,000.00	46,500.00 45,500.00	46,000.00 45,000.00	45,500.00 44,500.00	45,000.00 44,000.00	44,500.00 43,500.00	44,000.00 43,000.00	43,500.00 42,500.00	43,000.00 42,000.00	42,500.00 41,500.00
57	.225%	45,000.00	44,500.00	44,000.00	43,500.00	43,000.00	42,500.00	42,000.00	42,500.00	41,000.00	40,500.00
58	.220%	44,000.00	43,500.00	43,000.00	42,500.00	42,000.00	41,500.00	41,000.00	40,500.00	40,000.00	39,500.00
59	.220%	43,000.00	42,500.00	42,000.00	42,500.00	42,000.00	40,500.00	40,000.00	39,500.00	39,000.00	38,500.00
60	.210%	42,000.00	41,500.00	41,000.00	40,500.00	40,000.00	39,500.00	39,000.00	38,500.00	38,000.00	37,500.00
61	.205%	41,000.00	40,500.00	40,000.00	39,500.00	39,000.00	38,500.00	38,000.00	37,500.00	37,000.00	36,500.00
62	.200%	40,000.00	39,500.00	39,000.00	38,500.00	38,000.00	37,500.00	37,000.00	36,500.00	36,000.00	00,000.00
63	.195%	39,000.00	38,500.00	38,000.00	37,500.00	37,000.00	36,500.00	36,000.00	35,500.00	,	
64	.190%	38,000.00	37,500.00	37,000.00	36,500.00	36,000.00	35,500.00	35,000.00	,		
65	.185%	37,000.00	36,500.00	36,000.00	35,500.00	35,000.00	34,500.00	,			
66	.180%	36,000.00	35,500.00	35,000.00	34,500.00	34,000.00					
67	.175%	35,000.00	34,500.00	34,000.00	33,500.00						
68	.170%	34,000.00	33,500.00	33,000.00							
69	.165%	33,000.00	32,500.00								
70	.160%	32,000.00									

Memorial Tournament Records

The highs, lows and other numbers of importance covering the years 1976 through 2023.



John Huston set the Muirfield Village Golf Club course record when he shot 61 during the second round of the 1996 Memorial.

′ ear	Champion (Wins)	Scores	Runner(s)-up	Margii
2023	Viktor Hovland	71-71-69-70–281 (-7)	Denny McCarthy	Playof
2022	Billy Horschel	70-68-65-72–275 (-13)	Aaron Wise	4
2021	Patrick Cantlay (2)	69-67-68-71–275 (-13)	Collin Morikawa	Playof
2020	Jon Rahm	69-67-68-75–279 (-9)	Ryan Palmer	3
2019	Patrick Cantlay	68-69-68-64–269 (-19)	Adam Scott	2
2018	Bryson DeChambeau	69-67-66-71–273 (-15)	Byeong Hun An, Kyle Stanley	Playof
017	Jason Dufner	65-65-77-68–275 (-13)	Rickie Fowler, Anirban Lahiri	3
016	William McGirt	70-68-64-71–273 (-15)	Jon Curran	Playo
015	David Lingmerth	67-65-72-69–273 (-15)	Justin Rose	Playo
014	Hideki Matsuyama	70-67-69-69–275 (-13)	Kevin Na	Playo
013	Matt Kuchar	68-70-70-68–276 (-12)	Kevin Chappell	2
012	Tiger Woods (5)	70-69-73-67–279 (-9)	Andres Romero, Rory Sabbatini	2
2011	Steve Stricker	68-67-69-68–272 (-16)	Matt Kuchar, Brandt Jobe	1
010	Justin Rose	65-69-70-66–270 (-18)	Rickie Fowler	3
009	Tiger Woods (4)	69-74-68-65–276 (-12)	Jim Furyk	<u></u>
009	Kenny Perry (3)	66-71-74-69–280 (-8)	Jerry Kelly, Justin Rose,	2
.000	Refilly Perry (3)	00-71-74-09-200 (-0)		2
007	K I Ob -:	00 70 07 05 074 / 47\	Mathew Goggin, Mike Weir	
007	K.J. Choi	69-70-67-65–271 (-17)	Ryan Moore	1
006	Carl Pettersson	69-67-69-71–276 (-12)	Zach Johnson, Brett Wetterich	2
005	Bart Bryant	69-69-66-68-272 (-16)	Fred Couples	1_
004	Ernie Els	68-70-66-66–270 (-18)	Fred Couples	4
003	Kenny Perry (2)	65-68-70-72–275 (-13)	Lee Janzen	2
002	Jim Furyk	71-70-68-65–274 (-14)	John Cook, David Peoples	2
001	Tiger Woods (3)	68-69-68-66-271 (-17)	Paul Azinger	7
000	Tiger Woods (2)	71-63-65-70–269 (-19)	Ernie Els, Justin Leonard	5
999	Tiger Woods	68-66-70-69–273 (-15)	Vijay Singh	2
998	Fred Couples	68-67-67-69–271 (-17)	Andrew Magee	4
997	Vijay Singh	70-65-67- # –202 (-14)	Greg Norman, Jim Furyk	2
996	Tom Watson (2)	70-68-66-70–274 (-14)	David Duval	2
995	Greg Norman (2)	66-70-67-66–269 (-19)	Steve Elkington, David Duval, Mark Calcavecchia	4
994	Tom Lehman	67-67-67-67-268 (-20)	Greg Norman	5
993	Paul Azinger	68-69-68-69-274 (-14)	Corey Pavin	1
992	David Edwards	71-65-70-67–273 (-15)	Rick Fehr	Playo
991	Kenny Perry	70-63-69-71–273 (-15)	Hale Irwin	Playo
990	Greg Norman	73-74-69- # -216 (par)	Payne Stewart	1
989	Bob Tway	71-69-68-69–277 (-11)	Fuzzy Zoeller	2
988	Curtis Strange	73-70-64-67–274 (-14)	Hale Irwin, David Frost	2
987	Don Pooley	70-67-65-70–272 (-16)	Curt Byrum	3
986	Hal Sutton	68-69-66-68-271 (-17)	Don Pooley	4
985	Hale Irwin (2)	68-68-73-72–281 (-7)	Lanny Wadkins	1
984	Jack Nicklaus (2)	69-70-71-70–280 (-8)	Andy Bean	Playo
983	Hale Irwin	71-71-70-69–281 (-7)	Ben Crenshaw, David Graham	1 lay0
982	Ray Floyd	74-69-67-71–281 (-7)	Wayne Levi, Peter Jacobsen,	2
			Gil Morgan, Roger Maltbie	
981	Keith Fergus	71-68-74-71–284 (-4)	Jack Renner	1
980	David Graham	73-67-70-70-280 (-8)	Tom Watson	1
979	Tom Watson	73-69-72-71–285 (-3)	Miller Barber	3
978	Jim Simons	68-69-73-74-284 (-4)	Bill Kratzert	1
977	Jack Nicklaus	72-68-70-71–281 (-7)	Hubert Green	2
976	Roger Maltbie	71-71-70-76–288 (par)	Hale Irwin	Playo
	<u>_</u>	(1 4)		. , , ,

Course

Muirfield Village Golf Club was the fulfillment of founder and designer Jack Nicklaus' dream. The land was acquired in 1966 but construction did not begin until July 28, 1972. The golf course was laid out on 220 acres that include an 11-acre practice range. The 18 holes originally played at 6,678 yards but presently cover 7,569 yards.

The course was officially dedicated on May 27, 1974, with an exhibition match between Nicklaus and Tom Weiskopf. Nicklaus shot 66, which stood as the course record until 1979. A Columbus Pro-Am on Aug. 11, 1975, was the first event held at the club, and the first Memorial Tournament was played in May 1976.

SCORECARD

Hole	Par	Yards
1	4	490
2	4	459
3	4	392
4	3	210
5	5	547
6	4	455
7	5	582
8	3	200
9	4	417
Out	36	3752
10	4	472
11	5	588
12	3	180
13	4	455
14	4	360
15	5	561
16	3	218
17	4	503
18	4	480
In	36	3817
Total	72	7569

Tournament Winners

Most career earnings (starts):

\$5,410,870.00	Tiger Woods (18)
\$4,659,266.00	Patrick Cantlay (7)
\$3,679,608.00	Viktor Hovland (4)
\$3,462,737.16	Matt Kuchar (18)
\$3,368,595.00	Justin Rose (14)
\$3,226,342.84	Kenny Perry (26)
\$2,859,464.44	Billy Horschel (10)
\$2,854,376.49	Jim Furyk (25) '
\$2,742,827.58	Adam Ścott (15)
\$2,711,489.00	Rickie Fowler (14)

Most wins:

- 5 Tiger Woods (1999-2001, 2009, 2012)
- 3 Kenny Perry (1991, 2003, 2008)
- Jack Nicklaus (1977, 1984)
 Hale Irwin (1983, 1985)
 Greg Norman (1990, 1995)
 Tom Watson (1979, 1996)
 Patrick Cantlay (2019, 2021)

Consecutive wins:

3 Tiger Woods (1999-2001)

Playoff wins:

Roger Maltbie (1976 vs. Hale Irwin)
Jack Nicklaus (1984 vs. Andy Bean)
Kenny Perry (1991 vs. Hale Irwin)
David Edwards (1992 vs. Rick Fehr)
Hideki Matsuyama (2014 vs. Kevin Na)
David Lingmerth (2015 vs. Justin Rose)
William McGirt (2016 vs. Jon Curran)
Bryson DeChambeau (2018 vs. Byeong Hun
An, Kyle Stanley)
Patrick Cantlay (2021 vs. Collin Morikawa)
Viktor Hovland (2023 vs. Denny McCarthy)

Wire-to-wire wins:

None.

Largest margin of victory:

7 Tiger Woods (2001)

5 Tom Lehman (1994) Tiger Woods (2000)

Largest comeback after 18 holes:

7 Hideki Matsuyama (2014)

6 Ray Floyd (1982) Don Pooley (1987) David Edwards (1992) Jim Furyk (2002) William McGirt (2016)

Tournament Winners (Continued)

Largest comeback after 36 holes:

- 9 Ray Floyd (1982)
- Jim Furyk (2002) 7 K.J. Choi (2007)
- 6 Hale Irwin (1983)

Don Pooley (1987)

Tiger Woods (2009)

William McGirt (2016)

Viktor Hovland (2023)

Largest comeback after 54 holes:

5 David Edwards (1992)

Jim Furyk (2002) K.J. Choi (2007)

4 Hale Irwin (1983)

Don Pooley (1987)

Tiger Woods (2009)

Justin Rose (2010)

Tiger Woods (2012)

Jason Dufner (2017)

Patrick Cantlay (2019)

Low first round by winner:

65

Kenny Perry (2003) Justin Rose (2010)

Jason Dufner (2017)

Low second round by winner:

Kenny Perry (1991)

Tiger Woods (2000)

Low third round by winner:

Curtis Strange (1988)

William McGirt (2016)

Low final round by winner: Patrick Cantlay (2019)

Low final 36 by winner:

131 64-67 Curtis Strange (1988)

132 65-67 Vijay Singh (1997)

66-66 Ernie Els (2004)

67-65 K.J. Choi (2007)

68-64 Patrick Cantlay (2019)

High first round by winner:

Ray Floyd (1982)

High second round by winner:

Greg Norman (1990) Tiger Woods (2009)

High third round by winner:

77 Jason Dufner (2017)

74 Keith Fergus (1981) Kenny Perry (2008)

High final round by winner:

Roger Maltbie (1976)

75 Jon Rahm (2020)

High final 36 by winner:

147 Jim Simons (1978)

146 Roger Maltbie (1976)

Youngest winners:

Hideki Matsuyama (2014): 22 yrs, 3 mo, 7 days

Tiger Woods (1999): 23 yrs, 5 mo, 7 days

Tiger Woods (2000): 24 yrs, 4 mo, 28 days

Bryson DeChambeau (2018): 24 yrs, 8 mo. 18 davs

Roger Maltbie (1976): 24 yrs, 11 mo

Oldest winners:

Kenny Perry (2008): 47 yrs, 9 mo, 22 days

Tom Watson (1996): 46 yrs, 8 mo, 29 days

Jack Nicklaus (1984): 44 yrs, 4 mo, 6 days Steve Stricker (2011): 44 yrs, 3 mo, 13 days

Kenny Perry (2003): 42 yrs, 9 mo, 22 days

Most Memorials played before winning:

Steve Stricker (2012)

11 Fred Couples (1998) Ernie Els (2004)

Fewest Memorials played before winning:

Roger Maltbie (1976) Hideki Matsuyama (2014)

Jack Nicklaus (1977)

Bart Bryant (2005)

Bryson DeChambeau (2018)

Jon Rahm (2020)

The Memorial Tournament as first

PGA Tour victory:

Keith Fergus (1981)

Kenny Perry (1991)

Tom Lehman (1994)

Justin Rose (2010)

Hideki Matsuyama (2014)

David Lingmerth (2015)

William McGirt (2016)

Scoring

Low career scoring average: (minimum 10 rounds) 70.32 Patrick Cantlay 70.44 Tiger Woods 70.53 Jon Rahm 70.83 Kiradech Aphibarnrat Justin Rose Scottie Scheffler Low front 9: 29 (-7) John Huston (1996, round 2) Mark Wilson (2007, round 3) Aaron Baddeley (2014, round 1) Dustin Johnson (2015, round 3) Hudson Swafford (2016, round 1)	Low first round: 63 (-9) Rory McIlroy (2014) 64 (-8) 7 players. Last: Dustin Johnson (2016) Low second round: 61 (-11) John Huston (1996) 62 (-10) Adam Scott (2007) Low third round: 62 (-10) Ricky Barnes (2010) 63 (-9) Geoff Ogilvy (2009) Low final round: 63 (-9) Kenny Perry (2007) 64 (-8) 6 players. Last: Patrick Cantlay (2019)
Low back 9: 29 (-7) Bobby Wadkins (1977, round 1)	Low first-round average (field): 70.683 (2016)
Low 18: 61 (-11) John Huston (1996, round 2) 62 (-10) Adam Scott (2007, round 2 Ricky Barnes (2010, round 3) Low first 36: 130 (-14) Jason Dufner (2017) 131 (-13) Scott Hoch (1987)	Low second-round average (field): 70.913 (2016) Low third-round average (field): 70.056 (1998) Low final-round average (field): 70.671 (1992)
Rickie Fowler (2010) Low middle 36: 128 (-16) Tiger Woods (2000) 129 (-15) Jon Rahm (2021)	Low four-round average (field): 70.987 (2016) High front 9:
Low final 36: 130 (-14) Kenny Perry (2007) 131 (-13) Curtis Strange (1988) Hale Irwin (1991) Jay Haas (1995)	46 (+10) A-Fred Ridley (1976, round 2) Bill Kratzert (1986, round 1) Bob Lohr (1988, round 2) Andy North (1988, round 2) A-Eric Meeks (1989, round 1) lan Baker-Finch (1995, round 1) Hunter Haas (2000, round 2)
Low first 54: 198 (-18) Scott Hoch (1987) Jon Rahm (2021)	Alejandro Larrazabal (2003, round 1) Mark Calcavecchia (2008, round 2)
199 (-17) Tiger Woods (2000) Low final 54: 198 (-18) Tiger Woods (2000) 200 (-16) Hale Irwin (1991)	High back 9: 50 (+14) Roger Maltbie (1979, round 2) 49 (+13) Mark McCumber (1990, round 1) Michael Bradley (1999, round 2)
Low 72: 268 (-20) Tom Lehman (1994) 269 (-19) Greg Norman (1995) Tiger Woods (2000) Patrick Cantlay (2019)	High 18: 92 (+20) Roger Maltbie (1979, round 2) High first 36: 168 (+24) Dale Douglass (1976)

High first 54:

239 (+23) Gary Koch (1976)

High 72:

320 (+32) Leonard Thompson (1976)

High first round:

88 (+16) Bob Goalby (1977)
Mark McCumber (1990)
Mark Calcavecchia (1990)
Alejandro Larrazabal (2003)
Chad Ramey (2023)

High second round:

92 (+20) Roger Maltbie (1979)

High third round:

85 (+13) Gary Koch (1976) J.L. Lewis (2003) Steve Flesch (2006) Tiger Woods (2015)

High final round:

88 (+16) Gary Hallberg (1981)

High first-round average (field):

78.792 (1990)

High second-round average (field):

78.737 (1979)

High third-round average (field)

75.493 (2003)

High fourth-round average (field):

75.972 (1978)

High four-round average (field):

76.454 (1990)

Largest 18-hole lead:

4 Fred Couples (1990)

3 Mark Brooks (1994) Harrison Frazar (2000) Luke Donald (2009) Rory McIlroy (2014)

Largest 36-hole lead:

6 Roger Maltbie (1982)

5 Fuzzy Zoeller (1989) Jason Dufner (2017)

Largest 54-hole lead:

6 Tiger Woods (2000) Jon Rahm (2021)

5 Billy Horschel (2022)

Most players sharing lead, first round

6 2022

4 1997, 1998

Most players sharing lead, second round

4 (1980, 1986)

3 (2004, 2019)

Most players sharing lead, third round:

4 (2005)

3 (1981, 2016, 2023)

Most rounds below par:

52 Jim Furyk

51 Jay Haas

50 Stewart Cink

47 Vijay Singh

46 Kenny Perry Tiger Woods

41 Matt Kuchar

40 Ernie Els

36 Fred Couples K.J. Choi

35 Tom Watson Craig Stadler Scott Hoch Tom Lehman

Most rounds par and below:

68 Jay Haas

62 Stewart Cink

60 Jim Furyk

57 Kenny Perry Vijay Singh

56 Tiger Woods

52 Ernie Els

49 Tom Watson

46 Scott Hoch Matt Kuchar

45 Peter Jacobsen Mark Calcavecchia John Cook

> Davis Love III Phil Mickelson

Most aces in a round:

Tim Simpson (1979, round 1, No. 4) Gibby Gilbert (1979, round 4, No. 8) Mike Sullivan (1981, round 1, No. 12) Clarence Rose (1986, round 3, No. 4) Fred Wadsworth (1987, round 1, No. 4) Loren Roberts (1990, round 2, No. 16) Kenny Perry (1991, round 2, No. 16) Lanny Wadkins (1993, round 3, No. 4) Bob Tway (1994, round 1, No. 8) Bob Tway (1994, round 3, No. 12) Joe Ozaki (1996, round 4, No. 16) Steve Flesch (2000, round 2, no. 12) Justin Leonard (2000, round 3, No. 8) Hal Sutton (2001, round 1, No. 12) Jim Furyk (2002, round 3, No. 4) Tom Pernice Jr. (2004, round 2, No. 12) David Toms (2005, round 3, No. 4) John Senden (2010, round 4, No. 8) Steve Stricker (2011, round 2, No. 8) Jason Dufner (2015, round 2, No. 16) Rod Pampling (2016, round 4, No. 16) Harold Varner III (2017, round 4, No. 8) Patrick Cantlay (2018, round 3, No. 8) Jon Rahm (2021, round 2, No. 16) Adam Hadwin (2022, round 2, No. 16)

Most aces in a tournament:

2 Bob Tway, (1994, round 1, No. 8, and round 3, No. 12)

Most double eagles in a round:

1 Bobby Wadkins (1993, round 1, No. 15) Peter Teravainen (1997, round 2, No. 11) Carlos Franco (1999, round 2, No. 7) Shubhankar Sharma (2019, round 2, No.5) Mito Pereira (2022, round 4, No. 7)

Most eagles in a round:

2 Keith Fergus (1980, round 3)
David Graham (1986, round 3)
Dan Forsman (1986, round 4)
Bruce Lietzke (1988, round 3)
Greg Norman (1988, round 3)
Mark McCumber (1988, round 4)
Payne Stewart (1990, round 1)
Robert Gamez (1991, round 3)
Gary Hallberg (1994, round 2)
Yoshinori Mizumaki (1994, round 3)
Mark Calcavecchia (1995, round 3)
Fred Couples (1998, round 1)
Tom Lehman (1998, round 3)

Frank Lickliter II (2000, round 3) Tiger Woods (2001, round 1) Robert Allenby (2001, round 3) Brett Wetterich (2002, round 2) Pat Perez (2003, round 2) David Toms (2005, round 3) Chris DiMarco (2007, round 2) Jerry Kelly (2007, round 3) John Rollins (2008, round 4) Charley Hoffman (2009, round 1) Dustin Johnson (2009, round 2) Rocco Mediate (2009, round 2) Bubba Watson (2009, round 2) Charley Hoffman (2010, round 2) Steve Stricker (2011, round 3) Bo Van Pelt (2011, round 4) Rory McIlroy (2014, round 1) Charles Howell III (2014, round 1) Marc Leishman (2014, round 2) Jason Dufner (2015, round 1) Jason Dufner (2015, round 2) Carl Pettersson (2015, round 2) Dustin Johnson (2015, round 3) Brooks Koepka (2015, round 3) George McNeill (2015, round 3) Patrick Reed (2016, round 1) Charles Howell III (2016, round 2) Bud Cauley (2016, round 3) Martin Laird (2017, round 1) Patrick Cantlay (2018, round 3) Alex Noren (2019, round 2) Justin Rose (2019, round 2) Xinjun Zhang (2021, round 2) Jimmy Walker (2021, round 2) Adam Hadwin (2022, round 2) Patrick Cantlay (2022, round 3) A-Aldrich Potgieter (2023, round 1) Denny McCarthy (2023, round 3)

Consecutive eagles in a round:

2 Jason Dufner (2015, round 2, Nos.15-16)

Most eagles in a tournament:

4 Jason Dufner (2015) Carl Pettersson (2015)

Most birdies in a round:

11 Adam Scott (2007, round 2)

10 John Huston (1996, round 2) Charl Schwartzel (2013, round 1) Bo Van Pelt (2015, round 1) Dustin Johnson (2016, round 1) James Hahn (2017, round 3)

Consecutive birdies in a round:

7 Mark Wilson (2007, round 3, Nos. 3-9)

Most birdies in a tournament:

28 Aaron Baddeley (2014)

27 Robert Gamez (1995)

Most pars in a round:

18 Dillard Pruitt (1995, round 3) Grant Waite (2001, round 3) Craig Parry (2006, round 2)

17 26 players. Last: Kyle Reifers (2016, round 1)

Most pars in a tournament:

59 Scott Hoch (1986) Hale Irwin (1987)

58 Dan Forsman (2004)

Most bogevs in a round:

12 Jack Newton (1979, round 2) Tom Purtzer (1990, round 1)

11 Sam Snead (1976, round 2)
Jim Booros (1989, round 1)
A-Eric Meeks (1989, round 2)
David Sutherland (2000, round 1)
Billy Hurley III (2012, round 1)
Sung Kang (2020, round 4)

Consecutive bogeys in a round:

9 Keith Clearwater (1990, round 1, Nos. 8-16)

Most bogeys in a tournament:

26 Sahith Theegala (2023)

25 Keegan Bradley (2020)

24 Steve Jones (1988) Zach Johnson (2013) Bo Hoag (2020)

Fewest bogeys in a tournament:

*0 Jim Furyk (1997)

2 Lee Janzen (1992)

Jay Haas (1995) Nick Faldo (1995)

Ricky Barnes (2010)

* – 54 holes

Consecutive holes without a bogey:

74 John Cook

(2003, round 3, No. 8 – 2004, round 3, No. 9)

69 Jim Furyk

(1996, round 4, No. 13 – 1998, round 1, No. 9)

68 Scott Hoch

(1986, round 4, No. 6 – 1987, round 4, No. 1)

Most double bogeys in a round:

6 Gary Koch (1976, round 3)

5 A-Randy Sonnier (1985, round 4) Jim Benepe (1989, round 1) Davis Love III (2007, round 2) Nicholas Thompson (2008, round 2) Mike Weir (2012, round 1)

Consecutive double bogeys in a round:

3 Mason Rudolph (1977, round 1, Nos. 11-13) Don Pooley (1979, round 2, Nos. 12-14) Ken Green (1990, round 1, Nos. 10-12) Luke Donald (2003, round 3, Nos. 4-6) Rory McIlroy (2014, round 2, Nos. 13-15) Gary Woodland (2014, round 3, Nos. 11-13) Freddie Jacobson (2016, round 3, Nos. 16-18)

Most double bogeys in a tournament:

9 A-Jim Holtgrieve (1984)

8 A-Randy Sonnier (1985) Dan Forsman (1987)

Most triple bogeys or more in a round:

3 Butch Baird (1976, round 2)
Rod Funseth (1979, round 2)
Clark Dennis (1990, round 1)
Mark McCumber (1990, round 1)
Alejandro Larrazabal (2003, round 1)
John Daly (2003, round 3)
Martin Trainer (2019, round 2)

Most triple bogeys or more in a tournament:

4 Martin Trainer (2019)

3 11 players. Last: Tom Hoge (2023)

Most 2s in a round:

4 Tom Weiskopf (1983, round 4) Mark Calcavecchia (1998, round 1) Fred Couples (2005, round 2) Todd Hamilton (2007, round 2)

Consecutive 2s in a round:

2 Hubert Green (1983, round 1, Nos. 16-17) Bobby Wadkins (1993, round 1, Nos. 15-16) Daniel Berger (2022, round 1, Nos. 3-4) Xander Schauffele (2022, round 1, Nos. 12-13)

Most 3s in a round:

10 Geoff Ogilvy (2009, round 3) Jason Dufner (2015, round 1) Dustin Johnson (2015, round 3) Morgan Hoffman (2016, round 1) Hideki Matsuyama (2019, round 3)

Consecutive 3s in a round:

6 Rory McIlroy (2014, round 1, Nos. 8-13) Justin Rose (2019, round 2, Nos. 4-9) Jimmy Walker (2021, round 2, Nos. 12-17)

Most 4s in a round:

16 Mac O'Grady (1986, round 3)

Consecutive 4s in a round:

10 Ron Streck (1981, round 2, Nos. 1-10)
Peter Oosterhuis (1982, round 3, Nos. 1-10)
Larry Mize (1984, round 2, Nos. 1-10)
Hal Sutton (1991, round 2, Nos. 2-11)
J.P. Hayes (2003, round 2, Nos. 9-18)
Mark Hensby (2004, round 4, Nos. 1-10)
Greg Owen (2009, round 1, Nos. 9-18)
Ryan Moore (2010, round 2, Nos. 9-18)
Jonas Blixt (2012, round 1, Nos. 1-10)
Russell Henley (2013, round 3, Nos. 1-10)
Justin Thomas (2020, round 1, Nos. 16-7)
Sepp Straka (2020, round 2, Nos. 17-8
Denny McCarthy (2022, round 4, Nos. 9-18)

Most 5s in a round:

11 Roger Maltbie (1978, round 4) George Burns (1983, round 2) Scott Simpson (1984, round 1) Hubert Green (1988, round 2) Sam Saunders (2010, round 1) Ryan Ruffels (2017, round 1)

Consecutive 5s in a round:

7 Don January (1979, round 2, Nos. 7-13) Frank Lickliter II (2003, round 4, Nos. 1-7)

Most 6s in a round:

7 Gary Koch (1976, round 3)

Consecutive 6s in a round:

3 Yoshitaka Yamamoto (1979, rd. 1, Nos. 5-7)
Mike Reid (1979, round 2, Nos. 9-11)
Chris Smith (2003, round 3, Nos. 9-11)
Jeff Maggert (2003, round 4, Nos. 5-7)
Charley Hoffman (2008, round 4, Nos. 11-13)
Graeme Storm (2008, round 1, Nos. 5-7)
David Duval (2008, round 1, Nos. 5-7)
Russell Knox (2017, round 3, Nos. 13-15)
Billy Horschel (2023, round 1, Nos. 9-11)

Most 7s in a round:

3 Bob Shearer (1979, round 1)
Dan Pohl (1980, round 2)
Rolf Muntz (1991, round 1)
Dean Wilson (2008, round 3)
Jimmy Walker (2012, round 3)
Danny Lee (2019, round 1)

Consecutive 7s in a round:

George Burns (1976, round 1, Nos. 5-6)
Bob Goalby (1977, round 1, Nos. 12-13)
Howard Twitty (1977, round 2, Nos. 11-12)
Bill Kratzert (1979, round 1, Nos. 2-3)
Bob Shearer (1979, round 1, Nos. 5-6)
Curtis Strange (1979, round 4, Nos. 14-15)
Dan Pohl (1980, round 2, Nos. 6-7)
Mike Holland (1982, round 1, Nos. 14-15)
Jim Nelford (1984, round 2, Nos. 14-15)
Arron Oberholser (2004, round 2, Nos. 5-6)
Brendan Steele (2012, round 4, Nos. 11-12)
Steven Bowditch (2015, round 4, Nos. 14-15)

Most 8s in a round:

2 Mark McCumber (1979, round 1) Roger Maltbie (1979, round 2) Andy North (1988, round 2) Scott McCarron (2009, round 3)

Field

Most players to start:

131 (2020)

Fewest players to start

90 (1980)

Most starts (last):

- 30 Jack Nicklaus (2005)
- 29 Jay Haas (2006)
- 27 Roger Maltbie (2002)
- 26 Kenny Perry (2018) Vijay Singh (2020) Ernie Els (2020) Stewart Cink (2023)
- 25 Fuzzy Zoeller (2001) Jim Furyk (2020)
- 24 Craig Stadler (2003) John Cook (2006) Mark Calcavecchia (2010) Davis Love III (2016)

Most consecutive starts:

- 30 Jack Nicklaus (1976-2005)
- 29 Jay Haas (1978-2006)
- 27 Roger Maltbie (1976-2002)
- 25 Fuzzy Zoeller (1977-2001)
- 24 Mark Calcavecchia (1987-2010)
- 23 Ernie Els (1994-2016)
- 22 Craig Stadler (1977-98) John Cook (1981-2002) Bob Tway (1986-2007)
- 21 K.J. Choi (2001-2021)

Most consecutive starts (active):

- 19 Lucas Glover (2005-)
- 15 Kevin Streelman (2009-)

Most runner-up finishes:

- 3 Hale Irwin (1976, 1988, 1991)
- Greg Norman (1994, 1997)
 David Duval (1995, 1996)
 Jim Furyk (1997, 2009)
 Fred Couples (2004, 2005)
 Justin Rose (2008, 2015)
 Rickie Fowler (2010, 2017)

Most top-10 finishes:

- 9 Jay Haas Tiger Woods
- 7 Payne Stewart
 David Frost
 Greg Norman
 Tom Watson
 Jim Furyk
 Justin Rose
 Matt Kuchar

Most consecutive top-10 finishes:

5 Tom Watson (1977-81) Matt Kuchar (2008-11, '13)

Oldest players to start:

Sam Snead (1982), 70 yrs, 0 mo, 0 days Jack Nicklaus (2005), 65 yrs, 4 mo, 12 days Jack Nicklaus (2004), 64 yrs, 4 mo, 13 days Arnold Palmer (1993), 63 yrs, 8 mo, 24 days Jack Nicklaus (2003), 63 yrs, 4 mo, 8 days

Oldest players with a top-10 finish:

Jack Nicklaus (1997 - T8), 57 yrs, 4 mo, 11 days Jay Haas (2004 - T8), 50 yrs, 6 mo, 4 days Miller Barber (1980 - T4), 49 yrs, 1 mo, 25 days Miller Barber (1979 - 2), 48 yrs, 1 mo, 27 days Kenny Perry (2008 - 1), 47 yrs, 9 mo, 22 days

Youngest players to start:

A-Tianlang Guan (2013), 14 yrs, 7 mo, 5 days Ryan Ruffels (2016), 18 yrs, 1 mo, 4 days Byeong Hun An (2010), 18 yrs, 8 mo, 17 days A-Aldrich Potgieter (2023), 18 yrs, 8 mo, 19 days Danny Lee (2009), 18 yrs, 10 mo, 11 days

Youngest players with a top-10 finish:

Joaquin Niemann (2018 - T6), 19 years, 6 mo, 27 days Ryo Ishikawa (2012 - T9), 20 yrs, 8 mo, 17 days Rory McIlroy (2010 - T10), 21 yrs, 1 mo, 2 days Sergio Garcia (2001 - T2), 21 yrs, 4 mo, 25 days Rickie Fowler (2010 - 2), 21 yrs, 5 mo, 24 days

Best finishes by an amateur:

T35 Jim Holtgrieve (1981)

T41 Bobby Clampett (1980)

T45 Jay Sigel (1980)

T51 Luke Donald (2000)

T53 Mark O'Meara (1980) Reinier Saxton (2009)

Field (Continued)

Low 72 by an amateur:

290 Luke Donald (2000)

291 Bobby Clampett (1980)

292 Jay Sigel (1980)

294 Reinier Saxton (2009)

Low 18 by an amateur:

69 Bobby Clampett (1980, round 3) Reinier Saxton (2009, round 1)

71 Jay Sigel (1980, round 4)
Jim Holtgrieve (1981, round 1)
Randy Sonnier (1985, round 1)
Allen Doyle (1991, round 2)
Phil Mickelson (1991, round 2)
Luke Donald (2000, round 2)

Best finishes by a left-handed player:

T2 Mike Weir (2008)

3 Mike Weir (2003)

3 Bubba Watson (2014)

4 Mike Weir (2000)

T4 Phil Mickelson (2006)

T5 Steve Flesch (2000)

T5 Phil Mickelson (2010)

Longest drive in a tournament:

431 yards - Rickie Fowler (2020, round 1)

431 yards - Bubba Watson (2020, round 4)

429 yards - Sergio Garcia (2020, round 4)

423 yards - Bryson DeChambeau (2020, round 1)

417 yards - Shane Lowry (2020, round 1)

Best average driving distance in a tournament:

339.1 yards - Rory McIlroy (2023)

335.6 yards - Joseph Bramlett (2023)

332.5 yards - Bubba Watson (2007)

329.9 yards - Wyndham Clark (2023)

329.4 yards - Adam Scott (2023)

Most fairways hit in a round:

14 457 players

Last: Jordan Spieth (2023, round 3)

Most fairways hit in a tournament:

56 Calvin Peete (1986)

Calvin Peete (1987)

Brian Claar (1992)

Fewest fairways hit in a round:

2 Scott Verplank (1991, round 2) Charles Howell (2007, round 2) Charles Howell (2015, round 1) Ian Poulter (2020, round 2) Hideki Matsuyama (2020, round 2) Stewart Cink (2020, round 3)

Fewest fairways hit in a tournament:

17 Sung Kang (2020)

19 Jimmy Walker (2020)

Most greens in regulation in a round:

18 Gary Player (1977, round 2)

Don Pooley (1987, round 3)

Frank Nobilo (1997, round 2) Rory Sabbatini (2010, round 1)

Freddie Jacobson (2010, round 1)

Most greens in regulation in a tournament:

65 Nick Faldo (1995)

61 Hal Sutton (1986)

Andrew Magee (1992) John Cook (1994)

Fewest greens in regulation in a round:

2 Billy Horschel (2023, round 1)

3 9 players. Last: Matt Kuchar (2023, round 4)

Fewest greens in regulation in a tournament:

Tommy Aaron (1981)

Brad Bryant (1981)

Lee Elder (1981)

A-Jim Holtgrieve (1984)

Kevin Na (2008)

Mark Brooks (2009)

Alex Noren (2023)

Matt Kuchar (2023)

Most sand saves in a round:

8 Wayne Grady (1995, round 4)

7 Justin Leonard (1996, round 3)

Most sand saves in a tournament:

16 Paul Azinger (2004)

15 Justin Leonard (1996)

Most hole-outs in a round:

3 Woody Austin (2004, round 4)
Jerry Kelly (2007, round 3)
Davis Love III (2009, round 3)
Charley Hoffman (2011, round 4)
Xinjun Zhang (2021, round 2)

Most hole-outs in a tournament:

6 Fred Couples (2004)

5 Webb Simpson (2016)

Longest hole-out in a tournament:

273 yards – Mito Pereira (2022, round 4, No. 7)

250 yards – Shubhankar Sharma (2019, round 2, No. 5)

Field (Continued)

Fewes	st putts in a round:	Stren	gth of Field by Year:
19	John Huston (2003, round 4)	Year	World Rank
20	Luke Donald (2009, round 1)	2023	10
Fewes	st putts in a tournament:	2022	9
99	Max Homa (2022)	2021	13
100	Matt Kuchar (2023) 7 players. Last: Cameron Tringale (2021)	2020	3
		2019	11
	one-putt holes in a round:	2018	12
15	Gabriel Hjertstedt (1998, round 1) Jonathan Byrd (2004, round 2)	2017	12
	Sang-Moon Bae (2015, round 4)	2016	13
	Anirban Lahiri (2017, round 2)	2015	14
Masti	,	2014	13
WOST 0	one-putt holes in a tournament: Richard H. Lee (2014)	2013	12
77	Matt Kuchar (2023)	2012	12
43	Ernie Els (2004)	2011	14
	Greg Chalmers (2017)	2010	13
Most r	outts in a round:	2009	14
38	Kris Blanks (2011, round 2)	2008	15
	Jason Kokrak (2018, round 1)	2007	13
37	Adam Scott (2010, round 3)	2006	9
	Davis Love III (2010, round 4) Kyle Stanley (2014, round 3)	2005	10
	Brice Garnett (2018, round 1)	2004	8
	Kevin Na (2018, round 1)	2003	T10
	William McGirt (2020, round 4)	2002	T12
Most r	outts in a tournament:	2001	T11
136	Wayne Levi (1981)	2000	T11
	Rick Gibson (1991)	1999	T6
132	Lon Hinkle (1982)	1998	3
	Tom Purtzer (1983) Doug Tewell (1989)	1997	4
	Doug Tewell (1903)	1996	5
		1995	3
		1994	5
		1993	4
		1992	4
		1991	5
		1990	4
		1989	2
		1988	4
		1987	3
		1986	13

Source: Official World Golf Ranking

Cut

Fewest players to make cut:	Size of Field and Cut Score by Year:								
66 (2023)	Year	Field	First-timers	Cut Score	Made Cut				
Most players to make out	1976	92	92	157	72				
Most players to make cut: 81 (2018)	1977	104	39	153	75				
01 (2010)	1978	105	21	149	73				
Low cut score:	1979	105	22	157	75				
142 (2016)	1980	90	9	150	75				
143 (2015)	1981	91	16	152	76				
144 (2014, 2018)	1982	105	16	149	74				
(- ,)	1983	98	13	150	70				
High cut score:	1984	103	14	151	72				
157 (1976, 1979, 1990)	1985	99	16	150	72				
153 (1977)	1986	102	13	146	78				
152 (1981)	1987	107	26	146	77				
Mont oute mode.	1988	102	12	149	74				
Most cuts made:	1989	117	13	150	70				
27 Jay Haas 23 Stewart Cink	1990	108	13	157	73				
23 Stewart Cink 22 Jack Nicklaus	1991	103	17	148	78				
Jim Furyk	1992	113	21	145	77				
Jiii i diyk	1993	114	14	145	73				
Most consecutive cuts made:	1994	113	16	148	74				
19 Stewart Cink (1998-2017)	1995	113	9	145	76				
18 Tiger Woods (1997-)	1996	110	17	143	78				
17 Scott Hoch (1981-97)	1997	105	18	147	77				
Kenny Perry (1993-2010)	1998	103	16	145	71				
16 Hale Irwin (1976-91)	1999	105	17	148	75				
Lanny Wadkins (1976-93)	2000	105	18	148	80				
Mark and the Carlotte of the Carlotte	2000	105	18	147	70				
Most consecutive cuts made (active):	2001	105	18	146	75				
18 Tiger Woods (1997-) 11 Marc Leishman (2011-)	2002	105	19	146	70				
11 Marc Leishman (2011-) Pat Perez (2008-)	2003	105	21	148	76				
r at r elez (2000-)	2005	105	19	146	79				
Most cuts missed:	2005	106	15	148	75 75				
13 Roger Maltbie	2007	107	22	146	73				
9 David Graham	2007	120	23	150	76				
	2009	120	21	148	77				
Most consecutive cuts missed:	2010	120	26	145	71				
9 Roger Maltbie (1993-2002)	2010	120	18	145	73				
7 David Graham (1988-94)	2012	120	22	147	72				
Oldest player to make out.	2012	120	25	147	73				
Oldest player to make cut:	2013	120	21	144	76				
Jack Nicklaus (2004), 64 yrs, 4 mo, 14 days	2015	120	22	143	71				
Youngest players to make cut:	2016	120	22	142	75				
Ryan Ruffels (2016), 18 yrs, 1 mo, 5 days	2017	120	18	147	77				
Sergio Garcia (1999), 19 yrs, 4 mo, 26 days	2018	120	24	144	81				
Joaquin Niemann (2018), 19 yrs, 6 mo, 25 days	2019	120	24	145	73				
Jordan Spieth (2013), 19 yrs, 10 mo, 5 days	2020	131	28	147	74				
Aaron Baddeley (2001), 20 yrs, 2 mo, 16 days	2021	120	12	146	69				
	2022	119	18	146	70				
	2023	120	27	147	66				
	2020	120	<u>-</u> 1	1 11	50				

Ringer Scores

Hole 1 (Par: 4) Low: 2	Hole 10 (Par: 4) Low: 2
9 players. Last: Ben Martin (2016, round 4) High: 8	6 players. Last: Corey Conners (2022, round 4) High: 8
6 players. Last: Ernie Els (2019, round 1)	4 players. Last: Sam Burns (2021, round 3)
Hole 2 (Par: 4) Low: 2 8 players. Last: Jason Day (2019, round 2) High: 9 Dan Forsman (1989, round 1)	Hole 11 (Par: 5) Low: 2 Peter Teravainen (1997, round 2) High: 12 Fulton Allem (1988, round 4)
Hole 3 (Par: 4) Low: 2 16 players. Last: Jason Day (2022, round 3) High: 12 Robert Gamez (1993, round 3)	Hole 12 (Par: 3) Low: 1 5 players. Last: Tom Pernice Jr. (2004, round 2) High: 10 Payne Stewart (1998, round 4)
Hole 4 (Par: 3) Low: 1 6 players. Last: David Toms (2005, round 3) High: 7 2 players. Last: Bill Rogers (1977, round 2)	Hole 13 (Par: 4) Low: 2 7 players. Last: Xander Schauffele (2022, round 1 High: 10 James Driscoll (2009, round 1)
Hole 5 (Par: 5) Low: 2 Shubhankar Sharma (2019, round 2) High: 9 8 players. Last: Kevin Stadler (2006, round 3)	Hole 14 (Par: 4) Low: 2 24 players. Last: Marc Leishman (2021, round 3) High: 9 3 players. Last: Gil Morgan (1978, round 3)
Hole 6 (Par: 4) Low: 2 9 players. Last: Steven Bowditch (2015, round 3) High: 8 10 players. Last: Rickie Fowler (2022, round 4)	Hole 15 (Par: 5) Low: 2 Bobby Wadkins (1993, round 1) High: 11 John Schroeder (1978, round 3)
Hole 7 (Par: 5) Low: 2 2 players. Last: Mito Pereira (2022, round 4) High: 10 George Burns (1980, round 3)	Hole 16 (Par: 3) Low: 1 7 players. Last: Adam Hadwin (2022, round 2) High: 12 Jim Simons (1990, round 2)
Hole 8 (Par: 3) Low: 1 7 players. Last: Patrick Cantlay (2018, round 3) High: 7 Peter Malnati (2021, round 1)	Hole 17 (Par: 4) Low: 2 9 players. Last: Xinjun Zhang (2021, round 2) High: 8 6 players. Last: John Daly (2006, round 1)
Hole 9 (Par: 4) Low: 2 5 players. Last: K.H. Lee (2022, round 1) High: 13 Chad Ramey (2023, round 1)	Hole 18 (Par: 4) Low: 2 10 players. Last: Jason Dufner (2017, round 2) High: 10 2 players. Last: Camilo Villegas (2012, round 3)

Hole Average and Rank By Year: 1976 - 2023

1976 TOURNAMENT				1977 TOURNAMENT				19	JRNAMEN	IT.	1979 TOURNAMENT				
Hole	Par	Average	Rank	Hole	Par	Average	Rank	Hole	Par	Average	Rank	Hole	Par	Average	Rank
1	4	4.263	9	1	4	4.232	7	1	4	4.244	8	1	4	4.334	5
2	4	4.288	8	2	4	4.297	3	2	4	4.303	1	2	4	4.478	1
3	4	4.430	2	3	4	4.237	6	3	4	4.171	13	3	4	4.166	13
4	3	3.337	5	4	3	3.294	4	4	3	3.298	2	4	3	3.334	5
5	5	4.854	17	5	5	4.805	17	5	5	4.775	17	5	5	5.076	15
6	4	4.192	11	6	4	4.226	8	6	4	4.253	5	6	4	4.343	4
7	5	4.985	16	7	5	4.867	16	7	5	4.862	16	7	5	5.022	16
8	3	3.189	12	8	3	3.206	10	8	3	3.174	12	8	3	3.169	12
9	4	4.372	3	9	4	4.249	5	9	4	4.250	6	9	4	4.208	11
OUT	36	37.910	-	OUT	36	37.413	-	OUT	36	37.330	-	OUT	36	38.130	-
10	4	4.130	13	10	4	4.138	14	10	4	4.272	3	10	4	4.441	2
11	5	5.108	14	11	5	5.000	15	11	5	4.963	15	11	5	5.022	16
12	3	3.102	15	12	3	3.203	11	12	3	3.194	10	12	3	3.292	8
13	4	4.334	6	13	4	4.201	13	13	4	4.149	14	13	4	4.284	10
14	4	4.341	4	14	4	4.373	1	14	4	4.250	6	14	4	4.287	9
15	5	4.793	18	15	5	4.726	18	15	5	4.744	18	15	5	4.879	18
16	3	3.260	10	16	3	3.209	9	16	3	3.185	11	16	3	3.149	14
17	4	4.310	7	17	4	4.203	11	17	4	4.225	9	17	4	4.357	3
18	4	4.483	1	18	4	4.367	2	18	4	4.272	3	18	4	4.320	7
IN	36	37.861	-	IN	36	37.420	-	IN	36	37.254	-	IN	36	38.031	-
TL	72	75.771	-	TL	72	74.833	-	TL	72	74.584	-	TL	72	76.161	-

19	1980 TOURNAMENT				81 TO	URNAMEN	NT	ı	19	982 TOL	JRNAMEN	NT	ı 19	83 TO	URNAMEN	IT
Hole	Par	Average	Rank	Hole	Par	Average	Rank		Hole	Par	Average	Rank	Hole	Par	Average	Rank
1	4	4.215	3	1	4	4.225	5		1	4	4.111	10	1	4	4.193	5
2	4	4.276	T1	2	4	4.159	10		2	4	4.160	5	2	4	4.220	1
3	4	4.039	12	3	4	4.099	14		3	4	4.191	4	3	4	4.116	12
4	3	3.197	T4	4	3	3.177	9		4	3	3.211	3	4	3	3.214	2
5	5	4.839	16	5	5	4.829	18		5	5	4.823	17	5	5	4.827	16
6	4	4.042	11	6	4	4.189	8		6	4	4.143	8	6	4	4.205	4
7	5	4.776	17	7	5	4.880	16		7	5	4.900	16	7	5	4.801	17
8	3	3.030	13	8	3	3.231	4		8	3	3.149	7	8	3	3.080	14
9	4	4.103	10	9	4	4.261	3		9	4	4.220	2	9	4	4.089	13
OUT	36	36.518	_	OUT	36	37.051	-		OUT	36	36.908	_	OUT	36	36.747	-
10	4	4.158	8	10	4	4.210	6		10	4	4.051	13	10	4	4.211	3
11	5	4.927	15	11	5	4.958	15		11	5	4.931	15	11	5	4.935	15
12	3	2.997	14	12	3	3.150	12		12	3	3.080	12	12	3	3.167	8
13	4	4.176	6	13	4	4.135	13		13	4	4.011	14	13	4	4.125	11
14	4	4.276	T1	14	4	4.303	2		14	4	4.257	1	14	4	4.152	9
15	5	4.664	18	15	5	4.841	17		15	5	4.729	18	15	5	4.717	18
16	3	3.173	7	16	3	3.159	10		16	3	3.129	9	16	3	3.188	6
17	4	4.197	T4	17	4	4.201	7		17	4	4.106	11	17	4	4.143	10
18	4	4.152	9	18	4	4.345	1		18	4	4.157	6	18	4	4.173	7
IN	36	36.718	-	IN	36	37.303	-		IN	36	36.451	-	IN	36	36.810	-
TL	72	73.236	-	TL	72	74.354	-		TL	72	73.359	-	TL	72	73.557	-

19	984 TO	URNAMEN	NT	1 19	85 TO	JRNAME	NT	1	19	86 TOI	JRNAMEI	NT	19	87 TO	URNAMEN	IT.
Hole	Par	Average	Rank	Hole	Par	Average	Rank		Hole	Par	Average	Rank	Hole	Par	Average	Rank
1	4	4.181	7	1	4	4.246	3		1	4	4.115	4	1	4	4.003	13
2	4	4.270	1	2	4	4.234	4		2	4	4.154	3	2	4	4.160	1
3	4	4.057	14	3	4	4.187	8		3	4	4.042	10	3	4	3.924	14
4	3	3.190	6	4	3	3.173	9		4	3	3.180	2	4	3	3.111	4
5	5	4.853	17	5	5	4.865	16		5	5	4.812	16	5	5	4.717	17
6	4	4.083	13	6	4	4.193	7		6	4	4.028	12	6	4	4.016	12
7	5	4.894	16	7	5	4.842	17		7	5	4.638	17	7	5	4.742	16
8	3	3.132	10	8	3	3.120	14		8	3	3.098	6	8	3	3.035	11
9	4	4.175	8	9	4	4.164	11		9	4	4.025	13	9	4	4.106	5
OUT	36	36.836	_	OUT	36	37.023	_		OUT	36	36.093	_	OUT	36	35.815	_
10	4	4.221	4	10	4	4.167	10		10	4	4.051	9	10	4	4.079	9
11	5	4.991	15	11	5	4.947	15		11	5	4.792	16	11	5	4.894	15
12	3	3.092	11	12	3	3.213	6		12	3	3.011	14	12	3	3.128	3
13	4	4.092	11	13	4	4.158	12		13	4	4.062	8	13	4	4.071	10
14	4	4.253	3	14	4	4.152	13		14	4	4.037	11	14	4	4.098	7
15	5	4.825	18	15	5	4.655	18		15	5	4.565	18	15	5	4.576	18
16	3	3.155	9	16	3	3.228	5		16	3	3.087	7	16	3	3.082	8
17	4	4.210	5	17	4	4.295	1		17	4	4.104	5	17	4	4.103	6
18	4	4.256	2	18	4	4.251	2		18	4	4.244	1	18	4	4.130	2
ÍŇ	36	37.095	_	IN	36	37.067	_		IN	36	35.952	_	IN	36	36.160	_
TL	72	73.931	-	TĹ	72	74.091	-		TL	72	72.045	-	TL	72	71.976	-

1	1988 TOI	JRNAMEI	NT	ı 19	89 TO	URNAMEN	NT	ı	19	90 TOL	JRNAMEN	NT	ı 19	91 TO	URNAMEN	IT.
Hole	Par	Average	Rank	Hole	Par	Average	Rank		Hole	Par	Average	Rank	Hole	Par	Average	Rank
1	4	4.220	3	1	4	4.191	6		1	4	4.361	3	1	4	4.102	9
2	4	4.180	8	2	4	4.288	1		2	4	4.296	7	2	4	4.133	6
3	4	4.051	13	3	4	4.013	15		3	4	4.207	15	3	4	4.135	7
4	3	3.243	2	4	3	3.235	4		4	3	3.268	10	4	3	3.210	2
5	5	4.714	17	5	5	4.935	16		5	5	4.868	18	5	5	4.760	16
6	4	4.083	11	6	4	4.208	5		6	4	4.446	1	6	4	3.983	15
7	5	4.794	16	7	5	4.817	18		7	5	4.943	17	7	5	4.699	17
8	3	3.180	8	8	3	3.078	12		8	3	3.279	8	8	3	2.989	13
9	4	4.183	7	9	4	4.178	7		9	4	4.218	14	9	4	4.105	8
OUT	36	36.649	-	OUT	36	36.943	-		OUT	36	37.886	-	OUT	36	36.116	-
10	4	4.140	10	10	4	4.264	2		10	4	4.396	2	10	4	4.036	12
11	5	4.834	15	11	5	5.027	14		11	5	5.275	9	11	5	4.986	14
12	3	3.191	4	12	3	3.173	8		12	3	3.354	4	12	3	3.099	10
13	4	4.080	12	13	4	4.167	9		13	4	4.232	13	13	4	4.094	11
14	4	4.186	6	14	4	4.127	10		14	4	4.246	12	14	4	4.196	3
15	5	4.706	18	15	5	4.884	17		15	5	5.139	16	15	5	4.489	18
16	3	3.191	4	16	3	3.089	11		16	3	3.339	5	16	3	3.146	5
17	4	4.023	14	17	4	4.070	13		17	4	4.268	10	17	4	4.157	4
18	4	4.343	1	18	4	4.251	3		18	4	4.318	6	18	4	4.356	1
IN	36	36.694	-	IN	36	37.051	-		IN	36	38.568	-	IN	36	36.561	-
TL	72	73.343	-	TL	72	73.995	-		TL	72	76.454	-	TL	72	72.677	-

19	992 TOI	URNAMEI	NT	19	93 TO	URNAMEI	NT	1	19	994 TOI	JRNAMEN	ΙT	19	95 TO	URNAMEN	IT.
Hole	Par	Average	Rank	Hole	Par	Average	Rank		Hole	Par	Average	Rank	Hole	Par	Average	Rank
1	4	3.989	12	1	4	4.030	12		1	4	4.123	8	1	4	3.957	14
2	4	4.146	2	2	4	4.295	1		2	4	4.302	2	2	4	4.168	2
3	4	4.040	6	3	4	3.992	14		3	4	4.123	8	3	4	4.061	5
4	3	3.005	9	4	3	3.043	11		4	3	3.152	6	4	3	3.059	6
5	5	4.609	17	5	5	4.749	16		5	5	4.848	16	5	5	4.633	17
6	4	4.011	8	6	4	4.027	13		6	4	4.086	12	6	4	4.037	7
7	5	4.739	16	7	5	4.700	17		7	5	4.580	17	7	5	4.769	16
8	3	2.973	14	8	3	3.049	10		8	3	3.021	14	8	3	3.000	10
9	4	3.995	10	9	4	4.054	9		9	4	4.110	10	9	4	4.173	1
OUT	36	35.508	-	OUT	36	35.939	-		OUT	36	36.345	-	OUT	36	35.856	-
10	4	3.995	10	10	4	4.062	7		10	4	4.070	13	10	4	3.973	13
11	5	4.793	15	11	5	4.792	15		11	5	4.864	15	11	5	4.782	15
12	3	2.976	13	12	3	3.062	7		12	3	3.176	5	12	3	2.992	11
13	4	4.101	3	13	4	4.192	3		13	4	4.147	7	13	4	4.032	8
14	4	4.093	4	14	4	4.086	5		14	4	4.104	11	14	4	4.064	4
15	5	4.606	18	15	5	4.592	18		15	5	4.449	18	15	5	4.625	18
16	3	3.045	5	16	3	3.065	6		16	3	3.201	3	16	3	3.029	9
17	4	4.019	7	17	4	4.103	4		17	4	4.179	4	17	4	3.981	12
18	4	4.168	1	18	4	4.243	2		18	4	4.307	1	18	4	4.106	3
IN	36	35.795	-	IN	36	36.197	-		IN	36	36.497	-	IN	36	35.585	-
TI	72	71 303	_	TI	72	72 136	_		TI	72	72 842	_	TI	72	71 441	_

1996 TOURNAMENT				. 40	07 TO	URNAME	JT.	4	000 TOI	JRNAMEN	IT	. 40	000 TO	URNAMEN	IT
Hole	Par	Average		Hole	Par	Average		Hole	Par	Average	Rank	Hole	Par	Average	Rank
1	4	4.085	9	1	4	4.049	8	1	4	4.066	7	1	4	4.073	12
2	4	4.189	3	2	4	4.184	2	2	4	4.037	9	2	4	4.154	3
3	4	4.067	12	3	4	4.060	5	3	4	4.011	12	3	4	4.025	14
4	3	3.051	13	4	3	3.046	10	4	3	3.120	2	4	3	3.070	13
5	5	4.757	16	5	5	4.661	18	5	5	4.671	17	5	5	4.749	16
6	4	4.096	7	6	4	4.035	11	6	4	4.071	5	6	4	4.142	6
7	5	4.733	17	7	5	4.873	15	7	5	4.737	16	7	5	4.609	17
8	3	3.085	9	8	3	3.049	8	8	3	3.117	3	8	3	3.092	9
9	4	4.125	4	9	4	4.057	6	9	4	4.086	4	9	4	4.131	8
OUT	36	36.189	_	OUT	36	36.014	_	OUT	36	35.914	_	OUT	36	36.045	_
10	4	4.085	9	10	4	4.053	7	10	4	4.026	11	10	4	4.078	11
11	5	4.771	15	11	5	4.827	16	11	5	4.883	15	11	5	4.891	15
12	3	3.016	14	12	3	2.986	14	12	3	3.069	6	12	3	3.087	10
13	4	4.112	5	13	4	4.028	12	13	4	4.006	13	13	4	4.148	5
14	4	4.264	1	14	4	4.145	3	14	4	4.037	10	14	4	4.142	7
15	5	4.640	18	15	5	4.686	17	15	5	4.597	18	15	5	4.561	18
16	3	3.107	6	16	3	3.113	4	16	3	3.066	8	16	3	3.209	2
17	4	4.096	7	17	4	4.018	13	17	4	3.971	14	17	4	4.154	4
18	4	4.213	2	18	4	4.191	1	18	4	4.192	1	18	4	4.265	1
IN	36	36.304	-	IN	36	36.046	-	IN	36	35.834	-	IN	36	36.536	_
TL	72	72.493	_	TL	72	72.060	_	TL	72	71.748	_	TL	72	72.581	_

	2000 TOI	JRNAMEN	IT	1 2	2001 TO	JRNAMEN	ΙT	1	2	002 TOL	JRNAMEN	IT	ı	20	03 TO	JRNAMEN	IT
Hole	Par	Average	Rank	Hole	Par	Average	Rank		Hole	Par	Average	Rank		Hole	Par	Average	Rank
1	4	4.111	7	1	4	4.072	11		1	4	4.058	8		1	4	4.142	9
2	4	4.114	6	2	4	4.100	7		2	4	4.025	9		2	4	4.256	2
3	4	4.011	12	3	4	4.100	8		3	4	3.944	12		3	4	4.070	10
4	3	3.152	3	4	3	3.215	1		4	3	3.167	2		4	3	3.145	8
5	5	4.732	17	5	5	4.650	18		5	5	4.688	17		5	5	4.773	17
6	4	4.120	5	6	4	4.189	2		6	4	4.162	3		6	4	4.209	4
7	5	4.767	16	7	5	4.868	16		7	5	4.841	16		7	5	4.843	16
8	3	3.057	11	8	3	3.083	9		8	3	3.081	5		8	3	3.058	12
9	4	3.973	13	9	4	4.057	13		9	4	4.017	11		9	4	4.029	13
OUT	36	36.035	-	OUT	36	36.325	-		OUT	36	35.983	-		OUT	36	36.526	-
10	4	4.079	9	10	4	4.112	6		10	4	4.072	6		10	4	4.206	5
11	5	4.848	15	11	5	4.931	15		11	5	4.889	15		11	5	5.017	14
12	3	3.084	8	12	3	3.184	3		12	3	3.106	4		12	3	3.256	2
13	4	4.136	4	13	4	4.118	5		13	4	4.061	7		13	4	4.067	11
14	4	3.965	14	14	4	4.072	10		14	4	3.942	14		14	4	3.945	15
15	5	4.612	18	15	5	4.652	17		15	5	4.524	18		15	5	4.581	18
16	3	3.073	10	16	3	3.026	14		16	3	3.022	10		16	3	3.186	6
17	4	4.154	2	17	4	4.060	12		17	4	3.944	12		17	4	4.288	1
18	4	4.182	1	18	4	4.124	4		18	4	4.220	1		18	4	4.180	7
IN	36	36.133	-	IN	36	36.279	-		IN	36	35.780	-		IN	36	36.727	-
TL	72	72.168	-	TL	72	72.603	-		TL	72	71.763	-		TL	72	73.253	-

2	004 TOI	JRNAMEN	NT	20	05 TO	JRNAMEN	IT	1	2	006 TOI	JRNAMEN	IT	20	07 TO	JRNAMEN	IT
Hole	Par	Average	Rank	Hole	Par	Average	Rank		Hole	Par	Average	Rank	Hole	Par	Average	Rank
1	4	4.129	8	1	4	4.030	10		1	4	4.166	6	1	4	4.097	4
2	4	4.249	1	2	4	4.027	11		2	4	4.273	2	2	4	3.971	11
3	4	4.022	13	3	4	4.043	9		3	4	3.994	13	3	4	3.929	13
4	3	3.190	3	4	3	3.095	6		4	3	3.138	8	4	3	3.091	5
5	5	4.711	17	5	5	4.592	18		5	5	4.792	17	5	5	4.626	17
6	4	4.034	12	6	4	3.976	14		6	4	4.045	11	6	4	3.926	14
7	5	4.776	16	7	5	4.783	16		7	5	4.803	16	7	5	4.611	18
8	3	3.045	11	8	3	3.057	8		8	3	2.958	14	8	3	2.940	12
9	4	4.014	14	9	4	3.997	13		9	4	4.059	10	9	4	4.034	8
OUT	36	36.171	-	OUT	36	35.601	-		OUT	36	36.228	-	OUT	36	35.226	_
10	4	4.092	10	10	4	4.098	5		10	4	4.361	1	10	4	4.160	3
11	5	4.902	15	11	5	4.853	15		11	5	4.927	15	11	5	4.820	15
12	3	3.179	4	12	3	3.016	12		12	3	3.166	6	12	3	3.091	5
13	4	4.154	5	13	4	4.106	4		13	4	4.186	5	13	4	3.989	10
14	4	4.151	6	14	4	4.136	3		14	4	4.068	9	14	4	4.046	7
15	5	4.574	18	15	5	4.688	17		15	5	4.634	18	15	5	4.706	16
16	3	3.109	9	16	3	3.073	7		16	3	3.003	12	16	3	3.023	9
17	4	4.230	2	17	4	4.141	2		17	4	4.206	4	17	4	4.171	2
18	4	4.134	7	18	4	4.220	1		18	4	4.225	3	18	4	4.260	1
IN	36	36.527	_	IN	36	36.332	-		IN	36	36.775	-	IN	36	36.266	-
TL	72	72.697	-	TL	72	71.932	-		TL	72	73.003	-	TL	72	71.491	-

20	008 TO	JRNAMEN	IT	20	09 TO	JRNAMEN	IT	ı	2	010 TOL	JRNAMEN	IT	1 2	011 TO	URNAMEN	IT
Hole	Par	Average	Rank	Hole	Par	Average	Rank		Hole	Par	Average	Rank	Hole	Par	Average	Rank
1	4	4.144	10	1	4	4.197	7		1	4	4.013	10	1	4	4.050	10
2	4	4.138	11	2	4	4.153	9		2	4	4.003	11	2	4	4.084	8
3	4	4.064	14	3	4	4.028	13		3	4	3.945	15	3	4	4.011	11
4	3	3.228	4	4	3	3.205	6		4	3	3.099	4	4	3	3.155	5
5	5	4.908	17	5	5	4.762	17		5	5	4.613	18	5	5	4.639	17
6	4	4.151	8	6	4	4.010	14		6	4	4.076	6	6	4	3.976	12
7	5	4.818	18	7	5	4.698	18		7	5	4.798	17	7	5	4.600	18
8	3	3.195	6	8	3	3.038	12		8	3	3.092	5	8	3	2.961	14
9	4	4.192	7	9	4	4.120	10		9	4	4.045	9	9	4	4.071	9
OUT	36	36.838	-	OUT	36	36.212	-		OUT	36	35.683	-	OUT	36	35.547	-
10	4	4.315	2	10	4	4.261	3		10	4	4.309	1	10	4	4.129	6
11	5	5.044	15	11	5	4.826	15		11	5	4.958	13	11	5	4.771	15
12	3	3.215	5	12	3	3.230	4		12	3	3.293	2	12	3	3.174	4
13	4	4.151	8	13	4	4.212	5		13	4	4.068	7	13	4	4.121	7
14	4	4.113	13	14	4	4.105	11		14	4	3.955	14	14	4	3.963	13
15	5	4.928	16	15	5	4.775	16		15	5	4.812	16	15	5	4.666	16
16	3	3.136	12	16	3	3.187	8		16	3	2.982	12	16	3	3.268	2
17	4	4.359	1	17	4	4.274	2		17	4	4.107	3	17	4	4.216	3
18	4	4.297	3	18	4	4.343	1		18	4	4.068	7	18	4	4.274	1
IN	36	37.559	-	IN	36	37.212	-		IN	36	36.552	-	IN	36	36.582	-
TL	72	74.397	-	TL	72	73.425	-		TL	72	72.236	-	TL	72	72.129	-

2	012 TOI	JRNAMEN	IT	1 20)13 TO	JRNAMEN	IT	ı	20)14 TOL	JRNAMEN	IT	1 20	15 TO	JRNAMEN	IT
Hole	Par	Average	Rank	Hole	Par	Average	Rank		Hole	Par	Average	Rank	Hole	Par	Average	Rank
1	4	4.101	10	1	4	4.091	10		1	4	4.184	3	1	4	4.060	7
2	4	4.183	7	2	4	4.023	13		2	4	4.100	7	2	4	3.990	11
3	4	4.045	13	3	4	4.112	9		3	4	4.000	11	3	4	3.969	12
4	3	3.214	6	4	3	3.154	7		4	3	3.095	9	4	3	3.152	4
5	5	4.743	18	5	5	4.653	18		5	5	4.606	16	5	5	4.677	16
6	4	4.108	8	6	4	3.997	14		6	4	3.877	14	6	4	3.966	13
7	5	4.825	16	7	5	4.830	16		7	5	4.586	17	7	5	4.651	17
8	3	3.093	11	8	3	3.198	5		8	3	2.949	13	8	3	3.010	9
9	4	4.103	9	9	4	4.157	6		9	4	3.985	12	9	4	3.945	14
OUT	36	36.415	-	OUT	36	36.217	_		OUT	36	35.381	-	OUT	36	35.420	_
10	4	4.251	3	10	4	4.240	3		10	4	4.095	8	10	4	4.226	2
11	5	4.955	15	11	5	4.817	17		11	5	4.808	15	11	5	4.803	15
12	3	3.304	2	12	3	3.285	2		12	3	3.161	5	12	3	3.100	6
13	4	4.077	12	13	4	4.076	11		13	4	4.115	6	13	4	4.021	8
14	4	4.034	14	14	4	4.073	12		14	4	4.023	10	14	4	4.008	10
15	5	4.796	17	15	5	4.883	15		15	5	4.476	18	15	5	4.617	18
16	3	3.368	1	16	3	3.339	1		16	3	3.320	2	16	3	3.186	3
17	4	4.233	5	17	4	4.120	8		17	4	4.182	4	17	4	4.115	5
18	4	4.243	4	18	4	4.206	4		18	4	4.338	1	18	4	4.241	1
IN	36	37.262	_	IN	36	37.039	_		IN	36	36.517		IN	36	36.318	
TL	72	73.677	-	TL	72	73.256	-		TL	72	71.898	-	TL	72	71.738	-

2	016 TOI	JRNAMEN	IT	. 20)17 TOI	JRNAMEN	IT	ı	2018 TO	URNAMEI	NT	20	19 TO	URNAMEN	NT
Hole	Par	Average	Rank	Hole	Par	Average	Rank	Hole	Par	Average	Rank	Hole	Par	Average	Rank
1	4	4.077	7	1	4	4.103	9	1	4	3.98Ŏ	12	1	4	4.04	8
2	4	3.954	11	2	4	4.105	8	2	4	4.023	9	2	4	4.04	9
3	4	3.856	14	3	4	4.064	11	3	4	4.025	8	3	4	4.00	12
4	3	3.085	6	4	3	3.210	4	4	3	3.043	7	4	3	3.09	7
5	5	4.598	16	5	5	4.679	16	5	5	4.538	18	5	5	4.53	18
6	4	3.918	12	6	4	4.133	7	6	4	3.898	14	6	4	4.00	13
7	5	4.482	18	7	5	4.605	18	7	5	4.688	17	7	5	4.70	17
8	3	2.985	10	8	3	3.038	13	8	3	3.015	10	8	3	3.02	11
9	4	4.064	8	9	4	4.095	10	9	4	4.069	6	9	4	4.09	6
OUT	36	35.018	_	OUT	36	36.033	_	OÙ-	Г 36	35.279	_	OUT	36	35.500	_
10	4	4.103	5	10	4	4.203	5	10	4	4.079	4	10	4	4.21	2
11	5	4.740	15	11	5	4.808	15	11	5	4.835	15	11	5	4.91	15
12	3	3.134	4	12	3	3.254	3	12	3	3.084	3	12	3	3.19	3
13	4	3.997	9	13	4	4.064	11	13	4	4.005	11	13	4	4.03	10
14	4	3.894	13	14	4	3.941	14	14	4	3.975	13	14	4	3.92	14
15	5	4.585	17	15	5	4.664	17	15	5	4.741	16	15	5	4.76	16
16	3	3.232	1	16	3	3.367	1	16	3	3.114	2	16	3	3.11	5
17	4	4.137	3	17	4	4.185	6	17	4	4.074	5	17	4	4.17	ă
18	4	4.147	2	18	4	4.279	2	18	4	4.211	1	18	4	4.28	1
IN	36	35.969	_	IN	36	36.764	_	IN	36	36.117	_	IN	36	36.581	_
ΤĹ	72	70.987	-	Τ̈́L	72	72.797	-	Τ̈́L	72	71.396	-	Τ̈́L	72	72.081	-

20)20 TO	URNAMEN	IT.	l 20	21 TO	JRNAMEN	NT	1	20	22 TOI	JRNAMEI	NT	l 20	23 TO	URNAMEN	IT.
Hole	Par	Average	Rank	Hole	Par	Average	Rank		Hole	Par	Average	Rank	Hole	Par	Average	Rank
1	4	4.126	11	1	4	4.207	4		1	4	4.215	4	1	4	4.204	6
2	4	4.158	9	2	4	3.995	T13		2	4	4.085	12	2	4	4.139	8
3	4	4.121	12	3	4	4.035	11		3	4	4.090	10	3	4	4.046	13
4	3	3.135	10	4	3	3.081	10		4	3	3.103	9	4	3	3.130	9
5	5	4.739	18	5	5	4.648	18		5	5	4.777	16	5	5	4.905	15
6	4	4.187	8	6	4	4.212	3		6	4	4.088	11	6	4	4.000	14
7	5	4.764	17	7	5	4.782	17		7	5	4.753	17	7	5	4.755	17
8	3	3.261	3	8	3	3.132	7		8	3	3.143	7	8	3	3.117	10
9	4	4.241	5	9	4	4.099	9		9	4	4.114	8	9	4	4.109	11
OUT	36	36.732	_	OUT	36	36.191	_		OUT	36	36.369	_	OUT	36	36.405	_
10	4	4.246	4	10	4	4.261	2		10	4	4.273	2	10	4	4.149	7
11	5	4.884	16	11	5	4.933	15		11	5	4.883	15	11	5	4.807	16
12	3	3.239	6	12	3	3.180	6		12	3	3.164	5	12	3	3.220	5
13	4	3.961	14	13	4	4.011	12		13	4	4.024	13	13	4	4.228	4
14	4	4.057	13	14	4	3.995	T13		14	4	3.987	14	14	4	4.079	12
15	5	4.929	15	15	5	4.815	16		15	5	4.658	18	15	5	4.541	18
16	3	3.468	1	16	3	3.113	8		16	3	3.162	6	16	3	3.364	2
17	4	4.190	7	17	4	4.183	5		17	4	4.252	3	17	4	4.329	3
18	4	4.303	2	18	4	4.293	1		18	4	4.292	1	18	4	4.399	1
IN	36	37.276	_	IN	36	36.782	_		IN	36	36.695	_	IN	36	37.117	_
TL	72	74.007	_	TL	72	72.973	_		TL	_	73.064	_	TL	72	73.522	_

1976	5-2023	TOURNAI	
Hole	Par	Average	Rank
1	4	4.127	8
2	4	4.155	6
3	4	4.059	14
4	3	4.059 3.157	14 5
5	5	4.740	17
6	4	4.088	12
1 2 3 4 5 6 7 8 9	5	4.764 3.083	17 12 16 13 9
8	3	3.083	13
9	4	4.110	9
OUT 10 11	36	36.281	_
10	4	4.163	T3
11	5	4.896	15
12	3	3.149	T3 15 7 10 11 18 2 T3
13	4	4.103	10
14	4	4.098	11
15	5	4.692	18
16	3	3.164	2
17	4	4.163	T3
12 13 14 15 16 17 18 IN	4 4 4 3 5 4 5 3 4 4 5 3 4 4 5 3 4 4 5 3 4 4 5 3 4 4 5 3 4 4 5 3 4 4 5 3 4 5 3 4 4 5 3 4 5 3 4 5 3 4 5 3 4 5 3 4 5 3 4 5 3 4 5 3 4 5 3 4 5 3 4 5 3 4 5 3 4 5 3 4 5 3 4 5 3 5 3	4.247	1
IN	36	36.676	_
TL	72	72.981	_

Memorial Tournament Scoring Summary

Scores 1976	Round 1	Round 2	Round 3	Round 4	Total	Scores 1983	Round 1	Round 2	Round 3	Round 4	Total
Below 70 Below Par Par & Below At Even Par Over Par 80 & Over Total Rounds Scoring Average	2 7 11 4 81 16 92 76.185	1 6 11 5 77 17 88 76.523	1 10 21 11 51 5 72 75.014	3 8 15 7 56 4 71 75.070	7 31 58 27 265 42 323 75.771	Below 70 Below Par Par & Below At Even Par Over Par 80 & Over Total Rounds Scoring Average	5 20 33 13 65 5 98 74.134	15 30 44 14 54 6 98 73.591	8 26 34 8 36 0 70 72.656	4 12 15 15 43 2 70 73.600	32 88 126 50 198 13 336 73.556
1977 Below 70 Below Par Par & Below At Even Par Over Par 80 & Over Total Rounds Scoring Average	2 17 28 11 74 8 103 75.029	5 14 24 10 78 12 102 75.077	5 16 23 7 52 3 75 74.052	2 10 12 2 63 7 75 75.013	14 57 87 30 267 30 355 74.833	1984 Below 70 Below Par Par & Below At Even Par Over Par 80 & Over Total Rounds Scoring Average	12 29 46 17 57 2 103 73.191	2 9 22 13 81 9 103 75.233	2 12 20 8 51 3 71 73.972	8 22 31 9 40 1 71 73.070	24 72 119 47 229 15 348 73.930
1978 Below 70 Below Par Par & Below At Even Par Over Par 80 & Over Total Rounds Scoring Average	8 27 38 11 67 2 105 73.628	8 19 28 9 77 3 105 74.199	2 9 13 4 60 8 73 75.125	1 6 11 5 62 10 73 75.972	19 61 90 29 266 23 356 74.584	1985 Below 70 Below Par Par & Below At Even Par Over Par 80 & Over Total Rounds Scoring Average	8 19 32 13 67 4 99 73.818	3 17 28 11 71 3 99 74.020	6 24 30 6 42 2 72 73.194	3 7 12 5 60 8 72 75.458	20 67 102 35 240 17 342 74.090
1979 Below 70 Below Par Par & Below At Even Par Over Par 80 & Over Total Rounds Scoring Average	1 4 7 3 98 16 105 76.290	1 2 3 1 100 42 103 78.737	2 8 14 6 60 5 74 74.883	7 17 30 13 44 1 74 73.672	11 31 54 23 302 64 356 76.161	1986 Below 70 Below Par Par & Below At Even Par Over Par 80 & Over Total Rounds Scoring Average	18 37 60 23 42 5 102 72.422	24 45 58 13 43 2 101 72.139	18 42 53 11 24 2 77 71.494	20 37 40 3 36 1 76 71.974	80 161 211 50 145 10 356 72.045
1980 Below 70 Below Par Par & Below At Even Par Over Par 80 & Over Total Rounds Scoring Average	8 27 41 14 49 2 90 73.210	14 31 46 15 44 3 90 72.977	7 29 44 15 31 1 75 72.558	3 15 23 8 52 5 75 74.235	32 102 154 52 176 11 330 73.231	1987 Below 70 Below Par Par & Below At Even Par Over Par 80 & Over Total Rounds Scoring Average	22 49 58 9 49 2 107 72.299	21 43 61 18 46 1 107 71.972	21 41 53 12 24 0 77 71.195	17 37 45 8 32 2 77 72.312	81 170 217 47 151 5 368 71.975
1981 Below 70 Below Par Par & Below At Even Par Over Par 80 & Over Total Rounds Scoring Average	5 20 32 12 59 9 91 74.120	6 16 29 13 61 5 90 74.000	8 21 27 6 49 2 76 73.575	0 7 7 8 61 6 76 75.825	19 64 95 39 230 22 333 74.352	1988 Below 70 Below Par Par & Below At Even Par Over Par 80 & Over Total Rounds Scoring Average	8 20 35 15 67 5 102 73.961	8 29 36 7 65 7 101 73.663	14 31 40 9 34 2 74 72.149	11 17 29 12 44 1 73 73.247	41 97 140 43 210 15 350 73.342
1982 Below 70 Below Par Par & Below At Even Par Over Par 80 & Over Total Rounds Scoring Average	5 24 33 9 69 5 103 74.149	15 27 48 21 52 2 102 72.980	16 36 42 6 32 2 74 71.861	0 8 19 11 55 2 74 74.282	36 95 142 47 208 11 353 73.359	1989 Below 70 Below Par Par & Below At Even Par Over Par 80 & Over Total Rounds Scoring Average	1 12 25 13 92 14 117 75.564	8 21 32 11 83 8 115 74.313	11 19 33 14 37 0 70 72.629	11 29 39 10 30 1 69 72.188	31 81 129 48 242 23 371 73.995

Memorial Tournament Scoring Summary (Continued)

Scores 1990	Round 1	Round 2	Round 3	Round 4	Total	Scores	Round 1	Round 2	Round 3	Round 4	Total
Below 70 Below Par Par & Below At Even Par Over Par 80 & Over Total Rounds Scoring Average	1 1 0 105 40 106 78.792	2 10 17 7 84 15 101 75.772	4 16 26 10 47 2 73 74.000	 	7 27 44 17 236 57 280 76.454	Below 70 Below Par Par & Below At Even Par Over Par 80 & Over Total Rounds Scoring Average	15 33 47 14 58 3 105 72.848	23 53 69 16 35 0 104 71.510	19 34 39 5 35 1 74 71.716	-	57 120 155 35 128 4 283 72.061
1991 Below 70 Below Par Par & Below At Even Par Over Par 80 & Over Total Rounds Scoring Average	16 32 43 11 60 3 103 73.291	18 49 58 9 45 3 103 72.311	12 25 41 16 37 2 78 72.590	12 32 41 9 37 1 78 72.436	58 138 183 45 173 9 362 72.675	1998 Below 70 Below Par Par & Below At Even Par Over Par 80 & Over Total Rounds Scoring Average	26 45 57 12 47 2 104 71.856	18 45 58 13 45 0 103 72.126	31 50 56 6 15 0 71 70.056	9 25 34 9 37 1 71 72.746	84 165 205 40 144 3 349 71.763
1992 Below 70 Below Par Par & Below At Even Par 0 Ver Par 80 & Over Total Rounds Scoring Average	18 41 57 16 56 2 113 72.788	31 62 80 18 30 0 110 71.064	33 59 62 3 15 0 77 70.091	26 49 57 8 19 0 76 70.671	108 211 256 45 120 2 376 71.303	1999 Below 70 Below Par Par & Below At Even Par Over Par 80 & Over Total Rounds Scoring Average	15 39 56 17 49 3 105 72.705	20 39 49 10 54 5 103 72.699	6 25 40 15 35 1 75 72.747	11 30 40 10 35 1 75 72.080	52 133 185 52 173 10 358 72.580
1993 Below 70 Below Par Par & Below At Even Par Over Par 80 & Over Total Rounds Scoring Average	27 58 78 20 36 2 114 71.614	18 39 57 18 53 2 110 72.545	11 19 31 12 42 2 73 73.000	18 38 52 14 21 0 73 71.466	74 154 218 64 152 6 370 72.136	2000 Below 70 Below Par Par & Below At Even Par Over Par 80 & Over Total Rounds Scoring Average	3 18 32 14 73 7 105 74.352	27 54 74 20 30 1 104 71.337	23 39 51 12 29 0 80 71.363	13 36 45 9 34 0 79 72.089	66 147 202 55 166 8 369 72.365
1994 Below 70 Below Par Par & Below At Even Par Over Par 80 & Over Total Rounds Scoring Average	9 27 47 20 66 3 113 73.504	17 35 44 9 69 3 113 73.327	16 35 49 14 25 0 74 71.568	18 32 43 11 31 3 74 72.365	60 129 183 54 191 9 374 72.842	2001 Below 70 Below Par Par & Below At Even Par Over Par 80 & Over Total Rounds Scoring Average	22 39 59 20 45 2 104 72.250	20 44 52 8 52 1 104 72.442	7 22 31 9 39 3 70 73.157	10 26 32 6 38 0 70 72.814	59 131 174 43 174 6 348 72.614
1995 Below 70 Below Par Par & Below At Even Par Over Par 80 & Over Total Rounds Scoring Average	31 56 76 20 37 1 113 71.434	15 44 66 22 45 1 111 72.279	26 45 54 9 22 0 76 70.725	28 41 52 11 24 0 76 70.947	100 186 248 62 128 2 376 71.441	2002 Below 70 Below Par Par & Below At Even Par Over Par 80 & Over Total Rounds Scoring Average	10 27 39 12 66 4 105 73.390	33 62 73 11 31 0 104 70.971	26 47 59 12 16 0 75 70.760	18 39 44 5 31 0 75 71.573	87 175 215 40 144 4 359 71.763
1996 Below 70 Below Par Par & Below At Even Par Over Par 80 & Over Total Rounds Scoring Average	7 23 41 18 69 2 110 73.307	20 48 57 9 52 0 109 72.163	17 39 51 12 27 0 78 71.450	9 26 32 6 46 1 78 72.846	53 136 181 45 194 3 375 72.492	2003 Below 70 Below Par Par & Below At Even Par Over Par 80 & Over Total Rounds Scoring Average	25 46 56 10 48 1 104 72.00	19 36 55 19 47 2 102 72.549	1 11 16 5 53 11 69 75.493	7 10 19 9 50 4 69 73.942	52 103 146 43 198 18 344 73.253

Memorial Tournament Scoring Summary (Continued)

Scores 2004	Round 1	Round 2	Round 3	Round 4	Total	Scores 2011	Round 1	Round 2	Round 3	Round 4	Total
Below 70 Below Par Par & Below At Even Par Over Par 80 & Over Total Rounds Scoring Average	10 38 47 9 58 4 105 73.133	14 31 42 11 60 3 102 72.882	14 29 42 13 33 1 75 72.267	15 31 45 14 30 1 75 72.267	53 129 176 47 181 9 357 72.695	Below 70 Below Par Par & Below At Even Par Over Par 80 & Over Total Rounds Scoring Average	21 51 66 15 52 4 118 72.542	18 48 66 18 50 3 116 72.198	15 29 38 9 35 1 73 72.411	23 43 52 9 21 2 73 71.068	77 171 222 51 158 10 380 72.129
2005 Below 70 Below Par Par & Below At Even Par Over Par 80 & Over Total Rounds Scoring Average	27 47 60 13 45 1 105 72.000	17 45 66 21 39 0 105 71.781	26 42 48 6 31 0 79 71.025	9 21 35 14 44 3 79 72.949	79 155 209 54 159 4 368 71.931	2012 Below 70 Below Par Par & Below At Even Par Over Par 80 & Over Total Rounds Scoring Average	10 34 54 20 66 5 120 73.275	7 23 37 14 79 4 116 73.992	3 14 17 3 54 3 71 74.324	11 19 30 11 41 4 71 73.31	31 90 138 48 240 16 378 73.677
2006 Below 70 Below Par Par & Below At Even Par 0 Ver Par 80 & Over Total Rounds Scoring Average	16 40 46 6 60 3 106 72.821	12 38 56 18 45 6 101 72.901	7 19 26 7 48 4 74 73.649	11 28 36 8 38 2 74 72.757	46 125 164 39 191 15 355 73.004	2013 Below 70 Below Par Par & Below At Even Par Over Par 80 & Over Total Rounds Scoring Average	12 40 57 17 63 3 120 73.000	10 35 47 12 70 6 117 74.132	6 19 30 11 43 3 73 73.603	10 28 37 9 36 3 73 72.671	38 122 171 49 212 15 383 73.254
2007 Below 70 Below Par Par & Below At Even Par Over Par 80 & Over Total Rounds Scoring Average	29 57 66 9 38 0 104 71.240	17 37 57 20 46 2 103 72.379	19 44 54 10 18 1 72 71.139	18 40 51 11 20 0 71 70.930	83 178 228 50 122 3 350 71.491	2014 Below 70 Below Par Par & Below At Even Par Over Par 80 & Over Total Rounds Scoring Average	20 44 63 19 57 1 120 72.158	33 63 81 18 38 1 119 71.42	22 37 47 10 29 2 76 71.763	12 24 38 14 38 0 76 72.368	87 168 229 61 162 4 391 71.898
2008 Below 70 Below Par Par & Below At Even Par Over Par 80 & Over Total Rounds Scoring Average	13 35 46 11 74 8 120 73.733	3 15 27 12 91 21 118 75.856	6 17 22 5 54 4 76 73.961	8 25 30 5 46 6 76 73.618	30 92 125 33 265 39 390 74.397	2015 Below 70 Below Par Par & Below At Even Par Over Par 80 & Over Total Rounds Scoring Average	31 67 84 17 36 0 120 71.300	36 65 82 17 37 3 119 71.260	13 35 44 9 27 2 71 72.183	12 23 32 9 39 39 3 71 72.831	92 190 242 52 139 8 391 71.738
2009 Below 70 Below Par Par & Below At Even Par Over Par 80 & Over Total Rounds Scoring Average	17 34 47 13 73 9 120 73.608	16 35 45 10 72 4 117 73.359	9 20 29 9 48 2 77 73.195	8 20 27 7 50 2 77 73.468	50 109 148 39 243 17 391 73.425	2016 Below 70 Below Par Par & Below At Even Par Over Par 80 & Over Total Rounds Scoring Average	43 79 95 16 25 1 120 70.683	41 71 83 12 35 0 118 70.913	33 56 62 6 13 1 75 70.307	13 27 36 9 39 0 75 72.267	130 233 276 43 112 2 388 70.987
2010 Below 70 Below Par Par & Below At Even Par Over Par 80 & Over Total Rounds Scoring Average	22 48 66 18 54 1 120 72.075	21 49 67 18 53 5 120 72.642	20 41 51 10 20 0 71 70.972	7 21 32 11 39 2 71 73.085	70 159 216 57 166 8 382 72.236	2017 Below 70 Below Par Par & Below At Even Par Over Par 80 & Over Total Rounds Scoring Average	12 34 47 13 72 1 119 73.319	26 49 62 13 57 2 119 72.319	15 44 54 10 22 0 76 71.553	6 17 22 5 54 5 76 73.974	59 144 185 41 205 8 390 72.797

Memorial Tournament Scoring Summary (Continued)

Scores 2018	Round 1	Round 2	Round 3	Round 4	Total
Below 70	23	53	22	21	119
Below Par	46	79	40	40	205
Par & Below	60	89	53	50	252
At Even Par	14	10	13	10	47
Over Par	60	31	28	23	142
80 & Over	3	2	2	1	8
Total Rounds	120	120	81	73	394
Scoring Average 2019	72.558	70.458	71.173	71.274	71.396
Below 70	22	24	18	13	77
Below Par	44	58	35	33	170
Par & Below	65	75	44	43	227
At Even Par	21	17	9	10	57
Over Par	55	43	29	30	157
80 & Over	2	2	0	2	6
Total Rounds	120	118	73	73	384
Scoring Average	72.55	71.754	71.795	72.123	72.081
2020 Below 70 Below Par Par & Below At Even Par Over Par 80 & Over Total Rounds Scoring Average	7	26	2	1	36
	24	42	20	5	91
	41	54	26	11	132
	17	12	6	6	41
	89	74	48	63	274
	5	6	1	9	21
	130	128	74	74	406
	73.923	73.141	73.703	75.959	74.007
2021 Below 70 Below Par Par & Below At Even Par Over Par 80 & Over Total Rounds Scoring Average	22	15	9	5	51
	38	41	18	19	116
	53	60	27	32	172
	15	19	9	13	56
	66	56	42	36	200
	5	0	2	2	9
	119	116	69	68	372
	73.067	72.543	73.406	73.103	72.973
Below 70 Below Par Par & Below At Even Par Over Par 80 & Over Total Rounds Scoring Average	20	16	12	4	52
	47	33	32	21	133
	58	51	39	28	176
	11	18	7	7	43
	61	67	31	42	201
	3	2	1	7	13
	119	118	70	70	377
	72.706	73.220	72.257	74.214	73.064
2023 Below 70 Below Par Par & Below At Even Par Over Par 80 & Over Total Rounds Scoring Average	9	16	11	1	37
	32	40	29	10	111
	47	54	38	17	156
	15	14	9	7	45
	72	64	28	48	212
	8	2	0	4	14
	119	118	66	65	368
	74.000	72.949	72.242	74.985	73.522
1976-2023 Below 70 Below Par Par & Below At Even Par Over Par 80 & Over Total Rounds Scoring Average	716 1676 2336 660 2927 275 5263 73.246	832 1780 2479 654 2713 270 5192 73.003	629 1390 1813 423 1658 101 3471 72.456	477 1111 1503 412 1852 142 3355 73.105	2654 5957 8131 2149 9150 788 17281 72.981

Position of Leaders by Rounds

Roger Maltbie 2 Hale Irwin Don Bies Jerry Pate 2	288 71 288 71 289 68 290 74	(T4) (T4) (1) (T20)	Round 2 142 (2) 145 (T7) 143 (T3) 147 (T15) 144 (T5)	Round 3 212 (1) 219 (T10) 214 (2) 217 (T6) 216 (T4)	Year 1985 Hale Irwin Lanny Wadkins Bill Kratzert George Burns Corey Pavin Keith Fergus	Score 281 282 284 286 286 286	Round 1 68 (T3) 69 (T5) 69 (T5) 72 (T20) 72 (T20) 73 (T33)	Round 2 136 (1) 141 (T5) 140 (T2) 146 (T28) 146 (T28) 145 (T25)	Round 3 209 (2) 208 (1) 211 (3) 217 (T23) 216 (T14) 214 (T6)
Hubert Green 2 Tom Watson 2 Lou Graham 2 Chi Chi Rodriguez 2	283 71 285 71 287 77 288 70	(T7) (T7) (T68) (T3)	140 (T4) 142 (T8) 141 (T6) 147 (T30) 146 (T21) 139 (3)	210 (2) 214 (T5) 214 (T5) 217 (T10) 219 (T21) 217 (T10)	1986 Hal Sutton Don Pooley Johnny Miller Mark O'Meara Jack Nicklaus John Mahaffey	271 275 276 276 277 277	68 (T7) 69 (T12) 70 (T19) 68 (T7) 66 (T2) 68 (T7)	137 (T5) 136 (T1) 139 (T13) 143 (T31) 136 (T1) 139 (T13)	203 (1) 206 (T2) 208 (T8) 210 (T14) 208 (T8) 208 (T8)
Bill Kratzert 2 Fuzzy Zoeller 2 Ed Sneed 2 Gary Player 2	285 72 287 71 288 69 288 67	(T28) (T14) (T6) (T1)	137 (1) 142 (T8) 144 (T14) 139 (T2) 139 (T2) 143 (T11)	210 (1) 211 (2) 217 (T9) 217 (T9) 214 (T4) 214 (T4)	1987 Don Pooley Curt Byrum Denis Watson Chip Beck Scott Hoch	272 275 276 276 276	70 (T23) 64 (1) 75 (T82) 70 (T23) 67 (T3)	137 (6) 135 (2) 141 (T30) 139 (T13) 131 (1)	202 (2) 204 (3) 206 (T5) 208 (T9) 198 (1)
Miller Barber 2 Bob Gilder 2 Lanny Wadkins 2	288 74 291 74 292 69	(T19) (T19) (T6)	142 (1) 147 (5) 154 (T41) 148 (T6) 146 (T2)	214 (1) 218 (2) 222 (T8) 221 (T6) 220 (T3)	1988 Curtis Strange Hale Irwin David Frost John Huston Andrew Magee	274 276 276 282 282	73 (T36) 70 (T9) 69 (T3) 69 (T3) 70 (T9)	143 (T19) 138 (1) 139 (T2) 139 (T2) 140 (5)	207 (T2) 206 (1) 207 (T2) 211 (T7) 208 (T4)
Tom Watson 2 Mike Reid 2 Miller Barber 2	281 74 282 69 283 72	(T56) (T4) (T28)	140 (T9) 141 (T12) 142 (T19) 138 (T1) 140 (T9)	210 (T2) 210 (T2) 210 (T2) 212 (T10) 210 (T2) 211 (T6)	1989 Bob Tway Fuzzy Zoeller Payne Stewart Mark Calcavecch Bruce Lietzke	277 279 281 nia 283 283	71 (T4) 69 (1) 70 (T2) 72 (T13) 73 (T26)	140 (T2) 135 (1) 143 (T7) 140 (T2) 143 (T7)	208 (2) 207 (1) 216 (T10) 213 (T5) 212 (T3)
Jack Renner 2 Tom Watson 2 Tom Purtzer 2 George Archer 2	285 75 287 72 287 68 287 74	(T54) (T21) (T2) (T46)	139 (1) 145 (T22) 144 (T16) 142 (T5) 143 (T7) 141 (4)	213 (T4) 214 (T8) 213 (T4) 214 (T8) 212 (T1) 212 (T1)	1990 Greg Norman Payne Stewart Mark Brooks Fred Couples Brad Faxon Don Pooley	216 217 218 218 218 218	73 (T2) 74 (T9) 76 (T18) 69 (1) 77 (T26) 73 (T2)	147 (T7) 148 (T12) 146 (T4) 143 (1) 146 (T4) 144 (2)	
Wayne Levi 2 Peter Jacobsen 2 Gil Morgan 2	283 74 283 74 283 72	(T45) (T45) (T25)	143 (T20) 144 (T29) 143 (T20) 142 (T9) 134 (1)	210 (3) 213 (T15) 211 (T4) 209 (T1) 209 (T1)	1991 Kenny Perry Hale Irwin Corey Pavin Mike Hulbert Craig Stadler	273 273 275 279 279	70 (T17) 73 (T44) 66 (1) 73 (T44) 71 (T22)	133 (1) 142 (T20) 137 (T3) 140 (T10) 141 (T16)	202 (1) 207 (T3) 204 (2) 212 (T16) 211 (T11)
Ben Crenshaw David Graham Jim Thorpe Andy Bean	282 67 282 72 283 74 284 69	(T1) (T21) (T41) (T3)	142 (T14) 138 (2) 139 (T3) 143 (T17) 136 (1) 140 (T6)	212 (T6) 211 (T4) 208 (1) 213 (T11) 210 (T2) 210 (T2)	1992 David Edwards Rick Fehr Payne Stewart Joey Sindelar Nolan Henke Mark Brooks	273 273 274 274 275 275	71 (T28) 69 (T12) 72 (T42) 69 (T12) 65 (1) 67 (2)	136 (6) 139 (T13) 142 (T35) 134 (T1) 134 (T1) 135 (T3)	206 (T6) 206 (T6) 208 (T13) 201 (1) 205 (T4) 204 (T2)
Andy Bean 2 Roger Maltbie 2 Payne Stewart 2	280 71 283 70 283 67	(T16) (T13) (T1)	139 (2) 146 (T31) 143 (T11) 142 (T8) 141 (T6)	210 (2) 213 (T3) 216 (T11) 214 (T5) 209 (1)					

Position of Leaders by Rounds (Continued)

Round 3 205 (2) 204 (1) 207 (T3)

208 (T5) 209 (8)

211 (T12)

209 (T10) 207 (T4)

208 (T7) 211 (T21) 210 (T14)

207 (T4) 208 (T7) 204 (1)

203 (1) 205 (2) 213 (T10) 214 (T16) 208 (T)

204 (1) 206 (T2) 207 (T5) 206 (T2) 206 (T2)

204 (T1) 204 (T1)

208 (T10) 208 (T10) 204 (T1)

205 (1) 211 (T6) 208 (3) 212 (T10) 210 (5) 209 (4)

206 (T7) 206 (T7) 210 (T17)

201 (1) 206 (T7) 205 (T4) 204 (T2) 204 (T2)

211 (T2) 211 (T2) 211 (T2) 208 (1) 211 (T2)

Year Score 1993 Score Paul Azinger 274 Corey Pavin 275 Payne Stewart 276 Fred Couples 277 Brad Faxon 277 Jay Haas 277 Jim McGovern 277 Greg Norman 277 Greg Norman 277	Round 1 Round 2 68 (T11) 137 (T4) 69 (T17) 139 (T12 69 (T17) 135 (T1) 67 (T3) 135 (T1) 69 (T17) 138 (T8) 67 (T3) 138 (T8) 67 (T3) 138 (T8) 67 (T3) 138 (T8) 68 (T11) 136 (3)	205 (2)	Year 2001 Score Tiger Woods 271 Paul Azinger 278 Sergio Garcia 278 Stewart Cink 279 Vijay Singh 280 Toru Taniguchi 280 2002	Round 1 Round 2 68 (T5) 137 (T3) 68 (T5) 135 (1) 68 (T5) 137 (T3) 72 (T40) 141 (T19) 70 (T23) 136 (2) 68 (T5) 142 (T27)
Jumbo Ozaki 277 1994 7 Tom Lehman 268 Greg Norman 273 John Cook 276 Donnie Hammond 277 David Edwards 278	67 (T3) 137 (T4) 67 (T2) 134 (1) 70 (T10) 139 (T6) 67 (T2) 136 (T2) 69 (T5) 138 (T4) 69 (T5) 136 (T2)	210 (T13) 201 (1) 209 (T5) 205 (2) 208 (T3) 208 (T3)	Jim Furyk 274 John Cook 276 David Peoples 276 David Duval 277 Harrison Frazar 277 Shigeki Maruyama 277 Vijay Singh 277 Bob Tway 277	71 (T19) 141 (T15) 73 (T40) 142 (T26) 69 (T6) 143 (T39) 75 (T70) 144 (T47) 70 (T11) 135 (2) 74 (T57) 140 (T11) 69 (T6) 136 (T3) 65 (1) 136 (T3)
1995 269 Greg Norman 269 Steve Elkington 273 Mark Calcavecchia 273 273 David Duval 273 Jay Haas 275 Ben Crenshaw 275 Tom Watson 275	66 (T2) 136 (T3) 69 (T20) 137 (T8) 69 (T20) 140 (T15 70 (T32) 141 (T31 72 (T57) 144 (T60 67 (T4) 135 (T1) 67 (T4) 138 (T11) 205 (T3) 210 (T22) 206 (T5)	2003 Kenny Perry 275 Lee Janzen 277 Mike Weir 278 Tiger Woods 279 Vijay Singh 279 2004	65 (2) 133 (1) 67 (T4) 134 (T2) 72 (T47) 142 (T30) 67 (T4) 138 (T7) 67 (T4) 136 (T4)
David Frost	68 (T10) 140 (T15 68 (T10) 135 (T1) 70 (T8) 138 (T3) 72 (T24) 142 (T15 73 (T42) 141 (T13 71 (T15) 143 (T26	204 (2) 204 (1) 209 (T5) 211 (T10)	Ernie Els 270 Fred Couples 274 Tiger Woods 276 Justin Rose 277 K.J. Choi 278 2005 Bart Bryant 272	68 (T1) 138 (T4) 69 (T3) 138 (T4) 72 (T39) 140 (8) 70 (T11) 137 (T1) 71 (T20) 138 (T4)
John Huston 279 1997 Vijay Singh 202 Greg Norman 204 Jim Furyk 204	74 (T63) 135 (1) 70 (T16) 135 (3) 71 (T24) 140 (T13 71 (T24) 137 (T5)	206 (T3)	Fred Couples 273	69 (T13) 138 (T7) 71 (T39) 138 (T7) 67 (T3) 139 (T12) 69 (T13) 137 (T2) 65 (1) 136 (1)
Lee Janzen 205 Scott Hoch 205 Tommy Tolles 205 1998 Fred Couples 271 Andrew Magee 275	70 (T16) 137 (T5) 67 (5) 132 (1) 70 (T16) 134 (2) 68 (T12) 135 (T1) 67 (T5) 138 (T5)	202 (1) 206 (T3)	Carl Pettersson 276 Brett Wetterich 278 Zach Johnson 278 Brandt Jobe 279 Adam Scott 279 Phil Mickelson 279	69 (T3) 136 (1) 69 (T3) 138 (T4) 70 (T17) 138 (T4) 70 (T17) 138 (T4) 71 (T30) 137 (T2) 69 (T3) 139 (T9)
David Duval 276 Jim Furyk 277 Brandel Chamblee 278 Davis Love III 278 1999 Tiger Woods 273	74 (T72) 140 (T18 74 (T72) 142 (T28 71 (T36) 143 (T39 66 (T1) 139 (T12 68 (T5) 134 (1)	ý 209 (T14)) 209 (T14)	2007 K.J. Choi 271 Ryan Moore 272 Kenny Perry 273 Rod Pampling 273 Fredrik Jacobson 274 Stewart Cink 274	69 (T17) 139 (T12) 66 (T4) 135 (T5) 69 (T17) 143 (T41) 65 (T1) 133 (2) 68 (T10) 136 (7) 69 (T17) 140 (T19)
Vijay Singh 275 Olin Browne 279 David Duval 279 Carlos Franco 279 2000 2000	68 (T5) 135 (T2) 72 (T40) 142 (T32 72 (T40) 140 (T16 74 (T69) 141 (T22	206 (2) 214 (T30) 209 (T4) 211 (T10)	Sean O'Hair 274 Adam Scott 274 2008 Kenny Perry 280 Jerry Kelly 282	65 (T1) 135 (T5) 70 (T30) 132 (1) 66 (T2) 137 (T1) 66 (T2) 138 (3)
Tiger Woods 269 Justin Leonard 274 Ernie Els 274 Mike Weir 276 Steve Lowery 278 Steve Flesch 278 Paul Azinger 278	71 (T8) 134 (1) 70 (T4) 140 (T8) 73 (T33) 137 (3) 74 (T46) 139 (T4) 73 (T33) 139 (T4) 76 (T72) 144 (T42) 72 (T19) 143 (T28)		Justin Rose 282 Mathew Goggin 282 Mike Weir 282	68 (T6) 141 (T9) 65 (1) 137 (T1) 71 (T20) 143 (T11)

Position of Leaders by Rounds (Continued)

Year 2009 S	core	Round 1	Round 2	Round 3
Tiger Woods Jim Furyk Jonathan Byrd	276	69 (T9)	143 (T24)	211 (T7)
	277	67 (T2)	137 (T1)	208 (T3)
	280	69 (T9)	137 (T1)	208 (T3)
Mark Wilson	280	68 (T6)	138 (T3)	207 (T1)
Matt Kuchar	282	73 (T48)	140 (T7)	211 (T7)
Davis Love III	282	72 (T35)	140 (T7)	209 (T5)
Matt Bettencourt	282	71 (T22)	139 (T5)	207 (T1)
2010 Justin Rose Rickie Fowler	270 273	65 (T1) 65 (T1)	134 (2) 131 (1)	204 (4) 200 (1)
Bo Van Pelt	276	70 (T23)	139 (T10)	207 (T6)
Ricky Barnes	276	70 (T23)	141 (T25)	203 (T2)
Ryan Moore	277	70 (T23)	139 (T10)	209 (T17)
Phil Mickelson	277	67 (T4)	138 (T8)	208 (T12)
Tim Petrovic	277	69 (T15)	135 (T3)	203 (T2)
2011 Steve Stricker	272	68 (T5)	135 (1)	204 (1)
Matt Kuchar	273	69 (T14)	140 (T12)	208 (T3)
Brandt Jobe	273	71 (T35)	139 (T6)	208 (T3)
Dustin Johnson	276	68 (T5)	141 (T14)	211 (T14)
Rory McIlroy 2012	277	66 (T1)	138 (T2)	209 (T5)
Tiger Woods	279	70 (T11)	139 (T2)	212 (4)
Andres Romero	281	69 (T4)	142 (T12)	214 (T8)
Rory Sabbatini	281	69 (T4)	138 (1)	209 (2)
Daniel Summerhays	283	69 (T4)	140 (T5)	214 (T8)
Spencer Levin	283	67 (T2)	139 (T2)	208 (1)
2013 Matt Kuchar	276	68 (T7)	138 (T4)	208 (1)
Kevin Chappell	278	71 (T27)	142 (T15)	210 (T2)
Kyle Stanley	281	67 (T3)	137 (3)	210 (T2)
Scott Stallings	282	70 (T13)	140 (T6)	215 (T20)
Bill Haas	282	68 (T7)	135 (1)	211 (T4)
2014 Hideki Matsuyama Kevin Na	275 275	70 (T21) 72 (T45)	137 (T4) 141 (T24)	206 (3) 211 (T20)
Bubba Watson	276	66 (T2)	135 (2)	204 (1)
Chris Kirk	278	66 (T2)	136 (3)	210 (T14)
Adam Scott	278	69 (T11)	139 (T10)	207 (4)
David Lingmerth	273	67 (T5)	132 (1)	204 (T2)
Justin Rose	273	68 (T12)	135 (T5)	201 (1)
Francesco Molinari	275	68 (T12)	135 (T5)	204 (T2)
Jordan Spieth	275	68 (T12)	138 (T16)	210 (T24)
Jim Furyk	276	69 (T21)	135 (T5)	205 (4)
Marc Leishman	276	69 (T21)	136 (T11)	207 (T9)
Hideki Matsuyama	276	64 (T1)	135 (T5)	206 (T5)
2016 William McGirt	273	70 (T44)	138 (T22)	202 (T1)
Jon Curran	273	68 (T13)	135 (T5)	203 (T4)
Dustin Johnson	274	64 (1)	135 (T5)	203 (T4)
Matt Kuchar	275	66 (T3)	132 (T1)	202 (T1)
Gary Woodland	275	68 (T13)	133 (T3)	202 (T1)
J.B. Holmes	275	71 (T58)	139 (T32)	206 (T16)
Rory McIlroy	275	71 (T58)	137 (T12)	207 (T21)
		()	(112)	

Year 2017 S Jason Dufner Anirban Lahiri Rickie Fowler Justin Thomas	275 278 278 278 279	Round 1 65 (T1) 74 (T63) 70 (T13) 67 (T5)	Round 2 130 (1) 144 (T40) 136 (3) 138 (T4)	Round 3 207 (T3) 213 (T27) 208 (T6) 207 (T3)
Matt Kuchar	279	69 (T9)	139 (T7)	206 (2)
2018 Bryson DeChambeau Byeong Hun An Kyle Stanley Patrick Cantlay Peter Uihlein	273 273 273 274 275	69 (T16) 68 (T9) 67 (T5) 68 (T9) 69 (T16)	136 (T4) 135 (3) 133 (T1) 137 (T9) 139 (T24)	202 (1) 204 (5) 203 (T2) 203 (T2) 209 (T21)
2019 Patrick Cantlay Adam Scott Martin Kaymer Kevin Streelman Marc Leishman	269 271 273 275 276	68 (T8) 71 (T30) 67 (T3) 72 (T45) 67 (T3)	137 (T5) 137 (T5) 135 (T1) 140 (T18) 138 (T10)	205 (T3) 203 (2) 201 (1) 209 (T10) 207 (T6)
2020 Jon Rahm Ryan Palmer Matthew Fitzpatrick Matt Wallace Jason Day	279 282 283 284 284	69 (T5) 67 (2) 75 (T80) 72 (T25) 73 (T42)	136 (3) 135 (T1) 141 (T16) 142 (T21) 139 (7)	204 (1) 208 (T2) 215 (T18) 212 (T7) 211 (T5)
2021 Patrick Cantlay Collin Morikowa Scottie Scheffler Branden Grace Patrick Reed	275 275 277 278 280	69 (11) 66 (1) 67 (T2) 68 (5) 71 (31)	136 (2) 138 (T3) 138 (T3) 140 (T9) 142 (T23)	204 (T2) 204 (T2) 207 (T4) 207 (T4) 211 (T7)
Billy Horschel Aaron Wise Patrick Cantlay Joaquin Niemann Max Homa Will Zalatoris Denny McCarthy Sahith Theegala Daniel Berger	275 279 281 281 282 282 282 282 282 282	70 (T21) 70 (T21) 72 (T48) 71 (T34) 69 (T11) 68 (T7) 68 (T7) 68 (T7) 70 (T21)	138 (T4) 139 (T9) 141 (T17) 140 (T13) 143 (T29) 141 (T17) 137 (2) 143 (T29) 142 (T24)	203 (1) 208 (2) 210 (T7) 210 (T7) 213 (T19) 212 (T15) 210 (T7) 211 (T12) 209 (T4)
2023 Viktor Hovland Denny McCarthy Scottie Scheffler Si Woo Kim Andrew Putnam Jordan Spieth	281 281 282 283 284 284	71 (T17) 71 (T17) 74 (T59) 71 (T17) 71 (T17) 69 (T3)	142 (T17) 143 (T22) 147 (T61) 139 (T5) 143 (T22) 141 (T12)	211 (T4) 211 (T4) 215 (T32) 210 (T1) 214 (T23) 213 (T14)

Weather Delays

47 of 184 rounds, covering 30 tournaments, have been delayed, suspended or canceled by inclement weather in the 46 years of the Memorial Tournament:

1977

Round 4 – Play suspended from 3-3:20 p.m. by a threat of lightning, from 4:10-6:30 p.m. by thunderstorms and at 7:39 p.m. by a threat of lightning. Play was called for the day at 8:10 p.m. and the round was completed starting at 9 a.m. Monday.

1979

Round 4 – Rain delayed the start of the round 2 hours, 30 minutes, until 12:54 p.m.

1980

Round 3 – Lightning suspended the round for 20 minutes, from 1:08-1:28 p.m.

1982

Round 1 – Thunderstorms suspended play from 3-5:02 p.m. Round 3 – Rain suspended play three times for a total of 3 hours. 58 minutes.

1983

Round 4 – Thunderstorms suspended play from 9:30-11:10 a.m. and from 2:47-4:45 p.m.

1987

Round 3 – Heavy rain and lightning suspended the round at 1:20 p.m. Play was called for the day at 4:45 p.m.

1989

Round 3 – Overnight rain delayed start from 7:38-11:10 a.m. **Round 4** – Heavy fog delayed start from 8:49-9:45 a.m.

1990

Round 3 – Rain suspended play from 1:20-3:35 p.m. **Round 4** – Heavy rain delayed the scheduled start at 8:49 a.m., the round was canceled at 1:10 p.m. and the tournament was reduced to 54 holes.

1991

Round 3 – A thunderstorm delayed the start of the round from 7:30-10:05 a.m.

1992

Round 2 – Rain and lightning suspended play from 3:15-5:05 p.m. and 6-6:25 p.m., when play was called for the day. Sloppy course conditions delayed the resumption of the round Saturday morning, and the third round did not start until 12:30 p.m. **Round 4** – Rain suspended play from 2:30-4:50 p.m.

1993

Round 2 – Lightning and heavy rain suspended play from 12:58-4:30 p.m. Darkness forced play to be called for the day at 8:38 p.m.

1995

Round 1 – Rain stopped play after 65 minutes and forced a restart at 1 p.m. The round was called for the day at 8:30 p.m. with 55 players on the course and completed Friday morning. Round 3 – A series of afternoon storms suspended play from 12:40-4:50 p.m. Play was called for the day at 8:20 p.m. and 22 players finished the round Sunday morning.

1997

Round 3 – Rain suspended play from 9:20-10:40 a.m. and from 12:05-3:15 p.m., when it was called for the day. Rain delayed resumption of the round until 2:33 p.m. Sunday, but torrential rain and unplayable conditions forced another suspension at 4:23 p.m. Play was called for the day at 5:45 p.m. with the leaders through 10 holes, and the tournament was reduced to 54 holes. The third round was completed Monday morning. Round 4 – Canceled.

1002

Round 2 – A thunderstorm suspended play from 5-7:27 p.m., and the round was suspended by darkness at 9 p.m. with three players on the course; they finished Saturday morning. **Round 4** – Lightning in the area suspended play from 4:16-5:02 p.m. and from 6:28-7:07 p.m.

2000

Round 4 – Thunderstorms and heavy rain suspended play at 11:15 a.m. Play was called for the day at 4:15 p.m. because bunkers were washed out and some creeks were overflowing their banks. The round was completed Monday.

2001

Round 2 – Heavy rain suspended play from 10:43 a.m.-12:50 p.m., and play was suspended for the day by darkness at 8:50 p.m. with three players on the course; they finished Saturday morning. Round 3 – Heavy morning rain delayed the start of the round until noon, and it was suspended from 12:25-3:04 p.m. because of unplayable conditions. Play was suspended again from 3:56-4:14 p.m. because of lightning in the area. Darkness suspended play for the day at 8:54 p.m., and 25 players completed the round Sunday morning.

2002

Round 2 – Lightning in the area suspended play from 6:15-7:15 p.m.

2003

Round 3 – Heavy rain suspended play from 11:14 a.m.-noon.

2006

Round 1 – A threat of lightning suspended play at 5:32 p.m. with 30 golfers on the course. Play was called for the day at 6:35 p.m. and the round was completed Friday morning. Round 2 – Play began at 8 a.m. and but was suspended from 10:25 a.m.-4:34 p.m. because of heavy rain and unplayable conditions. Play was called for the day at 8:48 p.m., and 70 players completed the round Saturday. Round 3 – Play began at 1:30 p.m. and was suspended for the day at 7:55 p.m. by a threat of lightning; 24 players completed the round play from 4:03-4:35 p.m.

Weather Delays

2007

Round 3 – Thunderstorms suspended play from 1:28-4 p.m. Round 4 – Thunderstorms delayed the start of the round one hour, to 9 a.m.

2008

Round 3 – A threat of dangerous weather suspended play from 1:39-4:04 p.m.

2010

Round 1 – Thunderstorms suspended play from 9:16-11:20 a.m. and from 3:23-3:57 p.m. **Round 2** – A threat of dangerous weather suspended play from 2:24-2:48 p.m. and from 5:48-6:23 p.m. **Round 3** – Thunderstorms delayed the start of the round until 11:45 a.m. and suspended play from 3:31-5:15 p.m.

2011

Round 4 – Dangerous weather conditions suspended play from 4:22-6:56 p.m.

2012

Round 2 – Heavy rain suspended play from 9:44-11:32 a.m.

2013

Round 2 – Threats of dangerous weather suspended play from 2:36-2:58 p.m. and from 4:49-6:16 p.m., and play was called for the day at 7:07 p.m. because of heavy rain.

2016

Round 3 – Lightning in the area suspended play from 5:02-7:15 p.m. **Round 4** – A threat of dangerous weather suspended play from 2:14-3:41 p.m.

2017

Round 4 – Thunderstorms suspended play from 4:18-5:35 p.m. and from 6:48-8:06 p.m.

2018

Round 2 – Severe weather in the area suspended play from 4:17-5:45 p.m.

2020

Round 4 – Play was suspended at 3:41 p.m. because of a dangerous weather situation and resumed at 4:30 p.m.

2021

Round 1 – Thunderstorms suspended play from 12:46-2:45 p.m. and again at 4:17 p.m. Play was scheduled to resume at 6:30 p.m., but golfers were removed from the course because of more dangerous weather approaching. The round was suspended for the day at 6:41 p.m. Round 2 – Fog delayed the scheduled 7:30 a.m. resumption of the first round until 7:53 a.m. The second round began at 11:20 a.m. and was suspended by darkness at 8:44 p.m. Round 4 – The final two pairings were held in place from 5:46-5:51 p.m. because of a heavy rain shower.play from 4:03-4:35 p.m.

Course Changes

Aside from adding and reworking bunkers, reshaping a couple of greens and removing some trees, the Muirfield Village Golf Club course remained essentially as Jack Nicklaus originally designed it for the first 20 years of the Memorial Tournament. In 1996, it measured less than 100 yards longer from the back tees than it did in 1976, when it was 7,027 yards.

Beginning in 1999, however, Nicklaus began making changes to the course in reaction to how much farther the golf ball was traveling because of stronger and more athletic golfers taking advantage of technological advances in clubs and balls. Following is a chronology of strategic changes made to the course since then:

1999

In response to a survey of PGA Tour players that recommended many fairways should be narrowed to toughen the course's challenge, fairways were narrowed by 3 to 18 yards in the landing areas on Nos. 1, 5, 7, 10, 13, 14, 17 and 18.

Also:

- **No. 10** The bunker on the left side of the landing area was moved 7 yards farther from the tee and deepened, and rough was grown in behind it.
- No. 13 The tee was moved back 13 yards, increasing the length of the par-4 to 455 yards. The bunker on the left side of the landing area was moved 10 yards farther from the tee and deepened, and another bunker was added beyond it.
- **No.** 17 A bunker was added to the right side of the fairway about 285 yards from the tee.

2000

- **No. 5** The stream that bisects the fairway and turned left near the front of the green was widened to abut most of the front of the green, creating a more challenging second-shot approach.
- **No.** 6 The tee was moved back 12 yards, increasing the length of the hole to 447 yards. A tree right of the green was removed and replaced with a run-up area.
- **No. 7** The tee was moved back 7 yards, lengthening the hole to 563 yards. Undulations were added to a rebuilt green to create more challenging pin positions.
- **No. 15** The green, lowered to create a gallery amphitheater, also was pitched left to right, toward a steep bank, to create more difficult wedge shots from the hillside left of the green. A bunker in front of the green was replaced with a run-up area.

2001

- **No.** 5 Rough right of the green was replaced with fairway to carry mishit shots away from the green.
- **No.** 7 One of two bunkers on the left side of the fairway was moved 45 yards closer to the tee, and closer to the other bunker, to challenge drives over the dogleg.

No. 11 – The tee was moved back 28 yards to try to influence more players to hit driver off the tee. The length of the hole increased to 567 yards.

No. 15 – Rough in the back-right corner of the green was replaced with fairway to carry mishit shots away from the green.

2002

No. 18 – A bunker was added to the dogleg on the right side of the fairway, increasing the distance necessary to carry the hazard from 305 to 330 yards. The creek bordering the left side of the hole was rerouted closer to the fairway, narrowing the landing area to 40 yards at 250 yards off the tee and to 30 yards at 300 yards out.

2003

No. 17 – Nicklaus said he added "a little bit of spice" to what he had termed a "blah" hole when he bulldozed it from tee to green. He added 41 yards to it (to 478) by moving the tee back as far as possible. He lowered the green and moved it forward slightly to bring into play a creek in front of it that had been buried previously. The large waste bunker that spanned much of the left side of the fairway was removed. In its place, four deep bunkers were positioned to frame the landing area, from 260 to 310 yards off the tee, with a 23-yard chute between the farthest bunkers.

2004

No. 18 – Four sand bunkers, each 7 to 7 1/2 feet deep, were added to the right side of the fairway, and another was modified, further increasing the distance necessary to carry the hazard from the tee to 342 yards.

2005

No. 10 – The tee was moved back 30 yards, increasing the length of the hole to 471 yards.

2006

Fairway grass was mowed toward greens for the first time, instead of in a checkerboard pattern, to increase the speed of the fairways.

Also, a new aeration system was installed under all 18 greens to vacuum water out of them after heavy rain and speed the resumption of play.

Course Changes (Continued)

- **No. 1** The tee was moved back 19 yards to lengthen the carry over the fairway bunkers to about 290 yards. The overall length of the hole increased to 470 yards.
- **No. 10** A dying tree by the left fairway bunker was removed and the bunker was deepened to create more of a deterrent to players trying to fly it with their drives.
- **No. 12** The tee was moved back 18 yards, increasing the length of the hole to 184 yards.
- **No. 13** Because of the new tee at No. 12, the fairway was moved slightly to the right and narrowed in the landing area, the left fairway bunker closer to the tee was removed, and the remaining bunker was deepened and enlarged to require a carry of 308 yards to clear it.

2007

- **No. 1** A year after the tee was moved back, increasing the length of the hole to 470 yards, the three bunkers at the crook in the dogleg were deepened, and the farthest was repositioned closer to the fairway, to further increase the risk of trying to fly the dogleg off the tee.
- **No.** 15 In hopes of making more players hit driver on the hole, the tee was moved back 26 yards and lowered, increasing the distance to nearly 300 yards to the top of the ridge the go-point for players trying to reach the green in two shots. The overall length of the hole increased to 529 yards.

2009

Nos. 11 and 18 – Greens were raised in front to add pin positions and address a problem during the 2008 tournament of approach shots and putts rolling off the front.

2011

No. 16 – To strengthen the par-3 before the course hosted the 2013 Presidents Cup matches, the green was repositioned and the deep bunker guarding its left front was replaced with a lake. Three bunkers were added behind the new green. The length of the hole decreased by 14 yards, to 201.

2014

No. 18 – The tee was moved back 40 yards to further challenge players trying to fly the dogleg. The length of the hole increased to 484 yards.

2015

No. 18 – Six sand bunkers that were added a decade earlier along the right side of the fairway, beyond the dogleg, were either removed or converted to grassy hollows.

2020

Nos. 8, 11 and 15 – New championship tees were built on the holes and increased the yardages of each. The 8th was lengthened by 25 yards, to 210. The 11th grew by 15 yards, to 582. The 15th added 30 yards, to 559. The changes increased the total length of the golf course to 7,462 yards.

2021

The course underwent its most extensive renovation since it opened as greens were rebuilt, recontoured and resodded, tees, fairways and rough were regrassed, and bunkers were excavated and rebuilt with uniform depths of sand. The Tournament course was lengthened by 151 yards – to 7,543 – and more than 80 trees were planted to ensure for a proper succession over time as older trees decline and die.

- No. 1 Tees were moved forward and to the left to decrease the dogleg, a new green was built 17 yards behind the previous one, and fairway was added right of the green to feed balls to the green. Bunkers right of the fairway were moved left and closer to the green, making the carry over the last bunker 345 yards. Bunkers were built left and short right of the new green.
- No. 2 The Tournament tee was moved back 8 yards, and 5-10 feet of the front left portion of the green was removed to allow for a better view into the left greenside bunker.
- No. 3 Tees were moved to the right and down the hill to bring the creek more into play on the tee shot. Water also will be more in play on the approach because the bunker in front of the green was removed and the green shifted forward to the water's edge. A fairway pad was added left of the green as a bailout.
- **No. 4** The hole plays 10 yards longer than previously after the back bunker was removed and more green added. The green is now more than 150 feet long and the hole measures more than 230 yards. The green was recontoured to add pin positions on the right half of the green, nearer the bunkers.
- No. 5 The Tournament tee was shifted forward and left to decrease the dogleg. Beyond the landing area, the fairway was removed to discourage long hitters from trying to cut the dogleg with their tee shots. A smaller, more strategic green was built about 20 yards behind and left of the previous one to make bailout shots to the right more difficult. The hole plays 16 yards longer than previously.
- **No.** 6 A new fairway bunker complex was built to create a more challenging tee shot either over or between the new bunkers. A portion of the green was recontoured to add potential pin areas.

Course Changes (Continued)

- No. 7 The challenge of hitting the par-5 green in two was enhanced by several changes. The left fairway bunker farthest from the tee was moved more into the fairway, and a bunker was added right of the landing area, to reduce the margin for error on tee shots. The Tournament tee was moved back 7 yards, a new green was built 20 yards behind and left of the previous one, and four bunkers were placed left and right in front of the green. Fairway replaced a bunker behind the green to potentially bring a wooded ravine into play for shots hit over the green.
- No. 8 A new back tee was built to increase the length of the hole by 15 yards, and the pitch on the right side of the green was reduced to allow for pin positions closer to the bunker.
- **No. 9** The right half of the previous back bunker was filled and 20 feet of green added. The pitch along the back of the green was reduced to create more pin areas.
- **No. 10** Fairway bunkers were moved closer to the landing area for long hitters. A new, larger green was built to the left of the previous one and offers more pin areas.
- No. 11 The back tee was moved back 23 yards and the green was shifted about 20 feet to the left, allowing golfers to go for the green with their second shot without having to hit over trees along the right side of the hole.
- **No.** 13 More trees were added beyond the left fairway bunker to increase the risk for golfers playing their tee shot over the bunker to try to get a big kick down the fairway.
- No. 15 The tee was moved back 37 yards and the first landing area was lowered 15 feet and shifted left, bringing the creek on that side more into play. Bunkers were added to the right side of the first landing area to further squeeze the tee shot. The second landing area was regraded to be more receptive to layup shots. A hill right of the green was removed and a new section of green added back and right of the existing green, which will bring an expanded creek more into play on second and third shots. Two bunkers were built to separate the new section of green from the water.
- **No. 16** The green was recontoured to be more receptive to tee shots. The hole ranked as the toughest in the Tournament six times in the 10 years after Nicklaus redesigned it before the 2011 Memorial.
- No. 17 The fairway was narrowed and all fairway bunkers rebuilt and repositioned so the hole better fit in with the character of the rest of the course. The green was recontoured to add pin area in the front half and so the back left now pitches toward the front rather than away from it.
- No. 18 Pitch was removed from the back and front of the green to add pin area to each. Shots hit to the back of the green no longer will automatically gravitate toward the Tournament's traditional "Sunday pin."

2023

Nos. 16 and 17 – Relocation of the Course Maintenance Compound created room for tee boxes to be moved back on each hole. The Tournament yardage increased on No. 16 to 220 yards and on No. 17 to 503 yards. The course's total Tournament yardage increased to 7,571 yards.

2024

No. 16 – The tee box was moved 30 yards to the players' right to straighten the hole and take the pond on the left out of play for well-played tee shots. A bunker at the right front corner of the green was removed and replaced by a slope.

History and Results

The Memorial Tournament Yearly Results 1976-2023



Tournament founder and host Jack Nicklaus with 2023 winner Viktor Hovland.



Round 1

Unseasonably warm and dry weather and swirling afternoon winds yielded the highest first-round scoring average (74.000) in 23 years, but Davis Riley tamed the challenging conditions with a 5-under-par 67 that gave him a one-stroke lead over Matt Wallace.

Playing in the afternoon half of the draw and finishing on the front nine, Riley birdied three of his last four holes and bogeyed only once to finish with at least a share of the first-round lead at Muirfield Village for the second year in a row. "It's a tough golf course," he said, "especially in the

"It's a tough golf course," he said, "especially in the afternoon because the greens get really firm and bouncy. . . . And the wind was up. So I think I hit 11 greens, but yeah, I just had a couple up-and-ins on some par-4s to save par that kind of kept the round going."

Wallace birdied five of his first nine holes in the calmer morning conditions.

Round 2

For the second straight day, a golfer with the tougher afternoon tee time finished on top of the leader board. This time, it was Justin Suh, who holed eight putts from 10 feet and longer to shoot 66 and take a one-stroke lead at 8-under 136.

Šuh, the No. 1 player on the 2022 Korn Ferry Tour, was one stroke ahead of 2014 Memorial winner Hideki Matsuyama, who shot a bogey-free 65. Another stroke behind were two-time Memorial winner Patrick Cantlay (67) and David Lipsky (69), the only golfer to break 70 each of the first two days.

Suh gained the outright lead with birdies at Nos. 14 and 15, made his only bogey of the day at No. 16, then closed with a birdie at 18 to deny Matsuyama a share. Suh finished with 4.364 strokes gained putting in the second round and 7.334 over the first two rounds.

"I don't think anyone is expecting to gain seven strokes off two days," he said.

Round 3

Rory McIlroy (70), the No.3-ranked golfer in the world, saved par from just inside 9 feet at the final hole to finish 6-under 210 and share the lead with Si Woo Kim (71) and Lipsky (72).

It was the highest 54-hole score to lead the Memorial since 1990.

"It wasn't easy out there," said Lipsky, who hit only six fairways and nine greens in regulation yet could have had the lead to himself had he not bogeyed the last two holes.

Kim overcame double bogeys at Nos. 3 and 11 and a bogey at 8 with six birdies. He one-putted his last seven holes.

Five more golfers were at 211, including Denny McCarthy (68), who had eagles at Nos. 7 and 15. Twenty-two were within three shots of the lead entering the final round.

Round 4

Six golfers had at least a share of the lead on the front nine before McCarthy opened a two-stroke lead with three birdies in his first seven holes. He parred his next 10 holes and led Viktor Hovland by one before getting into trouble that even his exquisite touch with the putter could not rescue him from.

After driving into the left rough on No. 18, McCarthy (70) missed a 23-foot putt to save par. The bogey left him tied after regulation with Hovland (70) at 7-under 281, the highest 72-hole score in the Memorial since 1985.

Again at 18, on the first hole of the playoff, McCarthy missed the fairway right and faced a putt of 12 feet for par. It grazed the lip and stayed out, bringing him to his knees.

Hovland made his uphill par putt from 7 feet – two-putting from 60 – for the win.

"I'm heartbroken right now," McCarthy said after his closest brush with victory in 156 PGA Tour starts.

Hovland, 25, was three strokes behind after bogeys at Nos. 8, 9 and 12 but got back in position with birdies at 15 and 17. He made a 30-foot putt for the only birdie of the day at 17.

"I was really proud of myself for fighting back," Hovland said. "Birdieing 15 and 17 was – yeah, it was awesome. I played 16, 17, 18, I think, 2-under the whole week. Those holes, I think I'll have nightmares playing those holes in my head."

The field scoring average of 74.985 was the second-highest in a final round since 1985.

The only golfer to break 70 was world No. 1 Scottie Scheffler (67), who finished third at 282. Playing his fourth tournament in a row, he shot 68-67 on the weekend after making the cut on the nose. He briefly held the sole lead before a bogey at 17 left him a shot out of the playoff.

"I'm pretty tired," Scheffler said. "I was just proud of how I showed up this weekend and fought."

Stats Leaders

Driving distance: Rory McIlroy (339.1)

Fairways hit: Si Woo Kim (45)

Greens in regulation: Scottie Scheffler (51) Scrambling: Jordan Spieth (24/31) Putts per round: Matt Kuchar (24,75)

 Dates: June 1-4
 Purse: \$20,000,000
 Par: 36-36—72

 FedEx Cup points to winner: 550
 Yardage: 7,571

Leaders

First round – Davis Riley 67; Matt Wallace 68; Danny Willett, Adam Hadwin, Mark Hubbard, Shane Lowry, Austin Eckroat, David Lipsky, Jordan Spieth 69.

Second round – Justin Suh 136; Hideki Matsuyama 137; Lipsky, Patrick Cantlay 138; Si Woo Kim, Mark Hubbard 139.

Third round - Rory Mcllroy, Kim, Lipsky 210; Denny McCarthy, Viktor Hovland, Wyndham Clark, Lee Hodges, Mark Hubbard 211.

Cut - 66 players from a starting field of 120 at 3-over-par 147.

Weather – Thursday: Sunny with a high temperature of 91. Winds E 4-8 mph. **Friday:** Sunny with a high temperature of 93. Winds NE 6-12 mph. **Saturday:** Partly cloudy with a high temperature of 89. Winds NE 10-18 mph. **Sunday:** Sunny with a high temperature of 86. Winds NE 10-18 mph.

1	Viktor Hovland Denny McCarthy	71-71-69-70-281 71-72-68-70-281	2,180,000.00	38	J.T. Poston Luke Donald	76-70-72-73-291 72-69-74-76-291	91,000.00 91,000.00
3	Scottie Scheffler	74-73-68-67-282			Christiaan Bezuidenhout	73-70-71-77-291	91,000.00
4	Si Woo Kim	71-68-71-73-283		41	Taylor Montgomery	71-73-76-72-292	71,000.00
5	Andrew Putnam	71-72-71-70-284			Seamus Power	70-73-75-74-292	71,000.00
	Jordan Spieth	69-72-72-71-284	,		Brandt Snedeker	73-72-73-74-292	71,000.00
7	Adam Schenk	75-71-68-71-285			Sam Stevens	72-72-72-76-292	71,000.00
	Rory McIlroy	72-68-70-75-285			S.H. Kim	75-71-70-76-292	71,000.00
9	Adam Scott	70-75-70-71-286	,		Justin Suh	70-66-77-79-292	71,000.00
	Rickie Fowler	72-68-74-72-286			Sungjae Im	70-76-67-79-292	71,000.00
	Matt Fitzpatrick	76-68-70-72-286		48	Thomas Detry	73-72-77-71-293	52,600.00
12	Tyrrell Hatton	71-71-73-72-287	410,000.00		Matt Wallace	68-74-75-76-293	52,600.00
	Lee Hodges	72-69-70-76-287	410,000.00		Emiliano Grillo	71-73-73-76-293	52,600.00
	Wyndham Clark	70-71-70-76-287	410,000.00		Keith Mitchell	71-74-69-79-293	52,600.00
	David Lipsky	69-69-72-77-287	410,000.00	52	Harris English	71-73-76-74-294	48,600.00
16	Luke List	73-74-71-70-288	275,500.00		Alex Noren	72-74-71-77-294	48,600.00
	Sam Burns	71-71-73-73-288	275,500.00	54	Davis Riley	67-78-78-72-295	47,200.00
	Shane Lowry	69-76-70-73-288	275,500.00		Danny Willett	69-76-69-81-295	47,200.00
	Jon Rahm	70-70-74-74-288	275,500.00	56	Davis Thompson	72-75-76-73-296	46,400.00
	Sepp Straka	71-69-73-75-288	275,500.00		Sam Ryder	71-72-77-76-296	46,400.00
	Joseph Bramlett	73-70-70-75-288	275,500.00	58	Sahith Theegala	76-70-75-76-297	45,600.00
	Russell Henley	74-71-68-75-288	275,500.00		Chez Reavie	72-72-76-77-297	45,600.00
	Hideki Matsuyama	72-65-75-76-288	275,500.00	60	Stewart Cink	73-71-78-76-298	44,800.00
24	Byeong Hun An	72-71-74-72-289	163,000.00		Taylor Pendrith	77-69-76-76-298	44,800.00
	Beau Hossler	72-71-74-72-289	163,000.00	62	Matt Kuchar	79-67-69-84-299	44,200.00
	Xander Schauffele	77-66-72-74-289	163,000.00	63	Sam Bennett	71-73-72-84-300	43,800.00
	Eric Cole	75-70-70-74-289	163,000.00	64	Lanto Griffin	73-74-78-76-301	43,400.00
	Gary Woodland	75-68-71-75-289	163,000.00	65	Tom Hoge	74-69-77-85-305	43,000.00
	Stephan Jaeger	72-70-71-76-289	163,000.00				
30	Ryan Fox	77-70-73-70-290	117,250.00				
	Garrick Higgo	71-73-71-75-290	117,250.00				
	Austin Eckroat	69-72-72-77-290	117,250.00				
	J.J. Spaun	72-71-70-77-290	117,250.00				
	Patrick Rodgers	70-70-72-78-290	117,250.00				
	Patrick Cantlay	71-67-74-78-290	117,250.00				
	Keegan Bradley	74-73-65-78-290	117,250.00				
	Mark Hubbard	69-70-72-79-290	117,250.00				

Did Not Qualify

Ben Griffin 72-76, Mackenzie Hughes 75-73, Joel Dahmen 76-72, Trey Mullinax 74-74, Chris Kirk 74-74, Kazuki Higa 72-76, Adam Hadwin 69-79, Jason Day 76-72, Zach Johnson 73-75, Will Gordon 78-71, Matt NeSmith 73-76, Kevin Streelman 79-70, Cameron Young 74-75, Nick Hardy 74-75, Nico Echavarria 78-72, Justin Thomas 75-75, Lucas Herbert 76-74, Scott Stallings 76-74, MJ Daffue 77-73, A-Aldrich Potgieter 74-76, Robby Shelton 75-75, Chris Gotterup 77-73, David Lingmerth 78-73, William McGirt 77-74, Adam Svensson 77-74, K.H. Lee 75-76, Justin Lower 77-74, Brandon Wu 74-77, Lucas Glover 74-77, Brian Harman 77-74, Akshay Bhatia 73-78, Adam Long 81-71, Corey Conners 77-75, Nicolai Hojgaard 77-75, Alex Smalley 80-73, Thriston Lawrence 81-72, David Micheluzzi 75-78, Ben Taylor 73-80, Cam Davis 74-79, Jason Dufner 76-77, Aaron Rai 74-79, Troy Merritt 76-78, Tom Kim 79-75, Kevin Kisner 75-79, Bo Hoag 76-78, Francesco Molinari 81-74, Kurt Kitayama 76-79, K.J. Choi 81-75, Billy Horschel 84-72, Hayden Buckley 80-77, Chad Ramey 88-74, Peter Malnati 78-84, Collin Morikawa 71-73-68-WD, Brendon Todd 79-79-WD, Dylan Frittelli WD.



Round 1

Playing in his first Memorial Tournament, fast-rising PGA Tour rookie Cameron Young shot a 5-under-par 67 to share the lead with five others on a course softened by overnight rain. It was the most players to share the lead after 18 holes in the Memorial.

Players champion Cameron Smith, Luke List, K.H. Lee, Mackenzie Hughes and another Tour rookie, Davis Riley, also shot 67.

Young came to Muirfield Village Golf Club for the first time having finished among the top three in his three previous starts, including the PGA Championship, and had improved to 30th in the world ranking.

"I think I'm continuing to figure out how to play professional golf better," he said. "I think I'm learning what I can and can't do, and having done well makes it a lot easier. If I was really fighting to keep my card for next year, I think it gets a lot harder."

Round 2

Smith shot 69 for 8-under 136 to take a one-stroke lead over Lee (70) and Denny McCarthy (69).

Ranked third in the world, Smith had two wins already in 2022 and a tie for third in the Masters.

"I think my game's in a good spot," he said. "There's no reason why I shouldn't be (contending every week). I'm playing some of the best golf of my life."

Smith had only 23 putts in each of the first two rounds. He didn't need the putter on No. 12, where he flopped a delicate shot out of high rough behind the green and watched it roll more than 30 feet into the cup. The hole-out birdie gave him the outright lead.

"Really happy with where my short game's at," Smith said. "I feel like I'm rolling the ball really good. Just need to sort out that longer stuff."

Round 3

Two strokes off the lead when his day began, Billy Horschel played a second consecutive bogey-free round, shot 65 and built a five-stroke lead at 13-under 203. Aaron Wise (69) and Smith (72) were at 208.

Horschel bogeyed his 10th hole of the first round, at No. 1, before scoring par or better on his next 44 holes. He had seven birdies in the third round.

"Very pleased with the work (caddie Mark Fulcher) and I have done, not only today but over the last three days," Horschel said. "Just going through our process, making sure we have a number where we're trying to land the ball, talking about the shot, the club selection, the wind.

"When we do that, it allows me to have a clearer picture and have a little bit more of a higher acceptance level over the golf shot. Everyone on my team has told me for years, when I have that, I'm able to make better golf swings on a regular basis."

Round 4

Playing in the final twosome with Horschel, Wise reduced his deficit to two strokes with six holes to play when he birdied Nos. 10 and 11 and Horschel bogeyed No. 12. Wise gave a stroke back with a bogey at 13, but more movement seemed possible when Wise's third shot at the par-5 15th hole stopped 2 feet from the pin. Horschel was on the back of the green in two, 52 feet, 10 inches from the cup.

Before Wise could make his birdie putt, however, Horschel rolled in a bomb for eagle to reclaim a three-shot advantage. He made it stand, closing with a 72 and a 13-under 275 for a four-stroke victory over Wise (71).

"I thought that was going to be a big turning point for me," Wise said. "Instead, it was kind of the opposite. It was a birdie for me, and Billy holed a 50-footer for eagle. That was the turning point for him."

No one else was able to make a run at Horschel on a difficult course that yielded only four scores better than 70, the second-fewest in 37 years in the final round of the Memorial.

Horschel, 35, said his plan for the round was to "try not to do anything stupid that would allow guys to sort of come back into the fold." He was steady until having to scramble to make bogey at No. 12 and save pars at 13 and 14 with putts of 12 and 8 feet.

The eagle at 15, he said, was "icing on the cake . . . (to) have a four-shot lead with three tough holes (left), knowing I didn't have to do anything special and Aaron had to do something special to track me down."

Horschel led the field both in hitting greens in regulation and scrambling to save par when he didn't. As he left the 18th green to shake the hand of Tournament host Jack Nicklaus, he quipped, "Just like you, big man."

"I look at putting as you make putts when you have to make putts," Nicklaus said later. "That to me, that's the mark of a champion. And those are the guys who win tournaments."

Stats Leaders

Driving distance: Jon Rahm, Cameron Young (315.5)

Fairways hit: David Lingmerth (48)
Greens in regulation: Corey Conners,
Billy Horschel (53)

Scrambling: Billy Horschel (16/19) Putts per round: Max Homa (24.75)

 Dates: June 2-5
 Purse: \$12,000,000
 Par: 36-36—72

 FedEx Cup points to winner: 550
 Yardage: 7,533

Leaders

First round – Cameron Young, Luke List, Cameron Smith, K.H. Lee, Mackenzie Hughes, Davis Riley 67.

Second round – Smith 136; Denny McCarthy, Lee 137; Riley, Young, List, Jhonattan Vegas, Billy Horschel 138.

Third round – Horschel 203; Smith, Aaron Wise.208; Vegas, Daniel Berger, Francesco Molinari 209.

Cut - 70 players from a starting field of 120 at 2-over-par 146.

Weather — **Thursday:** Mostly cloudy with lingering showers and a high temperature of 71. Winds NW 7-12 mph. **Friday:** Sunny with a high temperature of 76. Winds WNW 10-15 mph. **Saturday:** Sunny with a high temperature of 77. Winds NE 4-8 mph. **Sunday:** Partly cloudy with a high temperature of 81. Winds S 8-13 mph.

1	Billy Horschel	70-68-65-72-275		37	J.T. Poston	78-68-74-70-290	51,000.00
2	Aaron Wise	70-69-69-71-279	1,308,000.00		Wyndham Clark	68-76-73-73-290	51,000.00
3	Patrick Cantlay	72-69-69-71-281	708,000.00		Mackenzie Hughes	67-73-76-74-290	51,000.00
	Joaquin Niemann	71-69-70-71-281	708,000.00		Martin Laird	72-73-71-74-290	51,000.00
5	Max Homa	69-74-70-69-282	411,600.00		David Lipsky	71-70-73-76-290	51,000.00
	Will Zalatoris	68-73-71-70-282	411,600.00		Keegan Bradley	69-75-69-77-290	51,000.00
	Denny McCarthy	68-69-73-72-282	411,600.00		Matthew NeSmith	69-72-70-79-290	51,000.00
	Sahith Theegala	68-75-68-71-282	411,600.00		Jhonattan Vegas	69-69-71-81-290	51,000.00
	Daniel Berger	70-72-67-73-282	411,600.00	45	Adam Svensson	72-71-76-72-291	37,800.00
10	Sungjae Im	70-70-75-69-284	303,000.00		Matt Kuchar	70-75-72-74-291	37,800.00
	Jon Rahm	72-70-73-69-284	303,000.00		Sepp Straka	71-70-74-76-291	37,800.00
	Brendan Steele	69-76-68-71-284	303,000.00	48	David Lingmerth	74-72-73-73-292	32,040.00
13	Corey Conners	69-73-74-69-285	221,400.00		Lucas Herbert	70-76-70-76-292	32,040.00
	Mito Pereira	73-72-70-70-285	221,400.00		Cameron Tringale	73-70-71-78-292	32,040.00
	Si Woo Kim	72-71-71-71-285	221,400.00	51	Viktor Hovland	71-73-78-71-293	29,760.00
	Davis Riley	67-71-72-75-285	221,400.00		Lanto Griffin	74-72-76-71-293	29,760.00
	Cameron Śmith	67-69-72-77-285	221,400.00	53	Cam Davis	71-75-78-70-294	27,994.29
18	Xander Schauffele	70-73-73-70-286	142,800.00		Camilo Villegas	73-72-78-71-294	27,994.29
	Garrick Higgo	75-71-70-70-286	142,800.00		C.T. Pan	76-68-76-74-294	27,994.29
	Keith Mitchell	70-69-76-71-286	142,800.00		Chris Kirk	75-68-76-75-294	27,994.29
	Brian Harman	73-70-71-72-286	142,800.00		Patrick Reed	76-70-73-75-294	27,994.28
	Adam Hadwin	76-68-70-72-286	142,800.00		Troy Merritt	73-72-69-80-294	27,994.28
	Charles Howell III	71-72-70-73-286	142,800.00		K.H. Lee	67-70-75-82-294	27,994.28
	Jordan Spieth	70-74-69-73-286	142,800.00	60	Lucas Glover	75-70-77-73-295	26,640.00
	Rory Mcliroy	70-69-73-74-286	142,800.00		Brandt Snedeker	72-74-72-77-295	26,640.00
26	Pat Perez	72-72-73-70-287	89,400.00		Doug Ghim	77-68-72-78-295	26,640.00
	Aaron Rai	74-72-69-72-287	89,400.00		Cameron Young	67-71-73-84-295	26,640.00
	Adam Schenk	74-72-69-72-287	89,400.00	64	Kramer Hickok	75-71-76-74-296	25,800.00
	Luke List	67-71-72-77-287	89,400.00		Rickie Fowler	70-74-75-77-296	25,800.00
	Francesco Molinari	71-68-70-78-287	89,400.00		Carlos Ortiz	71-72-75-78-296	25,800.00
31	Jason Day	71-74-68-75-288	78,600.00	67	Adam Scott	70-76-73-80-299	25,200.00
32	Emiliano Grillo	71-73-70-75-289	68,520.00		Chan Kim	73-73-70-83-299	25,200.00
	Shane Lowry	69-72-72-76-289	68,520.00	69	Brandon Wu	71-69-80-80-300	24,840.00
	Joel Dahmen	69-73-71-76-289	68,520.00	70	Ryan Moore	74-72-78-79-303	24,600.00
	Beau Hossler	72-70-71-76-289	68,520.00		•		
	Abraham Ancer	69-72-71-77-289	68,520.00				

Did Not Qualify

Sam Ryder 73-74, Matt Fitzpatrick 74-73, Charley Hoffman 74-73, Kurt Kitayama 75-72, Danny Lee 73-74, Anirban Lahiri 74-73, William McGirt 69-78, Luke Donald 70-77, Robert Streb 71-76, Rafa Cabrera Bello 74-74, Erik van Rooyen 75-73, Alex Noren 75-73, Matthew Wolff 75-73, Collin Morikawa 71-77, Seamus Power 72-76, Kevin Streelman 77-72, Gary Woodland 73-76, Patrick Rodgers 73-76, Marc Leishman 74-75, Tom Hoge 73-76, Nate Lashley 75-74, Cameron Champ 72-77, Matt Jones 75-74, Min Woo Lee 77-72, Jason Dufner 73-77, Peter Malnati 74-76, Justin Lower 74-76, Adam Long 76-75, Hudson Swafford 76-75, Curtis Luck 78-73, Andrew Putnam 72-79, Alex Smalley 74-77, Bo Hoag 76-75, Taylor Moore 75-77, Stewart Cink 71-81, Danny Willett 76-76, Scott Stallings 76-76, Bryson DeChambeau 76-77, James Piot 75-78, John Pak 77-76, Harris English 77-77, Brandon Hagy 77-78, Patton Kizzire 78-78, Ryan Brehm 79-77, Russell Knox 81-76, Jediah Morgan 76-81, Nick Watney 81-77, Ryan Palmer 81-79, Chad Ramey 76-WD, Hideki Matsuyama DQ.



Round 1

Less than a year after winning the pandemic-relocated Workday Charity Open at Muirfield Village Golf Club, Collin Morikawa shot 6-under-par 66 on a soft course for a one-stroke lead over three others in the Memorial.

"It fits my eye off the tee a lot," Morikawa said. "There's only a couple tee shots where I might not be able to hit my cut as well as I want to. But other than that, if I keep it in the fairway, I feel like I'm hitting kind of a lot of 9-irons, 8-irons and 7-irons, and . . . when I'm able to put those irons in my hands, I feel like I can attack pins,"

Morikawa, who started on the back side, had seven birdies, including four of his first five holes after making the turn. He was among the fortunate half of the field to finish the round; rain suspended play for most of afternoon and forced the 60 players in that half to complete their rounds Friday morning.

Round 2

Defending champion Jon Rahm aced No. 16 while playing the last five holes of his round Saturday morning, highlighting a 7-under 65 that gave him a 10-under 134 total and a two-stroke lead over 2019 Memorial winner Patrick Cantlay.

"I wasn't too happy to have to stop (Friday) because I was 5-under through 13 (and) playing unbelievable golf. Had you given me a flashlight, I probably would have tried to finish," Rahm said.

"When I started (this morning) and I make a bogey on 14 (and then miss a birdie putt on 15) ... you're kind of wondering. ... (The hole in one) was a big boost of confidence, and it showed at the end. I made a great birdie on 17 and had a great chance on 18."

Cantlay (67) had the clubhouse lead overnight after a 33-hole Friday that ended with a run of three birdies.

"I'm pretty tired," he said. "I woke up at 4:30 this morning and started my warmup and played 33, and this golf course is one of the harder walks. So, yeah, it was a pleasant surprise to birdie the last three."

Round 3

Rahm birdied six of his final nine holes to shoot 64 and take a six-stroke lead at 18-under 198. The score and margin tied Tournament records for 54 holes.

Seconds after finishing, however, Rahm was informed by a PGA Tour official just off the 18th green that he had tested positive for COVID-19 and was obligated to withdraw from the tournament

In a statement, the Tour said Rahm had been subject to contact-tracing protocols since Monday because he had come in close contact with a person who was COVID-19 positive. Rahm tested negative every day until Saturday, when his test came back positive at 4:20 p.m. A second test on his sample came back positive at 6:05 p.m., just after Rahm had hit his approach shot to the 18th green.

His withdrawal left Cantlay (68) and Morikawa (66) as coleaders at 12-under 204 heading into the final round.

"It's kind of the worst situation for something like that to happen," Cantlay said. "He played awesome today, and it's just . . . a shame."

Round 4

Morikawa hit only eight fairways and nine greens but made 190 feet, 1 inch worth of putts in the final round in a back-and-forth duel with Cantlay and Scottie Scheffler. But Cantlay made the putt that mattered most, from 11 feet, 9 inches, to save par on the first hole of sudden death (No. 18). When Morikawa missed his par putt from 6 1/2 feet, Cantlay had his second Memorial victory in three years.

Cantlay (71) and Morikawa (71) finished 72 holes at 13-under 275. Scheffler (70) bogeyed his last hole for 277.

"Obviously it sucks to lose a playoff. But today was a grind," Morikawa said. "I was hitting the ball well, but it didn't show that. I couldn't really hit a green for my life. I was hitting my shots that I wanted and we were a little off... to get into a playoff, to make the putts I needed to make just to keep myself in it, I'm proud of myself."

Even in victory, thoughts of Rahm's fate the previous day were not far from anyone's mind.

"I wish we could figure out how to give Jon three-fourths of the trophy," Tournament host Jack Nicklaus said.

"I would much rather have faced him down today and shot an extremely low round and beat him that way," said Cantlay, 29. "But unfortunately, there's nothing I can do. I did everything I could with the cards I was dealt, and I really did a good job of focusing today on the task at hand and staying present. And that's all you can do in this game."

Stats Leaders

Driving distance: Bryson DeChambeau (325.6)

Fairways hit: Brendon Todd (49)

Greens in regulation: Xander Schauffele, Patrick Cantlay (54)

Scrambling: Patrick Reed (21/29)

Putts per round: Cameron Tringale (25)

 Dates: June 3-6
 Purse: \$9,300,000
 Par: 36-36—72

 FedEx Cup points to winner: 550
 Yardage: 7,543

Leaders

First round – Collin Morikawa 66; Adam Long, Scottie Scheffler, Chris Kirk 67.

Second round – Jon Rahm 134; Patrick Cantlay 136; Morikawa, Scheffler, Xander Schauffele, Max Homa 138.

Third round - Rahm 198; Morikawa, Cantlay 204; Branden Grace, Scheffler 207, Homa 210.

Cut - 69 players from a starting field of 120 at 2-over-par 146.

Weather — Thursday: Cloudy with rain and a high temperature of 72. Winds SW 10-15 mph. Play was suspended from 12:46-2:45 p.m. (delay of 1 hour, 59 minutes) because of thunderstorms and again at 4:17 p.m. Play was scheduled to resume at 6:30 p.m., but players were removed from the course after more dangerous weather developed. Play was suspended for the day at 6:41 p.m. with 60 players on the course. A total of 0.95 of an inch of rain was recorded for the day. Friday: Cloudy with a high temperature of 81. Winds WSW 8-13 mph. Fog delayed the resumption of the first round until 7:53 a.m. (23 minutes), and the round was completed at 12:40 p.m. The second round began at 11:20 a.m.with threesomes teeing off Nos. 1 and 10 tees and was suspended by darkness at 8:44 p.m. Saturday: Mostly sunny with a high temperature of 86. Winds SW 12-16 mph. Round two resumed at 8 a.m. and concluded at 9:54 a.m. The third round began at 11 a.m. with threesomes teeing off Nos. 1 and 10. Sunday: Mostly sunny with brief afternoon showers and a high of 89. Winds SSW 10-15 mph. The final two pairings were held in place from 5:46-5:51 p.m. (5-minute delay) because of a heavy rain shower.

1	Patrick Cantlay	69-67-68-71-275	\$1,674,000.00		Robby Shelton	71-71-73-74-289	53,103.00
2	Collin Morikawa	66-72-66-71-275	1,013,700.00		Joel Dahmen	68-73-73-75-289	53,103.00
3	Scottie Scheffler	67-71-69-70-277	641,700.00	37	Jason Dufner	70-73-77-70-290	42,315.00
4	Branden Grace	68-72-67-71-278	455,700.00		Christiaan Bezuidenhout	69-77-72-72-290	42,315.00
5	Patrick Reed	71-71-69-69-280	381,300.00		Rafa Cabrera Bello	68-72-78-72-290	42.315.00
6	Jimmy Walker	74-69-74-65-282	313,875.00		Brendan Steele	69-73-75-73-290	42,315.00
	Shane Lowry	69-71-72-70-282	313,875.00		Lucas Glover	72-70-72-76-290	42,315.00
	Max Homa	69-69-72-72-282	313,875.00	42	Doc Redman	75-71-74-71-291	33,015.00
9	Aaron Wise	72-70-70-71-283	262,725.00		Nick Taylor	68-74-77-72-291	33,015.00
	Si Woo Kim	73-70-68-72-283	262,725.00		Mark Hubbard	73-72-72-74-291	33,015.00
11	Rickie Fowler	69-70-75-70-284	225,525.00		Kyle Stanley	70-71-75-75-291	33,015.00
	Xander Schauffele	68-70-74-72-284	225,525.00		Justin Thomas	69-72-75-75-291	33,015.00
13	Kevin Streelman	72-72-73-68-285	182,125.00	47	Stewart Cink	70-74-77-71-292	26,009.00
	Alex Noren	73-69-75-68-285	182,125.00		Harold Varner III	72-73-75-72-292	26,009.00
	Bo Hoag	68-73-72-72-285	182,125.00		Viktor Hovland	72-70-76-74-292	26,009.00
16	Adam Scott	74-68-71-73-286	155,775.00	50	Brandon Hagy	76-70-77-70-293	21,994.50
	Carlos Ortiz	71-68-72-75-286	155,775.00		Sam Burns	71-71-75-76-293	23,343.00
18	Talor Gooch	74-71-71-71-287	110,670.00		Troy Merritt	74-70-71-78-293	23,343.00
	Bryson DeChambeau	71-72-73-71-287	110,670.00	53	Martin Laird	74-72-74-74-294	21,994.50
	Rory McIlroy	72-72-71-72-287	110,670.00		Brendon Todd	72-72-74-76-294	21,994.50
	Louis Oosthuizen	72-71-72-72-287	110,670.00		Corey Conners	74-69-74-77-294	21,994.50
	Jordan Spieth	76-67-71-73-287	110,670.00		Charl Schwartzel	70-72-75-77-294	21,994.50
	Antoine Rozner	72-72-69-74-287	110,670.00	57	Charley Hoffman	72-71-80-72-295	21,111.00
	Vaughn Taylor	69-72-71-75-287	110,670.00		Tyler Strafaci	74-71-78-72-295	21,111.00
	Lucas Herbert	71-69-71-76-287	110,670.00		Russell Knox	72-73-75-75-295	21,111.00
26	Cameron Tringale	70-76-73-69-288	67,890.00		Marc Leishman	69-75-75-76-295	21,111.00
	Xinjun Zhang	73-68-75-72-288	67,890.00		C.T. Pan	74-70-74-77-295	21,111.00
	Danny Willett	75-71-69-73-288	67,890.00	62	Hudson Swafford	72-73-78-73-296	20,460.00
	Adam Long	67-77-71-73-288	67,890.00		Hideki Matsuyama	73-68-79-76-296	20,460.00
	Chris Kirk	67-74-74-73-288	67,890.00	64	Michael Thompson	70-73-73-81-297	20,181.00
	Jim Herman	72-68-72-71-288	67,890.00	65	K.H. Lee	74-71-79-74-298	19,902.00
32	Sahith Theegala	69-76-73-71-289	53,103.00		J.T. Poston	69-74-78-77-298	19,902.00
	Tony Finau	72-68-76-73-289	53,103.00	67	Billy Horschel	76-70-82-73-301	19,623.00
	Sung Kang	70-72-74-73-289	53,103.00	68	Harry Higgs	76-69-76-84-305	19,437.00

Did Not Qualify

Sungjae Im 70-77, Cameron Smith 73-74, James Hahn 73-74, Chase Johnson 72-75, Matt Wallace 71-76, K.J. Choi 74-73, Tyler McCumber 76-71, Matt Fitzpatrick 75-72, Lanto Griffin 76-71, Adam Hadwin 74-73, David Lingmerth 75-73, Russell Henley 73-75, Luke List 76-72, William McGirt 75-73, Matthew NeSmith 74-74, Camilo Villegas 73-75, Brian Gay 73-75, Dylan Frittelli 74-74, Gary Woodland 75-73, Denny McCarthy 75-73, Joaquin Niemann 74-75, Matt Jones 76-73, Patton Kizzire 76-73, Takumi Kanaya 76-73, Emiliano Grillo 71-78, Charles Howell III 75-74, Victor Perez 74-76, Horrik Norlander 78-72, Keegan Bradley 78-72, Richy Werenski 73-78, Sebastian Munoz 76-75, Robert Streb 77-74, Doug Ghim 75-76, Peter Malnati 81-71, Wyndham Clark 74-78, Cam Davis 77-76, Tyler Duncan 78-75, Tom Hoge 78-75, Haotong Li 74-79, A-Joe Long 81-72, Sepp Straka 77-76, Mackenzie Hughes 77-77, Byeong Hun An 79-75, Danny Lee 80-75, Padraig Harrington 78-77, Patrick Rodgers 77-79, Jamie Lovemark 81-75, Jon Rahm 69-65-64-WD; J.B. Holmes 76-WD, Bubba Watson 77-WD, Cameron Champ 82-WD, Matt Kuchar WD.



Round 1

Tony Finau birdied seven of his last 10 holes to shoot a 6-under-par 66 and take a one-stroke lead over Ryan Palmer after one round of the latest Memorial ever. The Tournament was delayed nearly two months while the PGA Tour suspended play during the coronavirus pandemic.

It also was the Tour's second week in a row at Muirfield Village Golf Club, which hosted the rescheduled Workday Charity Open the previous week. It was the first time since 1957 that one course played host to different Tour events in consecutive weeks. Neither event permitted spectators on the course because of the pandemic.

With a midsummer wind swirling and greens running two feet faster than the previous week, only seven players broke 70, the fewest in a first or second round in eight years.

"I think on a golf course like this, in these conditions, it really forces you to think about every shot and stay in the present, and that's what I was able to do," Finau said.

Round 2

Finau stumbled at the start with two bogeys in his first three holes but played bogey-free from there to shoot 69 and share the lead with Palmer (68) at 9-under 135.

Palmer shot a second-round 81 and missed the cut the previous week at Muirfield Village, but after a quick trip home for a swing fix and new putter, he had only one bogey and 50 putts the first two rounds of the Memorial.

"I put in the work Monday, Tuesday, Wednesday, and (after that) it was a matter of putting it to the test," Palmer said. "That was probably the pressure I had the most was, 'Is it going to work, what I've been working on?"

Jon Rahm, second in the world ranking behind Rory McIlroy, made six birdies in a 67 that moved him one stroke behind the co-leaders at 136

Round 3

Consecutive birdies on Nos. 13-16 helped Rahm turn a four-stroke deficit into a four-shot lead, and he held that margin over Finau and Palmer after 54 holes. Rahm shot 68 to finish 12-under 204.

Finau was 12-under through 11 holes and led Palmer by two strokes and Rahm by four. But Finau double-bogeyed No.

12 after his tee shot sailed 15 yards over the green, and he doubled 17 after trying to escape an awkward lie in the rough. Palmer backed up, too, with bogeys at Nos. 16 and 18.

"This golf course can get you in a heartbeat," Finau said. With the greens at Muirfield Village to be replaced after the Tournament, Tour officials skimped on water and let them get as close as possible to the edge of playability.

Rahm made birdie putts of 12, 5, 3 and 25 feet to cap what he said "could be one of the best rounds of golf I've played in my life" because of the difficulty of the course setup. He was one of only two golfers to break 70 in the round.

Round 4

Rahm built his lead to eight strokes with nine holes to play, watched it dwindle to three, then parred the last two holes to finish at 9-under 279 for a three-stroke victory over Palmer (74).

Rahm's 75 was the second-highest final-round score by a Memorial winner (Roger Maltbie closed with 76 in the 1976 inaugural). The field's scoring average of 75.959 was the second-highest for any round in Tournament history (75.972 in the 1978 final round).

"It's not like I was hitting bad shots," Rahm said. "It's just the margins (for) error are minimal on this golf course, the conditions we were playing, so I just had to stay faithful."

A double bogey at No. 11 and bogeys at 10 and 14 by Rahm helped Palmer make up five shots in five holes. But Rahm got up and down from off the green on his last four holes for what looked to be a four-stroke win. He was penalized two shots after the round, however, when officials ruled his ball moved slightly as he addressed his flop shot from the deep rough behind No. 16. He holed the shot – spectacularly so – but ended up with a bogey instead of birdie.

It didn't matter in the end, though, and Rahm, 25, ascended to No.1 in the world ranking, making him the second Spaniard to do so; the first was his idol. Seve Ballesteros.

"One of the best performances of my life," Rahm said. "Yesterday was probably one of the best rounds of my life, and I finished today with some clutch up-and-downs. As a Spaniard, I'm kind of glad it happened that way."

Stats Leaders

Driving distance: Luke List (327.1) **Fairways hit:** Xander Schauffele (41/56)

Greens in regulation: Xander Schauffele (52/72)

Scrambling: Matthew Fitzpatrick (19/26) **Putts per round:** Tony Finau (26)

 Dates: July 16-19
 Purse: \$9,300,000
 Par: 36-36—72

 FedEx Cup points to winner: 500
 Yardage: 7,392

Leaders

First round – Tony Finau 66; Ryan Palmer 67; Brendan Steele, Gary Woodland 68; Charles Howell III, Lucas Glover, Jon Rahm 69. Second round – Palmer, Finau 135; Rahm 136; Woodland, Chez Reavie, Luke List 138; Jason Day 139. Third round – Rahm 204; Palmer, Finau 208; Danny Willett 210; Day, Henrik Norlander 211.

Cut - 74 players from a starting field of 131 at 3-over-par 147.

Weather — **Thursday:** Mostly cloudy with light rain in the morning and a high temperature of 90. Winds SW 15-25 mph. **Friday:** Mostly sunny with a high temperature of 90. Winds W 5-10 mph. **Saturday:** Mostly sunny with a high temperature of 93. Winds SW 6-12 mph. **Sunday:** Mostly sunny with intermittent rain and a high temperature of 96. Winds SW 15-25 mph with gusts to 30 mph. Play was suspended at 3:41 p.m. because of a dangerous weather situation and resumed at 4:30 p.m. (49-minute delay).

1	Jon Rahm	69-67-68-75-279	\$1,674,000.00	40	Ryan Moore	70-75-75-74-294	37,665.00
2	Ryan Palmer	67-68-73-74-282	1,013,700.00		Scott Harrington	74-69-76-75-294	37,665.00
3	Matthew Fitzpatrick	75-66-74-68-283	641,700.00		Tiger Woods	71-76-71-76-294	37,665.00
4	Matt Wallace	72-70-70-72-284	418,500.00		Marc Leishman	72-75-71-76-294	37,665.00
	Jason Day	73-66-72-73-284	418,500.00	44	Lanto Griffin	72-73-76-74-295	30,225.00
6	Mackenzie Hughes	74-66-73-72-285	325,500.00		C.T. Pan	72-74-75-74-295	30,225.00
	Henrik Norlander	74-66-71-74-285	325,500.00		Bud Cauley	75-71-73-76-295	30,225.00
8	Tony Finau	66-69-73-78-286	290,625.00		Jason Dufner	72-73-73-77-295	30,225.00
9	Kevin Na	74-69-71-73-287	272,025.00	48	Jim Furyk	72-68-79-77-296	23,839.00
10	Luke List	70-68-79-71-288	234,825.00		Collin Morikawa	76-70-73-77-296	23,839.00
	Patrick Reed	71-76-70-71-288	234,825.00		Charles Howell III	69-77-73-77-296	23,839.00
	Xinjun Zhang	72-73-70-73-288	234,825.00		Sebastián Muñoz	75-70-72-79-296	23,839.00
13	Xander Schauffele	78-69-72-70-289	171,585.00		Viktor Hovland	74-66-77-79-296	23,839.00
	Harris English	70-73-74-72-289	171,585.00		Carlos Ortiz	74-72-70-80-296	23,839.00
	Billy Horschel	76-71-70-72-289	171,585.00	54	Kevin Streelman	75-71-78-73-297	21,762.00
	Jordan Spieth	70-70-74-75-289	171,585.00		Phil Mickelson	72-74-73-78-297	21,762.00
	Brendan Steele	68-75-71-75-289	171,585.00		Louis Oosthuizen	72-73-73-79-297	21,762.00
18	Steve Stricker	73-67-77-73-290	127,875.00		Adam Hadwin	76-70-70-81-297	21,762.00
	Justin Thomas	74-67-75-74-290	127,875.00	58	Denny McCarthy	75-71-76-76-298	21,111.00
	Si Woo Kim	73-73-70-74-290	127,875.00		Zach Johnson	76-70-75-77-298	21,111.00
	Patrick Rodgers	70-72-71-77-290	127,875.00		Abraham Ancer	72-75-72-79-298	21,111.00
22	Christiaan Bezuidenhout	72-69-78-72-291	78,120.00	61	Sepp Straka	73-72-79-75-299	20,739.00
	Corey Conners	73-74-72-72-291	78,120.00	62	Jimmy Walker	70-72-81-77-300	20,088.00
	Erik van Rooyen	76-69-73-73-291	78,120.00		Vijay Singh	71-74-78-77-300	20,088.00
	Keith Mitchell	74-71-73-73-291	78,120.00		Scott Piercy	72-73-77-78-300	20,088.00
	Dylan Frittelli	73-68-74-76-291	78,120.00		Bo Hoag	75-67-79-79-300	20,088.00
	Matthew Wolff	77-68-70-76-291	78,120.00		Stewart Cink	73-74-74-79-300	20,088.00
	Gary Woodland	68-70-76-77-291	78,120.00		Brooks Koepka	72-75-73-80-300	20,088.00
	Brendon Todd	75-72-68-76-291	78,120.00	68	Keegan Bradley	73-73-77-78-301	19,158.00
	Scottie Scheffler	71-73-70-77-291	78,120.00		Cameron Smith	74-72-76-79-301	19,158.00
	Chez Reavie	71-67-74-79-291	78,120.00		William McGirt	76-69-73-83-301	19,158.00
32	Matt Kuchar	76-67-76-73-292	51,925.00		Tyler Duncan	75-71-71-84-301	19,158.00
	Sergio Garcia	72-73-73-74-292	51,925.00	72	Mark Hubbard	70-76-76-80-302	18,693.00
	Bubba Watson	78-68-70-76-292	51,925.00	73	Sung Kang	74-72-78-80-304	18,507.00
	Rory McIlroy	70-72-72-78-292	51,925.00	74	Joel Dahmen	75-72-78-81-306	18,321.00
	Patrick Cantlay	70-70-73-79-292	51,925.00				
	Danny Willett	74-66-70-82-292	51,925.00				
38	Carl Pettersson	72-72-79-70-293	43,245.00				
	Lucas Glover	69-72-74-78-293	43,245.00				

Did Not Qualify

Sungjae Im 78-70, Paul Casey 71-77, Shane Lowry 73-75, Adam Long 73-75, Daniel Berger 73-75, Talor Gooch 78-70, Max Homa 70-78, Kevin Kisner 74-74, Joaquin Niemann 73-75, Rory Sabbatini 73-76, Rafa Cabrera Bello 74-75, Harold Varner III 77-72, Ernie Els 72-77, Rickie Fowler 81-68, Justin Rose 73-76, Nick Taylor 74-75, Brian Harman 74-75, Charl Schwartzel 75-74, Tom Hoge 76-73, Branden Grace 74-75, Ian Poulter 76-73, Bryson DeChambeau 73-76, Brian Stuard 75-75, Webb Simpson 76-74, Peter Kuest 77-73, Alex Noren 73-77, J.T. Poston 76-74, Jim Herman 73-77, Vaughn Taylor 76-74, Wyndham Clark 72-79, Bernd Wiesberger 75-76, Haotong Li 74-77, Doc Redman 76-76, Cameron Champ 75-77, Troy Merrit 75-77, Harry Higgs 74-78, Jason Scrivener 74-78, Matthew NeSmith 74-79, Byeong Hun An 71-82, Matthias Schwab 74-79, Emiliano Grillo 79-75, Zac Blair 76-78, Andrew Landry 79-75, Hideki Matsuyama 75-79, Victor Perez 77-78, Graeme McDowell 79-76, Andrew Putnam 76-80, Kevin Tway 78-79, Jazz Janewattananond 79-78, Maverick McNealy 81-77, A- Andy Ogletree 77-81, K.J. Choi 79-81, Dustin Johnson 80-80, David Lingmerth 82-82, Jason Kokrak 79-WD, Danny Lee 80-WD, Nate Lashley WD.



Round 1

Ryan Moore shot 7-under-par 65, his best score in 49 rounds at the Memorial, to take a one-stroke lead over Jordan Spieth.

Moore started fast with four consecutive birdies, at Nos. 4-7, and finished without a bogey on his card. Spieth had five birdies, an eagle at No. 5 and a bogey.

Five of the top seven on the leaderboard, including Moore and Spieth, teed off in the morning, when the weather was cool and damp and the greens soft from rain earlier in the week. Winds increased in the afternoon.

"The last couple of days, it's been so windy and we've all been practicing in it. So you go from something like that to a morning like this (where it's calm) . . . we had great conditions," Moore said.

Five players shot 67, including Bud Cauley, who was seriously injured in an automobile accident in Dublin the night after he missed the cut in the 2018 Memorial. He missed the rest of the season.

Round 2

Six players had at least a share of the lead at some point and three finished that way at 9-under 135 – Troy Merritt (66), Kyoung-Hoon Lee (67) and two-time major champion Martin Kaymer (68), making his first appearance in the Memorial in 10 years.

It was the first time in 15 years that three players shared the second-round lead. Spieth (70) remained a stroke off the lead at 136.

"Right now I'd say the teeth (of the course) is really driving the ball," said Rickie Fowler (68), who was among five players at 137. "The rough is probably as thick as I've ever seen it here. Soft greens; they're not as fast as they can be. So you've got to hit the ball in the fairway."

Justin Rose, the 2010 Memorial winner, shot 63 to move three strokes off the lead.

Round 3

Wielding a hot putter for the second consecutive day, Kaymer shot 66 to finish 15-under 201 and take a two-stroke lead over Adam Scott (66). It was Kaymer's first lead after 54 holes since he won the U.S. Open in 2014.

Kaymer missed only one putt inside 15 feet in the second and third rounds and was plus-9 on the field in strokes gained on the greens. He was bogey-free in the third round and had

only one bogey in his previous 46 holes when it ended.

"I like the speed of the greens," he said. "Once you see the ball going in, the hole seems bigger."

Spieth (69), Patrick Cantlay (68) and 2014 Memorial winner Hideki Matsuyama (64) were tied for third at 205. Matsuyama had eight birdies for the second day in a row.

Round 4

Cantlay (64) had eight birdies and no bogeys on a breezy afternoon and closed with the lowest final round by a Memorial winner to finish 19-under 269, one stroke shy of the Tournament record for 72 holes. In the process, he leapfrogged Scott (68-271) and Kaymer (72-273), who came in second and third, respectively.

"I knew I had a little bit of a mountain to climb to start the day," Cantlay said. "I knew I needed to come out firing and make a bunch of birdies, and I did."

Cantlay began the final round four strokes behind Kaymer and two back of Scott, but birdies on six of his first 11 holes brought him even with Kaymer after the German bogeyed No. 9 from the rough. Two more bogeys, at 12 and 13, and a par at the par-5 15th, sealed Kaymer's fate.

"I made a couple of bogeys and no birdies. The other guys, they made birdies," he said. "It was a very vital time. I knew you can't really make any mistakes coming down the stretch."

After falling three strokes behind Cantlay with five holes to play, Scott birdied Nos. 14, 15 and 16 but cut only one stroke from Cantlay's lead as the 27-year-old Californian birdied 14 and 15 and parred in. Scott also had birdie putts at 17 and 18 but missed both

"I really played good golf this week," Scott said. "It just wasn't good enough."

Cantlay's win, his second on the Tour, came a year after he squandered a final-round lead in the Memorial with three bogeys in his last seven holes. He finished one stroke out of the three-man playoff won by Bryson DeChambeau.

"Definitely, coming back, I was looking for a little redemption," he said. "Not to mention I've been playing really well, so it feels lied a win has been coming. I've been knocking on the door a lot

"That's what you need to do. You always have to put yourself in contention. And you start winning a couple, and you figure out how to do it."

Cantlay's first win on the Tour came in November 2017 at the Shriners Hospitals for Children Open in Las Vegas.

Stats Leaders

Driving distance: Norman Xiong (303) **Fairways hit:** Ryan Armour (51/56)

Greens in regulation: Peter Malnati (55/72) Scrambling: Jordan Spieth (24/30) Putts per round: Andrew Putnam (25)

 Dates: May 30-June 2
 Purse: \$9,100,000
 Par: 36-36—72

 FedEx Cup points to winner: 500
 Yardage: 7,392

Leaders

First round – Ryan Moore 65; Jordan Spieth 66; Anirban Lahiri, Marc Leishman, Martin Kaymer, Vaughn Taylor, Bud Cauley 67. Second round – Kaymer, Troy Merritt, K.H. Lee 135; Spieth 136; Cauley, Patrick Cantlay, Emiliano Grillo, Adam Scott, Rickie Fowler 137

Third round - Kaymer 201; Scott 203; Cantlay, Spieth, Hideki Matsuyama 205; Leishman, Cauley, Lee 207.

Cut - 73 players from a starting field of 120 at 1-over-par 145 or better.

Weather – Thursday: Partly cloudy with scattered showers and a high temperature of 72. Winds SW 10-20 mph. **Friday:** Partly cloudy with a high temperature of 79. Winds NW 5-10 mph. **Saturday:** Partly cloudy with a high temperature of 82. Winds SW 10-18 mph. **Sunday:** Partly cloudy with a high temperature of 70. Winds NW 12-22 mph.

1 2 3 4 5 6 7	Patrick Cantlay Adam Scott Martin Kaymer Kevin Streelman Marc Leishman Hideki Matsuyama Jason Dufner Jordan Spieth Tiger Woods Billy Horschel Emiliano Grillo Bud Cauley	68-69-68-64-269 71-66-66-68-271 67-68-66-72-273 72-68-69-66-275 67-71-69-69-276 71-70-64-72-277 72-69-68-69-278 66-70-69-73-278 70-72-70-67-279 71-70-70-68-71 69-68-71-71-279 67-70-70-72-279	\$1,638,000.00 982,800.00 618,800.00 436,800.00 364,000.00 327,600.00 293,475.00 236,600.00 236,600.00 236,600.00 236,600.00	41	Henrik Stenson Kyoung-Hoon Lee Brendan Steele Rafa Cabrera Bello David Lingmerth Si Woo Kim Kevin Kisner Alex Noren Matt Jones David Lipsky Scott Stallings Keith Mitchell	70-70-75-71-286 68-67-72-79-286 71-73-75-68-287 72-71-74-70-287 71-74-71-71-287 69-70-76-72-287 73-70-69-75-287 75-67-69-76-287 70-70-76-72-288 69-74-73-72-288	41,860.00 41,860.00 31,850.00 31,850.00 31,850.00 31,850.00 31,850.00 31,850.00 31,850.00 23,478.00 23,478.00
13	Justin Rose	75-63-71-71-280	191.100.00		Vaughn Taylor	67-72-72-77-288	23,478.00
14	Michael Thompson	71-71-71-68-281	163,800.00	52	Anirban Lahiri	67-76-75-71-289	21,221.20
17	Xander Schauffele	69-70-72-70-281	163.800.00	UL.	Adam Hadwin	72-73-73-71-289	21,221.20
	Rickie Fowler	69-68-72-72-281	163.800.00		J.T. Poston	72-73-71-73-289	21,221.20
17	Byeong Hun An	72-72-70-68-282	127.400.00		Gary Woodland	69-71-74-75-289	21,221,20
	Peter Malnati	72-72-69-69-282	127,400.00		Lucas Glover	72-72-69-76-289	21,221,20
	Kiradech Aphibarnrat	70-71-71-70-282	127,400.00	57	Sungjae Im	72-70-75-73-290	20,202.00
	Andrew Putnam	68-70-74-70-282	127,400.00		Pat Perez	75-70-71-74-290	20,202.00
	Troy Merritt	69-66-74-73-282	127,400.00		Sam Ryder	69-71-74-76-290	20,202.00
22	Bryson DeChambeau	74-70-73-66-283	87,360.00		Louis Óosthuizen	73-70-71-76-290	20,202.00
	Ryan Armour	71-71-71-70-283	87,360.00		Luke Donald	72-73-65-80-290	20,202.00
	Steve Stricker	69-76-67-71-283	87,360.00	62	Joost Luiten	73-71-74-73-291	19,474.00
	Nick Watney	74-68-69-72-283	87,360.00		Jason Kokrak	71-73-72-75-291	19,474.00
	Aaron Baddeley	72-70-68-73-283	87,360.00		Shubhankar Sharma	73-71-69-78-291	19,474.00
27	Austin Cook	71-67-76-70-284	63,245.00	65	Abraham Ancer	72-71-75-74-292	18,928.00
	Rory Sabbatini	73-71-70-70-284	63,245.00		Adam Schenk	71-74-72-75-292	18,928.00
	Russell Knox	68-73-72-71-284	63,245.00		Corey Conners	72-69-74-77-292	18,928.00
	Brian Harman	71-69-71-73-284	63,245.00	68	Norman Xiong	72-73-76-72-293	18,382.00
	Danny Willett	69-69-72-74-284	63,245.00		Joel Dahmen	72-70-77-74-293	18,382.00
	Joaquin Niemann	72-71-68-73-284	63,245.00		Matthew Fitzpatrick	73-71-74-75-293	18,382.00
33	Jim Furyk	72-69-75-69-285	50,277.50	71	Boo Weekley	74-71-79-73-297	17,927.00
	Ryan Moore	65-75-75-70-285	50,277.50		K.J. Choi	76-67-77-77-297	17,927.00
	Tyrrell Hatton	71-72-72-70-285	50,277.50	73	Ted Potter, Jr.	70-73-77-80-300	17,654.00
	Brian Stuard	78-65-71-71-285	50,277.50				
37	Max Homa	70-72-74-70-286	41,860.00				
	Haotong Li	69-72-74-71-286	41,860.00				

Did Not Qualify

Whee Kim 79-67, Kyle Stanley 74-72, Aaron Wise 74-72, Justin Suh 74-72, Charley Hoffman 73-73, J.J. Spaun 71-75, Brice Garnett 74-72, Rory McIlroy 75-71, Michael Kim 71-75, Jhonattan Vegas 72-74, Scott Brown 75-72, Branden Grace 75-72, Matt Kuchar 73-74, A-Jovan Rebula 78-69, Ryan Fox 75-72, J.B. Holmes 76-71, Bronson Burgoon 73-74, Brian Gay 72-76, Bill Haas 76-72, Keegan Bradley 74-74, Carlos Ortiz 75-73, Danny Lee 77-71, Chesson Hadley 73-75, Peter Uihlein 77-71, Beau Hossler 82-67, Cameron Champ 72-77, Jason Day 75-74, Phil Mickelson 70-79, Patton Kizzire 75-74, Harold Varner III 74-75, Robert Streb 76-73, Alvaro Ortiz 74-75, Kelly Kraft 73-77, Charles Howell III 72-78, Andrew Landry 78-73, Tony Finau 77-74, Cameron Smith 77-74, Justin Thomas 71-80, Matt Every 79-72, Talor Gooch 76-76, A-Will Grimmer 75-77, Luke List 77-76, Sung Kang 77-76, Adam Long 76-77, Martin Trainer 75-83, Ernie Els 78-WD, Sam Burns 81-WD.



Round 1

Hideki Matsuyama, the 2014 winner, played his last six holes 6 under par to finish 7-under 65 and share the lead with two players making their Memorial debuts, Abraham Ancer and Joaquin Niemann.

Niemann, 19, a PGA Tour rookie from Chile, was the youngest first-round leader in Tournament history. The top-ranked amateur in the world in 2017 was coming off off a tie for eighth place the previous week in the Fort Worth Invitational.

After Muirfield Village Golf Club absorbed nearly an inch of rain from Wednesday afternoon through Thursday morning, the greens were receptive for many; especially the morning draw, which shot nearly a stroke and a half lower than the afternoon half.

Winds helped dry the course as the day proceeded and made Matsuyama's closing run all the more impressive. He had four consecutive birdies on Nos. 13-16 before holing out for eagle at No. 17 with a gap wedge from 130 yards.

Round 2

Niemann took another step toward becoming the youngest PGA Tour winner since Ralph Guldahl in 1931. He shot 68 to retain a share of the lead at 11-under 133 with Kyle Stanley (66).

Stanley, who started the round two shots off the lead, played his first nine holes in 32 and led for most of the day before Niemann tied him with a birdie at No.18.

Niemann had birdies on three of his final five holes, giving him a Tournament-best 15 birdies through two rounds.

Soft conditions and a lack of wind enabled 79 players to break par, equaling the Tournament record set in the first round in 2016. The field scoring average of 70.458 was the lowest for a first or second round in Tournament history.

Round 3

A rollercoaster day during which six golfers held at least a share of the lead ended with Bryson DeChambeau holding it alone after a bogey-free round highlighted by four birdies on his last six holes. "I would say I'm putting the best I have in my life," he said.

DeChambeau shot 66 for 14-under 202 to finish one stroke ahead of Niemann (70), Stanley (70) and Patrick Cantlay (66), who had a hole in one at No. 8.

All four had at least a share of the lead during the round, as did former 2010 Memorial winner Justin Rose (68-206) and five-time champion Tiger Woods (69-207).

Round 4/Playoff

DeChambeau, 24, cost himself a victory in regulation with a three-putt bogey from 50 feet on No. 18. But he survived a three-man playoff when he made an 11-foot, 10-inch birdie putt on the same hole, the second of sudden death.

DeChambeau (71), Stanley (70) and Byeong Hun An (69) finished 72 holes 15-under 273 to comprise the first playoff in Tournament history with more than two players. Cantlay (73-274), who led early after birdies on four of his first eight holes, bogeyed three of his last seven to miss making it a foursome.

An started the round three strokes off the lead and bogeyed two of his first four holes. But he played the last 14 bogey-free, with five birdies, to hang close to the front-runners.

Stanley had four consecutive birdies on Nos. 14-17 to tie DeChambeau for the lead at 16-under. But his drive along the right side of the dogleg at 18 caught a tree branch, ricocheted into the left rough and led to a bogev.

After DeChambeau's bogey gave Stanley and An a second chance, Stanley bogeyed No. 18 again on the first playoff hole to eliminate himself.

Playing No. 18 a third time, An flew the green with his approach but wedged out of the rough to within 2 1/2 feet of the hole. Before he could try to save his par, though, DeChambeau drained his birdie putt for the win.

DeChambeau hit only five fairways and 12 greens in regulation but scrambled to save par on five of the six greens he missed. He led the field in scrambling for the Tournament, and credited his father for his perseverance.

"He's had dozens of surgeries . . . diabetes, seven eye surgeries, back fusion, triple-bypass with his heart. It's insane what he's gone through," DeChambeau said.

"He's always told me, just keep grinding it out. One little saying we have always had is, 'Just keep swimming.' It's from (the movie) 'Nemo.' It's the dumbest little thing, but it's true. I mean, honestly, you've just got to keep going. When the times get tough, just keep going."

Stats Leaders

Driving distance: Dustin Johnson (315.4)

Fairways hit: Ryan Moore (50/56)

Greens in regulation: Byeong Hun An (60/72) **Scrambling:** Bryson DeChambeau (16/20)

Putts per round: J.B. Holmes (26)

 Dates: May 31-June 3
 Purse: \$8,900,000
 Par: 36-36—72

 FedEx Cup points to winner: 500
 Yardage: 7,392

Leaders

First round – Abraham Ancer, Joaquin Niemann, Hideki Matsuyama 65; Beau Hossler 66.

Second round - Niemann, Kyle Stanley 133; Byeong Hun An 135.

Third round - Bryson DeChambeau 202; Niemann, Stanley, Patrick Cantlay 203; An 204; Justin Rose 206.

Cut - 81 players from a starting field of 120 at par 144 or better.

Weather – Thursday: Partly cloudy with temperatures in the high 80s. Winds 15 mph gusting to 20 mph. **Friday:** Cloudy with temperatures reaching the low 80s. Thunderstorms suspended play from 4:17 p.m. to 5:45 p.m., a delay of 1 hour, 28 minutes. **Saturday:** Mostly cloudy with temperatures in the high 70s. Winds 10-15 mph. **Sunday:** Cloudy with temperatures reaching 81 degrees. Winds 10-15 mph gusting to 25 mph.

1	Bryson DeChambeau	69-67-66-71-273	\$1,602,000.00		Jhonattan Vegas	75-67-68-73-283	35,600.00
2	(won playoff with birdie of Byeong Hun An	n secona extra noie) 68-67-69-69-273	783,200.00		Chesson Hadley Zach Johnson	73-70-71-69-283 75-69-72-67-283	35,600.00 35,600.00
2	Kyle Stanley	67-66-70-70-273	783,200.00	44	Brian Gav	69-71-71-73-284	25.721.00
4	Patrick Cantlay	68-69-66-71-274	427.200.00	44	Jason Day	68-68-74-74-284	25,721.00
5	Peter Uihlein	69-70-70-66-275	356.000.00		Beau Hossler	66-71-74-73-284	25,721.00
6	Joaquin Niemann	65-68-70-73-276	309,275.00		Russell Knox	74-69-69-72-284	25,721.00
U	Justin Rose	71-66-69-70-276	309.275.00		Rory Sabbatini	73-66-73-72-284	25,721.00
8	Dustin Johnson	72-66-72-67-277	240.300.00		John Huh	75-69-69-71-284	25,721.00
•	Justin Thomas	72-69-68-68-277	240,300.00		Kevin Streelman	74-68-72-70-284	25.721.00
	Patrick Rodgers	68-73-68-68-277	240.300.00		Bubba Watson	71-67-77-69-284	25.721.00
	Rickie Fowler	72-69-68-68-277	240.300.00	52	Branden Grace	69-71-70-75-285	20.754.80
	Rory McIlroy	74-70-64-69-277	240.300.00	-	Chris Kirk	75-69-66-75-285	20,754.80
13	Matt Kuchar	71-68-72-67-278	139,018.00		Lucas Glover	67-74-72-72-285	20,754.80
	Tony Finau	71-68-72-67-278	139.018.00		Wesley Bryan	68-68-72-77-285	20.754.80
	Phil Mickelson	74-66-70-68-278	139,018.00		Shane Lowry	73-69-73-70-285	20.754.80
	Henrik Stenson	71-66-72-69-278	139,018.00	57	Bill Haas	70-69-72-75-286	19,758.00
	Louis Oosthuizen	70-69-74-65-278	139,018.00		Nick Watney	71-69-70-76-286	19,758.00
	Tom Hoge	71-67-70-70-278	139,018.00		Abraham Ancer	65-75-73-73-286	19,758.00
	Ryan Moore	71-69-68-70-278	139,018.00		Ted Potter, Jr.	72-70-73-71-286	19,758.00
	Kiradech Aphibarnrat	71-68-69-70-278	139,018.00		Sung Kang	74-67-74-71-286	19,758.00
	Hideki Matsuyama	65-71-71-71-278	139,018.00	62	Marc Leishman	74-70-67-76-287	19,046.00
	J.B. Holmes	70-66-71-71-278	139,018.00		Brice Garnett	74-68-73-72-287	19,046.00
23	Ryan Armour	68-70-72-69-279	76,985.00		Andrew Dorn	69-74-73-71-287	19,046.00
	Martin Laird	72-66-72-69-279	76,985.00	65	Andrew Landry	71-73-68-76-288	18,423.00
	Gary Woodland	69-68-75-67-279	76,985.00		Charles Howell III	73-70-71-74-288	18,423.00
	Emiliano Grillo	72-69-68-70-279	76,985.00		Ollie Schniederjans	73-69-73-73-288	18,423.00
	Keegan Bradley	68-70-70-71-279	76,985.00		Kevin Tway	75-67-74-72-288	18,423.00
	Tiger Woods	72-67-68-72-279	76,985.00	69	Vijay Singh	75-66-73-75-289	17,978.00
29	Russell Henley	71-73-68-68-280	56,589.17	70	Yusaku Miyazato	73-71-70-76-290	17,622.00
	Patrick Reed	71-68-73-68-280	56,589.17		Brian Stuard	72-70-72-76-290	17,622.00
	Si Woo Kim	71-67-70-72-280	56,589.17		Pat Perez	72-70-74-74-290	17,622.00
	Julian Suri	71-67-70-72-280	56,589.17	73	Grayson Murray	67-72-74-81-294	17,266.00
	David Lingmerth	69-73-66-72-280	56,589.16	74	Yuta Ikeda (MDF*)	76-68-73 217	16,732.00
25	Whee Kim	73-67-67-73-280	56,589.16		Adam Hadwin (MDF)	74-70-73 217	16,732.00
35	Kelly Kraft	73-68-70-70-281	46,947.50		Kevin Kisner (MDF)	70-74-73 217	16,732.00
27	Adam Scott	72-66-70-73-281	46,947.50		Patton Kizzire (MDF)	72-72-73 217	16,732.00
37	Luke List Anirban Lahiri	71-67-73-71-282 71-69-69-73-282	41,830.00 41.830.00	79	John Senden (MDF)	73-69-75 217 73-70-75 218	16,732.00 16,198.00
	Jamie Lovemark	67-73-73-69-282	41,830.00	80	Rod Pampling (MDF)		
40	Alex Ceika	69-70-72-72-283	35.600.00	80 81	Robert Streb (MDF) Sam Burns (MDF)	71-72-80 223 73-71-81 225	16,020.00 15,842.00
40	Alex Cejka	03-10-12-12-203	33,000.00	01	Salli Dullis (MDF)	13-11-01 223	15,042.00

(*MDF - Made 36-hole cut, missed 54-hole cut.)

Did Not Qualify

James Hahn 78-67, Martin Piller 76-69, Mackenzie Hughes 72-73, Kenny Perry 73-72, Scott Brown 72-74, Xander Schauffele 75-71, Charl Schwartzel 77-69, Kevin Chappell 76-70, Aaron Wise 75-71, Billy Horschel 70-76, William McGirt 74-72, Cameron Davis 72-74, Jordan Spieth 75-72, Satoshi Kodaira 74-73, Cameron Smith 75-72, Sean O'Hair 75-72, Charley Hoffman 74-73, Jim Furyk 76-71, Doc Redman 77-70, Jonas Blixt 71-77, Shubhanakar Sharma 76-72, J.J. Spaun 77-71, Stewart Cink 75-73, Austin Cook 76-72, Jason Dufner 75-73, Will Zalatoris 75-73, Brandon Harkins 79-70, Ernie Els 75-74, Daniel Summerhays 75-76, Kevin Na 78-73, Carl Pettersson 75-77, Bud Cauley 77-76, A-Harry Ellis 73-80, Trey Mullinax 77-76, K.J. Choi 80-74, Danny Lee 83-73, Sang-moon Bae 79-77, Jason Kokrak 76-82, Keith Mitchell 82-77.



Round 1

Jason Dufner and David Lingmerth, the 2015 Memorial champion, each shot 7-under-par 65 and shared a one-stroke lead.

Lingmerth had eight birdies and an eagle in a morning round and Dufner six birdies and an eagle in the afternoon, when the wind gave him more of a challenge than it had Lingmerth earlier. Nevertheless, Dufner hit the first 17 greens in regulation before missing the 18th and taking his only bogey of the round.

"That's a tough pin for me," he said, "so I'm glad it's out of the way."

Despite the front-runners going low, only 34 players broke par and the scoring average of 73.329 was the highest in a round in four years. The afternoon half of the field averaged more than half a stroke higher than the morning half.

Round 2

Dufner holed out for eagle on No.18, his second eagle in as many days, and shot another 65 for a 14-under-par 130 and a five-stroke lead at the halfway mark of the Tournament.

The 130 was the lowest 36-hole score in Tournament history,one stroke better than the previous record set by Scott Hoch in 1987 and matched by Rickie Fowler in 2010. The 17-stroke difference between Dufner's score and the cut line of 147 also was a Tournament record.

Dufner made 30 of 32 putts from 10 feet or less in the first two rounds, continuing a season-long surge in his putting that he credited to a calming breathing technique he adopted at the start of the season after reading how U.S. Marine Corps snipers focus on their breathing to steady their nerves.

"Slowing my heartbeat down, that's the obvious goal," he said. "I think the one thing that also helps is it gives me something to think about other than my stroke or holing this putt or the situation I'm in. Subconsciously, I'm just putting, but I'm more focused on my breathing and where I'm at with that."

Round 3

Dufner parred his first hole but bogeyed four in a row after that on his way to a 77 that left him at 9-under 207 and four shots behind leader Daniel Summerhays, whose 68 was his third consecutive round in the 60s. Matt Kuchar, the 2013 champion, was a stroke better than Dufner after a 67.

"Today was pretty pathetic on all accounts," Dufner said. Nevertheless, he added, "I'm in good position. Not as good as I'd like to be, but I still have a chance to win the Tournament."

Summerhays, in position to become the fourth player in as many years to make the Memorial his first PGA Tour win, played almost flawlessly while his partner, Dufner, struggled.

"That's Muirfield Village," Summerhays said. "A train wreck can happen at any moment."

Round 4

With a double bogey at No.3 and a bogey at 4, Summerhays' lead evaporated more quickly than Dufner's had the day before and opened the way for a free-for-all that Dufner won.

The Cleveland native – the only Ohioan other than Jack Nicklaus to win the Memorial – shot 68 to finish at 13-under 275, three strokes better than Anirban Lahiri (65) and Rickie Fowler (70). Fowler, Summerhays (78) and Bubba Watson (73) also had the lead to themselves at some point during the round.

Leading by three strokes after a birdie at No.17, Dufner hit his final tee shot in the rough after trying and failing to wait out the air horn announcing the day's second weather suspension. After a delay of more than an hour, he returned and left his second shot in the rough as well.

But after Fowler also missed the green with his approach, Dufner's wedge shot landed 32 1/2 feet from the pin and he drained his par-saving putt.

Dufner, 40, said later he put himself in the right frame of mind to rebound in the final round by hitting balls on the range after his 77 in the third round.

"That's a huge quality that you have to kind of learn as a golfer, to put things behind you, because you're not always having the successes you want. You're not always playing how you want. But how can you move on from it?" he said.

"Yesterday was important for me to not leave the golf course mad. So I went to the range. I hit balls for about 25, 30 minutes. I wasn't really working on anything in particular, just hitting balls. I needed to blow some steam off. I went and putted little bit. And after I let that moment go, then I can go on from it."

Stats Leaders

Driving distance: Brooks Koepka (319.1) **Fairways hit:** Rickie Fowler (45/56)

Greens in regulation: Jason Dufner (54/72) **Scrambling:** Charley Hoffman (26/33)

Putts per round: Kyle Stanley, Greg Chalmers (25.5)

 Dates: June 1-4
 Purse: \$8,700,000
 Par: 36-36—72

 FedEx Cup points to winner: 500
 Yardage: 7,392

Leaders

First round – Jason Dufner, David Lingmerth 65; Jordan Spieth, Daniel Summerhays 66; Lucas Glover, Justin Thomas 67. Second round – Dufner 130; Summerhays 135; Rickie Fowler 136; Spieth, Thomas, Jamie Lovemark 138. Third round – Summerhays 203; Matt Kuchar 206; Dufner, Thomas, Bubba Watson 207.

Cut - 77 players from a starting field of 120 at 3-over-par 147 or better.

Weather – Thursday: Mostly sunny with temperatures in the mid-70s. Breezier in the afternoon with 12-16 mph winds gusting to 23 mph. **Friday-Saturday:** Sunny and calm with temperatures reaching the low to mid-80s. **Sunday:** Partly cloudy with temperatures in the mid-80s and winds 15-25 mph. Thunderstorms suspended play from 4:18-5:35 p.m. (1 hour, 17 minutes) and from 6:48-8:06 p.m. (1 hour, 18 minutes). The round was completed at 8:33 p.m. with temperatures having fallen to the high 60s.

1	Jason Dufner Anirban Lahiri	65-65-77-68-275 74-70-69-65-278	765,600.00	40	Zach Johnson Tony Finau	76-71-70-72-289 74-73-68-74-289	33,930.00 33,930.00
4	Rickie Fowler Justin Thomas	70-66-72-70-278 67-71-69-72-279	765,600.00 382.800.00		C.T. Pan Emiliano Grillo	76-68-70-75-289 71-68-73-77-289	33,930.00 33.930.00
4	Matt Kuchar	69-70-67-73-279	382,800.00		Steve Stricker	74-68-69-78-289	33,930.00
6	Kyle Stanley	74-67-71-68-280	281,662.50	45	Hideki Matsuyama	70-74-76-70-299	26.187.00
U	James Hahn	74-72-65-69-280	281.662.50	45	Mackenzie Hughes	76-70-70-74-290	26,187.00
	Kevin Kisner	70-69-70-71-280	281,662.50		Charley Hoffman	72-71-72-75-290	26,187.00
	Bubba Watson	71-68-68-73-280	281,662.50		Lucas Glover	67-73-72-78-290	26,187.00
10	Graham DeLaet	73-67-73-68-281	217.500.00	49	Danny Lee	73-71-75-72-291	21.982.00
10	Jamie Lovemark	69-69-70-73-281	217,500.00	70	Gary Woodland	72-73-72-74-291	21.982.00
	Daniel Summerhays	66-69-68-78-281	217,500.00		Nick Taylor	69-76-71-75-291	21,982.00
13	Jordan Spieth	66-72-71-73-282	174.000.00	52	Sean O'Hair	73-74-74-71-292	20.288.40
	Kevin Streelman	73-69-67-73-282	174.000.00	-	Kevin Chappell	76-69-71-76-292	20.288.40
15	Jason Day	75-71-67-70-283	143,550.00		Brian Stuard	70-74-71-77-292	20,288,40
	Marc Leishman	70-70-72-71-283	143,550.00		Martin Laird	71-68-75-78-292	20,288.40
	David Lingmerth	65-74-71-73-283	143,550.00		Greg Chalmers	75-68-77-72-292	20,288.40
	Shane Lowry	72-68-70-73-283	143,550.00	57	Rod Pampling	72-73-78-70-293	19,227.00
19	Harold Varner III	73-71-70-70-284	113,100.00		Patrick Reed	76-71-75-71-293	19,227.00
	Pat Perez	70-72-69-73-284	113,100.00		Alex Cejka	74-73-75-71-293	19,227.00
	Jim Herman	70-74-67-73-284	113,100.00		D.A. Points	71-76-73-73-293	19,227.00
22	Ricky Barnes	70-77-69-69-285	90,480.00		Brendan Steele	72-73-72-76-293	19,227.00
	Phil Mickelson	70-70-72-73-285	90,480.00		Sam Saunders	68-74-71-80-293	19,227.00
	Ross Fisher	73-69-70-73-285	90,480.00	63	Camilo Villegas	74-68-75-77-294	18,531.00
25	Brett Coletta	72-69-72-73-286	66,410.00		Zac Blair	75-72-71-76-294	18,531.00
	Bill Haas	73-69-71-73-286	66,410.00	65	Russell Knox	71-70-78-76-295	18,183.00
	Peter Uihlein	76-69-68-73-286	66,410.00		Cameron Smith	74-71-73-77-295	18,183.00
	Stewart Cink	72-73-68-73-286	66,410.00	67	K.J. Choi	78-69-75-74-296	17,661.00
	Bud Cauley	75-67-70-74-286	66,410.00		Patrick Rodgers	70-77-72-77-296	17,661.00
	Byeong Hun An	68-72-71-75-286	66,410.00		Webb Simpson	73-72-74-77-296	17,661.00
31	Padraig Harrington	71-71-72-73-287	52,743.75		William McGirt	71-72-70-83-296	17,661.00
	Jonas Blixt	75-69-70-73-287	52,743.75	71	Ollie Schniederjans	74-73-73-77-297	17,139.00
	Brooks Koepka	69-73-71-74-287	52,743.75		Soren Kjeldsen	72-73-71-81-297	17,139.00
0.5	Adam Scott	76-66-71-74-287	52,743.75	73	Curtis Luck	77-70-75-77-299	16,791.00
35	Patrick Cantlay	71-72-74-71-288	42,891.00	7.5	Vaughn Taylor	73-71-77-78-299	16,791.00
	Ben Martin	71-74-71-72-288	42,891.00	75 70	Sung Kang	75-72-71-83-301	16,530.00
	Grayson Murray	72-71-71-74-288	42,891.00	76	Matthew Griffin	75-71-78-82-306	16,356.00
	Charl Schwartzel Jason Kokrak	70-71-71-76-288 73-67-70-78-288	42,891.00				
	Jasuii Kukiak	13-01-10-10-288	42,891.00				

Did Not Qualify

Luke Donald 72-76, Fabian Gomez 73-75, A-Scott Gregory 76-72, David Hearn 74-74, Morgan Hoffmann 76-72, Ryo Ishikawa 73-75, Luke List 73-75, Hunter Mahan 75-73, Brendon de Jonge 72-77, Retief Goosen 77-72, Billy Horschel 78-71, Scott Piercy 77-72, Vijay Singh 76-73, Hudson Swafford 72-77, Steven Bowditch 72-78, Scott Brown 75-75, Rafa Cabrera Bello 79-71, Roberto Castro 77-73, Smylie Kaufman 73-77, Carl Pettersson 77-73, Jon Rahm 73-77, Kyle Reifers 70-80, Aaron Baddeley 76-75, Keegan Bradley 70-81, Jim Furyk 76-75, Patton Kizzire 78-73, Ryan Moore 76-75, Ryan Armour 76-76, Matt Every 76-76, Adam Hadwin 78-74, Brian Harman 76-76, Dustin Johnson 78-74, Michael Kim 76-76, Chris Kirk 76-76, Kevin Tway 77-75, Tommy Fleetwood 77-76, Yuta Ikeda 78-75, J.B. Holmes 76-78, Billy Hurley III 79-75, Kelly Kraft 78-76, Johnson Wagner 78-76, Ryan Ruffels 81-76, Si Woo Kim 76-71-WD, J.J. Spaun WD.



Round 1

Dustin Johnson one-putted 11 holes and had 10 birdies in an 8-under-par 64 that gave him a one-stroke lead in what he described as "perfect scoring conditions" – receptive greens and little wind.

The field averaged 70.683 strokes, a record for the first round of the Memorial and more than half a stroke lower than the previous mark (71.240 in 2007). Seventy-nine players broke par, a record for any round

Johnson putted only 25 times in shooting his best score in 31 rounds at Muirfield Village.

"With me, it has everything to do with the putter," Johnson said. "I rolled it well today, and even throughout the year. The days I putt well, I play well."

Round 2

Matt Kuchar (66) and Brendan Steele (67) took advantage of another day of perfect weather to share the lead at 12-under 132.

The field averaged 70.913, a second-round record for the Memorial. The cut was at 142, lowering that record by a shot for the third year in a row.

"You're never going to see better conditions than this. The right amount of heat, the right amount of soft greens," Steele said. "Everything is set up that if you hit good shots, you can really go low."

Round 3

Kuchar, 68 under par in the Memorial since 2009, stayed in contention for his second title in four years with a 70 and a share of the lead with Gary Woodland (69) and William McGirt (64) at 14-under 202.

"I love this golf course. This is the highlight of the year for me," said Kuchar, whose career scoring average of 70.17 entering the Memorial ranked first of all who have played in the Tournament.

The field's scoring average (70.307) was the thirdbest for a third round in the Memorial on a course further softened by the return of thunderstorms – and delays – for the first time in three years. The round was suspended for more than two hours and finished after 8 p.m.

Round 4/Playoff

McGirt, winless in his previous 164 starts on the PGA Tour, was the last man standing on a day in which wind whipped the field after three days of benign conditions. The final-round scoring average (72.267) was more than a stroke and a half higher than it had been for the first three rounds

Only 13 players broke 70, including Rory McIlroy, whose 68 before an 87-minute, mid-afternoon weather suspension made him the leader in the clubhouse for much of the afternoon at 13-under-par 275.

"The course played a lot more difficult. The longer holes played into the wind, and that made it tough," McIlroy said. "The wind was tricky, especially on the back nine with the trees."

After McGirt and Jon Curran finished 72 holes tied at 15-under-par 273, McGirt won on the second hole of a sudden-death playoff by making a 6 1/2-foot putt to save par on No.18.

In regulation play, McGirt hit 16 of 18 greens and had 17 pars and one birdie despite winds gusting as high as 35 mph.

"It was a hard day," said McGirt, 36. "I never felt comfortable with my golf swing but putted really, really well. My lag putting was fantastic today. That kind of bailed me out."

Curran, also chasing his first Tour win, one-putted four of his last five holes, including No.17 for birdie after playing a 7-iron from a fairway bunker to 7 1/2 feet. That gave him a share of the lead with McGirt.

Both parred the first hole of sudden death, No.18, and returned to the tee. Each missed the green the second time, but from thick rough behind the green, McGirt pitched within 7 feet of the pin while Curran's pitch from left of the green rolled 39 feet by the hole.

After Curran failed to hole his par putt, McGirt ran his in and became the third player in a row to make the Memorial his first PGA Tour title, joining David Lingmerth in 2015 and Hideki Matsuyama in 2014.

"He played fantastic," Curran said. "He made a great, unbelievable up-and-down on the last hole. It was amazing."

"There's a lot of guys that had an opportunity to win this golf tournament today . . . (and) kept self-destructing," Tournament host Jack Nicklaus said. "The only two guys who didn't self-destruct were Will and Jon. They both came right down the stretch, both playing well, and that's what we ended up with."

Stats Leaders

Driving distance: Ryan Ruffels (314) **Fairways hit:** David Hearn (49/56)

Putts per round: Jon Curran (25)

Greens in regulation: Phil Mickelson (57/72) **Scrambling:** Gary Woodland (22/26)

 Dates: June 2-5
 Purse: \$8,500,000
 Par: 36-36—72

 FedExCup Points To Winner: 500
 Yardage: 7,366

Leaders

First round – Dustin Johnson 64; Brendan Steele 65; Jason Day, David Hearn, Matt Kuchar, Danny Lee, Hudson Swafford 66. **Second round** – Kuchar, Steele 132; Emiliano Grillo, Gary Woodland 133.

Third round - Kuchar, Woodland, William McGirt 202; Johnson, Grillo, Jon Curran, Adam Hadwin 203.

Cut - 75 players from a starting field of 120 at 2-under-par 142 or better.

Weather – Thursday-Friday: Partly cloudy with temperatures reaching the mid-80s. Saturday: Overcast with periods of light rain and temperatures reaching the high 70s. Lightning in the area suspended play from 5:02-7:15 p.m. (2 hours, 13 minutes) with eight players on the course. The round was completed at 8:04 p.m. Sunday: Mostly cloudy with temperatures reaching the high 70s. A threat of dangerous weather suspended play from 2:14-3:41 p.m. (1 hour, 27 minutes). Higher winds, 17-20 mph gusting to 30 mph, followed the storm front.

1	William McGirt	70-68-64-71-273	\$1,530,000.00	38	Ben Martin	69-71-69-72-281	34,000.00
0	(won playoff with par on se		040 000 00		Daniel Summerhays	72-67-70-72-281	34,000.00
2	Jon Curran Dustin Johnson	68-67-68-70-273	918,000.00		Ryan Ruffels	67-71-70-73-281	34,000.00
•		64-71-68-71-274	578,000.00		Bryson DeChambeau	72-67-69-73-281	34,000.00
4	Rory McIlroy J.B. Holmes	71-66-70-68-275	334,687.50		Patton Kizzire	73-67-70-71-281	34,000.00
	Gary Woodland	71-68-67-69-275 68-65-69-73-275	334,687.50 334.687.50		Bud Cauley	69-73-66-73-281	34,000.00
			,		George McNeill Hudson Swafford	71-71-69-70-281	34,000.00
8	Matt Kuchar Patrick Reed	66-66-70-73-275	334,687.50	46	Jonas Blixt	66-71-69-75-281	34,000.00
0		68-71-69-68-276 68-69-70-69-276	246,500.00 246,500.00	40		71-69-69-73-282	25,500.00
	Keegan Bradley		.,	48	Hiroshi Iwata	75-67-70-70-282	25,500.00
11	Kevin Streelman	67-68-69-72-276 69-71-69-68-277	246,500.00	40	Jason Gore	72-67-71-73-283	21,930.00
11	Marc Leishman		158,666.67		Kevin Chappell	71-70-70-72-283	21,930.00
	Tony Finau	70-69-70-68-277	158,666.67		Ryan Moore	70-67-70-76-283	21,930.00
	Charl Schwartzel	68-69-72-68-277	158,666.67	E0	Charles Howell III	72-70-72-69-283	21,930.00
	Byeong Hun An	71-70-69-67-277	158,666.67	52	Danny Lee	66-75-68-75-284	19,822.00
	Roberto Castro	70-70-71-66-277	158,666.67		Jamie Lovemark	69-72-70-73-284	19,822.00 19.822.00
	John Senden	69-70-68-70-277	158,666.67		Jim Furyk	69-70-72-73-284	
	Webb Simpson	69-70-66-72-277	158,666.66		K.J. Choi	68-69-69-78-284	19,822.00
	Emiliano Grillo	67-66-70-74-277	158,666.66	E 7	Rafa Cabrera Bello	69-73-71-71-284	19,822.00
20	Adam Hadwin	70-66-67-74-277	158,666.66	57	Alex Cejka	70-72-68-75-285	18,955.00
20	Smylie Kaufman	71-67-71-69-278	88,642.86		Harold Varner III	68-67-71-79-285	18,955.00
	Kyle Reifers	71-67-71-69-278	88,642.86		Spencer Levin	73-69-70-73-285	18,955.00
	Brendan Steele	65-67-75-71-278	88,642.86	61	Jordan Spieth Jason Bohn	70-68-74-73-285	18,955.00
	Matt Jones	71-68-68-71-278	88,642.86	01		67-71-71-77-286	18,360.00
	Phil Mickelson	68-69-69-72-278	88,642.86		Anirban Lahiri	70-72-69-75-286	18,360.00
	Robert Streb	68-73-64-73-278	88,642.85	C 4	Rod Pampling	72-70-73-71-286	18,360.00
07	Soren Kjeldsen	71-69-64-74-278	88,642.85	64	Russell Knox	73-69-70-75-287	18,020.00
27	David Lingmerth	68-73-68-70-279	59,075.00	65	Camilo Villegas	69-72-72-75-288	17,765.00
	David Hearn	66-73-72-68-279	59,075.00	67	Bubba Watson	72-70-74-72-288	17,765.00
	John Huh	69-69-67-74-279	59,075.00	67	Daniel Berger	69-73-76-71-289	17,510.00
	Jason Day	66-71-68-74-279	59,075.00	68	Luke Donald	67-73-78-72-290	17,340.00
	Scott Brown	69-67-69-74-279	59,075.00	69	Ken Duke	72-70-72-77-291	16,915.00
33	Zac Blair	69-67-68-75-279	59,075.00		Scott Piercy	70-71-75-75-291	16,915.00
33	Jason Dufner	68-70-70-72-280	45,900.00		Freddie Jacobson	72-68-77-74-291	16,915.00
	Geoff Ogilvy	68-69-70-73-280	45,900.00	72	Brian Stuard	69-72-77-73-291	16,915.00
	Lucas Glover	70-67-73-70-280	45,900.00	73 74	George Coetzee	71-69-77-75-292	16,490.00
	Brian Harman	68-70-69-73-280	45,900.00	74	Kevin Na	71-71-74-77-293	16,235.00
	Russell Henley	68-70-69-73-280	45,900.00		Si Woo Kim	71-69-80-73-293	16,235.00

Did Not Qualify

Thomas Aiken 72-71, Brendon de Jonge 73-70, Bill Haas 70-73, Jim Herman 72-71, Nathan Holman 71-72, Chris Kirk 73-70, Peter Malnati 72-71, Scott Pinckney 68-75, Patrick Rodgers 68-75, Shawn Stefani 70-73, Cameron Tringale 71-72, Johnson Wagner 71-72, Aaron Baddeley 71-73, Ricky Barnes 71-73, Enrie Els 76-68, Rickie Fowler 75-69, Jason Kokrak 72-72, Thorbjorn Oleson 72-72, Vaughn Taylor 71-73, Morgan Hoffmann 69-76, Wes Homan 73-72, Scott Langley 71-74, Troy Merritt 75-70, Chez Reavie 72-73, Kevin Kisner 72-74, Sean O'Hair 77-69, Ethan Tracy 71-75, Stuart Appleby 70-77, Paul Casey 70-77, Hideki Matsuyama 74-73, Francesco Molinari 71-76, Carlos Ortiz 74-73, Brendon Todd 72-75, John Hahn 73-75, Mark Hubbard 73-75, Dong-hwan Lee 75-75, Fabian Gomez 73-78, Hunter Mahan 80-72, Carl Pettersson 76-76, Andrew Loupe 76-77, Jhonattan Vegas 76-77, Justin Thomas 77-77, Steven Bowditch 77-78, Angel Cabrera 75-WD, Davis Love III 76-WD.



Round 1

Defending champion Hideki Matsuyama had four straight birdies on the back nine and shot a bogey-free, 8-under-par 64 to share the lead with Bo Van Pelt, who had a career-best 10 birdies.

Matsuyama became only the second Memorial winner to hold at least a share of the lead the following year; Jack Nicklaus was the first, in 1978.

The field took advantage of calm, humid weather and a soft course to record the lowest average (71.3) for a first or second round in eight years. A record 67 players broke par.

"When you get weather like this, it's kind of like, 'Hey, see what you can come do.' It's right there," Van Pelt said.

Round 2

More of the same weather bred more red numbers as 65 players broke par one day after a record 67 did. The two-day scoring average of 71.28 was a Tournament record, as was the cut, at 1-under 143, for the second year in a row.

David Lingmerth (65) led the way at 12-under 132, one stroke better than Jason Dufner (67), who had back-to-back eagles at Nos.15 and 16 (an ace from 208 yards with a 6-iron). Dufner also had two eagles in the first round. The PGA Tour record for a tournament is five eagles.

"You couldn't ask for better scoring conditions," Lingmerth said.

Round 3

Justin Rose, the 2010 champion, shot 66 – three strokes better than anyone else who started the day within six shots of the lead – and took a three-stroke lead at 15-under 201.

In perfect weather again – Tournament host Jack Nicklaus called it "bluebird" weather – nearly half the field (35 of 71) broke par as the scoring average (71.48) bettered par for the third day in a row.

Five-time champion Tiger Woods was an exception. He shot 85, his highest score in a PGA Tour event.

"There's a chance to make a lot of birdies out there, but if you're not on your game, there's a chance to make quite a few bogeys. It doesn't take much for this course to get very difficult," Rose said.

"I think we've had it where we can control the ball and look at the flag for the most part the first three days."

Round 4/Playoff

While Rose opened the door with four bogeys in his first eight holes, and other pursuers surged and fell back – Matsuyama and Francesco Molinari after hitting their tee shots into the pond guarding No.16 – Lingmerth (69) birdied three of his last eight holes to shoot 69 and tie Rose for the lead at 15-under 273. Then he beat him in a playoff.

Rose (72) needed to save par on the final hole of regulation just to force extra holes after beaning a spectator with his approach shot. He executed a 56-yard pitch from deep rough and made a 3-foot par putt to finish with a share of the lead.

"I thought I did a very good job of fighting as hard as I could and getting myself into the playoff," Rose said, and when he made a 19-foot par putt on the first playoff hole, No.18, "I thought, 'Wow, I'm going to steal this one." he said. "But it wasn't to be."

From 10 feet, Lingmerth matched Rose's par to send them back to the 18th tee.

"I knew how big that putt was," Lingmerth said. "I've been in a few playoffs. You win some, you lose some. But I didn't feel that it was my turn to lose this time."

Lingmerth saved par again at 18, from 3 feet, to send the pair to a third extra hole, No.10, where he ended matters. He two-putted for par after Rose missed the fairway, missed the green and missed an 18-footer to save his par.

Lingmerth, 27, became the sixth player to make the Memorial his first PGA Tour win, as Rose had in 2010.

"This is my third year on the PGA Tour, and it's one thing to be a PGA Tour player, and it's a whole 'nother thing, I think, to be a winner out here," Lingmerth said. "Just to be on that list of PGA Tour winners is a special feeling and something that no one can take away from me. So I'm pretty happy about that.

"And this Tournament, with Mr. Nicklaus as host, I can't think of many other tournaments that would be put above this one. So I'm pretty thrilled."

Ironically, Lingmerth passed up a European Tour event in his native Sweden to play in the Memorial.

"I've actually chosen this Tournament over the Swedish event the last three years . . . because it's such a great event and everybody loves it and I love it, too," Lingmerth said. "It is a little heartbreaking not to get to play in Sweden, but sometimes you have to make those decisions. And this year, I'm definitely happy I made this one."

Stats Leaders

Driving distance: Dustin Johnson (326.1) **Driving accuracy:** Francesco Molinari, Kevin

Streelman (51/56)

Greens in regulation: Francesco Molinari (56/72)

Scrambling: Jordan Spieth (19/25) Putts per round: Patrick Reed (25.5)

 Dates: June 4-7
 Purse: \$6,200,000
 Par: 36-36—72

 FedExCup Points To Winner: 500
 Yardage: 7.392

Leaders

First round – Hideki Matsuyama, Bo Van Pelt 64; Jason Dufner, Russell Knox 66. Second round – David Lingmerth 132; Dufner 133; Ryan Moore, Andy Sullivan 134. Third round – Justin Rose 201; Lingmerth, Francesco Molinari 204; Jim Furyk 205.

Cut - 71 players from a starting field of 120 at 1-under-par 143 or better.

Weather – Mostly cloudy, humid and calm all four days with high temperatures in the high 70s and low 80s. Winds on Sunday afternoon increased to 12-15 mph with gusts to 23 mph.

1	David Lingmerth	67-65-72-69-273	\$1,116,000.00	36	Chris Kirk	69-71-76-69-285	29,837.50
	(won playoff with par on thi	ird extra hole)			John Huh	72-66-73-74-285	29,837.50
2	Justin Rose	68-67-66-72-273	669,600.00		Carl Pettersson	72-67-72-74-285	29,837.50
3	Jordan Spieth	68-70-72-65-275	359,600.00		Erik Compton	68-69-71-77-285	29,837.50
	Francesco Molinari	68-67-69-71-275	359,600.00	40	Steve Stricker	69-73-76-68-286	21,727.56
5	Marc Leishman	69-67-71-69-276	226,300.00		Bo Van Pelt	64-72-78-72-286	21,727.56
	Hideki Matsuyama	64-71-71-70-276	226,300.00		Patrick Rodgers	69-66-78-73-286	21,727.56
	Jim Furyk	69-66-70-71-276	226,300.00		Matt Jones	71-68-74-73-286	21,727.56
8	Tony Finau	71-66-73-67-277	179,800.00		Shawn Stefani	70-72-71-73-286	21,727.56
	Kevin Kisner	67-71-69-70-277	179,800.00		Camilo Villegas	73-68-72-73-286	21,727,55
	Keegan Bradley	68-74-65-70-277	179,800.00		William McGirt	70-70-70-76-286	21,727.55
11	Billy Horschel	70-68-71-69-278	148,800.00		Jonathan Byrd	68-71-71-76-286	21,727.55
	Vijay Singh	71-67-71-69-278	148,800.00		Jim Herman	70-72-68-76-286	21,727.55
13	George McNeill	72-71-67-69-279	116,250.00	49	Sang-moon Bae	74-66-78-69-287	15,665.34
	Kevin Na	71-71-66-71-279	116,250.00		Kevin Chappell	71-72-71-73-287	15,665.33
	Dustin Johnson	72-71-65-71-279	116,250.00		Chesson Hadley	74-66-73-74-287	15,665.33
	Andy Sullivan	70-64-72-73-279	116,250.00	52	Jason Bohn	75-67-74-72-288	14,458.40
17	Brendon Todd	67-68-71-74-280	99,200.00		James Hahn	71-70-73-74-288	14,458.40
18	Russell Knox	66-74-73-68-281	78,120.00		Troy Merritt	70-69-72-77-288	14,458.40
	Bill Haas	70-71-71-69-281	78,120.00		Brooks Koepka	71-70-69-78-288	14,458.40
	Robert Streb	73-67-71-70-281	78,120.00		Steven Bowditch	69-71-68-80-288	14,458.40
	Harris English	67-71-72-71-281	78,120.00	57	Andrew Svoboda	70-70-77-72-289	13,826.00
	Ryan Moore	67-67-75-72-281	78,120.00		John Senden	71-71-74-73-289	13,826.00
	Kevin Streelman	71-70-65-75-281	78,120.00		Pat Perez	68-70-75-76-289	13,826.00
24	Rory Sabbatini	72-67-71-72-282	57,040.00		Adam Hadwin	72-68-71-78-289	13,826.00
	Jason Dufner	66-67-74-75-282	57,040.00	61	Brian Stuard	68-75-74-73-290	13,454.00
26	Graham DeLaet	69-69-72-73-283	45,880.00		Zac Blair	75-68-70-77-290	13,454.00
	Jeff Overton	71-71-67-74-283	45,880.00	63	Hudson Swafford	71-70-79-71-291	13,206.00
	Matt Kuchar	70-69-70-74-283	45,880.00		Brendan Steele	71-67-73-80-291	13,206.00
	Patrick Reed	72-68-68-75-283	45,880.00	65	Nick Watney	71-72-77-73-293	12,896.00
	Thomas Aiken	69-68-70-76-283	45,880.00		Ken Duke	67-75-77-74-293	12,896.00
31	Stewart Cink	72-71-71-70-284	36,766.00		Phil Mickelson	72-68-78-75-293	12,896.00
	Retief Goosen	70-71-71-72-284	36,766.00	68	Lucas Glover	68-72-82-72-294	12,524.00
	Greg Chalmers	69-73-70-72-284	36,766.00		Scott Langley	70-72-77-75-294	12,524.00
	Charles Howell III	75-66-70-73-284	36,766.00		Andrew Putnam	72-66-74-82-294	12,524.00
	Chris Stroud	70-68-72-74-284	36,766.00	71	Tiger Woods	73-70-85-74-302	12,276.00

Did Not Qualify

Scott Brown 71-73, K.J. Choi 71-73, Jason Day 72-72, Brendon de Jonge 72-72, Rickie Fowler 72-72, Carlos Ortiz 74-70, Kenny Perry 71-73, Daniel Summerhays 74-70, Steve Wheatcroft 71-73, Andres Gonzales 73-72, David Hearn 70-75, Colt Knost 70-75, Danny Lee 75-70, Justin Leonard 73-72, Scott Piercy 72-73, Kyle Reifers 67-78, Justin Thomas 69-76, Gary Woodland 76-69, Matt Every 74-72, Martin Laird 72-74, Ben Martin 75-71, Charl Schwartzel 74-72, Scott Stallings 70-76, Richard Sterne 74-72, Daniel Berger 71-76, Ben Curtis 72-75, Gonzalo Fernandez-Castano 69-78, Tommy Fleetwood 76-71, Nick Taylor 74-73, Ryo Ishikawa 75-73, Jason Kokrak 70-78, Seung-yul Noh 70-78, D.A. Points 73-75, Michael Putnam 75-73, Ernie Els 77-72, Sean O'Hair 71-78, John Peterson 78-71, Cameron Smith 74-75, George Coetzee 76-74, Timothy Crouch 76-74, Jason Gore 76-74, Will MacKenzie 73-77, Cameron Tringale 78-72, Russell Henley 76-76, Morgan Hoffmann 78-75, A-Gunn Yang 72-82, Sam Saunders 76-80, A-Bradley Neil 75-83, Alex Cjeka 73-78-DQ.



Round 1

Four days after winning the European Tour's BMW PGA Championship near London, Rory McIlroy took a three-stroke lead with a 9-under-par 63, the lowest first-round score in a Memorial.

McIlroy one-putted 14 holes, tied his career-low with 22 putts and, despite a double bogey at No.14, still had a chance to equal John Huston's course record of 61 with two holes to play (he parred both).

"I was expecting this to happen," said McIlroy, 20 under par in his previous 51 holes of competition. "I've been playing well. I've been posting good numbers. I knew my game was close."

More than a third of the field broke par on a day when Muirfield Village yielded the lowest scoring average by a full field (72.158) in seven years. Meanwhile, an absence of wind helped make the four par-5 holes reachable in two shots for big hitters such as McIlroy, who played them in 5 under par.

Round 2

After McIlroy double-bogeyed Nos.13, 14 and 15 on his way to a 78 in the morning, Paul Casey went the opposite direction with a second consecutive 66 for 12-under 132 and a three-stroke lead over Bubba Watson (69).

"I woke up checking the scores to see what Rory was going to be . . . see how many under (par) I was going to have to try to shoot to chase him," said Casey, who teed off 3 1/2 hours after McIlroy. "That obviously didn't happen."

If not for a bogey on his last hole, No.9, Casey would have tied the 36-hole Tournament record set by Scott Hoch in 1987 and tied by Rickie Fowler in 2010.

A record 63 players broke par in perfect scoring conditions. The cut at 144 also set a record on a day the field averaged under par (71.42) for the first time in four years.

Round 3

Two left-handers were atop the leaderboard after the third round of an event no left-hander has won.

Watson, the Masters champion, shot 69 for 12-under 204 and a one-stroke lead over Scott Langley (67),

who was bogey-free for the second consecutive round. It was the third consecutive round in the 60s for Watson, who had produced only five in his previous 28 rounds in the Memorial and said he is uncomfortable on the course's closing holes.

"Shooting in the 60s is a great round around here," he said. "I'm pretty excited about it. Would like the same score tomorrow and let the boys beat me if they want to beat me."

Round 4/Playoff

While Watson and others succumbed to their mistakes, Hideki Matsuyama survived the carnage of the back nine by making a 5 1/2-foot putt for birdie at No.18 to force a playoff with Kevin Na, whom he then beat on the first hole of sudden death.

Matsuyama, 22, became the Memorial's youngest champion and first Japanese winner.

"The wind blew the hardest today it has all week," Matsuyama said through an interpreter. "The greens hardened up and were very firm. You add that to the pressure of winning a golf tournament, that's probably why you saw the last six, seven holes play as hard as they did."

Seven strokes off the lead to start, Na closed with a 64 and sat in the clubhouse for two hours at 13-under 275 as Matsuyama (69), Watson (72) and Adam Scott (71) dueled down the stretch.

Forced to negotiate a challenging breeze that baked the greens, Scott fell to 10-under with bogeys at Nos.14, 15 and 16. Watson tumbled to 12-under with a bogey at No.14 and double bogey at 15. Matsuyama double-bogeyed No.16 and bogeyed 17 to also sink to 12-under and hand Na a one-stroke lead.

Matsuyama then missed the fairway at No.18 but recovered to play his approach close enough for birdie to tie Na and force the Memorial's first playoff since 1992. They finished one stroke better than Watson, who said his pulled drive into a backyard right of 15th hole cost him the trophy.

"If I hit the 4-wood off the tee instead of the driver, we make (par) and we win by one," he said. "But I made a double, so we lost by one."

The brief playoff was as messy as the close of regulation had been. Na drove into the creek on the first extra hole, No.18, took a one-stroke penalty and was facing a 10-foot putt for bogey when Matsuyama made a 10-foot putt for par and the victory.

"I was hoping I could get (another) hole in," Na said, "but he hit an unbelievable putt."

Stats Leaders

Driving distance: Dustin Johnson (324.1) **Fairways hit:** Billy Hurley III (50/56)

Greens in regulation: Billy Horschel, Michael Putnam

(54/72)

Scrambling: Jim Furyk (22/27)

Putts per round: Richard H. Lee (25.25)

 Dates: May 29-June 1
 Purse: \$6,200,000
 Par: 36-36—72

 FedExCup Points To Winner: 500
 Yardage: 7,392

Leaders

First round – Rory McIlroy 63; Paul Casey, Chris Kirk, Bubba Watson 66.

Second round – Casey 132; Watson 135; Kirk 136; Martin Flores, Hideki Matsuyama 137.

Third round – Watson 204; Scott Langley 205; Matsuyama 206; Adam Scott 207.

Cut - 76 players from a starting field of 120 at par 144 or better.

Weather – Mostly sunny all four days with high temperatures around 80 Thursday through Saturday and reaching the mid-80s Sunday. Winds 6-15 mph each day with an occasional gust to 17 mph Sunday afternoon.

1.	Hideki Matsuyama (won playoff with par on	70-67-69-69-275	\$1,116,000.00		Aaron Baddeley Cameron Tringale	69-74-70-72-285 73-70-70-72-285	25,420.00 25,420.00
2.	Kevin Na	72-69-70-64-275	669.600.00		Marc Leishman	71-68-73-73-285	25,420.00
3.	Bubba Watson	66-69-69-72-276	421.600.00		Keegan Bradley	67-75-70-73-285	25,420.00
4.	Chris Kirk	66-70-74-68-278	272,800.00		Camilo Villegas	71-68-72-74-285	25,420.00
٦.	Adam Scott	69-70-68-71-278	272,800.00		Jason Day	72-69-70-74-285	25,420.00
6.	Steve Stricker	71-70-70-68-279	215.450.00	46.	Kevin Kisner	69-72-76-69-286	18,062.67
0.	Ben Curtis	69-71-69-70-279	215,450.00	₹0.	Dustin Johnson	73-68-72-73-286	18.062.67
8.	Thorbjorn Olesen	71-67-74-68-280	167.400.00		Justin Hicks	73-67-71-75-286	18.062.66
0.	Bill Haas	73-67-72-68-280	167,400.00	49.	Stewart Cink	71-73-72-71-287	15,148.67
	Luke Guthrie	75-69-66-70-280	167,400.00	ч.	Phil Mickelson	72-70-72-73-287	15.148.67
	Brendon Todd	71-68-69-72-280	167,400.00		David Lingmerth	72-72-70-73-287	15.148.67
	Charl Schwartzel	72-69-67-72-280	167.400.00		Luke Donald	71-69-73-74-287	15.148.67
13.	Scott Brown	70-69-71-71-281	124.000.00		Freddie Jacobson	71-71-71-74-287	15.148.66
	Paul Casey	66-66-76-73-281	124,000.00		Ben Martin	72-72-65-78-287	15,148.66
15.	Jason Allred	74-68-74-66-282	102.300.00	55.	Michael Putnam	71-73-73-71-288	14,198.00
	Matt Kuchar	74-69-69-70-282	102,300.00	•••	Nick Watney	69-71-74-74-288	14,198.00
	Rory McIlroy	63-78-69-72-282	102,300.00	57.	Richard H. Lee	76-68-76-69-289	13,764.00
	Billy Horschel	71-69-68-74-282	102,300.00		Gary Woodland	71-68-75-75-289	13,764.00
19.	Charley Hoffman	69-72-73-69-283	65,237.78		Charles Howell III	69-75-71-74-289	13,764.00
	Jim Furyk	73-68-72-70-283	65,237.78		Ryo Ishikawa	72-71-71-75-289	13,764.00
	Martin Flores	69-68-75-71-283	65,237.78		Justin Leonard	68-75-68-78-289	13,764.00
	Jason Dufner	71-69-71-72-283	65,237.78	62.	John Huh	73-70-75-72-290	13,268.00
	Ernie Els	70-72-69-72-283	65,237.78		Carl Pettersson	72-72-73-73-290	13,268.00
	Ryan Moore	68-70-72-73-283	65,237.78		Kiradech Aphibarnrat	73-71-70-76-290	13,268.00
	Bo Van Pelt	72-72-66-73-283	65,237.78	65.	Scott Stallings	72-71-77-71-291	12,834.00
	Andrew Svoboda	72-69-68-74-283	65,237.77		Carlos Ortiz	75-68-76-72-291	12,834.00
	Jordan Spieth	69-72-67-75-283	65,237.77		Josh Teater	71-72-76-72-291	12,834.00
28.	K.J. Choi	73-71-72-68-284	38,646.67		Hyung-Sung Kim	70-72-76-73-291	12,834.00
	David Hearn	71-73-69-71-284	38,646.67	69.		70-73-76-73-292	12,400.00
	Robert Garrigus	72-70-70-72-284	38,646.67		Pat Perez	71-70-77-74-292	12,400.00
	Daniel Summerhays	74-70-68-72-284	38,646.67		Chris Stroud	74-68-74-76-292	12,400.00
	Hunter Mahan	68-70-73-73-284	38,646.67	72.	Greg Chalmers	71-72-75-75-293	12,090.00
	Brendon de Jonge	73-69-69-73-284	38,646.67		Mark Wilson	69-74-74-76-293	12,090.00
	Kevin Stadler	72-71-68-73-284	38,646.66	74.	Kyle Stanley	74-68-80-76-298	11,904.00
	Robert Streb	72-67-69-76-284	38,646.66	75.	J.B. Holmes	67-75-81-76-299	11,718.00
	Scott Langley	72-66-67-79-284	38,646.66		Gonzalo Fdez-Castano	73-70-79-77-299	11,718.00
37.	Billy Hurley III	73-70-74-68-285	25,420.00				
	Michael Thompson	67-76-72-70-285	25,420.00				
	Justin Thomas	73-68-72-72-285	25,420.00				

Did Not Qualify

Bryce Molder 74-71, Kevin Chappell 73-72, Nicholas Thompson 70-75, Brendan Steele 74-71, Rickie Fowler 75-70, Tim Clark 73-72, Mike Weir 73-72, Michael Kim 73-72, Steven Bowditch 75-70, Y.E. Yang 78-67, Justin Rose 73-72, Russell Henley 71-74, D.A. Points 74-71, Thomas Aiken 70-75, Robert Allenby 73-73, Woody Austin 75-71, Russell Knox 73-73, Matt Every 74-72, Brice Garnett 72-75, Seung-yul Noh 73-74, Rory Sabbatini 74-73, Kevin Streelman 74-73, Nicolas Colsaerts 76-71, Will MacKenzie 72-75, Roberto Castro 76-71, Brian Stuard 74-73, Erik Compton 76-72, Brian Harman 74-74, Sean O'Hair 75-74, Trevor Immelman 74-75, Morgan Hoffmann 78-71, Justin Lower 74-75, Jason Bohn 73-76, George McNeill 73-76, Chesson Hadley 74-75, Vijay Singh 73-77, Ken Duke 75-75, Brian Davis 72-79, Branden Grace 77-74, Martin Laird 78-74, Matt Jones 72-80, William McGirt 77-77, Derek Ernst 81-74, Stuart Appleby 77-WD.



Round 1

Charl Schwartzel took advantage of benign conditions in the morning to record 10 birdies, one shy of Adam Scott's record for the Memorial, and shot a 7-under-par 65 for a one-stroke lead over Scott Piercy.

Schwartzel changed his putting grip at the start of the week, but after he needed nine putts on his first four holes, he reverted to his old grip, moved the ball slightly forward in his stance and putted only 19 times on his final 14 holes. He missed one fairway and two greens.

The new grip "didn't feel very comfortable. It felt really shaky," he said. The change, he added, "felt comfortable, and as you know, putting is all about comfort at the end of the day."

Tianlang Guan, a 14-year-old amateur from China, became the youngest to play in the Memorial and shot 72.

Round 2

Bill Haas shot 67 for 9-under 135 and a one-stroke lead on a stormy, wind-whipped day in which play was suspended three times and finished Saturday morning. It was the eighth time in nine years the Memorial had at least one weather interruption.

"Those greens are lightning fast, I think that's the biggest deal," Haas said. "With that kind of wind and that fast of greens, it's very difficult to make putts, and I've just been fortunate to see a few go in."

Haas had a three-stroke lead over four golfers when play was called for the day at 7:07 p.m. Schwartzel (71) birdied two holes to get within one of the lead after returning Saturday morning to finish his round.

The delays were "such an unfortunate thing because this Tournament is worthy of better weather than this," Masters champion Adam Scott said. "But what are you going to do? It's just the way it is. It's still a great event, and that's why we always come back."

Round 3

Matt Kuchar managed winds gusting to 30 mph and shot 70 for 8-under 208 and a two-stroke lead.

Kevin Chappell (68) equaled the day's best score, and one of only six in the 60s, to tie Kyle Stanley (73)

for second place. Chappell had only one bogey and 24 putts.

"If you're not on good form, these conditions are going to beat you up," Kuchar said. "Fortunately, I feel like I've been in pretty good control of what I've been doing and able to survive."

Defending champion Tiger Woods matched the second-highest score of his professional career with a 79, including a 44 on the front nine, his highest nine-hole score as a professional.

"I'm sure I'm not the only one who struggled out there," he said. "The conditions were tough, and when I missed. it cost me."

Round 4

A week after losing a 54-hole lead at the Colonial, Kuchar led from start to finish, shooting 68 for 12-under 276 to win by the same two-stroke margin with which he began the round.

"To see the champions that have won here, and now to put my name on that list of champions, and to put my name anywhere in association with Mr. Nicklaus, it is such a great honor," Kuchar said.

Stanley (71) birdied four of the last five holes on the front nine to draw within one stroke of Kuchar but faded on the back.

Chappell (68) took up the chase with birdies at Nos. 13, 15 and 17 to get within two shots of Kuchar after Kuchar bogeyed No. 16.

But Kuchar, 34, made what he called a "nervewracking" 5-foot putt for par at No. 17 to keep the margin at two, then birdied No. 18 from 21 feet after Chappell stuck his approach shot 2 1/2 feet from the pin.

'There at the end, it got scary. He made a great run," Kuchar said.

Chappell thought he was fortunate to get as close as he did.

"He's not going to give you much," he said of Kuchar. "You've got to go get it."

Chappell echoed an opinion of Kuchar that he said he heard CBS commentator Nick Faldo share on television the previous week, when Kuchar tied for second at Colonial.

"He's not a 10 in every category of his game," Chappell said, "but he's better than a seven in all aspects of the game. And he doesn't make very many mistakes."

Kuchar finished the Tournament ranked first in greens in regulation, first in sand saves and second in putting.

Stats Leaders

Driving distance: Keegan Bradley (303.8) **Fairways hit:** Ryan Moore (54/56)

Greens in regulation: Matt Kuchar (54/72) Scrambling: Gary Woodland (21/29) Putts per round: Justin Leonard (26.25)

 Dates: May 30-June 2
 Purse: \$6,200,000
 Par: 36-36—72

 FedExCup Points To Winner: 500
 Yardage: 7,352

Leaders

First round – Charl Schwartzel 65; Scott Piercy 66; Russell Henley, Kyle Stanley, Josh Teater, Charlie Wi 67.

Second round – Bill Haas 135; Schwartzel 136; Stanley 137; Matt Kuchar, Bubba Watson 138. Third round – Kuchar 208; Stanley, Kevin Chappell 210; Haas, Matt Jones, Justin Rose 211.


Cut - 73 players from a starting field of 120 at 3-over-par 147 or better.

Weather – Thursday: Mostly sunny with temperatures reaching the high 80s and 8-15 mph winds gusting to 23 mph in late afternoon. Friday: Partly cloudy with temperatures reaching the mid-80s, light rain throughout the day and 15-30 winds gusting to 40 mph. Threats of dangerous weather suspended play from 2:36-2:58 p.m. (22 minutes) and 4:49-6:16 p.m. (1 hour, 27 minutes). Heavy rain suspended play for the day at 7:07 p.m. with 42 players on the course. Saturday: Partly cloudy with temperatures reaching the low 80s and 15-25 mph winds gusting to 30 mph. Sunday: Mostly cloudy with temperatures in the mid-70s. Winds 10-15 mph gusting to 20 mph in the morning but receding later.

1.	Matt Kuchar	68-70-70-68-276	\$1,116,000.00		Trevor Immelman	70-72-74-74-290	28,520.00
2.	Kevin Chappell	71-71-68-68-278	669,600.00		Rickie Fowler	72-71-76-71-290	28,520.00
3.	Kyle Stanley	67-70-73-71-281	421,600.00	41.	George McNeill	74-71-71-75-291	20,556.45
4.	Scott Stallings	70-70-75-67-282	272,800.00		Ben Curtis	73-70-73-75-291	20,556.45
	Bill Haas	68-67-76-71-282	272,800.00		Henrik Stenson	71-73-75-72-291	20,556.45
6.	Russell Henley	67-77-70-69-283	215,450.00		Richard H. Lee	73-71-72-75-291	20,556.45
	Matt Jones	69-72-70-72-283	215,450.00		Camilo Villegas	72-71-76-72-291	20,556.44
8.	Michael Thompson	69-76-70-69-284	167,400.00		Jason Day	72-75-72-72-291	20,556.44
	Brian Davis	75-70-69-70-284	167,400.00		Billy Horschel	70-75-76-70-291	20,556.44
	Charl Schwartzel	65-71-76-72-284	167,400.00		Brandt Jobe	70-75-78-68-291	20,556.44
	Pat Perez	72-69-72-71-284	167,400.00		Mark Leishman	74-72-77-68-291	20,556.44
	Justin Rose	70-70-71-73-284	167,400.00	50.	Luke Guthrie	72-74-72-74-292	15,252.00
13.	James Driscoll	70-75-73-67-285	119,866.67		Fred Couples	70-75-70-77-292	15,252.00
	Ryan Moore	70-72-73-70-285	119,866.67		Keegan Bradley	71-74-75-72-292	15,252.00
	Adam Scott	73-70-69-73-285	119,866.66	53.	Martin Laird	71-75-71-76-293	14,353.00
16.	Hunter Mahan	73-68-75-70-286	93,000.00		Chris Stroud	69-77-69-78-293	14,353.00
	Ken Duke	75-69-72-70-286	93,000.00		Robert Allenby	74-73-72-74-293	14,353.00
	Cameron Tringale	71-71-74-70-286	93,000.00		Mike Weir	75-72-75-71-293	14,353.00
	Gary Woodland	70-73-70-73-286	93,000.00	57.	David Lingmerth	75-70-72-77-294	13,702.00
	Scott Piercy	66-75-71-74-286	93,000.00		John Senden	71-72-76-75-294	13,702.00
21.	Robert Castro	71-70-75-71-287	58,202.50		Derek Ernst	70-73-78-73-294	13,702.00
	K.J. Choi	72-74-70-71-287	58,202.50		Josh Teater	67-79-75-73-294	13,702.00
	Luke Donald	73-73-71-70-287	58,202.50		Ryo Ishikawa	74-73-74-73-294	13,702.00
	Graham DeLaet	70-72-74-71-287	58,202.50		Rory McIlroy	78-69-75-72-294	13,702.00
	David Hearn	71-71-74-71-287	58,202.50	63.	Charley Hoffman	73-69-72-81-295	13,206.00
	Charles Howell III	72-70-73-72-287	58,202.50		Jordan Spieth	72-73-82-68-295	13,206.00
	Bo Van Pelt	73-69-72-73-287	58,202.50	65.	George Coetzee	70-75-72-79-296	12,896.00
	Jim Furyk	75-70-69-73-287	58,202.50		Charlie Wi	67-74-77-78-296	12,896.00
29.	Stewart Cink	70-72-76-70-288	40,300.00		Tiger Woods	71-74-79-72-296	12,896.00
	Carl Pettersson	71-71-73-73-288	40,300.00	68.	Gonzalo Fdez-Castano	72-74-77-74-297	12,648.00
	Davis Love III	73-69-72-74-288	40,300.00	69.	Tom Gillis	73-70-75-81-299	12,462.00
	Bubba Watson	71-67-75-75-288	40,300.00		Fabian Gomez	76-68-77-78-299	12,462.00
	J.J. Henry	72-72-68-76-288	40,300.00	71.	Zach Johnson	73-72-81-75-301	12,276.00
34.	Robert Karlsson	69-71-76-73-289	33,480.00	72.	Justin Hicks	73-73-81-76-303	12,152.00
	Justin Leonard	70-76-73-70-289	33,480.00	73.	Jimmy Walker	72-75-77-80-304	12,028.00
	Bud Cauley	71-73-76-69-289	33,480.00				
37.	Ernie Els	73-70-74-73-290	28,520.00				
	William McGirt	73-73-71-73-290	28,520.00				

Did Not Qualify

John Huh 72-76, Chris Kirk 74-74, Vijay Singh 74-74, Scott Brown 75-73, Brian Stuard 72-77, Kevin Stadler 79-70, Dustin Johnson 73-76, Greg Chalmers 78-71, Mark Wilson 74-75, Ricky Barnes 74-75, Brendon de Jonge 75-75, Kenny Perry 76-74, Ted Potter Jr. 74-76, Erik Compton 74-76, Lucas Glover 78-72, Daniel Summerhays 74-76, Tommy Gainey 71-80, Bryce Molder 72-79, Kevin Streelman 71-80, Webb Simpson 75-76, D.A. Points 76-75, Casey Wittenberg 76-75, Ben Kohles 76-75, A-Tianlang Guan 72-79, Brian Harman 74-77, Nicholas Thompson 78-73, Nicolas Colsaerts 80-72, Charlie Beljan 72-80, Brandt Snedeker 72-80, James Hahn 75-77, Jason Kokrak 76-77, Branden Grace 78-75, Geoff Ogilvy 77-76, Aaron Baddeley 74-79, Jonathan Byrd 77-76, Jeff Overton 76-78, Justin Bolli 75-79, Sang-moon Bae 77-78, Shane Lowry 78-78, A-Steven Fox 78-78, Matt Every 74-84, A-Peter Williamson 81-77, Nick Watney 82-77, Brendan Steele 79-81, Lee Westwood 76-WD, Johnson Wagner 79-WD, Seung-yul Noh 78-DQ.



Round 1

Dry, sunny weather leading into the Memorial made for a dry, fast track, and Scott Stallings' 6-under-par 66 was the best score among 10 in the 60s, fewest in an opening round of the Tournament in eight years.

Stallings' birdie from 2 feet at No.18, the most difficult hole on the course, gave him a one-stroke lead over Spencer Levin and Erik Compton.

With the fairways running hot, scoring on the par-5 holes was a key for the leaders. Stallings and Levin were 5 under on the holes, and Compton 3 under.

Stallings, who averaged nearly 312 yards on his measured drives, reached one of the par-5 greens and was around the other three in two shots. He chipped in for eagle on No. 7 and birdied the other three.

"We definitely keyed on the par-5s as far as being aggressive," he said. "Those are some big swing holes."

Round 2

Rory Sabbatini (69) weathered afternoon temperatures in the mid-50s and gusting, swirling winds to finish at 6-under 138 and take a one-stroke lead over a threesome that included four-time Memorial champion Tiger Woods (69).

Even though Muirfield Village absorbed more than an inch of rain in 24 hours, only seven players shot in the 60s, and the field average (73.922) was the highest in a round in four years. Sabbatini's 138 was the highest 36-hole score to lead the Memorial since Fred Couples' 143 in 1990.

"The wind was blowing out there, was swirling in those trees, and it was just a tough day," Woods said. "Granted, the greens were softer, but still, the wind was a little bit of a test. I figured anything under par was going to be a good score."

Round 3

Levin (69) had one of only three scores in the 60s on another windy day to take a one-stroke lead at 8-under 208. Sabbatini (71) was one behind him, Rickie Fowler (69) three and Woods (73) four.

Lévin played the first 10 holes 5 under par before giving back two strokes with bogeys on Nos.12 and 16, both par-3s over water.

The field's scoring average rose for the second straight day, to 74.324, the highest for a round in four years. Only Levin, Fowler and Vijay Singh (69) broke 70; and only 11 more besides them broke par.

"I don't know if I could have done much better," Levin said.

Round 4

Woods, who rallied from a four-stroke deficit to win the Memorial in 2009, performed an encore. He birdied four of his first seven holes and three of his last four, shot 67 for 9-under 279 and won by two shots.

His record fifth Memorial title also was his 73rd on the PGA Tour, tying Jack Nicklaus for second all-time behind Sam Snead's 82.

"If I would have won it somewhere else, it would have just been, 'I tied Jack,'" said Woods, 36. "But to do it here, and (for him to be) next to me right now, that means something to us as players."

Levin (75) led by three strokes after nine holes but lost four shots on the next four holes and could not recover. He did tie a Memorial record by finishing with 100 putts for the Tournament.

Sabbatini (72) led by one stroke with three holes to play, but Woods tied him by holing a spectacular, 50-foot flop shot from a dicey lie behind No.16 green with water staring him in the face.

"It's one of the hardest ones I've pulled off," Woods said.

"I don't think, under the circumstances, I've ever seen a better shot," Nicklaus said.

"Tiger has been struggling. He found himself in a position in a tournament and it was either fish or cut bait. He had one place to land the ball. He's playing a shot that, if he leaves it short, he's going to leave himself, again, a very difficult shot. If he hits it long, he's going to probably (go in the water and) lose the Tournament.

"He lands the ball exactly where it has to land. It doesn't make a difference whether it went in the hole or not. Going in the hole was a bonus."

Woods assumed the lead by himself when Sabbatini bogeyed No.16 out of a bunker, and he closed the door on him for good by dropping a 9-foot birdie putt at No.18

"Today was fun because I striped it," Woods said. "I had it all today. Whatever club I wanted to hit, I could hit."

Stats Leaders

Driving distance: J.B. Holmes (308.4) **Fairways hit:** K.J. Choi, Brian Davis (47/56)

Greens in regulation: Charl Schwartzel, Tiger Woods

(53/72)

Scrambling: Aaron Baddeley (22/31) Putts per round: Spencer Levin (25)

 Dates: May 31-June 3
 Purse: \$6,200,000
 Par: 36-36—72

 FedExCup Points To Winner: 500
 Yardage: 7,366

Leaders

First round - Scott Stallings 66; Erik Compton, Spencer Levin 67.

Second round - Rory Sabbatini 138; Levin, Stallings, Tiger Woods 139; Jim Furyk, Daniel Summerhays 140.

Third round - Levin 208; Sabbatini 209; Rickie Fowler 211; Woods 212.

Cut - 72 players from a starting field of 120 at 3-over-par 147 or better.

Weather – Thursday: Mostly sunny and pleasant with highs in the mid-70s. **Friday:** Overcast with periods of heavy rain and temperatures in the low 60s dropping into the 50s in late afternoon. Winds 15-20 mph gusting to 28 mph. Heavy rain suspended play from 9:44-11:32 a.m. (1 hour, 48 minutes). **Saturday:** Clear with morning temperatures in the 50s. Partly cloudy in the afternoon with a high of 70 degrees and 15-20 mph winds gusting to 30 mph. **Sunday:** Mostly sunny with temperatures reaching the high 70s and 15-20 mph winds gusting to 28 mph.

	Tiger Woods Andres Romero Rory Sabbatini Daniel Summerhays Spencer Levin Matt Every	70-69-73-67-279 69-73-72-67-281 69-69-71-72-281 69-71-74-69-283 67-72-69-75-283 69-75-71-69-284	\$1,116,000.00 545,600.00 545,600.00 272,800.00 272,800.00 215,450.00	38.	Jeff Overton Nick O'Hern Greg Chalmers Brendon de Jonge Troy Matteson Erik Compton	72-72-78-70-292 74-73-74-71-292 71-71-77-73-292 73-71-74-74-292 72-69-76-75-292 67-75-75-75-75-292	24,800.00 24,800.00 24,800.00 24,800.00 24,800.00 24,800.00
	Jonathan Byrd	71-70-72-71-284	215,450.00		Johnson Wagner	72-72-73-75-292	24,800.00
8.	Justin Rose	73-72-71-69-285	192,200.00	40	Ryan Moore	70-73-71-78-292	24,800.00
9.	Greg Owen	72-71-76-67-286	167,400.00	46.	Adam Scott	70-72-77-74-293	17,577.00
	Aaron Baddeley Ryo Ishikawa	69-72-73-72-286 72-70-71-73-286	167,400.00 167,400.00		Rod Pampling Lucas Glover	72-74-73-74-293 74-68-75-76-293	17,577.00 17,577.00
12.	Luke Donald	71-73-75-68-287	142.600.00		Henrik Stenson	74-68-71-80-293	17,577.00
13.	J.B. Holmes	72-75-74-67-288	119.866.67	50.	Fred Couples	74-73-76-71-294	15,438.00
10.	Bo Van Pelt	73-69-75-71-288	119,866.67	50.	Steve Stricker	73-70-75-76-294	15,438.00
	Jim Furyk	72-68-75-73-288	119,866.66	52.	Bud Cauley	70-76-77-72-295	14.539.00
16.	Davis Love III	74-72-71-72-289	99,200.00	02.	Charlie Wi	71-75-75-74-295	14,539.00
	Kevin Stadler	72-73-71-73-289	99,200.00		Seung-yul Noh	72-73-75-75-295	14,539.00
	Vijay Singh	72-73-69-75-289	99,200.00		Rickie Fowler	71-71-69-84-295	14,539.00
19.	Hunter Mahan	72-73-77-68-290	72,540.00	56.	Robert Allenby	73-74-77-72-296	14,074.00
	K.J. Choi	74-71-77-68-290	72,540.00		Jhonattan Vegas	74-73-75-74-296	14,074.00
	John Huh	71-74-76-69-290	72,540.00	58.	Geoff Ogilvy	71-74-79-73-297	13,702.00
	Charl Schwartzel	73-72-73-72-290	72,540.00		Marc Leishman	72-75-75-75-297	13,702.00
	Blake Adams	69-77-71-73-290	72,540.00		Ernie Els	70-75-74-78-297	13,702.00
0.5	Dustin Johnson	71-71-73-75-290	72,540.00		Chris DiMarco	73-72-73-79-297	13,702.00
25.	Branden Grace	74-72-75-70-291	40,776.93	62.	Harris English	71-75-80-72-298	13,206.00
	Chris Kirk	75-70-75-71-291	40,776.93		Jimmy Walker	72-73-78-75-298	13,206.00
	Ricky Barnes	72-72-76-71-291	40,776.93		Brendan Steele	72-75-74-77-298	13,206.00
	Brian Davis	73-72-74-72-291	40,776.93	00	Ryuji Imada	75-72-71-80-298	13,206.00
	Cameron Tringale	72-74-73-72-291	40,776.92	66.	Brandt Jobe	73-74-79-73-299	12,834.00
	Nicolas Colsaerts Pat Perez	72-74-73-72-291 74-73-72-72-291	40,776.92 40.776.92	68.	Mark Wilson Scott Piercy	70-76-78-75-299 70-75-80-75-300	12,834.00 12,648.00
	Stewart Cink	71-73-73-74-291	40,776.92	69.	Ben Crane	72-75-74-80-301	12,046.00
	David Mathis	71-73-73-74-291	40,776.92	70.	Camilo Villegas	73-74-82-74-303	12,324.00
	Trevor Immelman	71-70-75-75-291	40,776.92	10.	Robert Garrigus	71-76-79-77-303	12,338.00
	David Hearn	70-75-70-76-291	40,776.92		Nobell Odiligus	11-10-13-11-303	12,000.00
	Scott Stallings	66-73-75-77-291	40.776.92				

Did Not Qualify

George McNeill 72-76, Nick Watney 73-75, Bill Haas 73-75, Kevin Chappell 74-74, Will Claxton 74-75, Bubba Watson 75-74, Ben Curtis 70-79, Bryden Macpherson 79-70, James Driscoll 73-76, Kevin Streelman 73-76, Steve Marino 74-75, John Senden 77-72, Kyle Stanley 75-74, Angel Cabrera 75-74, Martin Flores 74-75, Stuart Appleby 77-73, Rory McIlroy 71-79, Keegan Bradley 76-74, Jason Day 74-76, Kelly Kraft 73-77, Charley Hoffman 75-76, Jonas Blixt 74-77, Carl Pettersson 76-75, Kevin Na 76-75, D.A. Points 76-75, Ken Duke 75-76, Chris Couch 75-77, Chris Stroud 74-78, Billy Mayfair 74-78, Kris Blanks 76-76, Michael Thompson 74-79, Jerry Kelly 75-78, Garth Mulroy 77-76, Webb Simpson 78-75, J.J. Killeen 76-77, Colt Knost 78-76, Louis Oosthuizen 75-80, Billy Hurley III 84-71, Tommy Gainey 79-77, Gary Woodland 77-79, Bo Hoag 80-77, Bryce Molder 75-83, Brian Harman 77-82, Mike Weir 83-81, Brandt Snedeker 69-74-WD, Sang-moon Bae 79-WD, Phil Mickelson 79-WD, Tom Gillis 81-WD, Boo Weekley 82-WD.



Round 1

Rory McIlroy, 22 and playing in his second Memorial, birdied three of his last four holes for a 6-under-par 66 and a share of the lead with Chris Riley, who was playing in the Memorial for the first time in nine years.

Despite fast greens and thick rough, 51 players broke par, the most in four years, on a soft course that absorbed nearly 15 inches of rain the previous two months. A deluge a week before the Tournament started prompted Jack Nicklaus to refer to the course as "Lake Muirfield."

Riley made 130 feet worth of putts, third-most in the field, on greens that, despite the ample amount of moisture in the ground, ran a brisk 12 1/2 to 13 feet on the Stimpmeter.

"This is probably the first time the greens are rolling more than 10 all year," said Ben Curtis (70). "Some putts don't have a chance. If they're flat, they're 13. Downhill, maybe 18 to 20."

Round 2

Steve Stricker (67) aced his next-to-last hole, No.8, shot 30 on his last nine holes and finished 36 holes with a three-stroke lead at 9-under 135.

In 11 previous Memorials, Stricker had not finished better than 13th nor lower than 7 under par.

"I've always felt like I've played my butt off to shoot 71 or 72," he said, "and that's kind of the way I was going down the road today, playing hard to shoot over par or right around par – until things turned."

The ace highlighted a 5-under-par run on the final five holes for Stricker, who benefited the first two rounds from the thick rough and fast conditions placing a premium on shotmaking.

"Some of the pin positions out there were very tricky," said McIlroy (72). "The greens are firming up a bit. If you miss these fairways, you don't really have a chance to get it close because the rough is so much thicker than it has been previous years. You've got to hit it really well to give yourself opportunities."

The cut came at 145, equaling the Tournament record, for the second straight year. More than 40 players broke par for the fifth time in the past six rounds

"I feel like there's a lot of birdies out there," said McIlroy, who had six. "But it's tough to keep it going the whole way around."

Round 3

Stricker built a six-stroke lead at the turn but lost half of it on the homeward nine and settled for a 69 and a three-stroke lead at 12-under 204.

After playing his last nine holes of the second round (the front nine) in 30, Stricker went out in 31 in the third with eagles at Nos.2 and 5. Dating to his firstround ace at No.8, that gave him three eagles in seven holes, each on a hole with a different par.

But Stricker missed six of his last eight greens, bogeyed twice and did not have a birdie to let his pursuers regain some ground.

"It was a perfect start. You couldn't ask for anything more, really," he said. "Just a little disappointing that I kind of let it slip away on the back nine and didn't really finish the round like I had hoped. But, all in all, a good day. Sixty-nine around here is a good score. I've still got a three-shot lead, so I'm in good position."

Round 4

It was deja vu for Stricker, who played the front nine in 30 to build a four-stroke lead, then held on to shoot 68, finish 16-under 272 and win by one stroke over Matt Kuchar (65) and Brandt Jobe (65).

For the four rounds, Stricker played the front nine 20 under par and the last three holes 4-over.

Stricker, 44, was in the 13th fairway with a threestroke lead when dangerous weather suspended play for more than 2 1/2 hours.

"It's hard not to think about those last closing holes and just the unknown," Stricker said. "You don't know what's going to happen with the other players. You don't know how you're going to perform under the gun. You just want to get done."

When play resumed, he missed birdie putts at Nos.13 and 14, bogeyed 15 after hitting his drive out of bounds, saved par out of bunkers at 16 and 17 and, with a two-shot lead, bogeyed 18 after missing the green with his approach, chipping 15 feet past the pin and two-putting.

"It wasn't pretty," he said as he walked off the green and shook Nicklaus' hand.

"After that rain delay, I played pretty tentatively at times," Stricker told reporters later. "I felt like I was just trying to hang on and get it in the house. It's a tough way to play."

Stats Leaders

Driving distance: J.B. Holmes (328.1) **Fairways hit:** Luke Donald (48/56)

Greens in regulation: Stewart Cink (56/72)

Scrambling: Brandt Jobe (19/25) Putts per round: Charlie Wi (25.5)

 Dates: June 2-5
 Purse: \$6,200,000
 Par: 36-36—72

 FedExCup Points To Winner: 500
 Yardage: 7.352

Leaders

First round - Chris Riley, Rory McIlroy 66; Chris DiMarco, Josh Teater 67.

Second round – Steve Stricker 135, McIlroy, Ricky Barnes, Rod Pampling, Jonathan Byrd 138.

Third round - Stricker 204; Byrd 207; Matt Kuchar, Brandt Jobe 208; McIlroy, Mark Wilson, Shaun Micheel 209.

Cut - 73 players from a starting field of 120 at 1-over-par 145 or better.

Weather – Thursday: Sunny with temperatures in the mid-70s. Friday: Partly cloudy with temperatures climbing into the high 70s in the afternoon. Saturday: Partly cloudy with temperatures in the high 80s and 10-15 mph winds gusting to 20 mph in the afternoon. Sunday: Partly cloudy with temperatures in the mid-80s. A threat of dangerous weather suspended play from 4:22-6:56 p.m. (2 hours, 34 minutes) with 14 players on the course. The round was completed at 8:20 p.m.

1. 2.	Steve Stricker Matt Kuchar Brandt Jobe	68-67-69-68-272 69-71-68-65-273 71-68-69-65-273	545,600.00 545,600.00		Kyle Stanley Davis Love III Kevin Chappell	72-73-71-70-286 69-73-72-72-286 69-73-68-76-286	27,900.00 27,900.00 27,900.00
4.	Dustin Johnson	68-73-70-65-276	297,600.00	42.		69-74-75-69-287	22,940.00
5.	Rory McIlroy	66-72-71-68-277	248,000.00		Bubba Watson	75-69-71-72-287	22,940.00
6. 7	Gary Woodland Kevin Streelman	72-69-69-68-278 74-68-72-66-280	223,200.00 174.116.67	45	Scott Piercy	75-67-69-76-287	22,940.00
1.	Luke Donald		,	45.	Ryuji Imada Drew Weaver	71-70-77-70-288	17,732.00
	John Senden	70-69-73-68-280 71-70-71-68-280	174,116.67 174,116.67		Josh Teater	71-70-75-72-288 67-72-77-72-288	17,732.00 17,732.00
	Webb Simpson	72-70-70-68-280	174,116.67		Bill Haas	71-71-74-72-288	17,732.00
	Mark Wilson	70-73-66-71-280	174,116.66		Aaron Baddeley	71-68-75-74-288	17,732.00
	Jonathan Byrd	71-67-69-73-280	174,116.66		J.J. Henry	70-75-69-74-288	17,732.00
13.	Bo Van Pelt	72-70-72-67-281	112.840.00	51.	Chris Couch	70-73-76-70-289	14.284.80
10.	Phil Mickelson	72-70-72-67-281	112.840.00	51.	Ariun Atwal	73-71-74-71-289	14.284.80
	Ben Curtis	70-75-69-67-281	112.840.00		Chris DiMarco	67-77-74-71-289	14,284.80
	Brett Wetterich	70-71-70-70-281	112.840.00		Jason Bohn	70-71-76-72-289	14.284.80
	Hunter Mahan	69-72-69-71-281	112.840.00		Brendan Steele	70-71-76-72-289	14.284.80
18.	Brian Davis	73-71-70-68-282	89.900.00		J.B. Holmes	72-72-72-73-289	14.284.80
	Ricky Barnes	68-70-74-70-282	89,900.00		Rocco Mediate	68-76-72-73-289	14.284.80
20.	D.A. Points	71-72-72-68-283	77,500.00		Matt Bettencourt	68-72-75-74-289	14.284.80
	Scott Stallings	68-76-68-71-283	77,500.00		Nick O'Hern	73-72-70-74-289	14,284.80
22.	K.J. Choi	70-73-73-68-284	54,405.00		Rod Pampling	72-66-72-79-289	14,284.80
	Rickie Fowler	68-73-74-69-284	54,405.00	61.	Ernie Els	71-73-75-71-290	13,516.00
	Ryan Moore	69-70-75-70-284	54,405.00	62.	Marc Leishman	73-71-66-81-291	13,392.00
	Kevin Stadler	71-68-75-70-284	54,405.00	63.	Johnson Wagner	71-74-77-70-292	12,896.00
	Angel Cabrera	70-73-71-70-284	54,405.00		Daniel Summerhays	72-71-80-69-292	12,896.00
	Charl Schwartzel	72-71-70-71-284	54,405.00		Robert Karlsson	74-71-76-71-292	12,896.00
	Charles Howell III	72-70-70-72-284	54,405.00		Charlie Wi	73-72-73-74-292	12,896.00
	Shaun Micheel	69-73-67-75-284	54,405.00		Edoardo Molinari	72-69-76-75-292	12,896.00
30.	Chris Riley	66-75-77-67-285	36,845.72		Chez Reavie	75-69-73-75-292	12,896.00
	Pat Perez	71-74-73-67-285	36,845.72		Brendon de Jonge	71-73-73-75-292	12,896.00
	Bryce Molder	68-73-76-68-285	36,845.72	70.	David Duval	72-73-75-76-296	12,400.00
	Stewart Cink	68-73-74-70-285	36,845.71	71.	Justin Leonard	73-72-79-73-297	12,152.00
	Zack Miller	72-73-70-70-285	36,845.71		Robert Garrigus	69-75-74-79-297	12,152.00
	Camilo Villegas	73-69-71-72-285	36,845.71		Alex Cejka	71-72-74-80-297	12,152.00
27	Troy Matteson	73-69-68-75-285	36,845.71				
37.	Vijay Singh	73-72-76-65-286	27,900.00				
	Blake Adams	71-73-72-70-286	27,900.00				

Did Not Qualify

Tim Petrovic 70-76, Alex Prugh 74-72, Sean O'Hair 76-70, Henrik Stenson 79-67, Robert Allenby 71-75, Cameron Tringale 77-69, Thomas Aiken 75-71, Steve Marino 75-71, Justin Rose 71-75, Martin Laird 75-71, Colt Knost 70-76, Tim Herron 74-73, Jimmy Walker 73-74, Tom Gillis 74-73, Scott McCarron 73-74, Chris Kirk 70-77, Jhonattan Vegas 79-68, Jeff Overton 75-72, Vaughn Taylor 72-76, Spencer Levin 77-71, Ryan Palmer 74-74, Seung-yul Noh 76-72, Billy Mayfair 78-70, Keegan Bradley 76-72, Trevor Immelman 78-70, Tommy Gainey 78-70, Jerry Kelly 78-71, Carl Pettersson 76-73, Bobby Gates 76-73, Todd Hamilton 74-76, Stuart Appleby 75-75, Kenny Perry 80-70, Roland Thatcher 76-74, Fred Couples 79-72, Lucas Glover 72-79, Hunter Haas 77-74, Jim Furyk 77-75, Brett Quigley 80-72, A-Eugene Wong 80-72, Kris Blanks 74-80, Matt Jones 82-75, Mike Weir 76-82, Jin Jeong 76-86, Bill Lunde 74-WD, D.J. Trahan 77-WD, Derek Lamely WD, Joost Luiten 76-DQ.



Round 1

Rickie Fowler, a 21-year-old PGA Tour rookie, shot 7-under-par 65 in his Memorial debut to share a two-stroke lead with Justin Rose and Geoff Ogilvy.

Fowler needed only 12 putts on each nine and responded to his only bogey, on the third hole, with a run of birdie-birdie-birdie-eagle-birdie to shoot 31 on the front.

"That really made the round," he said. "I didn't see myself shooting 65. I saw this as being a pretty tough course. So I'm pretty stoked to go out the first Tournament round and put up that number."

A rain-softened course gave up 48 under-par rounds, most in three years More than an inch of rain fell overnight, and more of it suspended play twice.

"The course is for the taking," said Ogilvy, whose bogey on his next-to-last hole cost him the outright lead. "Perfect greens, a little bit receptive, not too much breeze."

Round 2

Fowler's 66 equaled the best round of the day, his 13-under 131 tied the 36-hole record by Scott Hoch in 1987, and he built a three-stroke lead as 49 players broke par on a day interrupted twice again by storms.

Fowler birdied three of his last four holes to take the largest 36-hole lead in the Memorial since Kenny Perry led by the same margin in 1991.

"Just being in contention the few times I have over the last eight months or so since I turned pro, this is by far the best that I've felt," Fowler said. "I just feel really comfortable getting out and seeing my name on top of the leaderboard. It's not making me feel much nerves at all."

The cut at 1-over 145 tied the Memorial record and was the lowest in 12 years.

Round 3

It was the same story for the third straight day as Fowler kept his three-stroke lead through two more suspensions that ran the total to a record six through three days covering more than 9 1/2 hours.

"It's a bit tiring having long days like this, getting done basically at dark, waking up -- I think I had my alarm set at 6 this morning," Fowler said after making par on the final hole in fading sunlight at 8:30 p.m.

"But my game feels good, so I don't think the breaks and stops have hurt or helped it.".

With golfers allowed to lift, clean and place for the first time in the Tournament, Fowler shot 69 without a bogey and stood at 16-under 200. Ricky Barnes had a 62 for a share of second place at 203. Barnes' 18-hole score was one stroke off the Memorial record set by John Huston in 1996.

Round 4

Rose shot a bogey-free 66 and finished at 18-under 270 total for a three-stroke victory over Fowler (73) on a sunny, windy day.

Rose, 29, became the first British golfer to win the Memorial with his first victory on the American tour.

"To win here at the Memorial, at Jack's Tournament, I couldn't think of a better place to win my first tournament," he said.

Rose, who started four strokes off the lead, erased his deficit when he birdied four of his last five holes on the front nine and Fowler bogeved No.10.

Fowler, bidding to become the youngest Memorial winner, then bounced his 5-iron tee shot at No.12 off the front bank and into the pond. The double bogey that resulted handed Rose a two-stroke advantage. It was Fowler's first time out of the lead in 49 holes.

"I was just trying to aim at the back bunker and cut it off a little bit there," Fowler said. "The ball started going where I wasn't trying to.

"I just made a bad swing and paid for it."

Rose pulled away from there by making birdie putts of 12 and 13 feet at Nos.14 and 16. He one-putted 11 greens, including eight in a row on Nos.3-10.

A morning storm that increased the week's rainfall at the course to 2 1/2 inches was followed by winds that greased the greens and played havoc with shots. The scoring average of 73.085 was more than two strokes higher than the previous day's.

Rose credited a change in swing coaches the previous summer with helping him become a better player in the wind.

"That is honestly one of the biggest things this year," he said. "I feel like I've been able to control my ball flight much more in the wind."

Stats Leaders

Driving distance: J.B. Holmes (308.8) **Fairways hit:** Ryan Moore (49/56)

Greens in regulation: Brendon de Jonge (49/56)

Scrambling: Bo Van Pelt (17/20) Putts per round: Matt Jones (26.5)

 Dates: June 3-6
 Purse: \$6,000,000
 Par: 36-36—72

 FedExCup Points To Winner: 500
 Yardage: 7.366

Leaders

First round – Rickie Fowler, Geoff Ogilvy, Justin Rose 65; Jason Day, Phil Mickelson, Andres Romero, Rory Sabbatini, Michael Letzig 67

Second round - Fowler 131; Rose 134; Jim Furyk, Tim Petrovic 135; Day, Spencer Levin 136; Stewart Cink 137.

Third round - Fowler 200; Petrovic, Ricky Barnes 203; Rose 204; Brendon de Jonge 205.


Cut - 71 players from a starting field of 120 at 1-over-par 145 or better.

Weather – Thursday: Partly cloudy and humid with temperatures reaching the low 80s. Thunderstorms suspended play from 9:16-11:20 a.m. (2 hours, 4 minutes) and from 3:23-3:57 p.m. (34 minutes), and the round was completed at 9:09 p.m. Friday: Partly cloudy with temperatures in the mid-80s and wind gusts to 22 mph in the afternoon. A threat of dangerous weather suspended play from 2:24-2:48 p.m. (24 minutes) and from 5:48-6:23 p.m. (35 minutes). Saturday: Thunderstorms delayed the start of the third round until 11:45 a.m. and suspended play from 3:31-5:15 p.m. (1 hour, 44 minutes). The round was completed at 8:30 p.m. Sunday: Mostly sunny with high temperatures in the low 70s and 15-20 mph winds gusting to 29 mph.

1. 2.	Justin Rose Rickie Fowler	65-69-70-66-270 65-66-69-73-273	\$1,080,000.00 648.000.00		Jason Day Spencer Levin	67-69-72-78-286 68-68-71-79-286	30,375.00 30.375.00
3	Bo Van Pelt	70-69-68-69-276	348.000.00		Kevin Streelman	70-73-74-69-286	30,375.00
٥.	Ricky Barnes	70-71-62-73-276	348.000.00		John Senden	73-72-73-68-286	30.375.00
5.	Ryan Moore	70-69-70-68-277	219.000.00	41	Tom Lehman	70-73-70-74-287	21,600.00
٥.	Phil Mickelson	67-71-70-69-277	219.000.00	71.	Tom Gillis	71-72-71-73-287	21,600.00
	Tim Petrovic	69-66-68-74-277	219.000.00		Bill Haas	73-70-71-73-287	21,600.00
8	Matt Kuchar	71-68-69-70-278	180.000.00		Geoff Ogilvy	65-77-69-76-287	21,600.00
0.	Stewart Cink	70-67-71-70-278	180,000.00		Nathan Green	72-72-67-76-287	21,600.00
10.	Jim Furyk	68-67-72-72-279	156.000.00		Peter Hanson	71-71-74-71-287	21,600.00
10.	Rory McIlroy	72-68-68-71-279	156.000.00	47.	Jerry Kelly	72-70-72-74-288	15.864.00
12.	Rory Sabbatini	67-73-70-70-280	117.600.00		Aaron Baddelev	71-71-71-75-288	15.864.00
	Vijay Singh	71-72-66-71-280	117,600.00		Zach Johnson	73-68-73-74-288	15.864.00
	Jeff Overton	69-70-68-73-280	117,600.00		Greg Chalmers	74-70-70-74-288	15,864.00
	Brendon de Jonge	71-69-65-75-280	117,600.00		Woody Austin	71-73-72-72-288	15.864.00
	Sean O'Hair	68-71-68-73-280	117,600.00	52.	Davis Love III	72-72 69 76-289	14,160.00
17.	Steve Stricker	69-70-71-71-281	93,000.00		K.J. Choi	69-74-71-75-289	14,160.00
	Kenny Perry	71-68-68-74-281	93,000.00		Fredrik Jacobson	68-75-73-73-289	14,160.00
19.	Pat Perez	71-70-71-70-282	75,300.00	55.	J.P. Hayes	72-70-72-76-290	13,560.00
	Steve Marino	68-71-71-72-282	75,300.00		Brett Quigley	70-70-75-75-290	13,560.00
	Thongchai Jaidee	71-70-69-72-282	75,300.00		Kevin Sutherland	72-72-72-74-290	13,560.00
	Tiger Woods	72-69-69-72-282	75,300.00		Kevin Stadler	69-75-72-74-290	13,560.00
23.	Chad Collins	73-72-68-71-284	53,400.00		Tim Herron	71-73-74-72-290	13,560.00
	Andres Romero	67-75-70-72-284	53,400.00	60.	Henrik Stenson	73-70-72-76-291	13,020.00
	D.A. Points	73-71-68-72-284	53,400.00		Vaughn Taylor	75-69-71-76-291	13,020.00
	Y.E. Yang	70-74-67-73-284	53,400.00		Martin Laird	72-71-73-75-291	13,020.00
	Bryce Molder	74-71-71-68-284	53,400.00		D.J. Trahan	73-69-77-72-291	13,020.00
28.	Alex Cejka	71-67-74-73-285	40,800.00	64.	Matt Jones	70-71-73-78-292	12,660.00
	J.B. Holmes	68-74-71-72-285	40,800.00		John Merrick	73-72-73-74-292	12,660.00
	Ben Curtis	73-72-69-71-285	40,800.00	66.	Mark Calcavecchia	72-72-74-75-293	12,480.00
	Carl Pettersson	69-70-76-70-285	40,800.00	67.	Brian Davis	71-73-73-77-294	12,360.00
	Camilo Villegas	77-68-70-70-285	40,800.00	68.	Charley Hoffman	72-71-72-80-295	12,180.00
33.	Dustin Johnson	72-69-73-72-286	30,375.00		Tim Clark	70-71-75-79-295	12,180.00
	Adam Scott	70-70-75-71-286	30,375.00	70.	Brett Wetterich	71-74-77-74-296	12,000.00
	Tom Pernice, Jr.	72-67-70-77-286	30,375.00	71.	Erik Compton	73-72-72-82-299	11,880.00
	Bubba Watson	69-73-74-70-286	30,375.00				

Did Not Qualify

Mathew Goggin 73-73, George McNeill 74-72, John Mallinger 76-70, Billy Mayfair 73-73, Troy Merritt 74-72, Rod Pampling 76-70, Graham DeLaet 75-71, Ernie Els 74-72, Derek Lamely 75-72, Robert Allenby 74-73, Stuart Appleby 73-74, Seung-yul Noh 75-72, Wenchong Liang 72-75, Jeff Maggert 74-73, Hunter Mahan 75-72, Brandt Snedeker 75-72, Jeev Milkha Singh 74-74, Ryuji Imada 72-76, Kevin Johnson 73-75, Matt Hill 72-76, Jason Dufner 74-74, Webb Simpson 73-75, Michael Letzig 67-81, Angel Cabrera 73-75, Chris Couch 73-75, Boo Weekley 72-76, Jonathan Byrd 72-76, Michael Sim 69-79, A-Byeong Hun An 77-71, Joe Ogilvie 73-76, Troy Matteson 75-74, Kris Blanks 71-78, Lucas Glover 76-74, Marc Leishman 76-75, Blake Adams 72-79, James Nitties 74-78, Jimmy Walker 74-78, Jason Bohn 74-78, Brad Faxon 73-79, Mike Weir 77-75, Josh Teater 73-80, Mark Wilson 75-79, Alex Prugh 74-80, Nick Watney 74-82, Chris Wilson 78-79, Chris Smith 78-79, Sam Saunders 83-74, David Duval 79-79, Steve Flesch 79-80.



Round 1

First off the tee in the morning, Luke Donald took advantage of beautiful weather and receptive greens to shoot 8-under-par 64 and take a three-stroke lead.

In tying the Memorial's first-round scoring record, Donald holed out twice for birdie from off the green and putted only 20 times, one off the Memorial record. He one-putted 12 greens, five to save par, and none of his five birdie putts was longer than 10 feet. He birdied six holes in a row and eight of nine.

Donald came into the Tournament with the best putts-per-green average (1.697) on the PGA Tour.

After bogeying No.1 and holing out for birdie from 48 yards at No.2, he said "it was just kind of a normal, everyday round until I got to the eighth and made a nice putt from the fringe from (12 feet). That kind of sparked off a run of six birdies. I just really got on a hot streak. That doesn't happen very often, but when you get on that roll, it feels pretty good."

Round 2

Sun, low humidity and intermittent winds baked the greens and kept the front-runners from digging any farther under par than Donald did in the first round. Jim Furyk (70), the 2002 Memorial winner, made a slick, downhill birdie putt at No.18 to finish 7-under 137 and share the lead with Jonathan Byrd (68).

"I can't imagine (the greens) being any quicker at the U.S. Open" in two weeks, said Furyk, who was the only one of the top six on the leader board to play in the afternoon. "With the slopes we have on these greens ... I think we're at our max. I hope we're at our max."

Furyk's playing partner, Mark Wilson (70), had his downhill 6-footer at 18 trickle by the cup and finished one shot off the lead with Mike Weir.

"I was just trying to tap it, get it rolling at the left edge," Wilson said. "Sometimes when you're hitting it that soft, it's hard to get it started on line. . . . You're actually playing defensive a little bit. You want to make it, but if you take the speed where you want to make it, here that putt could probably go 12 feet past the hole. You've got to be a little careful."

Round 3

Wilson (69) and Matt Bettencourt (68), in the field on a sponsor's exemption, shared a one-stroke lead at 9-under 207. Major champions Furyk, Davis Love III, Ernie Els, Tiger Woods and Geoff Ogilvy were among eight golfers within four strokes of them.

"If you expect to win, you're going to have to beat the best, and the best are here," said Bettencourt, who a year earlier was playing on the Nationwide Tour...

Ogilvy took advantage of a 9 a.m. tee time to shoot 63, a third-round record, and jump from 57th to fifth place.

"The wind wasn't blowing and the greens were perfect," he said. "If you were going to shoot a low score, this morning was the time to do it."

Round 4

Less than a year after reconstructive surgery on his left knee, Woods became the Memorial's first four-time champion, shooting a 65 to finish 12-under 276 for a one-stroke victory over Furyk (69).

"I knew I could do this. It's just a matter of, 'Give me a little bit of time,'" Woods said.

Woods, 33, did not miss a fairway and had 25 putts in matching the Memorial's lowest final-round score by a winner.

"I've been hitting the ball well all week," he said. "I really controlled my flight and felt in control with shaping the ball both ways. That's when you feel like you're in control of what you're doing."

Woods erased a four-stroke deficit with four birdies in his first seven holes. As other contenders self-destructed behind him, he won a dogfight on the back nine with birdies at the last two holes. A two-putt birdie at No.15 gave him a one-shot lead that he lost with a bogey out of the bunker at 16. But he birdied from 9 feet at 17 and from a foot at 18.

"There was a whole bunch of guys piled up, and a lot of guys went south at the end except for Tiger," Furyk said. "My hat's off to him. Birdieing the last two is pretty special. Those pins weren't in easy spots."

Woods (32) and Furyk (33) were the only contenders to break par on the back nine on another dry and windy day. Furyk also birdied 18.

"You can get in trouble here pretty easily," Woods said. "Marginal shots just weren't going to hold fairways and they weren't going to hold greens. You had to hit the ball well and really have some pretty good touch on the greens."

Stats Leaders

Driving distance: Dustin Johnson (318)

Fairways hit: Jim Furyk (50/56)

Greens in regulation: Ernie Els (55/72) Scrambling: Jonathan Byrd (14/18)

Putts per round: Jose Maria Olazabal (25.5)

 Dates: June 4-7
 Purse: \$6,000,000
 Par: 36-36—72

 FedExCup Points To Winner: 500
 Yardage: 7,366

Leaders

First round – Luke Donald 64; Thomas Aiken, Jason Day, Jim Furyk, Ted Purdy 67.

Second round – Furyk, Jonathan Byrd 137; Mike Weir, Mark Wilson 138; Matt Bettencourt, Ryuji Imada 139.

Third round – Bettencourt, Wilson 207; Byrd, Furyk 208; Geoff Ogilvy, Davis Love III 209.

Cut – 77 players from a starting field of 120 at 4-over-par 148 or better.

Weather – Mostly sunny with a light breeze every day. Temperatures in the mid- to high 70s Thursday through Saturday and rising as high as 84 Sunday.

1	Tigar Maada	69-74-68-65-276	¢1 000 000 00	41.	Steve Flesch	73-75-74-69-291	22,800.00
1. 2.	Tiger Woods	67-70-71-69-277	\$1,080,000.00 648.000.00	41.		73-75-74-09-291	22,800.00
2. 3.	Jim Furyk				Y. E. Yang		
٥.	Jonathan Byrd	69-68-71-72-280	348,000.00		Robert Allenby	72-76-68-75-291	22,800.00
_	Mark Wilson	68-70-69-73-280	348,000.00	45	Ben Curtis	71-71-72-77-291	22,800.00
5.	Matt Kuchar	73-67-71-71-282	219,000.00	45.	Johnson Wagner	69-74-76-73-292	18,600.00
	Davis Love III	72-68-69-73-282	219,000.00		Tom Lehman	71-74-74-73-292	18,600.00
	Matt Bettencourt	71-68-68-75-282	219,000.00	40	Lucas Glover	75-69-72-76-292	18,600.00
8.	Stewart Cink	68-72-72-71-283	180,000.00	48.	Jeff Quinney	75-72-74-72-293	15,264.00
40	Ernie Els	70-70-71-72-283	180,000.00		Lee Janzen	72-73-75-73-293	15,264.00
10.	Will MacKenzie	70-73-73-68-284	150,000.00		Charley Hoffman	71-72-76-74-293	15,264.00
	Mike Weir	69-69-75-71-284	150,000.00		Webb Simpson	73-71-73-76-293	15,264.00
	Geoff Ogilvy	72-74-63-75-284	150,000.00		D. J. Trahan	73-74-69-77-293	15,264.00
13.	K.J. Choi	73-70-72-70-285	126,000.00	53.	Ian Poulter	75-71-74-74-294	13,890.00
14.	Jerry Kelly	72-72-75-67-286	90,133.34		John Senden	71-74-74-75-294	13,890.00
	Nick Watney	73-71-74-68-286	90,133.34		Martin Kaymer	71-76-72-75-294	13,890.00
	Daniel Chopra	72-69-73-72-286	90,133.34		Tom Pernice, Jr.	71-74-73-76-294	13,890.00
	Ryuji Imada	70-69-74-73-286	90,133.33		A-Reinier Saxton	69-75-72-78-294	-
	Chris DiMarco	73-67-73-73-286	90,133.33	58.	Nicholas Thompson	69-75-78-73-295	13,320.00
	Dustin Johnson	73-68-72-73-286	90,133.33		Zach Johnson	71-73-75-76-295	13,320.00
	Hunter Mahan	74-69-70-73-286	90,133.33		David Duval	71-74-74-76-295	13,320.00
	Luke Donald	64-76-72-74-286	90,133.33		Marc Leishman	74-74-70-77-295	13,320.00
	Michael Letzig	72-70-69-75-286	90,133.33		Steve Lowery	76-71-71-77-295	13,320.00
23.	Kevin Sutherland	69-75-73-70-287	55,200.00	63.	Brett Quigley	74-73-78-71-296	12,660.00
	Alex Cejka	73-68-73-73-287	55,200.00		Tim Herron	75-73-76-72-296	12,660.00
	Steve Marino	68-72-73-74-287	55,200.00		Nick O'Hern	73-73-76-74-296	12,660.00
	Bubba Watson	71-71-70-75-287	55,200.00		George McNeill	76-69-75-76-296	12,660.00
27.	Kenny Perry	72-73-75-68-288	40,800.00		Paul Casey	73-70-75-78-296	12,660.00
	Woody Austin	75-70-73-70-288	40,800.00		Chez Reavie	71-74-72-79-296	12,660.00
	Charl Schwartzel	72-68-77-71-288	40,800.00	69.	Jeff Klauk	76-71-79-73-299	12,120.00
	Steve Stricker	70-74-73-71-288	40,800.00		Mark Brooks	75-73-76-75-299	12,120.00
	Mathew Goggin	73-73-70-72-288	40,800.00		Bill Haas	74-72-77-76-299	12,120.00
	Jason Day	67-73-75-73-288	40,800.00	72.	Stuart Appleby	72-74-76-78-300	11,820.00
	Rod Pampling	69-71-74-74-288	40,800.00		D.A. Points	75-70-75-80-300	11,820.00
34.	Camilo Villegas	71-74-73-71-289	33,150.00	74.	Scott McCarron	74-74-82-71-301	11,580.00
	Kevin Na	71-72-73-73-289	33,150.00		Marc Turnesa	72-73-78-78-301	11,580.00
36.	Ted Purdy	67-79-75-69-290	28,260.00	76.	Rocco Mediate	73-70-81-78-302	11,340.00
	Richard Sterne	74-71-74-71-290	28,260.00		Erik Compton	72-75-74-81-302	11,340.00
	Jeff Overton	76-69-71-74-290	28,260.00		•		
	Jose Maria Olazabal	74-74-68-74-290	28,260.00				
	Troy Matteson	69-73-71-77-290	28,260.00				

Did Not Qualify

Billy Mayfair 74-75, Tim Petrovic 76-73, John Mallinger 75-74, Ken Duke 76-74, Thomas Aiken 67-83, Jason Dufner 77-73, Fredrik Jacobson 77-73, Jesper Parnevik 81-69, Vijay Singh 75-75, Cliff Kresge 79-72, James Nitties 73-78, Shaun Micheel 73-78, Bo Van Pelt 81-70, Todd Hamilton 73-78, Carl Pettersson 73-78, Mark Calcavecchia 72-79, Charles Howell III 75-77, Richard S. Johnson 76-76, Greg Owen 74-78, Bart Bryant 73-79, Padraig Harrington 75-77, Chris Stroud 77-75, Danny Lee 79-73, Kevin Streelman 77-76, Peter Lonard 77-76, Aaron Baddeley 79-74, J.B. Holmes 82-72, Ryan Moore 75-80, Brian Davis 78-77, Justin Rose 80-75, Charles Warren 77-78, James Kamte 77-78, Chris Wilson 79-77, Ryan Palmer 80-76, John Rollins 80-77, James Driscoll 77-80, Adam Scott 77-81, Parker McLachlin 81-78, Kevin Chappell 86-75, Brad Faxon 83-78, Sean O'Hair 76-WD, Billy Andrade 76-WD, Scott Piercy 79-WD.



Round 1

Mathew Goggin, a 33-year-old Australian playing his first Memorial, birdied four of his last eight holes, saved par from off the green at No.18 and finished with a 7-under-par 65 for a one-stroke lead.

Goggin hit only 11 greens in regulation but scrambled well with 22 putts. He holed shots from off the green on two of his last six holes and one-putted three others.

"I've been playing really consistently," Goggin said.
"I've hit the ball well all year, really, and I've had a lot
of good rounds. I'm starting to putt more consistently.
So there's no reason I couldn't do it for another three
days."

Jerry Kelly (66) played in a threesome with Goggin on a picture-perfect day and said it was the first day of the year either could remember that there was no wind. Kelly shared second place with Kenny Perry.

"I can't think of a tournament I've played without at least 10 mph wind," Kelly said. To have this, there's nothing else in your mind except for hitting your shot."

Thirteen players shot in the 60s, but eight shot 80 or higher, and the field's scoring average of 73.73 was the highest in a round in five years.

Round 2

Perry survived a wind-whipped afternoon with a 71 that gave the two-time Memorial winner a share of the lead with Goggin (72) at 7-under 137.

Winds gusting to 25 mph added to the challenge already posed by fast fairways, high rough, furrowed bunkers and slick greens. The result was the highest scoring average (75.856) and cut score (150) in 18 years

"You had to have a lot of patience," Perry said. "I'm very tired. I'm mentally tired right now. That was a very stressful round to hang in there and keep it together."

Only 15 golfers broke par, fewest in a round in five years, and it was after 6 p.m. before a player posted a score better than 70 (J.B. Holmes with a 69).

Goggin had seven birdies, five pars, five bogeys and a double bogey but managed to stay atop the leader board for a second consecutive day.

"I'm sort of a very impatient person," he said. "But as you get older and get a bit more experience, you just have a different approach, a little bit more relaxed. You don't try and force it."

Round 3

Overnight rain totaling 1 3/4 inches softened the course somewhat on another windy day, with gusts as strong as 32 mph. Goggin persevered through it – and a rain delay of nearly 2 1/2 hours – to shoot 71 and take a three-stroke lead at 8-under 208.

Goggin birdied two of his first three holes to build a three-stroke lead and did not trail after that. Perry (74) had five bogeys to fall to second with four others.

"It's definitely his tournament to win," Perry said. "If he shoots 75, then the door is wide open for everybody."

Goggin, winless in 6 1/2 years on the PGA Tour, was trying to become the first Memorial champion to lead wire to wire, and the first in 32 years to win the Tournament in his first attempt. The only player to do it was Roger Maltbie in the inaugural event in 1976.

"I've been working toward this a long time," he said, "and it's probably the hardest thing in the world to do."

Round 4

Perry played what he called perhaps the best round of his career, a near-flawless 69 in swirling wind to finish 8-under 280 and win by two strokes over four others. It was the highest winning score in the Memorial in 18 years.

Perry, 47, became the Memorial's oldest champion and joined Tiger Woods as a three-time winner.

"The magic always happens for me here," he said. Goggin (74) bogeyed twice in his first four holes to lose the lead. Perry, Mike Weir (71), Justin Rose (71), Matt Kuchar (77) and Jerry Kelly (71) all held at least a share of the lead over the next six holes before Perry seized it for good when the wind held Weir's approach at No.10 short of the green and he bogeyed.

Perry, 8-under after birdieing Nos.5, 6 and 9, held his advantage with par saves from the sand at 12 and the rough at 14. He increased his lead to three strokes with a birdie at 15. A bogey at 17 proved inconsequential.

"I saw a lot of guys struggling (in the wind), putting the ball where they shouldn't put it," Tournament host Jack Nicklaus said. "Kenny was the only one that never looked like he put himself in a position to get in trouble. He looked like a guy who knew what he was doing and knew the golf course."

Stats Leaders

Driving distance: J.B. Holmes (311.4) **Fairways hit:** Jon Mills (50/56)

Greens in regulation: Jon Mills (52/72) **Scrambling:** Luke Donald (25/36)

Putts per round: John Mallinger, Joe Ogilvie (25)

 Dates: May 29-June 1
 Purse: \$6,000,000
 Par: 36-36—72

 FedExCup Points To Winner: 500
 Yardage: 7.366

Leaders

First round - Mathew Goggin 65; Kenny Perry, Jerry Kelly 66; Brett Quigley, Rod Pampling 67.

Second round – Goggin, Perry 137; Kelly 138; Luke Donald 139.

Third round - Goggin 208; Perry, Kelly, Mike Weir, Justin Rose, Matt Kuchar 211; Nick O'Hern 212.

Cut - 76 players from a starting field of 120 at 6-over-par 150 or better.

Weather – Thursday: Sunny with temperatures in the high 60s to mid-70s. Friday: Sunny with temperatures rising into the low 80s in the afternoon. Winds increased in the afternoon, 12-18 mph gusting to 25 mph. Saturday: Temperatures in the high 70s and 15-20 mph winds gusting to 32 mph. A threat of dangerous weather suspended play from 1:39-4:04 p.m. (2 hours, 25 minutes. The round was completed at 8:09 p.m. Sunday: Partly cloudy with temperatures in the high 70s and 10-15 mph winds gusting to 20 mph.

1.	Kenny Perry	66-71-74-69-280	\$1,080,000.00	39.	John Rollins	71-76-76-70-293	24,000.00
2.	Jerry Kelly	66-72-73-71-282	396,000.00		Chris MiMarco	75-72-73-73-293	24,000.00
	Justin Rose	68-73-70-71-282	396,000.00		Todd Hamilton	70-76-74-73-293	24,000.00
	Mathew Goggin	65-72-71-74-282	396,000.00		Sean O'Hair	75-75-69-74-293	24,000.00
	Mike Weir	71-72-68-71-282	396,000.00		Ryuji Imada	75-72-72-74-293	24,000.00
6.	Rocco Mediate	70-73-74-69-286	201,000.00		Jim Furyk	71-74-73-75-293	24,000.00
	Steve Lowery	70-70-75-71-286	201,000.00	45.	Sergio Garcia	72-77-75-70-294	19,800.00
	Luke Donald	68-71-74-73-286	201,000.00	46.	Richard Green	72-75-77-71-295	16,045.72
9.	Geoff Ogilvy	69-71-73-74-287	174,000.00		Tim Petrovic	73-75-76-71-295	16,045.72
10.	Cliff Kresge	73-73-74-68-288	120,666.67		Zach Johnson	71-79-72-73-295	16,045.72
	John Mallinger	71-74-74-69-288	120,666.67		Bart Bryant	76-74-71-74-295	16,045.71
	Ryan Moore	73-71-75-69-288	120,666.67		Arron Oberholser	77-71-73-74-295	16,045.71
	Brett Quigley	67-78-74-69-288	120,666.67		Fred Couples	72-71-77-75-295	16,045.71
	Robert Allenby	69-76-72-71-288	120,666.67		Ben Curtis	76-72-71-76-295	16,045.71
	Carl Pettersson	68-75-74-71-288	120,666.67	53.	K. J. Choi	76-74-74-72-296	13,824.00
	Joe Ogilvie	69-75-71-73-288	120,666.66		lan Poulter	75-72-76-73-296	13,824.00
	Nick O'Hern	70-70-72-76-288	120,666.66		Ken Duke	71-77-75-73-296	13,824.00
	Matt Kuchar	68-72-71-77-288	120,666.66		Tim Wilkinson	72-75-75-74-296	13,824.00
19.	Tom Lehman	76-70-72-71-289	84,000.00		Daniel Chopra	76-68-76-76-296	13,824.00
20.	Nathan Green	75-71-73-71-290	65,000.00	58.	Paul Casey	76-71-79-71-297	13,380.00
	Rod Pampling	67-74-77-72-290	65,000.00		Aaron Baddeley	74-76-75-72-297	13,380.00
	Jason Bohn	72-71-74-73-290	65,000.00	60.	Tom Pernice, Jr.	71-75-82-70-298	13,140.00
	Phil Mickelson	72-75-70-73-290	65,000.00		Davis Love III	74-74-77-73-298	13,140.00
	Stuart Appleby	72-76-68-74-290	65,000.00	62.	D. J. Trahan	73-76-78-72-299	12,900.00
	J. B. Holmes	74-69-70-77-290	65,000.00		Travis Perkins	76-74-75-74-299	12,900.00
26.	Jon Mills	73-76-74-68-291	45,300.00	64.	Jin Park	75-75-76-75-301	12,660.00
	Pat Perez	70-73-73-75-291	45,300.00		Chez Reavie	73-77-76-75-301	12,660.00
	Nick Watney	68-80-68-75-291	45,300.00	66.	Kevin Na	75-72-73-82-302	12,480.00
	Vaughn Taylor	71-73-70-77-291	45,300.00	67.	John Senden	71-78-73-81-303	12,360.00
30.	Trevor Immelman	72-78-73-69-292	34,133.34	68.	Dustin Johnson	75-73-77-79-304	12,240.00
	Jeff Quinney	71-79-71-71-292	34,133.34	69.	Brett Wetterich	76-73-81-75-305	12,000.00
	George McNeill	73-73-75-71-292	34,133.34		Shaun Micheel	71-77-78-79-305	12,000.00
	Mark Wilson	73-74-74-71-292	34,133.33	70	Lee Janzen	74-76-75-80-305	12,000.00
	Bo Van Pelt	71-76-73-72-292	34,133.33	72.	Charley Hoffman	74-74-76-82-306	11,760.00
	Johnson Wagner	78-67-74-73-292	34,133.33	73.	Dean Wilson	78-72-83-74-307	11,580.00
	Dudley Hart	73-73-71-75-292	34,133.33	75	Woody Austin	71-76-76-84-307	11,580.00
	Stewart Cink	71-77-69-75-292	34,133.33	75.	Parker McLachlin	73-77-76-82-308	11,400.00
	Bill Haas	74-72-69-77-292	34,133.33	76.	Anton Haig	71-79-83-78-311	11,280.00

Did Not Qualify

Lucas Glover 74-77, Brandt Snedeker 76-75, Fredrik Jacobson 79-72, Jeff Overton 73-78, Brian Davis 70-81, Ernie Els 73-78, Jason Gore 76-76, Jonathan Byrd 76-76, Cameron Beckman 76-76, Greg Kraft 71-81, Hunter Mahan 76-76, Steve Marino 76-76, J.J. Henry 76-77, Y.E. Yang 77-76, Boo Weekley 76-77, Frank Lickliter II 77-77, Charles Howell III 74-80, Mark Brooks 80-74, Jason Day 73-82, Robert Garrigus 80-76, Bubba Watson 72-84, Billy Mayfair 77-79, Mark Calcavecchia 72-84, Matt Jones 77-79, Troy Matteson 76-81, Steve Flesch 76-81, John Merrick 80-77, Billy Andrade 72-85, Chad Campbell 76-81, Paul Azinger 80-78, Mark Hensby 74-84, Nicholas Thompson 75-83, David Duval 80-78, A-Drew Weaver 79-80, Graeme Storm 79-81, Charles Warren 84-76, Bob Sowards 78-82, James Kingston 76-85, Marco Dawson 81-80, James Driscoll 80-83, Justin Bolli 79-85, Larry Mize 77-88, Brian Bateman 78-WD, Briny Baird 77-WD.



Round 1

Despite deeper fairway bunkers and a second straight year of furrowed sand, a cloudy sky and humid air made the course a soft touch and 57 players broke par, the most in a round in five years.

Twenty-nine golfers broke 70, led by Sean O'Hair, Rod Pampling and left-hander Nick O'Hern, who shared the lead at 7-under-par 65. Five others shot 66.

Pampling had nine birdies, and O'Hair and O'Hern eight apiece.

"I think it's softer than probably they want to play it," O'Hair said. "The sun is not quite out. It's kind of hiding behind the clouds. If the sun pops out and starts baking the course out a little bit, I think it will be a lot tougher."

Round 2

Playing in the morning calm, before a breeze freshened in the afternoon, Adam Scott had a Memorial-record 11 birdies, shot 62 and passed 30 golfers to take a two-stroke lead at 12-under 132.

Scott's 18-hole score and 36-hole total were one stroke short of Memorial records. He missed three putts inside 7 feet, two for birdie and one for eagle.

"I've shot 62 a few times but never lower," Scott said. "Today, my ball-striking and distance control and everything were pretty much spot-on. . . . Probably the best ball-striking round that I can remember." He missed two fairways and two greens.

Scott finished before the light wind came up and prevented anyone from catching him. Pampling (68) finished one stroke behind at 133, the fourth-lowest two-round total in Memorial history.

"On this course, you'd like to be leading after two rounds if you shoot those numbers," Pampling said. "But, obviously, the conditions were pretty nice early on, and Adam took full advantage. I couldn't believe it. He kept going, didn't he? He just didn't stop. He obviously had it dialed in."

Round 3

Playing in the final twosome, Pampling (68) birdied the last hole, his partner Scott (72) bogeyed it, and Pampling's lead increased from one shot to three shots after 54 holes. He finished at 15-under 201.

A 2 1/2-hour weather delay kept the last two groups from starting their rounds until after 4 p.m., and none of the golfers started well. But Pampling played his last 13 holes 5-under, including birdies on three of his last five holes.

He credited a bogey at the par-5 No. 5 hole with changing his mindset. Trying to bail out to the right while going for the green with his second shot, he hit his ball in the water, then nearly wedged his third into the creek. also.

"I said to my caddie, 'Why are we being so negative out there? Let's just be aggressive. It's there to be taken,' " Pampling said. "Obviously, it worked out well."

Round 4

K.J. Choi saved par from off the green on four of his last five holes, one-putted 12 greens and shot 65 to come from five strokes off the lead and win at 17-under 271.

The 65 equaled Jim Furyk's final-round record by a Memorial champion in 2002.

Ryan Moore (66) had five consecutive birdies from Nos.13-17 to surge into second place at 272. Kenny Perry (63) also finished with a flourish to tie Pampling (72) for third at 273.

Pampling watched his lead disappear as he played the first 10 holes 1 over par. With the golf course yielding for the fourth day in a row, "that gave everyone the hope, by me not going out there shooting two, maybe three birdies."

Choi, 37, caught and passed Pampling with six birdies and a 30 on the front nine, then used his short game to save himself coming home. After hitting greenside bunkers at Nos.14, 16, 17 and 18, he wedged out and holed putts of 16 1/2 feet at No.17 and 7 feet or less on the other three holes.

"He made three fantastic, unbelievable up-anddowns on the last three holes, which was great to see in the circumstance he was," said Fredrik Jacobson, one of Choi's playing partners. "He had to hold onto his lead and did what he had to do. Very strong on his part."

Pampling and Scott (70) were one stroke behind Choi with two holes to play, but each bogeyed No.17. Scott also bogeyed 18.

The field averaged 71.491 strokes for 72 holes, the lowest in 12 years.

"We had four days of no wind. We had four days of really easy conditions. Four days of humidity, which means the greens never could firm. When you have those conditions, the guys will shoot very low," Tournament host Jack Nicklaus said. "It made for an exciting Tournament."

Stats Leaders

Driving distance: Bubba Watson (332.5) **Fairways hit:** Kenny Perry (49/56)

Greens in regulation: Billy Mayfair, Sean O'Hair,

Boo Weekley (56/72)

Scrambling: Jason Gore (25/29)

Putts per round: Jason Gore (26.25)

 Dates: May 31-June 3
 Purse: \$6,000,000
 Par: 36-36—72

 FedExCup Points To Winner: 500
 Yardage: 7,366

Leaders

First round – Sean O'Hair, Rod Pampling, Nick O'Hern 65; Aaron Baddeley, Tim Herron, Ernie Els, Bubba Watson, Ryan Moore 66; Will MacKenzie 67.

Second round - Adam Scott 132; Pampling 133; Baddeley, Watson 134; Moore, O'Hair 135; Frederick Jacobson 136.

Third round - Pampling 201; O'Hair, Scott 204; MacKenzie, Baddeley, Stewart Cink 205.

Cut - 73 players from a starting field of 107 at 2-over-par 146 or better.

Weather – Thursday-Friday: Mostly sunny with temperatures reaching the high 80s. Saturday: Partly cloudy with temperatures in the mid-80s. Thunderstorms suspended play from 1:28-4 p.m. (2 hours, 32 minutes) with temperatures in the mid-70s, and the round was completed at 8:16 p.m. Sunday: Threesomes scheduled to tee off early at Nos. 1 and 10 because of a bad weather forecast were delayed by rain for one hour, until 9 a.m. Play was completed without further delays by 4 p.m., two hours earlier than usual.

1.	K.J. Choi	69-70-67-65-271	\$1.080.000.00		Luke Donald	73-70-71-70-284	28.950.00
2.	Ryan Moore	66-69-71-66-272	648.000.00		Craig Kanada	70-70-70-74-284	28,950.00
3.	Kenny Perry	69-74-67-63-273	348,000.00		Anthony Kim	74-72-71-67-284	28,950.00
•	Rod Pampling	65-68-68-72-273	348.000.00	41.	Ben Curtis	70-72-69-74-285	22.800.00
5.	Fredrik Jacobson	68-68-70-68-274	210,750.00		Nathan Green	73-70-71-71-285	22.800.00
	Stewart Cink	69-71-65-69-274	210.750.00		Nick Watney	68-69-73-75-285	22,800.00
	Sean O'Hair	65-70-69-70-274	210.750.00		Tom Pernice, Jr.	71-74-70-70-285	22,800.00
	Adam Scott	70-62-72-70-274	210.750.00	45.	Woody Austin	71-72-70-73-286	17,160.00
9.	Geoff Ogilvy	70-67-69-70-276	168.000.00		Tom Lehman	71-71-71-73-286	17,160.00
•	Aaron Baddeley	66-68-71-71-276	168,000.00		Jerry Kelly	73-72-69-72-286	17,160.00
11.	Brett Quigley	70-69-71-67-277	144,000.00		Ryan Palmer	70-74-72-70-286	17.160.00
	Will MacKenzie	67-73-65-72-277	144,000.00		John Senden	71-72-73-70-286	17.160.00
13.	Billy Mayfair	68-71-71-68-278	120,000.00		Bob Tway	69-72-68-77-286	17,160.00
	Matt Kuchar	68-73-69-68-278	120,000.00	51.	Stuart Appleby	70-74-71-72-287	14.310.00
15.	Ernie Els	66-75-71-67-279	93,000.00		Jeff Quinney	74-72-71-70-287	14,310.00
	Vijay Singh	69-72-71-67-279	93,000.00		Ken Duke	73-72-73-69-287	14,310.00
	Jason Gore	70-70-71-68-279	93,000.00		Ryuji Imada	69-75-74-69-287	14,310.00
	Tiger Woods	70-72-70-67-279	93,000.00	55.	Justin Leonard	70-71-73-74-288	13,620.00
	Rocco Mediate	69-73-72-65-279	93,000.00		Charley Hoffman	72-73-72-71-288	13,620.00
	Tim Herron	66-73-69-71-279	93,000.00		Daniel Chopra	71-72-74-71-288	13,620.00
21.	Alex Cejka	71-72-68-69-280	69,600.00		Jeff Sluman	72-71-75-70-288	13,620.00
	Richard S. Johnson	73-69-68-70-280	69,600.00	59.	Mark Wilson	71-75-68-75-289	13,200.00
23.	Sergio Garcia	69-73-69-70-281	51,900.00		Jose Coceres	74-72-69-74-289	13,200.00
	Jim Furyk	70-69-71-71-281	51,900.00		Steve Lowery	68-75-73-73-289	13,200.00
	Bo Van Pelt	74-72-70-65-281	51,900.00	62.	Charl Schwartzel	70-74-72-74-290	12,780.00
	Ted Purdy	68-69-72-72-281	51,900.00		Corey Pavin	70-73-75-72-290	12,780.00
	Nick O'Hern	65-74-69-73-281	51,900.00		Johan Edfors	70-72-76-72-290	12,780.00
	Bubba Watson	66-68-73-74-281	51,900.00		Bart Bryant	73-72-75-70-290	12,780.00
29.	Boo Weekley	69-69-72-72-282	41,700.00	66.	Todd Hamilton	75-71-75-70-291	12,480.00
	Steve Marino	73-71-66-72-282	41,700.00	67.	Mark Hensby	71-71-73-77-292	12,360.00
31.	Camilo Villegas	69-71-72-71-283	36,375.00	68.	Shaun Micheel	74-69-77-73-293	12,240.00
	Carl Pettersson	68-75-70-70-283	36,375.00	69.	Fred Lickliter II	75-70-72-77-294	12,120.00
	Paul Casey	72-69-70-72-283	36,375.00	70.	Billy Andrade	74-69-78-75-296	12,000.00
	Trevor Immelman	72-67-70-74-283	36,375.00	71.	Paul Azinger	74-71-76-77-298	11,880.00
35.	Mark Calcavecchia	70-70-72-72-284	28,950.00				
	Robert Garrigus	69-74-70-71-284	28,950.00				
	D.J. Trahan	69-71-71-73-284	28,950.00				

Did Not Qualify

Steve Flesch 72-75, Robert Allenby 71-76, J.B. Holmes 75-72, John Rollins 73-74, Mathias Gronberg 74-73, Jesper Parnevik 75-72, Steve Stricker 72-75, Pat Perez 76-72, John Mallinger 75-73, Peter Lonard 72-76, Chris Couch 72-76, Tommy Armour III 71-77, Brandt Snedeker 74-74, Doug LaBelle II 74-74, Shigeki Maruyama 77-72, Mike Weir 74-75, Cliff Kresge 70-79, Eric Axley 75-74, Brad Faxon 74-75, Chris DiMarco 74-75, George McNeill 74-75, Y.E. Yang 74-76, A-Richie Ramsey 77-73, Jonathan Byrd 70-80, Jose Maria Olazabal 74-77, Kyle Reifers 76-75, Jeev M. Singh 76-76, Greg Owen 74-78, Brett Wetterich 77-76, Davis Love III 75-81, Charles Howell III 69-73-80-WD, Jason Bohn 72-71-WD, Ian Poulter 70-78-DQ, Lucas Glover WD, Phil Mickelson WD, Zach Johnson WD.



Round 1

The threat of lightning suspended play late Thursday and kept left-hander Steve Flesch from finishing his final hole, but when he did Friday morning, he had a one-stroke lead at 6-under-par 66.

Not coincidentally, Flesch was one of only nine players in the field who did not hit into a greenside bunker. The bunkers were the talk of the locker room after Jack Nicklaus received permission from the PGA Tour to rake furrows into the sand to make them more penal and make players think twice about trying to fly them in the fairway or aim for them next to par-5 greens.

"If you talk to the players, they're probably 98 percent against (the change) right now," said Slugger White, the PGA Tour's on-site tournament director.

The consensus among the players was the furrows took skill out of playing sand shots.

"You're either lucky or unlucky (with your lie),"
Ernie Els said. "If you're unlucky, you've got no shot,
basically. I don't care how good a bunker player you
are, you've got no shot.

"I guess that's what they want to do."

Round 2

More than an inch of rain in about a 20-hour span from Thursday night to Friday afternoon soaked the finish of the first round and suspended the second less than 2 1/2 hours after it started. When it finally ended Saturday afternoon, Carl Pettersson (67) had a one-stroke lead at 8-under 136.

Pettersson birdied five holes, saved par on five others and putted only 24 times in his second round, which he completed before play was suspended Friday night.

"I think I like the soft conditions," Pettersson said.
"You don't have to think as much. You can kind of fly it to the pin, and it's easy to keep it in the fairway."

Round 3

The finish of the second round delayed the start of the third until 1:30 p.m., and a lightning suspension just before 8 p.m. prevented the field from completing play on schedule for the third straight day.

Pettersson (69) did not play his last three holes until Sunday morning and, at 11-under 205, increased his lead to two strokes.

"I played very similar to the way I played (the second round). I just kept it rolling, just hitting it good," said Pettersson, who had only one bogey, giving him two in three rounds.

The third-round scoring average was the highest of the week (73.24) as sunny, breezy weather gave players another variable to consider besides the furrowed bunkers.

Round 4

Play was suspended for the fourth consecutive round, but for only 32 minutes by a threat of lightning. It did nothing to stop Pettersson's methodical march to his second PGA Tour victory.

Ensconced during the delay in a "safe house" next to the 11th fairway, leading by three strokes after he had chipped in for birdle from 35 feet at the hole, Pettersson had nothing to do but think about what was to come over the last seven holes.

"I knew where I stood," he said. "Your mind plays so many funny games, and it's hard not to think ahead. I just kept telling myself to keep it going and play golf and see what happens."

Pettersson, 28, who started the final round with a two-shot lead, never led by less as he closed with a 71 for a 12-under 276 and a two-stroke win.

"I saw virtually every shot on television, and Carl definitely played the best golf," said Tournament host Jack Nicklaus, who spent the afternoon in the CBS broadcast booth. "I think there were some spectacular shots by other guys, but he was just Steady Eddie."

It was the highest winning score in the Memorial in 16 years, and the field averaged more than 73 strokes for the four rounds for only the second time in that span. The furrowed bunkers received some of the credit.

The result, 1993 Memorial winner Paul Azinger said, was "the best ball strikers rising to the top. You have to avoid the bunkers and make some putts."

Pettersson one-putted nine greens in the final round and 33 for the week. He led the field in putting and scrambling and ranked fourth in sand saves.

"I think we accomplished what we tried to do," Nicklaus said, referring to the furrowed bunkers.

Stats Leaders

Driving distance: Bubba Watson (303.1)
Fairways hit: Billy Mayfair, Kirk Triplett (51/56)
Greens in regulation: Adam Scott (57/72)
Scrambling: Carl Pettersson (18/24)

Putts per round: Carl Pettersson, Brett Wetterich

(26.25)

Dates: June 1-4 **Purse:** \$5,750,000 **Par:** 36-36—72 **Yardage:** 7,300

Leaders

First round - Steve Flesch 66; Sean O'Hair 67.

Second round - Carl Pettersson 136; O'Hair, Adam Scott 137.

Third round - Pettersson 205; Woody Austin 207; Zach Johnson 208; Phil Mickelson 209; Scott 210.


Cut – 75 players from a starting field of 106 at 4-over-par 148 or better.

Weather – Thursday: Sunny most of the day with temperatures in the mid-80s. A threat of lightning suspended play at 5:32 p.m. and play was called for the day at 6:35 p.m. with 30 players on the course. **Friday:** Unplayable conditions caused by heavy rain suspended the second round from 10:25-4:34 p.m. (6 hours, 9 minutes), and the round was suspended by darkness at 8:48 p.m. with 70 players on the course. **Saturday:** Second round was completed at 12:53 p.m. and third round began at 1:30 p.m. with temperatures in the mid-70s. A threat of lightning suspended play for the day at 7:55 p.m. with 24 players on the course. **Sunday:** Mostly cloudy with temperatures in the mid-60s. Play was suspended from 4:03-4:35 p.m. (32 minutes) because of lightning in the area.

1.	Carl Pettersson	69-67-69-71-276		38.	Bob Tway	74-74-73-70-291	25,300.00
2.	Brett Wetterich	69-69-73-67-278	506,000.00		Heath Slocum	74-71-74-72-291	25,300.00
	Zach Johnson	70-68-70-70-278	506,000.00		Jason Bohn	73-72-74-72-291	25,300.00
4.	Brandt Jobe	70-68-74-67-279	237,666.67		Vijay Singh	74-71-72-74-291	25,300.00
	Adam Scott	71-66-73-69-279	237,666.67	42.	Joey Sindelar	73-75-72-72-292	20,700.00
_	Phil Mickelson	69-70-70-70-279	237,666.66		Mark Calcavecchia	71-71-79-71-292	20,700.00
7.	Vaughn Taylor	70-72-70-68-280	179,208.34		Mike Weir	71-71-74-76-292	20,700.00
	Trevor Immelman	72-70-69-69-280	179,208.33		Greg Owen	70-75-70-77-292	20,700.00
40	Woody Austin	71-69-67-73-280	179,208.33	46.	David Howell	69-70-83-71-293	15,640.00
10.	Paul Azinger	73-71-70-67-281	155,250.00		Billy Mayfair	70-72-78-73-293	15,640.00
11.	Jose Maria Olazabal	74-69-71-68-282	143,750.00		Brad Faxon	73-72-74-74-293	15,640.00
12.	Stewart Cink	69-74-70-70-283	126,500.00		Duffy Waldorf	73-72-73-75-293	15,640.00
	Sean O'Hair	67-70-74-72-283	126,500.00		Bo Van Pelt	70-72-73-78-293	15,640.00
14.	Tim Petrovic	74-68-72-70-284	100,625.00		Joe Durant	75-70-70-78-293	15,640.00
	Craig Parry	69-72-73-70-284	100,625.00	52.	Scott Verplank	73-75-74-72-294	13,409.00
	Justin Rose	75-71-67-71-284	100,625.00		J.L. Lewis	74-74-72-74-294	13,409.00
	Ted Purdy	69-75-69-71-284	100,625.00		Jonathan Kaye	74-73-71-76-294	13,409.00
18.	Mark Brooks	70-71-79-66-286	63,077.50		Richard S. Johnson	73-71-73-77-294	13,409.00
	Sergio Garcia	69-74-74-69-286	63,077.50		Chris DiMarco	72-71-73-78-294	13,409.00
	Bart Bryant	70-75-71-70-286	63,077.50	57.	Jeff Sluman	76-72-76-71-295	12,765.00
	Jim Furyk	73-71-72-70-286	63,077.50		Brett Quigley	74-71-78-72-295	12,765.00
	Kirk Triplett	73-70-73-70-286	63,077.50		Peter Lonard	75-72-76-72-295	12,765.00
	Tim Clark	69-69-75-73-286	63,077.50		Jeff Brehaut	71-75-75-74-295	12,765.00
	Rory Sabbatini	74-68-71-73-286	63,077.50		Jerry Kelly	69-72-75-79-295	12,765.00
	Paul Casey	70-73-70-73-286	63,077.50	62.	Charl Schwartzel	71-75-80-70-296	12,247.50
	Robert Gamez	70-74-68-74-286	63,077.50		John Rollins	73-72-77-74-296	12,247.50
	Rod Pampling	72-73-66-75-286	63,077.50		Retief Goosen	74-72-75-75-296	12,247.50
28.	Stuart Appleby	69-71-74-73-287	42,550.00		K.J. Choi	71-76-73-76-296	12,247.50
29.	Davis Love III	69-73-77-69-288	39,962.50	66.	Ben Curtis	74-74-76-73-297	11,902.50
	Jay Haas	72-71-72-73-288	39,962.50		Aaron Baddeley	73-73-72-79-297	11,902.50
31.	Nick Price	69-74-74-72-289	35,650.00	68.	Steve Flesch	66-72-85-75-298	11,500.00
	Ryan Moore	71-71-74-73-289	35,650.00		Nathan Green	74-72-78-74-298	11,500.00
	Geoff Ogilvy	70-72-74-73-289	35,650.00		Tim Herron	70-71-81-76-298	11,500.00
34.	lan Poulter	73-71-79-67-290	30,331.25		Ben Crane	73-70-76-79-298	11,500.00
	Bubba Watson	72-70-77-71-290	30,331.25		Ernie Els	74-70-73-81-298	11,500.00
	Shaun Micheel	71-69-75-75-290	30,331.25	73.	Kevin Stadler	74-73-78-74-299	11,155.00
	J.J. Henry	70-69-75-76-290	30,331.25	74.	David Duval	71-76-73-82-302	11,040.00

Did Not Qualify

Wes Short Jr. 79-70, Charles Howell III 74-75, Tom Pernice Jr. 73-76, John Cook 74-75, Fred Couples 69-80, Jeff Maggert 73-76, Mark Hensby 77-72, Steve Jones 73-76, Jason Gore 77-72, Jesper Parnevik 76-73, Bill Haas 78-72, Todd Hamilton 75-75, Ryan Palmer 77-74, Billy Andrade 72-80, Keiichiro Fukabori 77-75, Stephen Ames 73-79, Dean Wilson 80-73, Camilo Villegas 77-76, Lucas Glover 75-79, A-Edoardo Molinari 77-77, Mark O'Meara 74-83, J.B. Holmes 75-83, Joe Ogilvie 76-82, Kevin Hall 79-79, Pat Perez 79-81, Rich Beem 83-78, Robert Allenby 71-74-WD, Shigeki Maruyama 73-WD, Chris Couch 76-WD, John Daly 80-WD, Steve Lowery 75-WD, Thomas Levet 76-WD.



Round 1

Jeff Sluman, 47 years old and playing on a sponsor's exemption, took advantage of calmer conditions late in the day and matched his best score in the Memorial with a bogey-free, 7-under-par 65 to take a one-stroke lead over Rory Sabbatini.

Eight others were only two strokes off the pace as Muirfield Village surrendered 27 scores in the 60s and 47 under par. Golfers credited the course's newly dethatched fairways with increasing the roll and distance on their tee shots, which left them shorter approaches to the greens.

Sluman needed only 24 putts to complete his round after changing to a claw-like putting grip a few weeks earlier.

"It's been delightful to putt again like you feel like you're a kid, getting all the balls to the hole," Sluman said. "It really does open and expand your game in that respect. You're not as concerned about if you miss a green you've got to chip it to this close to make it."

Round 2

Sluman did not capitalize on as many scoring chances as he did a day earlier, but his 71 for an 8-under 136 total enabled him to maintain a one-stroke lead over a group of five that included three-time Memorial winner Ti

Woods (68) had a share of the lead until he bogeyed his next-to-last hole, No.17.

"Kind of nice to play the weekend," he joked after making his first cut since his PGA Tour-record streak of 142 consecutive cuts made ended three weeks earlier at the Byron Nelson Classic.

Twenty-four players were bunched within four shots of the lead, and 51 were under par, as the field averaged par or better in each of the first two rounds of the Memorial for the first time. But it was not necessarily as easy as it looked.

""There were some pretty dicey" pin positions, said Kenny Perry, who could not sustain an early run up the leader board. "You had to pay attention to what you were doing or you could make a big number in a hurry."

Jack Nicklaus shot 75-77 and missed the cut in the last of his 30 Memorials.

"I had tears in my eyes all day," he said.

Round 3

David Toms (64 with an ace at No.4), Fred Couples (66), Bart Bryant (66) and Sluman (68) shared a one-stroke lead at 12-under 204.

It was the largest knot of players tied for the 54-hole lead in Tournament history, and the first time since 1982 that multiple players shared the third-round lead. Ten more golfers were within four strokes of the lead, and 54 in all were under par, as the field averaged under par for the second straight day.

"We've had perfect weather and the absence of wind, and the greens aren't as firm as I think they'd probably like them to be," Sluman said. "So the golf course is playing a little shorter and the guys are driving it in the fairway.

"Wind and firm greens really make a tremendous difference, and we really haven't had that this week."

Round 4

Bryant, 80th in the world ranking and the only one of the third-round co-leaders without a major championship on his resume, beat them and everyone else with a closing 68 and a16-under 272 total that left him one stroke better than Couples (69).

"It's beyond explanation to me how this happened," Bryant, 42, said after surviving the pressure in muggy, 90-degree heat.

It was the second PGA Tour victory in nine months for Bryant, whose win in the Valero Texas Open the previous September came 13 years after his rookie year on the tour.

"Other people around me believed more than I did that it would happen," he said. "There's always been a seed of doubt in my mind that this would happen."

Couples led Bryant by one stroke with three holes to play, but they exchanged positions after Couples bogeyed No.16 and Bryant birdied 17.

Bryant's tee shot at 18 bounced left and inside the hazard line. But after a penalty drop, he reached the green with a 6-iron and made a 14 1/2-foot putt to save par and preserve his one-stroke advantage.

"I was hoping to make the putt, but I can't say I was really trying to make it," Bryant said.. I was trying to lag it down there. I knew (where) Freddie was and I didn't want to do anything crazy and leave myself a 4-footer coming back. Luckily, it had just the right line."

Couples, playing behind Bryant, missed a tying birdie putt of 11 feet at No.17, then missed the green with his approach to 18 and failed to hole his chip shot to force a playoff.

Stats Leaders

Driving distance: Tiger Woods (320.6) **Fairways hit:** Bart Bryant, Billy Mayfair (47/56) **Greens in regulation:** Fred Couples (60/72)

Scrambling: K.J. Choi (23/30)

Putts per round: K.J. Choi, Richard Green (26.25)

Dates: June 2-5 Purse: \$5,500,000 Par: 36-36—72 Yardage: 7,300

Leaders

First round - Jeff Sluman 65; Rory Sabbatini 66.

Second round – Sluman 136; Lucas Glover, Nick O'Hern, Jonathan Kaye, Harrison Frazar, Tiger Woods 137. **Third round** – Sluman, David Toms, Fred Couples, Bart Bryant 204; Woody Austin, Kaye 205; Peter Lonard 206.

Cut - 79 players from a starting field of 105 at 2-over-par 146 or better.

Weather – Thursday: Cloudy with periods of light rain and temperatures in the mid-60s. **Friday:** Cloudy and more humid with temperatures reaching the high 70s. **Saturday:** Mostly sunny and humid with temperatures in the mid-80s. **Sunday:** Mostly sunny and not as humid with temperatures in the high 80s.

1. 2. 3.	Bart Bryant Fred Couples Bo Van Pelt Tiger Woods Jeff Sluman Nick O'Hern	69-69-66-68-272 71-67-66-69-273 67-72-69-68-276 69-68-71-68-276 65-71-68-72-276 67-70-70-70-277	\$990,000.00 594,000.00 286,000.00 286,000.00 286,000.00 191,125.00	45.	Phillip Price Alex Cejka Jesper Parnevik Tim Herron Kevin Na Ernie Els	70-72-72-73-287 69-71-73-74-287 71-74-68-74-287 68-70-79-71-288 73-69-74-72-288 73-71-72-72-288	22,000.00 22,000.00 22,000.00 15,415.72 15,415.72 15,415.72
8.	Jonathan Kaye Lucas Glover K. J. Choi Jim Furyk	67-70-68-72-277 67-70-73-68-278 69-72-69-68-278 73-73-64-68-278	191,125.00 148,500.00 148,500.00 148,500.00		Jose Maria Olazabal Stewart Cink Arjun Atwal Sean O'Hair	70-74-71-73-288 69-69-76-74-288 71-72-71-74-288 69-73-69-77-288	15,415.71 15,415.71 15,415.71 15,415.71
13.	Richard Green David Toms Scott Verplank Woody Austin	67-72-69-70-278 70-70-64-74-278 75-66-67-71-279 67-73-65-74-279	148,500.00 148,500.00 110,000.00 110,000.00	52.	Chris DiMarco Trevor Immelman Carlos Franco Robert Allenby	74-69-73-73-289 70-74-72-73-289 69-73-73-74-289 71-74-70-74-289	12,826.00 12,826.00 12,826.00 12,826.00
15.	Jerry Kelly Rory Sabbatini	70-71-69-70-280 66-74-69-71-280	96,250.00 96,250.00	57.		67-73-68-81-289 72-73-71-74-290	12,826.00 12,265.00
17.	Greg Owen Fredrik Jacobson Peter Lonard	76-68-67-71-282 71-73-65-73-282 71-68-67-76-282	79,750.00 79,750.00 79,750.00		Mark Hensby Dudley Hart Shigeki Maruyama	74-72-69-75-290 72-68-71-79-290 73-72-72-73-290	12,265.00 12,265.00 12,265.00
21.	Geoff Ogilvy Brad Faxon Stephen Leaney	70-71-66-75-282 74-72-67-70-283 71-70-70-72-283	79,750.00 61,600.00 61,600.00	61.	Patrick Sheehan Charles Howell III Joe Ogilvie	72-70-77-72-291 77-69-73-72-291 67-74-77-73-291	11,715.00 11,715.00 11,715.00
24.	Jay Haas Tom Pernice, Jr. Kirk Triplett	69-70-71-73-283 72-72-72-68-284 74-69-71-70-284	61,600.00 44,550.00 44,550.00		Corey Pavin Paul Sheehan Scott McCarron	73-71-73-74-291 73-71-73-74-291 71-72-72-76-291	11,715.00 11,715.00 11,715.00
	Kenny Perry Vaughn Taylor Billy Andrade	69-72-71-72-284 72-70-70-72-284 69-71-71-73-284	44,550.00 44,550.00 44,550.00	67.	Stuart Appleby Brandt Jobe Tim Petrovic	76-70-74-72-292 75-71-74-72-292 72-74-73-73-292	11,055.00 11,055.00 11,055.00
30.	Harrison Frazar Ian Poulter Joey Sindelar Chad Campbell	69-68-73-74-284 68-72-73-72-285 72-70-71-72-285 74-70-68-73-285	44,550.00 34,925.00 34,925.00 34,925.00	73.	Peter Jacobsen Mark O'Meara Bill Haas Euan Walters	73-69-74-76-292 70-70-73-79-292 70-76-66-80-292 76-70-74-73-293	11,055.00 11,055.00 11,055.00 10.615.00
34.	Stephen Ames Zach Johnson Duffy Waldorf	70-73-68-74-285 73-68-75-70-286 72-70-73-71-286	34,925.00 28,380.00 28,380.00	75.	Rod Pampling Thomas Levet Justin Rose	70-72-73-78-293 74-70-76-74-294 72-72-75-75-294	10,615.00 10,395.00 10,395.00
39.	Carl Pettersson Steve Flesch Billy Mayfair Craig Parry Briny Baird Ryan Palmer	73-69-70-74-286 69-69-73-75-286 72-70-68-76-286 69-74-77-67-287 71-73-73-70-287 69-72-74-72-287	28,380.00 28,380.00 28,380.00 22,000.00 22,000.00 22,000.00	77. 78. 79.	Paul Azinger Steve Lowery Bob Sowards	72-72-71-80-295 70-75-74-77-296 73-73-74-77-297	10,230.00 10,120.00 10,010.00

Did Not Qualify

Jonathan Byrd 75-72, John Daly 76-71, Todd Hamilton 69-78, Kevin Stadler 75-72, Skip Kendall 72-75, Mark Calcavecchia 73-74, Steve Jones 75-72, Shaun Micheel 74-73, David Edwards 75-73, Bernhard Langer 74-74, Toru Taniguchi 75-73, Ted Purdy 75-74, James Driscoll 76-73, Fred Funk 78-72, Brett Quigley 78-72, Aaron Baddeley 76-74, Rich Beem 72-78, Frank Lickliter II 77-73, Vijay Singh 77-74, Davis Love III 78-73, Craig Perks 80-71, Pat Perez 75-76, Mike Weir 76-75, Arron Oberholser 77-75, Jack Nicklaus 75-77, Ben Curtis 78-77.



Round 1

Ben Curtis, who grew up 12 miles north of Muirfield Village, in Ostrander, and Ernie Els shared the lead at 4-under-par 68, the highest score to lead the first round since 1990.

After toughening the course in 2003 with recontoured greens and a redesigned 17th hole, Tournament host Jack Nicklaus added four deep bunkers to the right side of No.18 this year to persuade even the longest hitters to play the closing dogleg the way Nicklaus intended for it to be played, with a mid- to long-iron second shot into the green.

Fast greens and tucked pins also played into a first-round scoring average of 73.133, the fifth straight round in which the field failed to break par.

"It's always been a bomber's paradise here, but you've got to have some killer short game," said former Memorial winner Paul Azinger (69), one of eight who finished a stroke out of the lead. "There are no fluke winners here. There's a reason you have a good list of champions. You've got guys who can play the game."

Round 2

Curtis was bogey-free for the second day in a row, shot 69 and kept a share of the lead at 7-under 137 with Justin Rose (67) and Stephen Ames (68).

Rose took advantage of being first off the tee by making five of his seven birdies on his first nine holes. He had the lead to himself before his drive at No.18 found one of the new bunkers right of the fairway. Forced to play the ball a foot below his feet, Rose left his second shot 50 yards short of the green and chunked his third into the front left bunker. On the green in four, he two-putted for double bogey.

Rose said the revamped hole demanded "the perfect tee shot. There's no bailout. The wind today was off the left, so it made the fairway play even narrower."

Curtis and Ames birdied the same hole later to tie

Round 3

Els shot 66 for a 12-under 204 total and a two-stroke lead, but moving among his closest pursuers with one round remaining were former Memorial winners Fred Couples (68–206) and Tiger Woods (67–207).

Couples was tied for second with Rose (69) and K.J. Choi (68). Woods was a stroke behind them with Ames (70), the top-ranked player on the PGA Tour in the all-around statistic.

Els hit 15 greens in regulation and was bogey-free. "He attacked the course today," said Couples, Els' playing partner. "He started out hitting driver and never let up. He went after it. He had a couple of breaks, but it was an easy 66."

Round 4

Els one-putted 11 of his last 14 holes and shot a second straight 66 to win the title at 18-under 270. He finished four strokes ahead of Couples (68) and six better than the third-place Woods (69).

The 72-hole score was the fourth-lowest in Memorial history, chiefly because Els needed only 100 putts, one fewer than the previous record by Andrew Magee in 2000.

"My putter definitely won me the golf tournament," said Els, 34. "I don't think I've had a putting week like this maybe since Oakmont when I won (the 1994 U.S. Open) there. I made everything inside 10 feet that week. I felt the same this week."

Couples, who began the final round two strokes off Els' lead and was paired with him, held the lead for one hole after Els lost his lead on the first four holes. Couples was within one stroke with six holes to play, after birdies at Nos.11 and 12, but could not withstand Els' work with the putter.

Els, who had righted himself earlier with birdies at Nos.5 and 7, fended off Couples again with an 8-foot, par-saving putt at No.12 and a birdie putt of 31 feet at 13. He led by at least two strokes the rest of the way.

"Freddie was really coming on strong," Els said. "I thought he was going to run out of steam at his age (44), but he kept coming."

"The up-and-down at 12, the bomb on 13 . . . he was great," Couples said. "There weren't many 66s being shot out there this week, and he shot two on the weekend. That's fantastic stuff."

Woods made an early run by playing the front nine 3 under par but couldn't sustain that pace on the back, where he repeatedly put himself in trouble and needed spectacular recovery shots just to stay in place. He played the back nine in even par.

"I put up 3 (under) on the front, and if I shot 3 (under) on the back, I thought it might force it to a playoff or win it outright," Woods said. "But Ernie was playing too well for that."

Stats Leaders

Driving distance: John Daly (306.8)

Fairways hit: John Cook, Ted Purdy (49/56) Greens in regulation: Retief Goosen (55/72)

Scrambling: Ernie Els (23/28) Putts per round: Ernie Els (25)

Dates: June 3-6 Purse: \$5,250,000 Par: 36-36—72 Yardage: 7,265

Leaders

First round – Ernie Els, Ben Curtis 68; Paul Azinger, Lee Janzen, Stephen Ames, Zach Johnson, Todd Hamilton, Fred Couples, John Rollins, Arron Oberholser 69.

Second round - Curtis, Ames, Justin Rose 137; Els, Couples, K.J. Choi 138; Todd Hamilton 139; Tiger Woods 140.

Third round - Els 204; Couples, Choi, Rose 206; Woods, Ames 207; Perry, Curtis 210.


Cut - 76 players from a starting field of 105 at 4-over-par 148 or better.

Weather – Thursday: Partly cloudy with temperatures reaching the mid-70s. **Friday:** Sunny and breezy with temperatures in the high 60s and low 70s. **Saturday:** Mostly cloudy with temperatures remaining in the high 60s and low 70s. **Sunday:** Partly cloudy with temperatures in the mid-70s.

1.	Ernie Els	68-70-66-66-270	\$945,000.00	40.	Rich Beem	71-71-72-75-289	19,950.00
2.	Fred Couples	69-69-68-68-274	567,000.00		Stewart Cink	70-74-75-70-289	19,950.00
3.	Tiger Woods	72-68-67-69-276	357,000.00		Tim Clark	73-75-69-72-289	19,950.00
4.	Justin Rose	70-67-69-71-277	252,000.00		Padraig Harrington	71-74-74-70-289	19,950.00
5.	K.J. Choi	71-67-68-72-278	210,000.00		Tim Petrovic	75-69-71-74-289	19,950.00
6.	Stephen Ames	69-68-70-72-279	182,437.50		John Rollins	69-74-74-72-289	19,950.00
	Kenny Perry	72-72-66-69-279	182,437.50	46.	Mark Hensby	74-74-73-69-290	14,553.00
8.	Ben Curtis	68-69-73-72-282	152,250.00		Trevor Immelman	73-73-69-75-290	14,553.00
	Retief Goosen	70-72-69-71-282	152,250.00		Shigeki Maruyama	71-71-76-72-290	14,553.00
	Jay Haas	70-72-69-71-282	152,250.00		Len Mattiace	70-73-73-74-290	14,553.00
11.	John Daly	72-69-73-69-283	111,300.00		Jesper Parnevik	75-71-74-70-290	14,553.00
	Stephen Leaney	71-71-71-70-283	111,300.00	51.	Briny Baird	76-69-71-75-291	12,521.25
	J.L. Lewis	70-72-70-71-283	111,300.00		Niclas Fasth	75-70-73-73-291	12,521.25
	Peter Lonard	71-73-70-69-283	111,300.00		Jeff Maggert	73-69-76-73-291	12,521.25
	Rory Sabbatini	71-71-71-70-283	111,300.00		Nick Price	74-73-72-72-291	12,521.25
16.	Jerry Kelly	74-70-70-70-284	84,000.00	55.	Tommy Armour III	72-72-72-76-292	11,812.50
	Davis Love III	70-73-72-69-284	84,000.00		Keiichiro Fukabori	72-74-74-72-292	11,812.50
	Tom Pernice, Jr.	73-71-71-69-284	84,000.00		Skip Kendall	77-71-69-75-292	11,812.50
19.	John Cook	71-74-71-69-285	65,887.50		Rocco Mediate	71-73-73-75-292	11,812.50
	Brad Faxon	72-74-71-68-285	65,887.50		Arron Oberholser	69-74-72-77-292	11,812.50
	Tim Herron	76-71-66-72-285	65,887.50		Brenden Pappas	73-74-72-73-292	11,812.50
	Scott McCarron	72-69-75-69-285	65,887.50	61.	Hunter Mahan	74-70-75-74-293	11,445.00
23.	Harrison Frazar	73-72-69-72-286	54,600.00	62.	Mark Calcavecchia	74-72-73-75-294	11,340.00
24.	Chad Campbell	72-73-74-68-287	39,725.00	63.	Billy Andrade	71-73-75-76-295	11,130.00
	Chris DiMarco	71-74-72-70-287	39,725.00		Stuart Appleby	73-74-70-78-295	11,130.00
	Dan Forsman	73-73-67-74-287	39,725.00		Jack Nicklaus	74-73-77-71-295	11,130.00
	Sergio Garcia	73-69-72-73-287	39,725.00	66.	Woody Austin	73-74-78-72-297	10,815.00
	Zach Johnson	69-73-70-75-287	39,725.00		Paul Azinger	69-74-78-76-297	10,815.00
	Tom Lehman	74-69-73-71-287	39,725.00		Craig Parry	71-72-79-75-297	10,815.00
	Geoff Ogilvy	74-68-71-74-287	39,725.00	69.	Aaron Baddeley	74-74-78-72-298	10,552.50
	Ted Purdy	74-70-72-71-287	39,725.00		Shaun Micheel	73-73-80-72-298	10,552.50
	Vijay Singh	73-72-71-71-287	39,725.00	71.	Frank Lickliter II	71-75-73-80-299	10,342.50
33.	Robert Allenby	74-74-74-66-288	27,150.00		Corey Pavin	71-75-76-77-299	10,342.50
	Steve Flesch	72-73-72-71-288	27,150.00	73.	Thomas Bjorn	71-76-78-75-300	10,132.50
	Todd Hamilton	69-70-73-76-288	27,150.00		Darren Fichardt	70-78-74-78-300	10,132.50
	Lee Janzen	69-73-72-74-288	27,150.00	75.	Hirofumi Miyase	73-75-77-78-303	9,975.00
	Jeff Sluman	70-73-73-72-288	27,150.00		•		
	Kevin Sutherland	71-70-72-75-288	27,150.00				
	Hidemichi Tanaka	73-75-72-68-288	27,150.00				

Did Not Qualify

Joey Sindelar 76-73, Brandt Snedeker 75-74, Hank Kuehne 75-74, Charles Howell III 71-78, Rod Pampling 79-71, Fred Funk 75-75, Craig Perks 74-76, Jonathan Kaye 78-72, Robert Gamez 77-73, Luke Donald 78-72, Justin Leonard 74-76, Thongchai Jaidee 71-79, Joe Ogilvie 74-77, Mathias Gronberg 80-71, Heath Slocum 74-77, Alex Cejka 78-73, Bo Van Pelt 76-75, Nick Flanagan 78-73, Kirk Triplett 75-77, Ben Crane 78-75, Mark O'Meara 71-82, Arjun Atwal 77-76, Bob Tway 73-80, Lian-wei Zhang 77-77, Duffy Waldorf 76-80, Jonathan Byrd 80-76, Steve Elkington 75-73-WD, Dudley Hart 75-WD, David Edwards 81-WD, Andre Stolz 86-WD.



Round 1

Charles Howell III missed only two greens and matched the lowest first-round score in Memorial history with an 8-under 64 to take a one-stroke lead over Kenny Perry, the winner four days earlier at Colonial.

Recontoured but soft greens and a redesigned 17th hole were defenseless against the world's best golfers on a warm and windless day that favored long hitters.

"The ball was going forever," said three-time winner Tiger Woods, who shot 67. "With it being so hot and humid, some holes you can carry (the ball) 300 yards (in the air) with no problem."

Given the conditions, course designer and Tournament host Jack Nicklaus said, "you're going to have to put the pins in bunkers to make it any tougher."

Round 2

Perry birdied No.18 with a 30-foot, bladed sandwedge shot from just off the back of the green to shoot 68 and finish 11-under 133, one stroke better than Retief Goosen (67) and Lee Janzen (67).

"Everything that can go my way is going my way," said Perry, who, including his win at Colonial the previous week, was 30 under par for his previous 108 holes.

"The 4- or 5-footers that I need to make for par, I'm making right now to kind of keep the momentum and keep things going my way. Then I'll make a 20-footer for birdie. It just seems like the momentum holes that you need to do something to keep your run going, I have been able to take advantage of."

Perry extended his streak of bogey-free holes to 35, thanks in part to calm morning weather conditions. Swirling winds in the afternoon limited the final third of the field to five under-par rounds.

Round 3

Perry shot 70 for 13-under 203 and expanded his lead while battling wind gusts of more than 30 mph and a chill factor in the 40s. He extended his streak of bogey-free holes to 50 in a row before three-putting No.16.

Janzen (71) was two strokes behind Perry, but no one else was closer than five shots after a bitter day that reminded Tournament veterans of the second

round in 1979 and first round in 1990. Only 11 players broke par, and Jose Maria Olazabal's bogey-free 66 was the only score under 70.

"That was probably better than my 61 I shot last week at Colonial," Perry said of Olazabal's round. "I mean, the conditions were just brutal out there. It was so raw, the wind was blowing so hard, it was hard to choose clubs."

The field averaged 75.493 strokes, the highest for a Memorial round since 1990.

"There was such a premium on every golf shot you hit today," Perry said. "It was easy to flail one out there and the next thing you know, you're making a quick double. You had to be in the game for 18 holes."

Round 4

Six strokes ahead with six holes to play, Perry bogeyed five times but still finished two strokes ahead of Janzen and won not only his second Memorial but his second PGA Tour title in seven days.

Perry, whose first win at Muirfield Village Golf Club was in 1991, shot 72 for 13-under 275. Janzen (72) played the last six holes even par.

"Thank goodness he wasn't doing anything because he had plenty of chances to put some heat on me," said Perry

Janzen's best chance to apply some pressure came at No.8, where he holed a bunker shot for birdie to momentarily climb within three strokes of his playing partner. Perry faced a 7-foot par putt but drained it, and he doubled his lead over the next two holes with a foot-long birdie putt at No.9 and a Janzen bogey at the 10th.

Perry, 42, led for the last 45 holes of the Tournament. "I am mentally and physically exhausted," he said. "I've never been under this much strain for two weeks. I had a lot going through my head and I think I just got tired."

After starting the Memorial with a bogey, Perry bogeyed only twice more over his next 65 holes. With six holes to play in the final round, he was 17 under for the Tournament and 35 under for his previous 126 holes dating to the first day of the Colonial.

"Other than the last six holes, (he) played nearperfect golf," Janzen said. "It's great to watch a guy get on a roll like that and play like there is nothing in the way . . . just out there playing in his own world."

John Huston set a Memorial record in the final round with 19 putts, one more than the PGA Tour record for 18 holes.

Stats Leaders

Driving distance: John Daly (301.4)

Fairways hit: Stephen Leaney, Gene Sauers (49/56)

Greens in regulation: Chad Campbell (55/72)

Scrambling: Vijay Singh (20/25) Putts per round: Len Mattiace (26)

Dates: May 29-June 1 **Purse:** \$5,000,000 **Par:** 36-36—72 **Yardage:** 7,265

Leaders

First round – Charles Howell III 64; Kenny Perry 65; John Huston 66.

Second round – Perry 133; Retief Goosen, Lee Janzen 134; Vijay Singh, Spike McRoy, 136.

Third round – Perry 203; Janzen 205; Singh, Goosen, Jose Maria Olazabal 208.

Cut - 70 players from a starting field of 105 at 2-over-par 146 or better.

Weather – Thursday: Humid with temperatures reaching the high 70s and late-afternoon rain. Friday: Partly cloudy with temperatures rising into the 80s. Saturday: Rainy morning with temperatures in the 60s. Play was suspended from 11:14 a.m.-noon (46 minutes). Overcast in the afternoon with northwest winds 20-30 mph and temperatures dropping into the mid-50s. Sunday: Clear with northwest winds 15-20 mph and temperatures in the high 50s and low 60s.

1.	Kenny Perry	65-68-70-72-275	\$900,000.00		Carl Pettersson	70-70-77-75-292	25,250.00
2.	Lee Janzen	67-67-71-72-277	540,000.00		Bob Tway	69-72-74-77-292	25,250.00
3.	Mike Weir	72-70-71-65-278	340,000.00		Jeff Maggert	68-73-71-80-292	25,250.00
4.	Tiger Woods	67-71-76-65-279	220,000.00	40.	Hidemichi Tanaka	70-72-79-72-293	19,500.00
	Vijay Singh	67-69-72-71-279	220,000.00		lan Leggatt	70-76-74-73-293	19,500.00
6.	Stewart Cink	70-69-72-69-280	180,000.00		Steve Lowery	70-76-73-74-293	19,500.00
7.	Chad Campbell	67-70-74-70-281	161,250.00		Brad Faxon	67-77-74-75-293	19,500.00
	Retief Goosen	67-67-74-73-281	161,250.00		Gene Sauers	70-75-70-78-293	19,500.00
9.	Mark Calcavecchia	69-70-70-73-282	145,000.00	45.	Tim Petrovic	70-71-78-75-294	15,050.00
10.	Jose Maria Olazabal	73-69-66-75-283	135,000.00		Luke Donald	70-69-80-75-294	15,050.00
11.	Justin Leonard	71-69-76-69-285	120,000.00		Kevin Sutherland	73-71-73-77-294	15,050.00
	John Rollins	70-69-74-72-285	120,000.00		Mark O'Meara	76-69-72-77-294	15,050.00
13.	Jesper Parnevik	70-71-73-72-286	91,000.00	49.	Gary Nicklaus	69-75-77-74-295	12,800.00
	Padraig Harrington	70-71-73-72-286	91,000.00		David Gossett	72-74-75-74-295	12,800.00
	Robert Gamez	70-68-75-73-286	91,000.00	51.	Dudley Hart	69-72-76-79-296	12,300.00
	K.J. Choi	70-70-73-73-286	91,000.00	52.	Tim Clark	74-72-79-72-297	11,725.00
	Ernie Els	73-70-70-73-286	91,000.00		Billy Andrade	69-75-79-74-297	11,725.00
18.	John Huston	66-74-78-69-287	70,000.00		Len Mattiace	70-72-80-75-297	11,725.00
	Stuart Appleby	71-71-76-69-287	70,000.00		David Peoples	77-68-77-75-297	11,725.00
	Jeff Sluman	70-72-72-73-287	70,000.00	56.	John Daly	68-73-83-74-298	11,350.00
21.	Peter Lonard	72-72-75-69-288	56,000.00		Craig Perks	70-72-76-80-298	11,350.00
	Jay Haas	75-69-71-73-288	56,000.00	58.	Jerry Kelly	70-72-84-73-299	11,050.00
	Ben Crane	73-68-73-74-288	56,000.00		Bob Burns	75-68-82-74-299	11,050.00
24.	Tim Herron	72-68-77-72-289	44,000.00		Keith Fergus	69-76-79-75-299	11,050.00
	Shigeki Maruyama	69-75-72-73-289	44,000.00		Peter O'Malley	72-71-76-80-299	11,050.00
	Jim Furyk	68-70-75-76-289	44,000.00	62.	Frank Lickliter II	72-72-81-75-300	10,750.00
27.	Charles Howell III	64-74-77-75-290	37,750.00		Woody Austin	68-74-76-82-300	10,750.00
	Jay Williamson	73-73-70-74-290	37,750.00	64.	David Duval	73-72-78-78-301	10,550.00
29.	Spike McRoy	68-68-84-71-291	32,500.00		Jonathan Kaye	73-73-76-79-301	10,550.00
	Adam Scott	67-72-79-73-291	32,500.00	66.	David Edwards	72-73-81-77-303	10,350.00
	Rory Sabbatini	71-71-75-74-291	32,500.00		Peter Jacobsen	73-71-80-79-303	10,350.00
	Jonathan Byrd	74-72-71-74-291	32,500.00	68.	Chris Smith	73-72-84-75-304	10,200.00
	Lee Westwood	72-68-75-76-291	32,500.00	69.	J.L. Lewis	77-69-85-76-307	10,100.00
34.	Glen Day	73-73-74-72-292	25,250.00				
	J.P. Hayes	73-72-73-74-292	25,250.00				
	Stephen Leaney	73-72-73-74-292	25,250.00				

Did Not Qualify

Briny Baird 77-70, Sergio Garcia 73-74, Scott McCarron 74-73, Craig Parry 75-72, Rod Pampling 74-73, Tom Lehman 74-73, Scott Verplank 69-78, Trevor Immelman 72-75, Scott Laycock 74-73, Stephen Ames 75-73, Joel Edwards 72-76, Paul Azinger 69-79, Pat Perez 74-74, Jack Nicklaus 76-72, Tom Pernice Jr. 75-73, Andy Miller 74-74, Jerry Pate 76-74, Geoff Ogilvy 78-72, Ben Curtis 74-76, David Smail 74-76, Matt Kuchar 76-75, Fred Funk 75-76, Harrison Frazar 74-77, Carlos Franco 78-74, Notah Begay Ill 71-82, Steve Flesch 76-77, Hank Kuchar 77-76, Matt Gogel 75-79, Bernhard Langer 79-75, Steve Allan 77-77, Mark Brooks 76-80, Alejandro Larrazabal 88-77, Brendan Pappas 68-76-WD, Rocco Mediate 73-WD, Robert Allenby 76-WD, Craig Stadler WD.



Round 1

Bob Tway birdied his first three holes, and four of his first five, and had only 24 putts on his way to a 7-under-par 65 and one-stroke lead on a fast course.

Tway, the 1989 Memorial winner but without a PGA Tour win in seven years, also had two birdies and an eagle on the back nine as he shot his best score in 18 appearances in the Tournament.

Tiger Woods (74), trying to become the first since 1930 to win the same PGA Tour event four years in a row, had 10 pars and a birdie through 11 holes before struggling to the finish. He bogeyed Nos.12 and 13, got one of the strokes back with a birdie at 15, then lost more ground with a three-putt double bogey from 30 feet at the 18th.

Woods was coming off a victory in Germany the previous weekend.

"I think it would be difficult to fly to Germany and win a tournament and fly back and play good," Tway said.

Round 2

Justin Leonard, winner of the 1992 U.S. Amateur at Muirfield Village, shot 65 for 10-under 134 and a one-stroke lead over Harrison Frazar (65), his former teammate at the University of Texas. Frazar cost himself a share of the lead with a three-putt bogey at No.18.

"We have always been good friends and we have always been extremely competitive with each other. And we push each other," Frazar said.

"I'm not trying to give myself any credit, but I saw that he was playing (well) out there and I bet that that had something to do with him seeing my name on the board.

"It's the same way when I see his name on the board. I want to try to get up there with him. We're always pulling for each other . . . but at the same time we want to beat each other's brains out."

A record 62 golfers broke par, and the field's scoring average (70.971) was the lowest in seven years.

Round 3

Tway missed only one fairway and two greens in windy conditions and shot a bogey-free 68 to take a one-stroke lead at 12-under 204.

Tway's 15-foot birdie putt at No.17 separated him from Leonard and Stewart Cink, each of whom squandered leads on the back nine. Cink (69) had a three-putt bogey at No.18 and Leonard (72) bogeys at 13 and 15.

Gusting winds prevented anyone from pulling away. Twenty golfers finished within six strokes of the lead, the tighest the leader board had been bunched after three rounds since 1995. Not among the 20 contenders was Woods (72), who was 12 strokes off the lead and out of reach of a fourth consecutive Memorial title.

Round 4

Five strokes off the lead and behind nine players at the start, Jim Furyk maneuvered through a final-round free-for-all with a 65 to finish 14-under 274 and win by two strokes.

It was the lowest closing score by a Memorial winner, and the five-stroke comeback in the final round tied David Edwards' record from 1992.

Seven players had at least a share of the lead in the final round. While Tway (73), Cink (73) and Leonard (74) retreated on the front nine, Furyk got in contention with birdies at Nos.8 and 9 and swept into the lead on the back nine with three birdies and an eagle in a span of five holes.

"I was really surprised by the time I got to the seventh green," said Furyk, 32. "I had made one birdie and a couple of good par saves . . . and I'm only three back. I'm looking at the board saying, 'Wow, I'm only three back, and there's a lot of golf to play.' It kind of gets you excited."

Furyk chipped in from 25 feet for birdie at No.12 to tie for the lead, made a 7-foot putt for birdie at 14 to regain a share, and holed a 30-foot bunker shot for eagle at 15 to take a two-shot lead. He expanded his lead to three with a 15-foot birdie putt at No.16. A bodey at 17 proved inconsequential.

The eagle at 15 was reminiscent of Paul Azinger's winning birdie out of the sand at No.18 in the 1993 Memorial.

"You don't want to miss that green to the right with the pin on the right. You wouldn't expect to get that one up-and-down a lot," Furyk said.

"I just happened to hit the right shot. I didn't land it too far on the green. . . . I couldn't really see the level of the green. The last thing I saw was . . . (the ball) was right on line with the pin. So I just waited for a reaction, and the fans went nuts."

Stats Leaders

Driving distance: Sergio Garcia (301.4)
Fairways hit: Olin Browne, Fred Funk (52/56)
Greens in regulation: David Gossett (59/72)

Scrambling: Jerry Kelly (16/20)

Putts per round: Billy Andrade, Rod Pampling (26.25)

Dates: May 23-26 **Purse:** \$4,500,000 **Par:** 36-36—72 **Yardage:** 7,224

Leaders

First round – Bob Tway 65; Stewart Cink 66; Stuart Appleby 67; Tom Lehman, Tom Pernice Jr. 68. Second round – Justin Leonard 134; Harrison Frazar 135; Tway, Cink, Vijay Singh 136. Third round – Tway 204; Cink 205; Leonard 206; John Cook, Shigeki Maruyama, Skip Kendall 207.


Cut - 75 players from a starting field of 105 at 2-over-par 146 or better.

Weather – Thursday: Mix of sun and clouds with temperatures reaching the mid-70s. **Friday:** Cloudy with temperatures in the low 60s and late-day rain. Play was suspended from 6:15-7:15 p.m. (1 hour) because of thunderstorms in the area. **Saturday:** Continued cool and rainy in the morning, partly cloudy with temperatures rising to the high 70s in the afternoon. **Sunday:** Overcast and cool in the morning, mostly sunny with temperatures reaching the high 60s in the afternoon.

		74 70 00 05 074	40.40.000.00				
1.	Jim Furyk	71-70-68-65-274	\$810,000.00		Peter Lonard	73-71-70-70-284	22,860.00
2.	John Cook	73-69-65-69-276	396,000.00		Len Mattiace	71-73-71-69-284	22,860.00
	David Peoples	69-74-65-68-276	396,000.00		Mike Weir	74-68-72-70-284	22,860.00
4.	David Duval	75-69-67-66-277	169,650.00	42.	Olin Browne	70-71-71-73-285	16,650.00
	Harrison Frazar	70-65-75-67-277	169,650.00		J.L. Lewis	75-70-68-72-285	16,650.00
	Shigeki Maruyama	74-66-67-70-277	169,650.00		Frank Lickliter II	69-72-70-74-285	16,650.00
	Vijay Singh	69-67-72-69-277	169,650.00	45.	Tim Herron	74-69-71-72-286	13,545.00
	Bob Tway	65-71-68-73-277	169,650.00		Steve Jones	74-70-68-74-286	13,545.00
9.	Billy Andrade	72-72-67-67-278	117,000.00		Billy Mayfair	71-72-72-71-286	13,545.00
	Stewart Cink	66-70-69-73-278	117,000.00		Tom Pernice, Jr.	68-73-72-73-286	13,545.00
	Jerry Kelly	71-71-68-68-278	117,000.00	49.	Glen Day	72-69-74-72-287	10,902.86
	Phil Mickelson	73-66-70-69-278	117,000.00		Joel Edwards	75-68-73-71-287	10,902.86
13.	Ernie Els	70-71-69-69-279	87,000.00		Rod Pampling	75-69-72-71-287	10,902.86
	Brad Faxon	71-69-70-69-279	87,000.00		Dennis Paulson	74-72-70-71-287	10,902.86
	John Rollins	72-69-68-70-279	87,000.00		Scott Verplank	72-68-74-73-287	10,902.86
16.	Tim Clark	77-64-68-71-280	72,000.00		Briny Baird	75-70-67-75-287	10,902.85
	Skip Kendall	73-66-68-73-280	72,000.00		Brett Quigley	71-71-68-77-287	10,902.85
	Justin Leonard	69-65-72-74-280	72,000.00	56.	Robert Damron	72-73-74-69-288	10,125.00
19.	Rocco Mediate	70-73-68-70-281	58,500.00		Andrew Magee	72-74-71-71-288	10,125.00
	Heath Slocum	73-66-69-73-281	58,500.00		Mark O'Meara	76-68-71-73-288	10,125.00
	Jeff Sluman	69-70-71-71-281	58,500.00		Chris Smith	75-69-71-73-288	10,125.00
22.	Fred Funk	72-70-69-71-282	43,200.00	60.	Jose Coceres	70-73-74-72-289	9,720.00
	John Huston	73-70-71-68-282	43,200.00		David Edwards	73-69-72-75-289	9,720.00
	Tom Lehman	68-73-71-70-282	43,200.00		Matt Gogel	73-73-71-72-289	9,720.00
	Craig Stadler	73-69-70-70-282	43,200.00		Carl Paulson	75-69-74-71-289	9,720.00
	Tiger Woods	74-70-72-66-282	43,200.00		Kenny Perry	74-68-74-73-289	9,720.00
27.	Robert Allenby	70-73-72-68-283	31,950.00	65.	Jay Don Blake	76-69-75-70-290	9,315.00
	Charles Howell III	70-76-67-70-283	31,950.00		Chad Campbell	76-69-72-73-290	9,315.00
	Steve Lowery	73-72-68-70-283	31,950.00		Geoff Ogilvy	75-70-72-73-290	9,315.00
	Jeff Maggert	72-67-74-70-283	31,950.00		Toru Taniguchi	74-68-75-73-290	9,315.00
	Corey Pavin	73-69-72-69-283	31,950.00	69.	Kevin Sutherland	73-71-71-77-292	9,090.00
32.	Stuart Appleby	67-73-71-73-284	22,860.00	70.	Garrett Willis	73-69-73-79-294	9,000.00
	Paul Azinger	73-68-69-74-284	22,860.00	71.	Jack Nicklaus	71-74-71-79-295	8,910.00
	Cameron Beckman	72-70-69-73-284	22,860.00	72.	Paul Stankowski	75-71-74-76-296	8,820.00
	K.J. Choi	71-74-71-68-284	22,860.00	73.	Sergio Garcia	75-70-77-75-297	8.730.00
	David Gossett	70-72-69-73-284	22,860.00	74.	Bubba Dickerson	74-72-78-76-300	8,640.00
	Lee Janzen	73-68-70-73-284	22,860.00	75.	Carlos Franco	74-71-78-79-302	8,550.00
	Matt Kuchar	74-72-67-71-284	22,860.00				

DId Not Qualify

David Berganio Jr. 74-73, David Frost 71-76, Ian Leggett 72-75, Craig Parry 76-71, Michael Hoey 76-71, Jay Haas 74-73, Franklin Langham 72-75, Jonathan Byrd 78-69, Joey Sindelar 75-72, Steve Flesch 73-75, Erik Compton 76-72, Jeff Julian 77-71, Scott Laycock 75-73, Chris Riley 72-76, Craig Perks 76-73, Brett Wetterich 78-71, Mike Hulbert 79-70, Pat Perez 79-71, Curtis Strange 75-75, Mark Calcavecchia 75-76, Per-Ulrik Johansson 73-78, J.J. Henry 75-76, Fred Couples 80-71, Bryce Molder 77-74, Gary Nicklaus 78-73, John Daly 81-71, Kaname Yokoo 77-75, Greg Chalmers 83-72, Roger Maltbie 84-78, Jesper Parnevik 77-WD.



Round 1

Scott Verplank and Chris Smith had seven birdies apiece and shot 6-under-par 66 in swirling winds to share the lead by one stroke.

Smith, a former Ohio State golfer, was playing in his first Memorial, was first off the tee, said he "had way too much adrenaline going" and hooked his drive into trees. But he recovered to par the hole.

"I think that's when I took my first breath, when I was walking off the first green," he said. "After that, I felt pretty good. It got me going. I birdied the second hole (from 10 feet) and then I was kind of off to the races."

Greens that had been rebuilt during the past five years produced putting surfaces that course designer Jack Nicklaus said were as fast as they had been in more than a decade.

Two-time defending champion Tiger Woods (68) more than made up for a double bogey on No.3 by eagling both par-5s on the back nine. He played the last eight holes 6 under par.

Round 2

Two days after delivering an emotional eulogy at a ceremony for his friend and Memorial honoree, the late Payne Stewart, Paul Azinger shot 67 for 9-under 135 and a one-stroke lead.

Azinger, the 1993 Memorial winner, had five consecutive birdies on Nos.13-17 and said he was "laser accurate" with his irons despite stiff winds that blew in behind a rainstorm. Three of the birdies, at 13, 16 and 17, came with the wind at his back.

The lift, clean and place rule was in effect after two morning storms dumped more than an inch of rain on the course. Play was suspended more than two hours after the second downpour.

Round 3

Azinger weathered two broken drivers and a series of weather suspensions to retain his one-stroke lead with a 69 and 12-under 204 total.

Azinger's driver head cracked while he warmed up before the round, and he accidentally snapped the shaft on its replacement while leaning on it at No.6. He then had to persevere through weather delays that

pushed his starting time to 4:51 p.m. and forced him to return to the course to play his final four holes Sunday morning.

"The conditions were really severe and I knew that bogeys were going to happen," Azinger said after completing play Saturday night. "I didn't get frustrated. I really just felt like I could not win the Tournament today, just plug along, you've got a long ways to go."

Golfers again were allowed to lift, clean and place their balls. Nevertheless, the field averaged more than a stroke above par in the soggy conditions.

Round 4

One stroke behind Azinger (74) at the start and going head-to-head with him in the final pairing, Woods took the lead with an eagle at No.5 and pulled away to a seven-stroke victory with a 66 for 17-under 271.

Woods, 25, became the first since Tom Watson in 1980 to win the same PGA Tour event three years in a row.

After Azinger's second shot at No.5 landed in a stream short of the green, Woods stopped a 2-iron shot from 249 yards 6 feet from the pin and made the putt. Azinger's bogey made it a three-shot swing and a two-stroke lead for Woods.

"It was probably a mistake for me to take a crack at that point," Azinger said. "I was one shot ahead and my strength all week had been my wedge game, not my long game. I maybe should have just laid back and played to my strength."

When Azinger bogeyed and Woods parred No.6, the margin between them was three strokes, and Woods' lead was not less than that the rest of the way.

"I wanted to make that putt and not give him any kind of hope there that he could turn it around," said Woods, who then birdied No.7 for good measure.

"I hate that we didn't have a closer fight," Azinger said. "He looked so bored. I told him I was sorry I didn't give [him] a better game."

After playing the first 10 holes of the Tournament 2 over par, Woods was 19-under on the remaining 62, including 14-under on the par-5s, with three eagles.

"I said at the beginning of the week (that) I certainly would not bet against him, "Tournament host Jack Nicklaus said, "and certainly the (wet) conditions we had this week, because of the length they made the par-5's, made it much, much greater to his advantage.

"It was just sort of a walk in the park for him today once he got started."

Stats Leaders

Driving distance: John Daly (283.9)

Fairways hit: John Cook, Fred Funk (51/56)
Greens in regulation: Kenny Perry, Tiger Woods

(55/72)

Scrambling: Tiger Woods (13/17)
Putts per round: Stuart Appleby (26)

Dates: May 31-June 3 **Purse:** \$4,100,000 **Par:** 36-36—72 **Yardage:** 7,221

Leaders

First round – Chris Smith, Scott Verplank 66; Jeff Sluman, Stuart Appleby 67.

Second round – Paul Azinger 135; Vijay Singh 136; Smith, Tiger Woods, Sergio Garcia 137.

Third round – Azinger 204; Woods 205; Appleby, Garcia 207; Robert Allenby, Stewart Cink, Scott Hoch 208.

Cut - 70 players from a starting field of 105 at 3-over-par 147 or better.

Weather – Thursday: Mix of sun and clouds and breezy in the afternoon with temperatures rising into the high 60s. Friday: Two downpours suspended play from 10:43-12:50 p.m. (2 hours, 7 minutes) and resulted in darkness stopping play at 8:50 p.m. with three players on the course. Temperatures in the mid- to high 60s. Saturday: Heavy rain postponed the start of the third round until noon. Play was suspended from 12:25-3:04 p.m. (2 hours, 39 minutes) because of unplayable fairways and resumed at 3:04 p.m with temperatures in the mid-60s. A threat of lightning suspended play from 3:56-4:15 p.m. (19 minutes), and darkness suspended the round at 8:54 p.m. with 25 players on the course. Sunday: Overcast with temperatures in the mid-50s to low 60s.

1.	Tiger Woods	68-69-68-66-271	\$738,000.00	37.	Shigeki Maruyama	70-75-70-73-288	19,270.00
2.	Sergio Garcia	68-69-70-71-278	360,800.00		Steve Stricker	74-70-72-72-288	19,270.00
	Paul Azinger	68-67-69-74-278	360,800.00		Bob Tway	72-72-68-76-288	19,270.00
4.	Stewart Cink	72-69-67-71-279	196,800.00	40.	Mark Calcavecchia	69-73-74-73-289	16,810.00
5.	Toru Taniguchi	68-74-69-69-280	155,800.00		Dennis Paulson	68-74-70-77-289	16,810.00
	Vijay Singh	70-66-73-71-280	155,800.00		Mike Sposa	68-78-72-71-289	16,810.00
7.	Kenny Perry	72-69-71-69-281	127,783.34	43.	David Frost	71-72-75-72-290	14,350.00
	Robert Allenby	69-69-70-73-281	127,783.33		Billy Mayfair	68-74-76-72-290	14,350.00
	Stuart Appleby	67-71-69-74-281	127,783.33		Garrett Willis	72-70-73-75-290	14,350.00
10.	Scott Hoch	70-69-69-74-282	110,700.00	46.	Aaron Baddeley	71-73-73-74-291	11,944.67
11.	Lee Janzen	74-71-71-67-283	90,200.00		Rich Beem	71-70-76-74-291	11,944.67
	Kevin Sutherland	69-72-71-71-283	90,200.00		David Peoples	74-72-74-71-291	11,944.66
	Fred Funk	71-68-71-73-283	90,200.00	49.	J.P. Hayes	71-76-74-71-292	10,229.50
	Steve Flesch	72-67-71-73-283	90,200.00		Franklin Langham	74-73-73-72-292	10,229.50
15.	Peter Lonard	75-69-71-69-284	65,600.00		Andrew Magee	74-70-74-74-292	10,229.50
	Jeff Sluman	67-73-73-71-284	65,600.00		Paul Stankowski	72-71-74-75-292	10,229.50
	Gary Nicklaus	72-72-70-70-284	65,600.00	53.	Hal Sutton	71-71-75-76-293	9,539.34
	Fred Couples	72-75-72-65-284	65,600.00		Bob May	75-71-76-71-293	9,539.33
	Charles Howell III	73-68-70-73-284	65,600.00		Carl Paulson	71-73-76-73-293	9,539.33
20.	Jay Haas	68-76-72-69-285	47,765.00	56.	Robert Damron	74-71-70-79-294	9,225.00
	John Daly	73-68-75-69-285	47,765.00		Shingo Katayama	71-76-76-71-294	9,225.00
	John Cook	72-68-72-73-285	47,765.00		Frank Nobilo	73-72-77-72-294	9,225.00
	Greg Chalmers	72-68-71-74-285	47,765.00		Chris Smith	66-71-81-76-294	9,225.00
24.	Mark Brooks	72-72-72-70-286	33,210.00	60.	Brian Gay	71-74-78-72-295	8,938.00
	Skip Kendall	73-70-72-71-286	33,210.00		Cliff Kresge	71-75-74-75-295	8,938.00
	Len Mattiace	72-67-73-74-286	33,210.00		Rory Sabbatini	73-69-77-76-295	8,938.00
	Joe Ozaki	69-69-74-74-286	33,210.00	63.	Billy Andrade	72-71-74-79-296	8,692.00
	Jim Furyk	69-69-74-74-286	33,210.00		Ernie Els	69-75-75-77-296	8,692.00
	Scott Verplank	66-72-72-76-286	33,210.00		Duffy Waldorf	68-75-80-73-296	8,692.00
30.	Brad Faxon	70-71-75-71-287	24,365.72	66.	Steve Lowery	72-70-78-77-297	8,528.00
	Jonathan Kaye	71-71-74-71-287	24,365.72	67.	Carlos Franco	69-74-77-78-298	8,446.00
	Jesper Parnevik	68-75-73-71-287	24,365.72	68.	Harrison Frazar	76-71-75-78-300	8,364.00
	Chris DiMarco	74-70-74-69-287	24,365.71	69.	Curtis Strange	71-75-77-78-301	8,282.00
	Justin Leonard	71-73-74-69-287	24,365.71	70.	Esteban Toledo	76-70-82-74-302	8,200.00
	Grant Waite	68-71-72-76-287	24,365.71				
	Mike Weir	72-69-71-75-287	24,365.71				

Did Not Qualify

David Berganio Jr. 74-74, K.J. Choi 75-73, Scott Dunlap 77-71, Brad Elder 75-73, Tim Herron 74-74, Mikko Ilonen 78-70, Trevor Immelman 77-71, Jerry Kelly 75-73, Scott McCarron 74-74, Jack Nicklaus 75-73, Don Pooley 73-75, Tom Purtzer 75-73, Chris Riley 72-76, Jean Van de Velde 75-73, Fuzzy Zoeller 78-70, Olin Browne 73-76, Steve Jones 75-74, Frank Lickliter II 73-76, Brett Quigley 72-77, Jarmo Sandelin 72-77, Hidemichi Tanaka 74-75, Craig Barlow 76-74, Jim Carter 75-75, Michael Clark II 72-78, Steve Pate 73-77, Joe Durant 76-75, Roger Maltbie 72-79, Mark O'Meara 74-77, Geoff Ogilvy 76-75, Glen Day 74-78, Chris Perry 77-76, Kaname Yokoo 73-80, Greg Norman 82-73, Keith Fergus 83-76, Stephen Ames WD.



Round 1

Harrison Frazar shot 6-under-par 66 for a threestroke lead as wind, slick greens, deep rough and a toughened course created the most difficult scoring conditions in 10 years.

Three golfers – Frazar, Kenny Perry (69) and Tom Scherrer (69) – broke 70, only 18 bettered par, and the field averaged 74.352 strokes, the highest for a Memorial round in 10 years.

"The golf course was tough. The wind was a little gusty. So it was very much an exercise in patience out there," Frazar said.

Three of the course's four par-5 holes and the par-4 No.6 were remodeled and strengthened after the previous year's Tournament, and 11 greens were rebuilt and recontoured.

Frazar missed only one fairway and three greens, birdied six holes with nothing longer than a 12-foot putt and saved par out of the only two greenside bunkers his ball found.

"My caddie and I were just very focused on trying to make sure we were not going to pull the trigger until we were sure what the yardage was, where we wanted it to go and what the wind was doing," Frazar said, "because you could sit there on the same shot and it would be right to left, switch into you and go right to left again. So you just really had to make your mind up, pick a spot, hit it and hope you guessed right.

"Fortunately, I did. I guessed well – educated guesses."

Round 2

Defending champion Tiger Woods equaled the second-best score in Memorial history with a bogey-free 63 and, at 10-under 134, took a one-stroke lead over Frazar (69).

Woods, who began the round five strokes off the lead, passed Frazar with three birdies and a par-saving chip-in on the last four holes. He had 23 putts in the round compared to 31 in his first round.

Absent wind, the course played more than three strokes easier than in the first round, the largest swing from one round to the next in 22 years.

"Today was a day I knew the golf course was playing a little more benign than it was yesterday," Woods said. "You could see by the way the guys were playing early in the morning that it could be had.

"I got the pin sheet before I teed off. They were a lot more accessible than they were yesterday, and with that in mind, you could go ahead and attack if you drove the ball in the fairway."

Round 3

Woods shot 65 for 17-under 199, one shot off the Memorial's 54-hole record, and built a record six-stroke lead after three rounds. His back-to-back scores of 63-65 broke the Tournament's previous record for a 36-hole segment by three strokes.

A soft course uncomplicated by wind gave up a subpar scoring average for the second straight day. Scoring also was helped by the PGA Tour's decision to implement the lift, clean and place rule in anticipation of heavy rain. None materialized, however, as barely one-tenth of an inch fell.

"In hindsight, I'm sorry," said Ben Nelson, the tour's on-site tournament director, "but at the time (the decision was made, shortly before 8 a.m.), it was raining fairly good and we thought it was going to continue for a

Round 4

The six-stroke lead Woods held at the start did not shrink to less than four as he became the first to win back-to-back Memorials with a five-shot victory.

He won for the 17th time in the last 18 tournaments in which he took a lead into the final round. He also successfully defended a tournament title for the first time in nine attempts as a professional.

Woods, 24, closed with a 70 for 19-under 269, one stroke off the 72-hole Memorial record by Tom Lehman in 1994.

"Going out today, I needed to shoot a good front nine to try to increase my lead and make sure these guys didn't have a chance on the back nine," Woods said. "The main thing was to keep it on the fairways and greens and I'd be all right, and I was able to do that – except for the last hole."

Woods cost himself a shot at Lehman's record when his 7-iron approach to No.18 sailed 30 yards past the pin and caromed off a cart path and onto the grassy hillside behind the green. He bogeyed from there.

"I knew the record was 20 under," he said, "but it was not my driving force today."

Woods and everyone else finished a day later than scheduled after more than an inch of rain fell Sunday and washed out all but the first three hours of play. The lift, clean and place rule was used for the second straight round.

Stats Leaders

Driving distance: Tiger Woods (292.6)

Fairways hit: Justin Leonard, Frank Lickliter II, Scott

Verplank (51/56)

Greens in regulation: Rocco Mediate (57/72)

Scrambling: Tiger Woods (13/16)

Putts per round: Andrew Magee (25.25)

Dates: May 25-29 Purse: \$3,100,000 Par: 36-36—72 Yardage: 7,193

Leaders

First round – Harrison Frazar 66; Tom Scherrer, Kenny Perry 69. **Second round** – Tiger Woods 134; Frazar 135; Ernie Els 137.

Third round - Woods 199; Steve Lowery 205; Justin Leonard 206; Mike Weir 207.

Cut – 80 players from a starting field of 105 at 4-over-par 148 or better.

Weather – Thursday: Mostly sunny and windy with temperatures rising into the low 70s. Friday: Mostly sunny with temperatures in the mid- to high 70s. Saturday: Light rain in the morning and overcast the rest of the day with temperatures in the mid-60s. Sunday: Temperatures in the low 60s. Thunderstorms and heavy rain in the area all day, suspending play at 11:15 a.m. with 36 players yet to tee off. The remainder of the round was postponed at 4:15 p.m. until 8:30 a.m. Monday: Overcast with temperatures in the low 60s.

1.	Tiger Woods	71-63-65-70-269	\$558,000.00	41.	Edward Fryatt	78-70-70-70-288	11,780.00
2.	Ernie Els	73-64-72-65-274	272,800.00		Glen Day	72-73-68-75-288	11,780.00
	Justin Leonard	70-70-66-68-274	272,800.00		Mark Calcavecchia	71-72-73-72-288	11,780.00
4.	Mike Weir	74-65-68-69-276	148,800.00		Tom Lehman	72-71-72-73-288	11,780.00
5.	Paul Azinger	72-71-69-66-278	113,150.00	45.	Notah Begay III	72-74-68-75-289	8,866.00
	Steve Flesch	76-68-64-70-278	113,150.00		Tim Herron	74-71-75-69-289	8,866.00
	Steve Lowery	73-66-66-73-278	113,150.00		Greg Chalmers	71-75-72-71-289	8,866.00
8.	Fred Couples	74-69-69-67-279	93,000.00		Frank Nobilo	74-71-73-71-289	8,866.00
	Hal Sutton	71-71-67-70-279	93,000.00		Stewart Cink	76-72-69-72-289	8,866.00
10.	J.P. Hayes	74-66-71-69-280	80,600.00		Peter Jacobsen	74-68-74-73-289	8,866.00
	Shigeki Maruyama	73-69-68-70-280	80,600.00	51.	Joe Ozaki	72-71-74-73-290	7,295.00
12.	Brad Elder	71-68-69-73-281	71,300.00		Duffy Waldorf	74-68-75-73-290	7,295.00
13.	Scott Hoch	74-67-71-70-282	58,125.00		Brent Geiberger	72-72-73-73-290	7,295.00
	Rocco Mediate	73-71-68-70-282	58,125.00		Tom Scherrer	69-71-75-75-290	7,295.00
	Olin Browne	71-68-72-71-282	58,125.00		A-Luke Donald	74-71-73-72-290	
	Greg Kraft	70-73-68-71-282	58,125.00		Rich Beem	71-69-75-75-290	7,295.00
17.	Stuart Appleby	76-69-69-69-283	46,500.00		Mark O'Meara	73-69-73-75-290	7,295.00
	Jay Haas	75-70-69-69-283	46,500.00	58.	Fred Funk	73-70-71-77-291	6,882.00
	Chris Perry	74-70-71-68-283	46,500.00		Nick Faldo	79-69-71-72-291	6,882.00
20.	Carlos Franco	73-71-70-70-284	34,844.00		David Edwards	71-72-77-71-291	6,882.00
	Harrison Frazar	66-69-78-71-284	34,844.00		Scott Dunlap	76-72-71-72-291	6,882.00
	Bill Glasson	72-68-73-71-284	34,844.00		John Huston	71-72-72-76-291	6,882.00
	Andrew Magee	76-71-71-66-284	34,844.00	63.	Bob Tway	74-69-70-79-292	6,696.00
	Scott Verplank	71-72-73-68-284	34,844.00	64.	Dennis Paulson	79-69-73-72-293	6,572.00
25.	Gary Nicklaus	72-68-74-71-285	22,669.00		Jack Nicklaus	75-73-72-73-293	6,572.00
	Robert Damron	74-69-71-71-285	22,669.00		Tom Pernice Jr.	77-71-72-73-293	6,572.00
	Jeff Sluman	73-71-70-71-285	22,669.00	67.	Ted Tryba	72-74-72-76-294	6,448.00
	Jonathan Kaye	72-69-72-72-285	22,669.00	68.	Corey Pavin	77-71-76-71-295	6,169.00
	Jerry Kelly	72-71-70-72-285	22,669.00		Steve Jones	74-73-77-71-295	6,169.00
	Larry Mize	74-71-67-73-285	22,669.00		Keith Fergus	73-75-73-74-295	6,169.00
	Jim Furyk	73-70-69-73-285	22,669.00		John Cook	76-72-72-75-295	6,169.00
	David Duval	73-69-68-75-285	22,669.00		Joel Edwards	73-74-73-75-295	6,169.00
33.	Paul Goydos	72-72-70-72-286	16,378.00		Steve Stricker	74-72-73-76-295	6,169.00
	Mark Brooks	72-69-72-73-286	16,378.00		Neal Lancaster	74-71-74-76-295	6,169.00
	J.L. Lewis	74-74-70-68-286	16,378.00		Skip Kendall	73-72-73-77-295	6,169.00
	Gabriel Hjertstedt	70-70-72-74-286	16,378.00	76.	Don Pooley	76-72-77-71-296	5,828.00
	Vijay Singh	72-69-68-77-286	16,378.00		Billy Mayfair	75-72-74-75-296	5,828.00
	Brad Faxon	74-73-68-71-286	16,378.00		Bob Estes	71-71-75-79-296	5,828.00
39.	Kenny Perry	69-72-70-76-287	13,640.00	79.	Jay Don Blake	76-72-76-73-297	5,704.00
	Frank Lickliter	76-71-69-71-287	13,640.00		•		

Did Not Qualify

Kevin Sutherland 76-73, Brian Watts 74-75, Jim Carter 77-72, Franklin Langham 77-72, Fuzzy Zoeller 75-75, Brian Henninger 75-75, Craig Spence 78-72, Chris DiMarco 75-75, John Daly 78-72, Billy Andrade 76-74, Joey Sindelar 76-75, Jeff Maggert 76-75, Robert Allenby 78-73, Matt Gogel 76-75, Kevin Wentworth 78-74, Scott Gump 79-73, Jerry Smith 76-76, Graeme Storm 81-72, Darren Fichardt 82-73, Rory Sabbatini 83-73, Aaron Baddeley 82-75, David Sutherland 84-75, Kazuhiko Hosokawa 83-76, Hunter Haas 75-85, Roger Maltbie 84-WD, Greg Norman 70-71-76-WD.



Round 1

Lee Janzen had eight birdies and shot 7-under-par 65 for a two-stroke lead over a trio of players that included 19-year-old Sergio Garcia, playing in just his second PGA Tour event.

A dry, fast track, windy weather and some course alterations by Jack Nicklaus – narrower fairways, six new greens and additional bunkering – yielded an uncharacteristic leader board dominated by accurate drivers, none moreso than Janzen, a two-time U.S. Open champion.

"I liked the wide fairways when we played here before," Janzen said, "but when it's soft, it doesn't do any good. I was excited when (I heard) they were narrowing some of the fairways. I also like to see it play really fast. I like conditions when they're hard and fast."

Janzen had eight birdies – seven of them inside 10 feet, the other from 12 – and one bogey, at No.18, where he attacked a pin cut five paces from the front of the green and his ball spun back off.

Round 2

Managing his mishaps better than anyone else did, Tiger Woods manufactured a 66 for a 10-under 134 and one-stroke lead over Janzen (70) and Vijay Singh (67).

"I hit some horrible shots . . . but they're not as bad as they used to be, and that's a big difference," said Woods, who had been adjusting to a swing change for the past year. He had five straight birdies on the front nine, including two out of the rough.

Janzen lost his share of the lead with a double bogey at No.18 after needing two swings to escape the left greenside bunker. Singh, the 1997 Memorial winner, gave up his share with a bogey at No.16 and also had a double bogey at 11.

"Watching (his 6-iron approach) come down, I thought it was going to land on the green," Janzen said. "But it hit the slope of the bunker and then kicked left and went all the way to the other side to the lip. I basically had nothing."

Round 3

Woods turned conservative as his round progressed in heat and swirling winds and shot 70 for 12-under 204 and a two-stroke lead over Singh (71).

Woods said as the course dried out, instead of shooting for pins, as he had on the front nine in birdieing Nos.4 and 5 to reach 12 under par, he tried playing short and let the ball run to them.

"When I had a chance to throw the ball in a little higher, I did. But the wind dictated whether I could or not," he said. "And I tried to play one shot at a time. That's the old saying, but I just tried not to get ahead of myself."

After Woods bogeyed Nos.10 and 12 around a birdie at 11, Singh had a chance to tie him at 12. But he missed a 6-foot birdie putt and Woods held the lead the rest of the way.

Only six golfers broke 70, fewest in a Memorial round in nine years.

Round 4

Woods (69) was a wizard with his wedges as he got up and down for birdies or pars eight times and won by two strokes over Singh (69) with a 15-under 273.

Singh matched Woods score for score until the 11th hole, where Woods lipped out a 5-foot putt for birdie and Singh two-putted for his. When Singh's tee shot at No.12 stuck 5 feet from the pin, the game was on. But before Singh had a chance to tie, Woods rolled in his 15-foot putt for birdie to maintain his one-stroke advantage.

"To step up and bury a 9-iron back there and just bury the putt, that I think sent a message that I'm not going to back off," Woods said. "If I miss that, it's a tie ballgame. It put the onus back on him."

Woods' most audacious escape, however, came at No.14 with him still leading by one. Lying two In high grass behind the green, he failed to advance his ball out of the rough on his first attempt. But he chipped in his next shot from 25 feet for par, and his lead increased to two strokes after Singh bogeyed.

"It's part of my game I've thrived on because it's a factor that will demoralize most opponents," said Woods, 23. "I could sense it in Vijay."

Singh never drew closer, missing birdie chances on Nos.16 and 17.

He missed only two fairways and three greens in regulation in the final round, but over the final two days, head-to-head with Woods, Singh had 61 putts to Woods' 54.

"I played better golf than Tiger did today and he won," Singh said. "He scored when he needed to. I hit better shots from tee to green, but he was better on the greens. So that's the end of that."

Stats Leaders

Driving distance: Vijay Singh (297.9)

Fairways hit: David Edwards, Bill Glasson (50/56)

Greens in regulation: Vijay Singh (56/72)

Scrambling: J.P. Hayes (25/32)

Putts per round: Billy Andrade, J.P. Hayes, Joe Ozaki

(26.5)

Dates: June 3-6 Purse: \$2,550,000 Par: 36-36—72 Yardage: 7,176

Leaders

First round - Lee Janzen 65; Frank Nobilo, Chris Perry, Sergio Garcia 67.

Second round - Tiger Woods 134; Janzen, Vijay Singh 135; Garcia, Justin Leonard 137.

Third round - Woods 204; Singh 206; Dennis Paulson 208; David Duval, Mark Calcavecchia, Bill Glasson 209.

Cut – 75 players from a starting field of 105 at 4-over-par 148 or better.

Weather - Mostly sunny all four days with temperatures in the 60s and 70s the first two days and climbing to the low 90s by Sunday.

1. 2. 3. 6. 7. 11. 14. 19.	Sfewart Cink Chris Perry Payne Stewart Steve Stricker Mike Weir Mark Calcavecchia	68-66-70-69- 273 68-67-71-69- 275 72-70-72-65- 279 72-68-69-70-68- 279 74-67-70-68- 279 68-71-69-72- 280 69-72-70-70- 281 70-68-71-72- 281 68-69-74-70- 281 73-70-67-71- 281 67-70-74-71- 282 73-66-71-72- 282 71-68-73-71- 283 73-65-73-72- 283 71-74-70-68- 283 70-74-66-73- 284 71-72-70-71- 284 70-73-73-68- 284 71-68-76-99- 284 70-73-73- 284 69-72-76-68- 285 69-71-73-72- 285 69-70-73-73- 285 73-72-74-66- 285 71-67-71-76- 285	\$459,000.00 275,400.00 132,600.00 132,600.00 91,800.00 91,800.00 76,818.75 76,818.75 76,818.75 76,818.75 58,650.00 58,650.00 43,350.00 43,450.00 44,450.00 44,450.00 44,450.00 44,450.00 44,450.00 44,450.00 44,450.00 44,450.00 44,450.00 4	43. 48. 52. 54. 58. 59. 65. 67. 69.	John Cook Jay Haas Tim Herron Billy Andrade Glen Day Jim Furyk Jesper Parnevik Tom Pernice, Jr. Bob Estes Skip Kendall Billy Mayfair Scott Verplank Robert Allenby Harrison Frazar David Edwards Steve Flesch Brent Geiberger Scott Simpson Wayne Grady Fred Couples Per-Ulrik Johansson Mark Brooks Trevor Dodds Jarrod Moseley Mark O'Meara Eric Booker Len Mattiace David Frost Doug Tewell Greg Norman	70-71-72-74- 287 72-69-72-74- 287 71-73-72-71- 287 69-72-72-75- 288 71-75-71-71- 288 71-67-76-74- 288 72-71-71-74- 288 72-73-71-73- 289 72-67-75-75- 289 71-73-70-75- 289 71-73-70-75- 289 71-70-74-75- 290 72-69-77-73- 291 70-78-72-71- 291 72-75-70-74- 291 75-70-76-70- 291 71-74-73-74- 291 75-70-76-70- 291 71-74-73-74- 292 71-74-73-74- 293 73-74-73-73- 293 73-74-73-73- 293 73-74-73-74- 294 70-77-73-74- 294 70-77-73-74- 295 75-71-73-76- 295 75-71-75-74- 296	11,777.37 11,777.37 8,415.00 8,415.00 8,415.00 8,415.00 6,579.00 6,579.00 6,579.00 6,579.00 6,579.00 5,840.00 5,840.00 5,840.00 5,840.00 5,840.00 5,533.83 5,533.83 5,533.83 5,533.83 5,533.83 5,533.83 5,533.83 5,533.83 5,533.83 5,533.83
				65.			
				07			
				67.			
				69.			
31.	Stuart Appleby	69-72-72-73- 286	15,459.25	70.	Jack Nicklaus	74-74-76-73- 297	5,074.50
	Lee Janzen	65-70-78-73- 286	15,459.25		Hidemichi Tanaka	74-71-72-80- 297	5,074.50
	Frank Nobilo	67-75-73-71- 286	15,459.25	72.	Bob Friend	74-74-79-72- 299	4,972.50
35.	Curtis Strange Joe Durant	70-70-72-74- 286 71-71-74-71- 287	15,459.25 11.777.38	74.	Kevin Sutherland Ted Tryba	73-74-78-74- 299 73-74-78-75- 300	4,972.50 4.896.00
55.	Fred Funk	72-73-72-70- 287	11,777.38	74. 75.	Fuzzy Zoeller	73-74-76-75- 300	4,845.00
	Dudley Hart	73-72-72-70- 287	11,777.38	10.	i uzzy zodnoi	10-12-02-17-001	7,075.00
	Bob Tway	72-75-71-69- 287	11,777.38				
	Greg Chalmers	76-68-71-72- 287	11,777.37				
	3		,				

Did Not Qualify

Chris Riley 77-72, Rocco Mediate 73-76, Doug Dunakey 72-77, Steve Lowery 75-74, Scott Gump 75-74, Steve Pate 74-75, Steve Elkington 74-75, Scott McCarron 77-73, Don Pooley 75-75, Tommy Armour III 72-78, Shigeki Maruyama 71-80, Billy Ray Brown 78-73, Paul Goydos 78-73, Joey Sindelar 76-76, Ben Crenshaw 77-75, Gabriel Hjertstedt 79-73, Davis Love III 76-77, Greg Kraft 77-76, Kirk Triplett 78-76, David Toms 75-79, David Howell 76-79, Brandel Chamblee 78-77, Keith Fergus 80-75, Nolan Henke 76-80, Tommy Tolles 76-80, Roger Maltbie 75-82, Michael Bradley 70-88, Patrik Sjoland 83-77, John Huston 72-WD, John Daly 82-WD.



Round 1

Steve Pate, Trevor Dodds, Joey Sindelar and Davis Love III shot 6-under-par 66 to share a one-stroke lead on a hard and fast course that nevertheless yielded low scores. Seven golfers were a stroke off the lead, including world No.1 Ernie Els, and 45 shot under par.

"It's not tough conditions out there," said Payne Stewart (67). "It's a beautiful day to be playing golf, and what a beautiful course to be playing on. You have three par-5s that are accessible (in two shots), and with it playing fast, you hit shorter irons into the greens than we have in the past. 'You know, we start shooting with 9-irons and 8-irons vs. the 5s and 6s, we're going to do a lot better."

It was the second year in a row that four players finished atop the first-round leaderboard with 66s. Love finished his round without a bogey.

Round 2

Fred Couples (67) had birdies on three of his first five holes, and seven in all, to gain a share of the lead at 9-under 135. Len Mattiace (67) birdied No.18 to cap a bogey-free round and also gain a share.

Couples skipped six of seven Memorials from 1991-97 after an acrimonious end to his 1990 Tournament. After bogeying four holes on the back nine to lose a four-shot lead in the third round that year, he hit his drive on No.18 through the dogleg. Despite marshals nearby and a 5-minute search, the ball was never found. Couples double-bogeyed and finished two strokes behind Greg Norman, who was declared the winner the next day when the final round was canceled.

"For a couple years . . . I really wasn't too thrilled about" the way it ended, Couples said. "So I skipped it. And once you don't keep going, you don't know what you're missing."

Rain and lightning interrupted play for nearly 2 1/2 hours late in the afternoon. Darkness suspended the round at 9 p.m., and the cut waited until three players finished Saturday morning.

Mattiace was able to perform well despite thoughts of his mother being on her deathbed with lung cancer. He said he nearly withdrew from the Memorial.

"I don't know if golf is a diversion for me or not," he said. "I know things are bad at home. But I've managed to do a good job of playing golf when I'm away and being at home when I'm at home. But after this, I'm just going to go home and be with her."

Round 3

Couples overcame a throbbing headache and nausea to shoot another 67 for a 14-under 202 and take a three-stroke lead over Love (66).

"I hope I feel this bad tomorrow, too," he said. Couples separated himself with an eagle on No.15 and birdie on 16 on a day when the field blistered the course for a Tournament-record scoring average of 70.056. After an inch of rain Friday night, 31 players – nearly half the field – shot in the 60s.

Couples said he awoke with the headache after watching the movie "Titanic" on Saturday night and forced himself to stay in bed until noon, to no avail. He did not eat before his round because he was nauseous

"You always watch out for the sick guys," Love said.

Round 4

Couples closed with a 69 for a 17-under-par 271 and a four-stroke victory over Andrew Magee (69). It exorcised the demon from his upsetting loss in the 1990 Tournament, which had caused him to skip six of the next seven Memorials.

After the win, Couples said, "I'll be back here every year. I am thrilled to win here.

"Next to Augusta, this is it for me. There are tournaments you always want to win. I think the champions here have always been great, great players. It tells you how hard the course is."

Couples, 38, left nothing to chance this time. After Magee moved within a stroke of the lead with birdies on two of his first three holes and a Couples bogey at No.2, Couples reached the par-5 fifth and seventh holes in two shots and birdied both to build his lead to four at the turn. He held at least a three-stroke lead through the back nine despite two suspensions of play that delayed the finish until 7:30 p.m.

Winds of 15 to 25 mph winds that gusted to 35 during most of the day kept his pursuers at bay.

"I felt like 17 under is a lot under par here," he said. "I felt like, for four rounds, I played extremely well. I felt like I played as well as I could."

Stats Leaders

Driving distance: Harrison Frazar (290.6)

Fairways hit: Dan Forsman, Jim Furyk, Tom Lehman,

Chris Perry (52/56)

Greens in regulation: Steve Lowery, Jesper Parnevik,

Mark Wiebe (56/72)

Scrambling: Mark Calcavecchia (16/20)
Putts per round: Gabriel Hiertstedt (26)

Dates: May 28-31 Purse: \$2,200,000 Par: 36-36—72 Yardage: 7,163

Leaders

First round – Steve Pate, Trevor Dodds, Joey Sindelar, Davis Love III 66.

Second round – Len Mattiace, Fred Couples 135; Harrison Frazar, Mark Calcavecchia 137.

Third round – Couples 202; Love 205; Ernie Els, Andrew Magee, Ted Tryba, 206; David Duval 207.

Cut - 71 players from a starting field of 104 at 1-over-par 145 or better.

Weather – Thursday: Mostly sunny and humid with temperatures in the low 80s. **Friday:** Hot and humid again. A thunderstorm suspended play from 5-7:27 p.m. (2 hours, 27 minutes) and it was suspended again by darkness at 9 p.m. with three players on the course. **Saturday:** Temperatures in the low 80s and humid. **Sunday:** Warm and humid with light rain early and 15-25 mph winds gusting to 35 mph later in the day. Lightning suspended play from 4:16-5:02 p.m. (46 minutes) and from 6:28-7:07 p.m. (39 minutes).

1. 2.	Fred Couples Andrew Magee	68-67-67-69- 271 67-71-68-69- 275	\$396,000.00 237.600.00	38.	Fred Funk Stewart Cink	75-69-70-71- 285 75-69-70-71- 285	9,240.00 9.240.00
3.	David Duval	74-66-67-69- 276	149,600.00		Scott Verplank	72-70-71-72- 285	9,240.00
4.	Jim Furyk	74-68-67-68- 277	105,600.00		Harrison Frazar	68-69-75-73- 285	9,240.00
5.	Brandel Chamblee	71-72-66-69- 278	83,600.00		Edward Fryatt	73-70-69-73- 285	9,240.00
	Davis Love III	66-73-66-73- 278	83,600.00		Trevor Dodds	66-72-72-75- 285	9,240.00
7.	Tim Herron	72-72-67-68- 279	66,275.00	44.	Greg Kraft	67-74-76-69- 286	7,040.00
	Mark Calcavecchia	68-69-72-70- 279	66,275.00		Kenny Perry	71-69-76-70- 286	7,040.00
	Ted Tryba	67-71-68-73- 279	66,275.00		Bob Estes	72-68-74-72- 286	7,040.00
	Ernie Els	67-72-67-73- 279	66,275.00		Joey Sindelar	66-72-73-75- 286	7,040.00
11.	Craig Stadler	67-73-70-70- 280	46,640.00	48.	Brent Geiberger	69-70-76-72- 287	5,764.00
	Jesper Parnevik	73-71-66-70- 280	46,640.00		Mark Brooks	68-75-72-72- 287	5,764.00
	Robert Damron	70-70-69-71- 280	46,640.00		Brad Elder	70-72-70-75- 287	5,764.00
	Glen Day	73-71-65-71- 280	46,640.00	51.	Don Pooley	71-73-73-71- 288	5,148.00
	Tom Lehman	68-70-70-72- 280	46,640.00		Tiger Woods	70-74-71-73- 288	5,148.00
16.	Frank Nobilo	71-72-69-69- 281	30,863.00		David Toms	72-73-70-73- 288	5,148.00
	Bob Tway	70-73-68-70- 281	30,863.00		Doug Tewell	73-67-74-74- 288	5,148.00
	Justin Leonard	69-70-71-71- 281	30,863.00		Brad Faxon	74-71-69-74- 288	5,148.00
	Neal Lancaster	73-69-68-71- 281	30,863.00		Phil Blackmar	73-69-71-75- 288	5,148.00
	Kirk Triplett	67-71-70-73- 281	30,863.00		Jeff Gallagher	71-74-68-75- 288	5,148.00
	Chris Perry	71-69-68-73- 281	30,863.00	58.	Joe Ozaki	75-70-72-72- 289	4,884.00
	Bobby Wadkins	71-72-65-73- 281	30,863.00		Esteban Toledo	73-70-73-73- 289	4,884.00
23.	Steve Lowery	73-71-71-67- 282	19,580.00		Jim Carter	74-71-69-75- 289	4,884.00
	Dan Forsman	69-75-68-70- 282	19,580.00	61.	Mike Hulbert	70-75-70-75- 290	4,752.00
	Jay Haas	69-76-67-70- 282	19,580.00		Gabriel Hjertstedt	69-75-70-76- 290	4,752.00
	Mark Weibe	72-70-68-72- 282	19,580.00		Frank Lickliter	72-70-69-79- 290	4,752.00
	Brett Quigley	69-69-70-74- 282	19,580.00	64.	Jeff Maggert	75-69-74-73- 291	4,620.00
28.	Brad Fabel	71-71-70-71- 283	15,620.00		David Edwards	74-69-72-76- 291	4,620.00
	Steve Jones	68-71-72-72- 283	15,620.00		Kevin Sutherland	70-73-70-78- 291	4,620.00
0.4	Larry Mize	72-70-66-75- 283	15,620.00	67.	Steve Pate	66-74-73-79- 292	4,532.00
31.	Billy Mayfair	72-73-68-71- 284	12,477.00	68.	Vijay Singh	73-70-76-74- 293	4,466.00
	Lee Janzen	68-74-70-72- 284	12,477.00		David Ogrin	74-70-70-79- 293	4,466.00
	Steve Stricker	71-72-68-73- 284	12,477.00	70.	Jeff Sluman	73-70-75-77- 295	4,400.00
	Nick Faldo	71-70-69-74- 284	12,477.00	71.	Payne Stewart	67-72-74-83- 296	4,356.00
	John Cook	74-68-68-74- 284	12,477.00				
	Len Mattiace	68-67-73-76- 284	12,477.00				
	John Huston	69-75-65-75- 284	12,477.00				

Did Not Qualify

Paul Goydos 74-72, Skip Kendall 76-70, Peter Jacobsen 72-74, Tom Byrum 70-76, Barry Cheesman 72-75, Bob Friend 74-73, Lee Rinker 74-73, Tommy Tolles 74-74, Phil Mickelson 70-78, Fuzzy Zoeller 73-75, Billy Andrade 77-71, Doug Martin 70-78, Steve Flesch 75-73, Mike Brisky 72-77, Jay Delsing 77-72, Scott McCarron 75-74, Scott Hoch 75-74, Keith Fergus 74-75, Lanny Wadkins 74-75, Clark Dennis 73-77, Dudley Hart 78-72, Tommy Armour III 73-77, R.W. Eaks 76-74, Wayne Grady 76-74, David Frost 72-78, Robert Karlsson 77-74, Stuart Appleby 75-76, Roger Maltbie 76-75, Jack Nicklaus 74-77, Curtis Strange 77-75, Jerry Kelly 80-75, Hajime Meshiai 81-74, Glen Hnatiuk 73-WD.



Round 1

Rain, wind and chilly temperatures affected play for the fourth time in the six years since the Memorial moved later on the calendar. But the weather did not hamper Tim Herron, Jesper Parnevik, Glen Day or Billy Andrade, each of whom shot 6-under-par 66 to share the lead.

Herron grew up in Minnesota and Andrade in Rhode Island. Parnevik, from Sweden, and Day played years on the European tour before qualifying for the PGA Tour.

"This would be a great day in Scotland sometimes. 'People would be sunbathing," Day said.

"It's how you approach it when you tee off. If you go, 'Oh man, this is such a crappy day' and everything, then you probably are not going to play that good. But I actually saw the (weather) radar before we went out, and I told my caddie, 'This is going to break, it's not going to rain all day long, and if it just stays overcast, it will be perfect scoring.'

"I had a really good frame of mind going out, and I ended up playing good."

Herron, who had one eagle and seven birdies, cost himself the sole lead with a bogey at No.18. Andrade did the same after a birdie at 17. Day joined the group at the top of the board with birdies at 17 and 18.

Round 2

In weather similar to the first round, Scott Hoch shot 65 to take a two-stroke lead over Tommy Tolles (64) at 12-under 132. The score was one shot off the 36-hole Tournament record Hoch set in 1987.

"I'm fooling a bunch of people, including myself," said Hoch, who had been working on swing adjustments since arriving at Muirfield Village. "We had ideal conditions out there, and luckily I did what I needed to do (and) what you need to do here: hit a lot of good iron shots, a lot of really good putts. I made a number of them, so I feel fortunate."

Hoch birdied four holes in a row on the front nine to go out in 31. He could have tied the 36-hole record had he not bogeyed No.18 with a three-putt from 60 feet. He left his first putt 5 feet short of the hole.

His position revived memories of Hoch's infamous collapse in the final round of the 1987 Memorial. He led by four strokes after the second and third rounds

but shot 78 the final day and finished four strokes behind winner Don Pooley.

Ten years later, he said he didn't feel the Memorial owed him one.

"Nothing owes you," he said. "You've got to go out there and play well because the other guys who are here aren't going to give it to you. They're out to try to catch up to you, and I'm going to have to play well to see that they don't do that."

Round 3

It took parts of three days to complete the third and ultimately final round, but when it ended before noon Monday, Vijay Singh (67) was at 14-under 202 and a winner by two strokes over Greg Norman (64) and Jim Furyk (67).

Norman had won the only previous Memorial shortened to 54 holes, in 1990.

"I don't mind winning here if it takes me 72 hours," said Singh, 34. "This is the biggest win I've had in my career."

Play was suspended by rain twice Saturday before being called for the day at 3:15 p.m. with Hoch ahead of Singh and Tolles by one stroke. Each had played three holes, and Hoch had bogeyed two.

Play did not resume until 2:33 p.m. Sunday, and the leaders got in only seven more holes before the round was suspended again less than two hours later. PGA Tour officials decided at that point to shorten the Tournament to 54 holes and complete it Monday morning.

It was the first Monday finish since Jack Nicklaus won the second Memorial in 1977.

Both Hoch and Singh were 12-under when play resumed at 9:33 a.m. Monday. Singh took the lead for the first time with an eagle at the par-5 No.11 when his first shot of the day, a majestic 3-wood from 246 yards, stopped 1 1/2 feet from the pin. He did not trail after that.

Meanwhile, Hoch (73) said he wrenched his back on his first shot and "I was cooked from there."

He remained one stroke behind with three holes to play but double-bogeyed No.16 by taking two shots to escape a bunker. He then bogeyed 17 and tied for fourth at 205, three strokes behind Singh.

Norman, who birdied six of the eight holes he played Sunday, birdied one Monday. Furyk birdied three of his last eight.

"I knew what I had to do," Norman said, "but I just didn't do it."

Stats Leaders

Driving distance: John Daly (283.8) Fairways hit: Scott Gump (40/42) Greens in regulation: Jim Furyk (47/54)

Scrambling: Jim Furyk (7/7)

Putts per round: Donnie Hammond (25.67)

Dates: May 29-June 2 **Purse:** \$1,900,000 **Par:** 36-36—72 **Yardage:** 7,163

Leaders

First round – Tim Herron, Jesper Parnevik, Glen Day, Bill Andrade 66; Scott Hoch 67. Second round – Hoch 132; Tommy Tolles 134; Vijay Singh 135; Guy Boros 136; Jim Furyk, Lee Janzen 137.

Cut - 77 players from a starting field of 105 at 3-over-par 147 or better.

Weather – Thursday: Light rain and overcast with temperatures in the 50s. **Friday:** Overcast and late-day rain with temperatures in the 60s. **Saturday:** More than an inch of rain fell before and during the third round, suspending play from 9:20-10:40 a.m. (1 hour, 20 minutes) and again at 12:05 p.m. Play was called for the day at 3:15 p.m. **Sunday:** The third round did not resume until 2:33 p.m. but was suspended because of rain at 4:23 p.m. with 63 players on the course. Play was called for the day at 5:45 p.m. and the tournament declared a 54-hole event. **Monday:** Play resumed at 9:33 a.m. under overcast skies and was completed before noon.

1.	Vijay Singh	70-65-67- 202	\$342,000.00		Andrew Magee	69-75-71- 215	7,600.00
2.	Greg Norman	71-69-64- 204	167,200.00		Lee Rinker	73-68-74- 215	7,600.00
	Jim Furyk	71-66-67- 204	167,200.00		Steve Stricker	73-72-70- 215	7,600.00
4.	Tommy Tolles	70-64-71- 205	78,533.34		Dudley Hart	73-72-70- 215	7,600.00
	Lee Janzen	70-67-68- 205	78,533.33		Hal Sutton	73-72-70- 215	7,600.00
	Scott Hoch	67-65-73- 205	78,533.33	46.	John Cook	75-68-73- 216	5,006.50
7.	Frank Nobilo	71-67-68- 206	63,650.00		Justin Leonard	72-71-73- 216	5,006.50
8.	Jack Nicklaus	69-70-69- 208	57,000.00		Mike Standly	69-74-73- 216	5,006.50
	Tim Herron	66-72-70- 208	57,000.00		Doug Martin	71-72-73- 216	5,006.50
10.	Davis Love III	70-71-68- 209	45,600.00		Tom Watson	72-69-75- 216	5,006.50
	Bob Tway	74-66-69- 209	45,600.00		Ronnie Black	73-72-71- 216	5,006.50
	Glen Day	66-74-69- 209	45,600.00		Paul Azinger	73-72-71- 216	5,006.50
	Billy Andrade	66-72-71- 209	45,600.00		Clarence Rose	69-70-77- 216	5,006.50
14.	Mark Calcavecchia	73-70-67- 210	34,200.00	54.	Dan Forsman	75-68-74- 217	4,370.00
	Donnie Hammond	72-71-67- 210	34,200.00		Fred Funk	70-73-74- 217	4,370.00
	Guy Boros	68-68-74- 210	34,200.00		Kelly Gibson	69-78-70- 217	4,370.00
17.	Billy Mayfair	69-74-68- 211	27,550.00	57.		70-73-75- 218	4,256.00
	David Frost	72-70-69- 211	27,550.00		Brad Faxon	74-69-75- 218	4,256.00
	David Duval	73-69-69- 211	27,550.00		Bruce Lietzke	75-71-72- 218	4,256.00
	Peter Jacobsen	71-71-69- 211	27,550.00	60.	Craig Parry	73-70-76- 219	4,104.00
21.	Jay Haas	74-68-70- 212	19,760.00		Duffy Waldorf	73-71-75- 219	4,104.00
	Phil Balckmar	68-74-70- 212	19,760.00		Bill Glasson	74-71-74- 219	4,104.00
	Robert Damron	71-70-71- 212	19,760.00		Keith Fergus	74-71-74- 219	4,104.00
	Don Pooley	69-71-72- 212	19,760.00		Steve Jones	74-72-73- 219	4,104.00
	Jesper Parnevik	66-73-73- 212	19,760.00	65.	Brian Henninger	72-71-77- 220	3,971.00
26.	Tom Lehman	73-70-70- 213	13,775.00		Fuzzy Zoeller	78-69-73- 220	3,971.00
	Mike Hulbert	73-71-69- 213	13,775.00	67.	Kenny Perry	75-70-76- 221	3,800.00
	Paul Goydos	72-69-72- 213	13,775.00		Omar Uresti	75-70-76- 221	3,800.00
	Paul Stankowski	73-71-69- 213	13,775.00		Jeff Maggert	71-76-74- 221	3,800.00
	Greg Kraft	71-70-72- 213	13,775.00		Tiger Woods	72-75-74- 221	3,800.00
	Steve Lowery	74-73-66- 213	13,775.00		Hideki Kase	72-75-74- 221	3,800.00
32.	Jay Don Blake	72-71-71- 214	10,513.34		David Edwards	73-74-74- 221	3,800.00
	Mark O'Meara	70-70-74- 214	10,513.34		Peter Lonard	73-74-74- 221	3,800.00
	Kirk Triplett	70-72-72- 214	10,513.33	74.	John Daly	76-71-80- 227	3,648.00
	Mike Brisky	71-70-73- 214	10,513.33				
	Scott Gump	71-69-74- 214	10,513.33				
00	Rocco Mediate	74-72-68- 214	10,513.33				
38.	Michael Bradley	72-70-73- 215	7,600.00				
	Ernie Els	68-74-73- 215	7,600.00				
	Curtis Strange	73-69-73- 215	7,600.00				

Did Not Qualify

Mark Brooks 76-72, Michael Christie 72-76, Brent Geiberger 72-76, John Morse 74-74, David Ogrin 76-72, Mike Reid 72-76; Payne Stewart 76-72, Kevin Sutherland 75-73, Jim Gallagher Jr. 73-76, Kazuhiko Hosokawa 74-75, Jerry Kelly 76-73, Len Mattiace 74-75, Larry Mize 78-71, Fulton Allem 79-71, Stuart Appleby 74-76, Woody Austin 75-75, Roger Maltbie 77-73, Tom Purtzer 78-72, Peter Teravainen 76-74, Willie Wood 72-78, Robert Gamez 76-75, John Huston 77-74, Ted Tryba 80-71, Stewart Cink 79-73, Scott McCarron 81-72, Larry Rinker 78-75, Warren Bladon 81-76, Shigeki Maruyama 74-67-WD, Rick Fehr 75-69-WD, Craig Stadler 76-68-WD, Lennie Clements 76-WD.



Round 1

Steve Lowery made a 25-foot putt for eagle at No. 15 and a 15-footer for birdie at 18 and shot 5-under-par 67 to take a one-stroke lead.

On a soft course that played extremely long because of recent rain, only seven players broke 70, the fewest in a round in six years. Six of the rounds came from the afternoon half of the field, which averaged nearly two strokes better than the morning half did.

"I don't think I remember the course playing much longer than it did today," said Larry Mize (68), the only one of the seven who played in the morning.

More than 16 inches of rain since April 1 softened Muirfield Village, not only slowing the fairways but thickening the rough.

"There is more rough than we have ever had here," said Payne Stewart (68), "and the little fringe rough around the greens is tougher than it ever has been. It is just gnarly, nasty stuff."

Round 2

A day before his 35th birthday, John Huston lowered the course record by two strokes with an 11-under par 61 and took a two-stroke lead at 9-under 135.

Huston began the round tied for 63rd but birdied his first five holes, eagled No.7 and turned in 29, a record for the front nine. He had another run of five consecutive birdies on Nos.11-15.

"It was kind of like playing with the bank's money in Vegas," Huston said. "You just don't feel like you can lose. You've got the big 'cush.' If you don't birdie this hole, you birdie the next hole. . . . "It's a fun game when the putts are droppin'."

Huston had a chance to tie the PGA Tour record of 59 before his 3-foot putt to save par at No.17 spun around and out of the cup. His 15-footer for birdie at No.18 burned the edge of the hole.

"The course record is nice," he said, "but winning the Tournament is why we're here."

Round 3

At age 46 and nearly nine years removed from his last PGA Tour victory, Tom Watson woke up the echoes with his best score in 19 years at the Memorial – a 66 – to take a one-stroke lead over Ernie Els (68) at 12-under 204.

"Not exactly like the old days," said Watson, winner of eight major championships and the 1979 Memorial. "I'm trying to make it like the old days.

Watson holed out from a deep bunker in front of No.17 green for one of his six birdies and did not have a bogey in surviving a daylong duel in which five other players also held at least a share of the lead.

"I still feel I have the ability to win," Watson said. 'I haven't won (in a while). I feel I have come close. I have played awfully well for the last three years."

Round 4

Watson shook off a missed 3-foot putt for par on the first hole and survived a late challenge from David Duval to win his second Memorial and his first PGA Tour title in nearly nine years and a span of 141 tour events. Five times during that victory drought, he had finished second.

"God, it feels good. It feels so good to win again," Watson said. "I missed it."

Watson's closing 70 for 14-under 274 gave him a two-stroke victory over Duval (67). In only his second year on the tour and still winless, Duval played the last five holes 5 under par to trim Watson's lead from four strokes to one. But Watson finished him off with a 15-foot birdie putt from above the hole at No.18.

"To be honest with you, if Tom Watson is going to win and I have to wait another week or another month, that's fine," Duval said. "My time will come, I think. If I have to wait because Tom Watson wins the golf tournament, that's fine."

After Watson's bogey on the first hole handed Els a share of the lead, Watson rebuilt his advantage to four strokes with five holes to play. Duval was the only pursuer to make a run at him down the stretch with an eagle at No.15 and birdies at 14, 16 and 18.

Watson's lead was one as he stood on the 18th green, 15 feet above the hole, needing to only two-putt for the win. It was a putt with which he was familiar. Trying to win a second consecutive Memorial in 1980, he had had a longer putt on the same line to force a playoff with David Graham. Watson read it to break slightly right, but it didn't.

Sixteen years later, "I played that thing straight in," he said, "and it went right in the hole."

Stats Leaders

Driving distance: John Daly (285)

Fairways hit: Jay Don Blake, David Duval, David

Edwards (52/56)

Greens in regulation: Rocco Mediate, John Wilson

(57/72)

Scrambling: David Frost, Mike Hulbert (18/23)

Putts per round: Justin Leonard (26)

Dates: May 30-June 2 **Purse:** \$1,800,000 **Par:** 36-36—72 **Yardage:** 7,118

Leaders

First round – Steve Lowery 67; Wayne Westner, Payne Stewart, Larry Mize 68; Woody Austin, Jim Furyk, Allen Doyle 69. Second round – John Huston 135; Ernie Els 137; Westner, Austin, Stewart, Lowery, Tom Watson 138. Third round – Watson 204; Els 205; Huston, Paul Stankowski 206; Lowery, Westner, Davis Love III, David Duval 209.

Cut - 78 players from a starting field of 110 at 3-over-par 147 or better.

Weather – Thursday: Sunny and cool. Friday: Mostly sunny with temperatures rising into the 70s. Saturday: Mostly cloudy. Sunday: Rain, sometimes heavy, with temperatures in the low 60s.

1.	Tom Watson	70-68-66-70- 274	\$324,000.00	43.	Duffy Waldorf	71-74-70-74- 289	5,772.00
2.	David Duval	72-70-67-67-276	194,400.00		Vijay Singh	72-73-70-74- 289	5,772.00
3.	David Frost	73-68-70-67- 278	104,400.00		David Edwards	73-68-73-75- 289	5,772.00
	Mark O'Meara	71-72-68-67- 278	104,400.00		Stewart Cink	73-72-71-73- 289	5.772.00
5.	John Huston	74-61-71-73- 279	72.000.00		Mark McCumber	74-68-72-75- 289	5.772.00
6	Brad Faxon	74-72-68-66- 280	56.340.00		Bob Tway	72-74-71-72- 289	5,772.00
٥.	Mike Hulbert	74-68-69-69- 280	56,340.00	49.		72-71-72-75- 290	4,361.14
	Davis Love III	76-68-65-71- 280	56,340.00	40.	Jim Furvk	69-74-72-75- 290	4.361.14
	Ernie Els	70-67-68-75- 280	56.340.00		Andrew Coltart	75-69-72-74- 290	4,361.14
	Paul Stankowski	73-66-67-74- 280	56.340.00		Peter O'Malley	73-74-70-73- 290	4,361.15
11.	Steve Lowery	67-71-71-72- 281	43,200.00			73-74-70-73- 290	4,361.13
11.		71-69-70-71- 281			Steve Elkington	71-73-73-73- 290	
12	Fuzzy Zoeller		43,200.00		Scott Hoch		4,361.14
13.	Steve Stricker	72-70-70-70- 282	37,800.00		John Wilson	74-71-74-71- 290	4,361.14
14.	Larry Mize	68-70-75-70- 283	31,500.00	56.	Wayne Grady	75-71-69-76- 291	3,960.00
	Michael Bradley	72-70-70-71- 283	31,500.00		Rick Todd	71-73-72-75- 291	3,960.00
	Mark Calcavecchia	72-75-71-65- 283	31,500.00		Allen Doyle	69-74-71-77- 291	3,960.00
	Fred Funk	70-73-68-72- 283	31,500.00		Scott McCarron	73-73-67-78- 291	3,960.00
18.	Kenny Perry	70-70-71-73- 284	25,200.00		Tim Herron	73-69-75-74- 291	3,960.00
	Woody Austin	69-69-73-73- 284	25,200.00		Jim McGovern	76-70-72-73- 291	3,960.00
	Jesper Parnevik	74-70-67-73- 284	25,200.00		Robin Freeman	73-73-72-73- 291	3,960.00
21.	Jeff Maggert	74-71-71-69- 285	18,720.00		John Cook	74-69-76-72- 291	3,960.00
	Justin Leonard	74-72-68-71- 285	18,720.00		Jerry Kelly	76-71-73-71- 291	3,960.00
	Rocco Mediate	73-71-70-71- 285	18,720.00	65.	Bob Lohr	73-68-73-78- 292	3,762.00
	Payne Stewart	68-70-75-72- 285	18,720.00		Brad Bryant	73-73-72-74- 292	3,762.00
	Joe Ozaki	70-71-71-73- 285	18,720.00	67.	Loren Roberts	72-70-73-78- 293	3,690.00
26.	Hal Sutton	74-72-67-73- 286	13,590.00		Jav Don Blake	72-73-73-75- 293	3.690.00
	Craig Stadler	72-71-74-69- 286	13.590.00	69.	John Morse	75-69-74-76- 294	3.618.00
	Mark Brooks	74-69-69-74- 286	13,590.00		Ted Tryba	72-72-74-76- 294	3.618.00
	Tommy Tolles	73-73-72-68- 286	13,590.00	71	Nolan Henke	76-71-72-76- 295	3.546.00
30.	Brett Ogle	73-70-71-73- 287	10,240.00		Phil Mickelson	73-74-76-72- 295	3,546.00
	Mike Heinen	74-73-70-70- 287	10.240.00	73.	John Daly	70-74-73-79- 296	3,474.00
	Tom Purtzer	73-74-67-73- 287	10.240.00		Sandy Lyle	72-74-77-73- 296	3.474.00
	Tom Lehman	71-72-74-70- 287	10.240.00	75.	Scott Simpson	74-69-74-80- 297	3.420.00
	Ben Crenshaw	74-69-70-74- 287	10,240.00	76.	Lanny Wadkins	72-71-76-79- 298	3,384.00
	Curtis Strange	72-71-74-70- 287	10,240.00	77.	Gene Sauers	73-72-76-78- 299	3.330.00
	Keith Fergus	73-68-76-70- 287	10.240.00	11.		72-75-77-75- 299	3,330.00
	Jay Haas	70-70-71-76- 287	10,240.00		Hisayuki Sasaki	12-13-11-13- 299	3,330.00
		68-70-71-78- 287					
20	Wayne Westner		10,240.00				
39.	Joel Edwards	74-73-68-73- 288	7,560.00				
	Larry Nelson	72-70-75-71- 288	7,560.00				
	Emlyn Aubrey	71-75-72-70- 288	7,560.00				
	David Ogrin	74-71-73-70- 288	7,560.00				

Did Not Qualify

Steve Jones 71-77, Corey Pavin 75-73, Peter Jacobsen 72-76, Jeff Sluman 73-75, D.A. Weibring 75-73, Jim Gallagher Jr. 78-70, Paul Goydos 71-77, Andy Bean 77-71, Greg Norman 73-76, Bruce Lietzke 72-77, Gil Morgan 74-75, Scott Verplank 73-76, Omar Uresti 76-73, Todd Demsey 75-74, Billy Andrade 74-77, A-John Harris 74-77, Doug Martin 78-73, Billy Mayfair 75-76, Roger Maltbie 76-75, Mark Wiebe 78-73, Lee Janzen 76-76, Jack Nicklaus 77-75, Kirk Triplett 75-77, Brandel Chamblee 76-76, Lennie Clements 78-74, Don Pooley 77-76, Guy Boros 79-74, Per-Ulrik Johansson 78-76, lan Baker-Finch 78-79, Robert Gamez 81-76, Tom Scherrer 80-79, Patrick Burke 75-WD.



Round 1

After the Muirfield Village course was soaked by more than 7 inches of rain in the two weeks preceding the Tournament, more rain delayed play for 4 1/2 hours and eventually resulted in the opening round being suspended by darkness.

Only 14 players were on the course Thursday morning when rain halted play barely an hour in. PGA Tour officials decided to erase their scores, restart at 1 p.m. and allow the field to lift, clean and place for all four rounds.

"It was a very long day," said Greg Norman, who arrived at the course at 7:30 a.m. and finished his round at 7 p.m. "Waiting to play was very boring. I didn't know what to do, really. I called my wife twice, sat around, chatted with the guys and tried not to eat."

At 6-under-par 66, Norman shared the overnight lead with Mark O'Meara. But Jim McGovern, one of 55 who finished Friday morning, played his last seven holes 4 under par to shoot 65 and take a one-stroke lead.

Round 2

Back to using his lifelong putter, a reshafted "Little Ben," after winning the Masters with another model, Ben Crenshaw (68) needed only 26 putts and birdied three of his last six holes, including a bending 30-footer at No.8, to gain a share the lead at 9-under 135. Robert Gamez (67) had eight birdies to claim the other share.

The delayed completion of the first round also delayed the start of the second and resulted in another 12-hour day at the office for about half of the field.

"We've played a lot of wet years here, but gosh, it's a slog out there," a weary Crenshaw said. "You've got to pick up your feet, it's harder to walk . . . it's a nightmare."

The soft conditions helped 44 players break par in the round, and the 36-hole cut of 145 matched the Tournament record. The 76 golfers who made it were all bunched within 10 strokes of the lead.

"When it's soft and wet, it's just like any other golf course. It isn't as intimidating," said Peter Jacobsen (68).

Round 3

Norman, playing for the first time after a 6-week break from competition, shot 67 for 13-under 203 and a one-stroke lead over Gamez (69).

More rain delayed play for 4 hours, and the field played until dark for the third straight day. The round was not completed until the following morning for the second time in three days.

The lead changed hands just after the siren sounded suspending play because of darkness at 8:20 p.m. Gamez pulled his tee shot at No.12 into the gallery left of the green, missed a 14-foot par putt and dropped to 11 under par. Meanwhile, Norman elected to complete the 14th hole after hitting his tee shot before the siren and holed a 4-footer for birdie to move to 12-under.

Norman and Gamez played their remaining holes Sunday morning in 1 under par.

Round 4

Norman, 40, won his second Memorial in six years, closing with a 66 for a four-stroke victory that was more difficult than the margin indicated.

He preserved a narrow lead by saving par out of high rough behind the 12th green, from trees right of the 15th fairway and from a bunker at No.16 before birdieing each of his last two holes to expand his lead.

"You've got to hand it to him," said Mark Calcavecchia (67), who was one stroke off the lead before he bogeyed No.17 and tied for second place. "It's like, he doesn't miss any big putts. I think he oneputted the entire back nine.

"It's not easy to not touch a club for five weeks, then hack it around at home for a week and come out and blow everybody away. That doesn't happen. It shows you how good he is."

Norman's 19-under 268 total was one stroke off Tom Lehman's record score in 1994. He joined Jack Nicklaus and Hale Irwin as two-time Memorial winners. Norman's previous victory was in 1990, when the final round was canceled because of rain and unplayable conditions

"I think the second one tastes better than the first one because the first one only went 54 holes," he said. "Every year I've come back here, that's been in the back of my mind. I kept saying to myself, 'I want to win this Tournament playing 72 holes."

He said the six weeks off helped.

"I was fresh. I was strong. The layoff did me a world of good," Norman said. "I'm a believer now that keeping yourself as fresh as you can, coming into a tournament rested, gives you the best chance to perform at your best."

Stats Leaders

Driving distance: Vijay Singh (272.9)

Fairways hit: Allen Doyle, David Edwards, Hale Irwin

(55/56)

Greens in regulation: Nick Faldo (65/72)

Scrambling: Ben Crenshaw (18/21), Nick Faldo (6/7)

Putts per round: Wayne Grady (26.75

Dates: June 1-4 **Purse:** \$1,500,000 **Par:** 36-36—72 **Yardage:** 7.104

Leaders

First round – Jim McGovern 65; Mark O'Meara, Greg Norman 66.

Second round – Robert Gamez, Ben Crenshaw 135; Norman, Mile Hulbert, Vijay Singh, Bruce Lietzke, Peter Jacobsen 136.

Third round - Norman 203; Gamez 204; David Duval, David Frost 205.

Cut - 76 players from a starting field of 113 at 1-over-par 145 or better.

Weather – Thursday: First round suspended by rain and lightning at 8:35 a.m. with 16 players on course. Play canceled and round restarted at 1 p.m. off two tees with lift, clean and place in effect. Round suspended by darkness at 8:30 p.m. with 55 players on course. Friday: First round completed in light rain. Overcast and temperatures in the low 70s for second round. Saturday: Play suspended by thunderstorms from 12:40-4:50 p.m. (4 hours, 10 minutes) and by darkness at 8:20 p.m. with 22 players on course. Sunday: Third round completed and final round started at 11:10 a.m. off two tees. Final round played in intermittent rain and temperatures in the low 70s.

1. 2.	Greg Norman David Duval Steve Elkington	66-70-67-66- 269 70-71-64-68- 273 69-68-69-67- 273	\$306,000.00 126,933.34 126,933.33		Scott Hoch Mark Brooks Woody Austin	67-72-72-72- 283 69-75-69-70- 283 67-76-68-72- 283	6,630.00 6,630.00 6.630.00
	Mark Calcavecchia	69-71-66-67- 273	126.933.33		Tom Kite	72-72-67-72- 283	6.630.00
5.	Jay Haas	72-72-66-65- 275	57,630.00		Jim Gallagher, Jr.	67-75-73-68- 283	6,630.00
	Ben Crenshaw	67-68-71-69- 275	57,630.00		Mark O'Meara	66-71-72-74- 283	6,630.00
	Tom Watson	67-71-68-69- 275	57,630.00		Clark Dennis	70-71-74-68- 283	6,630.00
	David Frost	68-72-65-70- 275	57,630.00	47.	Lee Rinker	70-70-72-72- 284	4,494.80
	Robert Gamez	68-67-69-71- 275	57,630.00		D.A. Weibring	70-73-68-73- 284	4,494.80
10.	Nick Price	71-71-69-65- 276	45,900.00		Craig Stadler	68-74-68-74- 284	4,494.80
11.	Kenny Perry	68-74-68-67- 277	40,800.00		Brad Faxon	72-72-71-69- 284	4,494.80
	Vijay Singh	69-67-71-70- 277	40,800.00		Duffy Waldorf	71-71-73-69- 284	4,494.80
13.	Ernie Els	72-68-70-68- 278	30,033.34	52.	Fuzzy Zoeller	70-67-75-73- 285	4,080.00
	Nick Faldo	68-72-70-68- 278	30,033.33	53.	Wayne Grady	69-71-72-74- 286	3,898.66
	Bill Glasson	72-66-71-69- 278	30,033.33		Davis Love III	73-70-70-73- 286	3,898.67
	Fred Funk	72-69-67-70- 278	30,033.34		Steve Jones	72-70-71-73- 286	3,898.67
	Peter Jacobsen	68-68-70-72- 278	30,033.33		Jim Furyk	71-71-68-76- 286	3,898.66
40	Bruce Lietzke	69-67-70-72- 278	30,033.33		John Mahaffey	72-72-72-70- 286	3,898.67
19.	Jeff Sluman	72-70-70-67- 279	22,950.00	ΕO	Larry Mize	72-72-73-69- 286	3,898.67
24	Lee Janzen	69-73-69-68- 279	22,950.00	59.	Phil Mickelson	70-73-71-73- 287	3,740.00
21.	Robert Allenby	71-71-69-69- 280 68-70-74-68- 280	15,958.75 15.958.75		Hubert Green Pavne Stewart	71-74-71-71- 287 70-75-71-71- 287	3,740.00 3.740.00
	Scott Simpson David Edwards	72-71-68-69- 280	15,958.75	62.	Lanny Wadkins	69-72-73-74- 288	3,621.00
	Brad Bryant	69-71-69-71- 280	15.958.75	02.	Don Poolev	72-72-72-72- 288	3.621.00
	Mark McCumber	68-73-68-71- 280	15,958.75		Dillard Pruitt	70-74-72-72- 288	3,621.00
	Craig Parry	69-71-69-71- 280	15,958.75		Curtis Strange	73-72-73-70- 288	3,621.00
	Brett Ogle	70-71-66-73- 280	15,958.75	66	Hal Sutton	69-73-73-75- 290	3,451.00
	Lennie Clements	71-69-66-74- 280	15,958.75	00.	Brian Claar	71-71-73-75- 290	3,451.00
29.	Hale Irwin	70-70-72-69- 281	11.050.00		Jesper Parnevik	73-70-73-74- 290	3,451.00
20.	Tom Lehman	71-69-71-70- 281	11.050.00		Keith Fergus	72-70-74-74- 290	3,451.00
	Scott Verplank	74-69-71-67- 281	11.050.00		Steve Stricker	73-72-72-73- 290	3,451.00
	Bob Tway	72-66-70-73- 281	11,050.00		Gene Sauers	70-73-74-73- 290	3,451.00
	Jay Don Blake	68-71-69-73- 281	11.050.00	72.	Mike Sullivan	67-76-77-72- 292	3,332.00
34.	Gil Morgan	70-70-73-69- 282	8,967.50	73.	Bob Estes	71-72-74-77- 294	3,298.00
	Chip Beck	69-70-74-69- 282	8,967.50	74.	Allen Dovle	73-72-76-74- 295	3.264.00
	Donnie Hammond	72-72-70-68- 282	8,967.50	75.	Nolan Henke	75-70-73-78- 296	3,230.00
	Doug Martin	71-73-70-68- 282	8,967.50	76.	David Graham	73-72-78-79- 302	3,196.00
38.	Jim McGovern	65-73-73-72- 283	6,630.00				-
	Mike Hulbert	68-68-75-72- 283	6,630.00				

Did Not Qualify

Billy Mayfair 72-74, Andrew Magee 74-72, Brandel Chamblee 73-73, Mike Heinen 73-73, Jeff Maggert 73-73, Roger Maltbie 71-75, Charlie Rymer 74-72, Corey Pavin 75-72, Steve Pate 73-74, Greg Kraft 74-73, John Adams 73-74, John Cook 70-77, Eduardo Romero 75-72, Joe Ozaki 72-75, A-John Harris 75-72, Dave Barr 77-71, Kirk Triplett 73-75, Gary Hallberg 75-73, Justin Leonard 73-75, Rick Fehr 72-77, Mark McNulty 73-77, Mike Springer 72-78, Brandt Jobe 78-72, John Huston 74-76, Paul Azinger 76-74, Guy Boros 71-80, Larry Nelson 74-77, Brian Henninger 76-75, Mike Donald 73-78, Billy Andrade 75-77, Glen Day 74-78, Jack Nicklaus 78-75, Andy North 77-77, Dicky Pride 76-78, Neal Lancaster 78-78, Chris Perry 72-WD, Ian Baker-Finch 84-WD.



Round 1

Mark Brooks had eight birdies and an eagle and shot 8-under-par 64 for a three-stroke lead, the second-largest after the first round to Fred Couples' four-shot advantage in 1990.

Brooks' score tied Curt Byrum's record for the first round of the Memorial and was a shot off the course record. It came on a course playing fast for a change, and with the wind blowing as well, only nine golfers bettered 70. the fewest in a round in four years.

"I was really surprised," said John Cook (67), tied with Tom Lehman for second place. "We were thinking yesterday, sitting at lunch, that if you're under par this week going into the last nine holes, you've got a chance to win. That's just the way the golf course was playing, fast and with the wind blowing, coming from all over the place."

Brooks had eight birdies and one bogey in his first 14 holes, and an eagle at No.15 put him in position to equal or better Kenny Perry's course record of 63 in 1991. But he bogeyed No.17 after hitting into fairway and greenside bunkers.

Paul Azinger was unable to defend his 1993 Memorial title while undergoing treatment for cancer.

Round 2

Taking advantage of an early starting time, Lehman shot another 67 for 10-under 134 and a two-stroke lead over Cook (69) and 1992 Memorial winner David Edwards (67).

Lehman saved par on the first two and last two holes. In between, he eagled one hole, birdied three, missed birdie putts on four more and avoided bogey. He had one bogey and Cook none through the first two rounds.

"Coming here, I felt like I hadn't played in four weeks, basically, so I'm a little surprised," said Lehman, whose first tournament in four weeks was the previous week's rain-shortened, 36-hole Byron Nelson Classic. "But when you're in the groove, it doesn't matter if you've played in four weeks. When you're swinging well, you're swinging well, you're swinging well."

Lehman, in his third season on the PGA Tour, also was less than two months removed from a runner-up finish in the Masters. He was the leader entering the final round but was passed by Jose Maria Olazabal on the last nine holes.

Round 3

Lehman persevered through stomach flu and a first-hole bogey to shoot his third 67 and, at 15-under 201, increase his lead over Cook (69) to four strokes, matching the largest 54-hole lead in Tournament history. His next-closest pursuers were seven shots behind.

Cook, a former Ohio State star and fan favorite, led by two strokes at the turn. But his Tournament-record streak of 74 holes without a bogey, dating to the previous year's Memorial, ended at No.10 with a threeputt bogey from 50 feet, and Lehman evened the score with a birdie from 12 feet at the same hole.

Two more birdies by Lehman, at Nos.12 and 15, sent him in front of Cook by two, and the margin doubled at 18 when Lehman birdied from 16 feet and Cook three-putted again, from 45 feet.

"I didn[†]t hit it in the right spots on the back nine," Cook said. "They've got the course just about where they want it this year, nice and hard and quick, and you've got to hit it to the right spots or you're history." Bob Tway (69) tied Jack Rule's 30-year-old PGA Tour record when he recorded his second hole in one of the Tournament at No. 12. He aced No. 8 in the first round.

Round 4

Lehman joined Keith Fergus and Kenny Perry in making the Memorial his first PGA Tour victory, finishing with a fourth consecutive 67 for a Memorial-record score of 20-under 268 and a five-stroke victory over Greg Norman (64), the No.1 player in the world.

"I played about as well as I could play," said Lehman, 35. "The last six or seven holes, I was getting standing ovations and I'd get tears in my eyes."

Lehman left his pursuers no hope after he birdied Nos.7, 8 and 9 to reach 19 under par. He was as low as 21 under on his final nine holes.

"I wanted to torch the front nine. I wanted to get so far ahead, I couldn't get caught," he said.

Lehman languished on the PGA Tour for three years in the mid-'80s and played foreign tours and minitours for a few years. His second chance came after he led the Ben Hogan Tour money list in 1991 to earn another shot at the big tour.

"I've been close more than a few times the last three years," said Lehman, the Masters runner-up. "I'd made a career of beating myself. This week, for one of the few times in my career, I went out and didn't beat myself. Three bogeys in four rounds for me is excellent, especially on a course this good."

Stats Leaders

Driving distance: Davis Love III (301.3) **Fairways hit:** Kirk Triplett (53/56)

Greens in regulation: John Cook (61/72)

Scrambling: John Cook (10/11)

Putts per round: Ben Crenshaw (27.25)

Dates: May 19-22 Purse: \$1,500,000 Par: 36-36—72 Yardage: 7,104

Leaders

First round – Mark Brooks 64; Tom Lehman, John Cook 67; Scott Simpson 68.

Second round – Lehman 134; Cook, David Edwards 136; Ben Crenshaw, Donnie Hammond 138.

Third round – Lehman 201; Cook 205; Hammond, Edwards 208; Norman, Brooks, Bob Estes 209.

Cut – 74 players from a starting field of 113 at 4-over-par 148 or better.

Weather - Mostly sunny every day. Breezy the first two days with temperatures in the 60s, rising into the 80s by Sunday.

1.	Tom Lehman	67-67-67-268	\$270,000.00	38.	Jesper Parnevik	70-75-72-72-289	6,150.00
2.	Greg Norman	70-69-70-64-273	162,000.00		Peter Jacobsen	72-75-70-72-289	6,150.00
3.	John Cook	67-69-69-71-276	102,000.00		Bob Tway	71-77-69-72-289	6,150.00
4.	Donnie Hammond	69-69-70-69-277	72,000.00		Fulton Allem	74-70-72-73-289	6,150.00
5.	David Edwards	69-67-72-70-278	60,000.00		Bob Lohr	74-74-68-73-289	6,150.00
6.	Robert Gamez	77-69-66-67-279	54,000.00		Steve Stricker	72-75-69-73-289	6,150.00
7.	Ben Crenshaw	72-66-74-68-280	48,375.00		Jim McGovern	72-69-74-74-289	6,150.00
	Mark Brooks	64-75-70-71-280	48,375.00	45.	Ted Tryba	70-76-76-68-290	4,392.00
9.	Brad Faxon	72-68-72-69-281	42,000.00		Mike Springer	72-71-78-69-290	4,392.00
	Jeff Maggert	71-74-66-70-281	42,000.00		Davis Love III	71-70-73-76-290	4,392.00
11.	David Frost	69-71-71-71-282	34,500.00		Ernie Els	72-74-68-76-290	4,392.00
	Gary Hallberg	77-66-68-71-282	34,500.00		Steve Elkington	69-72-72-77-290	4,392.00
	Steve Lowery	71-70-69-72-282	34,500.00	50.	Ed Humenik	74-74-74-69-291	3,652.50
14.	Curtis Strange	74-69-73-67-283	25,500.00		Fred Funk	73-72-74-72-291	3,652.50
	Scott Hoch	71-73-71-68-283	25,500.00		Brian Henninger	74-69-72-76-291	3,652.50
	Hale Irwin	73-70-70-70-283	25,500.00		Billy Mayfair	69-71-72-79-291	3,652.50
	Scott Simpson	68-72-72-71-283	25,500.00	54.	Mark O'Meara	75-69-74-74-292	3,435.00
	Chip Beck	72-70-70-71-283	25,500.00		Rick Fehr	75-72-71-74-292	3,435.00
19.	Jay Haas	72-70-74-68-284	18,180.00		Nolan Henke	72-71-73-76-292	3,435.00
	Bruce Lietzke	72-71-73-68-284	18,180.00		Mark Calcavecchia	74-74-68-76-292	3,435.00
	Yoshinori Mizumaki	72-73-69-70-284	18,180.00	58.	Bradley Hughes	74-73-74-72-293	3,345.00
	Larry Mize	74-67-71-72-284	18,180.00		Wayne Levi	72-76-68-77-293	3,345.00
	Bob Estes	71-68-70-75-284	18,180.00	60.	Lee Janzen	72-75-75-72-294	3,255.00
24.	Kenny Perry	71-73-71-70-285	13,800.00		John Mahaffey	73-75-72-74-294	3,255.00
	Kirk Triplett	72-71-69-73-285	13,800.00		Craig Stadler	71-73-73-77-294	3,255.00
26.	Mike Heinen	71-73-76-66-286	11,325.00		Wayne Grady	73-70-70-81-294	3,255.00
	Billy Andrade	74-71-73-68-286	11,325.00	64.	A-Allen Doyle	75-72-75-73-295	_
	Loren Roberts	71-74-70-71-286	11,325.00		Andy North	76-71-72-76-295	3,165.00
	John Huston	73-74-68-71-286	11,325.00		Paul Goydos	74-72-71-78-295	3,165.00
30.	David Duval	73-73-72-69-287	9,315.00	67.	Doug Martin	72-75-75-74-296	3,105.00
	Hajime Meshiai	73-74-71-69-287	9,315.00		Keith Clearwater	73-73-72-78-296	3,105.00
	Corey Pavin	76-69-70-72-287	9,315.00	69.	Mike Standly	76-72-74-75-297	3,060.00
	Larry Nelson	72-74-69-72-287	9,315.00	70.	Joe Ozaki	72-76-75-75-298	3,030.00
	Lennie Clements	71-71-72-73-287	9,315.00	71.	John Daly	74-74-73-78-299	3,000.00
35.	Clark Dennis	72-74-73-69-288	7,725.00	72.	Bill Kratzert	73-74-78-75-300	2,955.00
	Jim Thorpe	70-75-72-71-288	7,725.00		Andy Bean	76-71-70-83-300	2,955.00
	Tom Watson	77-69-70-72-288	7,725.00	74.	Dave Rummells	74-71-77-80-302	2,910.00

Did Not Qualify

Jay Don Blake 74-75, A-lain Pyman 76-73, Glen Day 75-74, Fuzzy Zoeller 76-73, Hal Sutton 73-76, Tom Purtzer 74-75, Lanny Wadkins 77-73, Nick Faldo 76-74, Jay Delsing 71-79, Neal Lancaster 71-79, Dan Forsman 72-78, A-John Harris 70-80, John Morse 78-72, Dave Barr 74-77, Steve Pate 76-75, Bobby Wadkins 77-74, Joey Sindelar 75-76, Jeff Sluman 80-72, Roger Maltbie 75-77, John Inman 78-74, Payne Stewart 78-74, Grant Waite 77-75, Ted Schulz 74-78, Tony Johnstone 74-78, Greg Kraft 74-78, Jack Nicklaus 75-77, Seiki Okuda 78-75, Brett Ogle 74-79, Andrew Magee 79-75, Keith Fergus 76-78, Craig Parry 77-78, Ian Baker-Finch 79-76, Jim Gallagher Jr. 77-78, Carlos Franco 80-75, Michael Allen 76-80, Howard Twitty 78-78, Vijay Singh 78-78, David Graham 81-77, Greg Twiggs 78-82.



Round 1

Donnie Hammond and Davis Love III shot 6-underpar 66 in a steady drizzle to lead 58 players who broke par, the most ever in the first round of the Memorial. The onslaught came a day after a 4 1/2-hour rain softened the course.

"When you get easy conditions, the guys are going to tear it up – and they did," course designer and Tournament founder Jack Nicklaus said.

Love had six birdies and no bogeys and missed two more birdie chances from 4 feet. Hammond had five birdies in a row, all from inside 10 feet, on Nos.3 through 7.

"Conditions are perfect," Love said. "The greens and fairways are great, the rough is consistent and there was no wind. It couldn't be any better than it was today."

Bobby Wadkins had the first double eagle in Memorial history, holing a 4-wood from 237 yards at the par-5 No.15.

Round 2

Payne Stewart changed his putting stance during a 3 1/2-hour rain delay, birdied the three holes he played after the adjustment, and shot 66 to tie Fred Couples (68) for the lead at 9-under 135. They were one stroke better than Greg Norman (68).

After closing his shoulders to the target in his stance, Stewart chipped in from 25 feet at No.16 and holed putts of 10 feet at 17 and 20 feet at 18.

"I'm playing very well. I'm very comfortable with my game," said Stewart, a frequent contender at Muirfield Village. "I understand how to play this golf course whatever the conditions are. It's one of those places where my game always seems to fall in line."

Couples had eight birdies, two bogeys and a double bogey.

With the last starting time delayed until 5:30 p.m. after portions of the course were flooded, 18 players completed the round Saturday morning.

The cut was a record-low 145 for the second consecutive year.

Round 3

Stewart, runner-up once and third twice in the previous four Memorials, shot 67 for 14-under 202 and

a three-stroke lead over Paul Azinger (68). It was the second-best 54-hole score in the Memorial.

"My time is going to come. Maybe it'll be tomorrow," Stewart said after his fifth consecutive round in the 60s in the Memorial.

Stewart birdied three of his last six holes and seemed unaffected by temperatures in the 50s and a 15 mph wind that helped blow his playing partners, Couples (73) and Norman (74), well off his pace.

"I felt like I did what I wanted to do, which was to continue to play the golf course," Stewart said. "I know how to play this golf course. It's a tougher golf course with the wind. You have to be very patient. You're going to get your opportunities. Just don't make a mistake at the wrong time."

Round 4

Azinger holed out for birdie from a bunker left of the 18th green to turn the tables on Stewart and steal a one-stroke win.

"I had tears in my eyes before I came out of the bunker," Azinger said.

"I can remember in '86 when Bob (Tway) won the PGA (by holing a bunker shot) and he cried, and I said, 'What a baby. I'd never cry at a golf tournament.'

"But I couldn't help it. It was such a shock for it to go in, and then my best friend on tour's out there and I did it to him. It was really hard."

The two teed off No.18 with Stewart at 14 under par and one stroke ahead of Azinger and Corey Pavin, who was in the clubhouse after a 67. Both bunkered their approach shots. Stewart escaped to 8 feet past the pin, leaving Azinger to play his sand shot from 25 feet. Any thought of holing it, he said, "was not really realistic" despite him being one of the PGA Tour's best bunker players.

But hole it he did. It capped a round of 69 for 14-under 274. Stewart, stunned, three-putted for bogey and a 74 and finished third, one stroke behind Pavin, for the third time in five years.

Stewart had a three-stroke lead to start the round but lost it with bogeys at Nos.5, 8 and 9, twice hitting into water. It created a shootout down the stretch, with 10 golfers separated by no more than two strokes with four holes to play.

"I didn't play well enough to win today, so I didn't," Stewart said. "That's the case on a good golf course like this. The cream comes to the top. I curdled."

Stats Leaders

Driving distance: John Daly (273.4)

Fairways hit: Bill Glasson, Corey Pavin (54/56) **Greens in regulation:** Corey Pavin, Dillard Pruitt

(59/72)

Scrambling: Keith Clearwater (19/23) Putts per round: Paul Azinger (27)

Dates: June 3-6 **Purse:** \$1,400,000 **Par:** 36-36—72 **Yardage:** 7.104

Leaders

First round – Donnie Hammond, Davis Love III 66; Dudley Hart, Joe Ozaki, Jumbo Ozaki, Kenny Perry, John Cook, Fred Couples, Jim McGovern, Jay Haas 67.

Second round – Couples, Payne Stewart 135; Greg Norman 136; Paul Azinger, Jay Haas, Wayne Levi, Jumbo Ozaki 137. Third round – Stewart 202; Azinger 205; Bill Glasson 206; Jim McGovern, Davis Love 207.


Cut - 73 players from a starting field of 114 at 1-over-par 145 or better.

Weather – Thursday: Overcast with some drizzle and temperatures in the 50s. **Friday:** Heavy rain and lightning suspended play from 12:58-4:30 p.m. (3 hours, 32 minutes). Play was called for the day at 8:38 p.m. because of darkness with 18 players on the course. **Saturday:** Windy with temperatures in the 50s. **Sunday:** Partly cloudy with temperatures climbing into the 70s.

1.	Paul Azinger	68-69-68-69-274	\$252.000.00	40.	Craig Stadler	73-72-73-69-287	5.040.00
2.	Corey Pavin	69-70-69-67-275	151,200.00		Ted Schulz	70-71-77-69-287	5,040.00
3.	Payne Stewart	69-66-67-74-276	95,200.00		Russ Cochran	70-74-72-71-287	5,040.00
4.	Greg Norman	68-68-74-67-277	50,750.00		Dillard Pruitt	70-74-72-71-287	5.040.00
	Jumbo Ozaki	67-70-73-67-277	50,750.00		Ian Baker-Finch	75-69-72-71-287	5,040.00
	Jay Haas	67-70-72-67-277	50,750.00		Billy Andrade	71-72-72-72-287	5,040.00
	Brad Faxon	69-69-70-69-277	50,750.00		Mike Standly	69-72-74-72-287	5.040.00
	Fred Couples	67-68-73-69-277	50.750.00		Brad Fabel	70-71-73-73-287	5.040.00
	Jim McGovern	67-71-69-70-277	50,750.00	48.	Dave Rummells	68-73-77-70-288	3,738.00
10.	Bill Glasson	69-69-68-72-278	36,400.00		John Huston	70-73-73-72-288	3,738.00
	Davis Love III	66-72-69-71-278	36,400.00	50.	Lee Janzen	72-69-78-70-289	3,328.00
12.	Jeff Maggert	73-72-68-67-280	28,350.00		David Edwards	69-75-74-71-289	3,328.00
	John Cook	67-73-71-69-280	28,350.00		Tommy Nakajima	70-73-74-72-289	3,328.00
	Michael Allen	70-72-70-68-280	28,350.00		Bob Estes	72-71-73-73-289	3,328.00
	Wayne Levi	68-69-72-71-280	28,350.00		Joe Ozaki	67-73-76-73-289	3,328.00
16.	Fuzzy Zoeller	71-69-73-68-281	22,400.00		Michael Bradley	72-66-76-75-289	3,328.00
	Dudley Hart	67-71-70-73-281	22,400.00		John Mahaffey	71-74-69-75-289	3,328.00
	Vijay Šingh	71-69-68-73-281	22,400.00	57.	Curtis Strange	72-72-76-70-290	3,136.00
19.	Greg Twiggs	70-69-71-72-282	18,200.00		Scott Simpson	75-70-74-71-290	3,136.00
	Kenny Perry	67-74-69-72-282	18,200.00		Gary Hallberg	70-72-73-75-290	3,136.00
	Ben Crenshaw	70-69-71-72-282	18,200.00	60.	Mark McCumber	73-72-75-71-291	3,066.00
22.	Phil Mickelson	73-70-72-68-283	14,560.00		Larry Nelson	71-74-72-74-291	3,066.00
	D.A. Weibring	72-70-72-69-283	14,560.00	62.	Lanny Wadkins	73-72-73-74-292	3,024.00
	Donnie Hammond	66-76-69-72-283	14,560.00	63.	Jay Don Blake	71-74-76-72-293	2,982.00
25.	David Frost	75-69-71-69-284	10,920.00		Dave Barr	68-73-73-79-293	2,982.00
	Joey Sindelar	70-72-73-69-284	10,920.00	65.	Dan Forsman	72-71-77-74-294	2,940.00
	Scott Hoch	71-70-73-70-284	10,920.00	66.	Gil Morgan	72-73-75-75-295	2,884.00
	Mark Weibe	69-71-73-71-284	10,920.00		Mark O'Meara	70-71-77-77-295	2,884.00
	Bobby Wadkins	68-72-72-72-284	10,920.00		Robert Gamez	70-72-76-77-295	2,884.00
30.	Phil Blackmar	69-74-72-70-285	8,890.00	69.	David Peoples	70-75-76-75-296	2,828.00
	Grant Waite	69-72-74-70-285	8,890.00	70.	Don Pooley	74-71-78-74-297	2,786.00
	Brian Claar	70-69-74-72-285	8,890.00		John Daly	70-70-79-78-297	2,786.00
	Rocco Mediate	69-71-73-72-285	8,890.00	72.	Jack Nicklaus	70-75-81-72-298	2,744.00
34.	Chip Beck	71-73-74-68-286	7,070.00	73.	Andrew Magee	72-73-81-74-300	2,716.00
	Steve Pate	70-72-74-70-286	7,070.00				
	Keith Clearwater	70-73-72-71-286	7,070.00				
	Loren Roberts	72-69-74-71-286	7,070.00				
	Mike Hulbert	69-72-74-71-286	7,070.00				
	Peter Jacobsen	72-70-71-73-286	7,070.00				

Did Not Qualify

Bill Britton 72-74, Joel Edwards 71-75, Bruce Fleisher 73-73, Wayne Grady 74-72, Tom Lehman 77-69, Larry Mize 72-74, Hale Irwin 70-76, Tom Purtzer 72-74, Andy Bean 76-71, Craig Parry 70-77, Blaine McCallister 72-75, Mike Springer 73-74, Mark Carnevale 72-75, Tom Sieckmann 72-76, Tom Watson 72-76, Fulton Allem 72-76, Brian Watts 76-72, Jay Delsing 74-74, Robert Allenby 73-75, Rick Fehr 73-75, Roger Maltbie 72-77, Hubert Green 75-74, Fred Funk 75-74, A-Allen Doyle 73-76, Duffy Walforf 75-75, Peter O'Malley 80-70, Ed Dougherty 72-80, David Graham 79-73, Howard Twitty 75-77, Richard Zokol 78-74, Jim Gallagher Jr. 75-77, Bob Tway 76-76, A-Stephen Dundas 79-74, Hal Sutton 74-79, Masahiro Kuramoto 75-79, Kenny Knox 81-75, Arnold Palmer 77-81, Nolan Henke 77-WD, Brad Bryant 71-WD, Mark Calcavecchia 75-WD, Brett Ogle 77-WD.



Round 1

After three years of risking Mother Nature's fickleness in early to mid-May, the Memorial started later than ever before, on June 4.

It couldn't escape the rain, however, which turned Muirfield Village into what Doug Tewell described as a "large dartboard." Eighteen golfers shot in the 60s and 41 finished under par in a light, intermittent rain that amounted to only .25 of an inch over 18 hours but was enough to make the greens receptive.

Nolan Henke, whose putting had hampered his ability to score all season on the PGA Tour, had eight birdies in a 7-under-par 65 that gave him a two-stroke lead. He hit 13 of 14 fairways and 16 of 18 greens in regulation.

"The pins were in pretty tough spots, but you had the rain helping you out," Henke said. "You could throw your shots at the pin and not worry about what the ball was going to do the next 20 feet."

"What I was worried about was my putting, and the greens being wet helped me out. The few times I did my power jab into the ball, it only went 2 or 3 feet by the hole instead of going 6 or 7 feet by."

Round 2

Joey Sindelar, a crowd favorite from Ohio State, birdied three of his last five holes and shot 65 to tie Henke (69) for a one-stroke lead at 10-under 134.

The pair finished their rounds before storms suspended play in mid-afternoon. After a brief resumption, the round was called for the day at 6:25 p.m. and completed Saturday morning with 33 players having to return to the course.

The cut at 1-over 145 was a record low for the Memorial

Sindelar's game had been slumping for several years and he was in the Memorial field only because of a sponsor's exemption.

"It's been a long time for me," he said, "but I finally feel I'm there again. I'm very pleased."

Round 3

Sindelar (67) birdied four of his last five holes to reach 15-under 201 and take a three-shot lead as rain fell for the third day in a row but not enough to cause a suspension.

Because the round did not begin until 12:30 p.m., those at the front of the field were forced by the afternoon television window to start their rounds on the back nine because most of the TV cameras were located there.

Sindelar birdied Nos.8 and 9 to cap his late run. "To get in with those two birdies felt very good," he said

The field averaged a Tournament-record 70.091 strokes for the round.

Round 4/Playoff

A marathon week on a water-logged course ended in near-darkness when Rick Fehr bogeyed the second hole of sudden death (No.17) out of a squishy lie and David Edwards won with a two-putt par from 20 feet.

It was the second PGA Tour victory, and first since 1984, for Edwards, 36. He birdied the last two holes of regulation, from 20 and 12 feet, and gained a share of the lead when Fehr missed a 6-foot putt and bogeyed No.17.

"I wasn't thinking a lot about winning," Edwards said, "but if you hang in there in this game, it just seems like things eventually turn around. I'm not long and I'm not strong. I just have to work with what I got, and today things went my way."

After waiting out a 2-hour, 20-minute weather suspension that began not long after they teed off, Edwards and Fehr each shot 67 to finish regulation play at 15-under 273. They were one stroke ahead of Payne Stewart (66) and Sindelar, (73), who lost his lead by playing his first four holes 4 over par. He still had a chance to make the playoff, though, until he missed an 8-foot birdie putt at No.18.

On the decisive playoff hole, Fehr took relief from water in the fairway, but his drop sank into spongy turf.

"It had the look of an imbedded ball," he said, "but they said it wasn't because it hadn't broken any ground. It was a good enough lie where, with a perfect shot, I would have pulled it off."

Rather than ask for another ruling as darkness descended – a decision for which he second-guessed himself afterward – Fehr played a 5-iron that landed 25 yards short of the green, in heavy rough, and he missed a 12-foot putt to save par.

Edwards, who birdied one hole after receiving an advantageous drop and saved par twice out of water hazards, acknowledged he got some good breaks during the round. But "without breaks," he said, "I'm not good enough to beat all these guys."

The field averaged a record score of 71.303 strokes for 72 holes.

Stats Leaders

Driving distance: Andrew Magee (271.9) **Fairways hit:** Brian Claar (56/56)

Greens in regulation: Andrew Magee (61/72)

Sand saves: Lee Janzen (12/15) Putts per round: Larry Mize (26.25)

Dates: June 4-7 **Purse:** \$1,300,000 **Par:** 36-36—72 **Yardage:** 7,104

Leaders

First round - Nolan Henke 65; Mark Brooks 67.

Second round – Henke, Joey Sindelar 134; Brooks, Don Pooley, Paul Azinger 135; David Edwards 136.

Third round - Sindelar 201; Brooks, Jeff Maggert 204; Henke, Pooley 205.


Cut - 77 players from a starting field of 113 at 1-over-par 145 or better.

Weather – Thursday: Rain off and on all day with temperatures in the 60s. **Friday:** Rain and lightning suspended play from 3:15-5:05 p.m. (1 hour, 50 minutes) and again at 6 p.m. Play was called for the day at 6:25 p.m. with 33 players on the course. **Saturday:** Sloppy course conditions postponed the start of the round until 12:30 p.m. **Sunday:** Rain and wet conditions caused a suspension of play from 2:30-4:50 p.m. (2 hours, 20 minutes).

1.	David Edwards (won playoff with par on se	71-65-70-67-273	\$234,000.00		Doug Tewell Jeff Sluman	68-71-69-74-282 68-75-65-74-282	6,137.86 6.137.85
	Rick Fehr	69-70-67-67-273	140.400.00		Ronnie Black	69-71-67-75-282	6.137.85
3.	Pavne Stewart	72-70-66-66-274	75.400.00	42	Ted Schulz	72-69-71-71-283	4.420.00
٥.	Joey Sindelar	69-65-67-73-274	75.400.00	٦٤.	Corev Pavin	73-72-67-71-283	4.420.00
5	Nolan Henke	65-69-71-70-275	49.400.00		Tom Lehman	71-72-71-69-283	4.420.00
0.	Mark Brooks	67-68-69-71-275	49.400.00		Mike Standly	69-68-71-75-283	4.420.00
7.	David Frost	72-70-69-65-276	37.830.00		Dan Forsman	74-71-70-68-283	4.420.00
	Larry Mize	73-66-69-68-276	37,830.00		Steve Pate	73-70-76-64-283	4,420.00
	Tom Kite	74-67-67-68-276	37,830.00	48.	John Cook	71-68-72-73-284	3,267.34
	Vijay Singh	73-68-66-69-276	37.830.00		Bill Glasson	70-74-68-72-284	3.267.34
	Bob Gilder	71-67-68-70-276	37,830.00		Neal Lancaster	69-75-68-72-284	3.267.33
12.	Lee Janzen	74-70-67-66-277	28,600.00		Jack Nicklaus	74-69-70-71-284	3.267.33
	Jeff Maggert	71-67-66-73-277	28,600.00		Rocco Mediate	72-70-68-74-284	3,267,33
14.	Steve Elkington	75-66-70-67-278	22,100.00		Wayne Grady	72-73-69-70-284	3,267.33
	Billy Andrade	72-72-69-65-278	22,100.00	54.	Bill Britton	68-74-68-75-285	2,951.00
	Andrew Magee	71-67-71-69-278	22,100.00		Jim Hallet	74-70-70-71-285	2,951.00
	Tom Purtzer	70-69-69-70-278	22,100.00		Wayne Levi	72-72-70-71-285	2,951.00
	Paul Azinger	68-67-71-72-278	22,100.00		Jay Don Blake	74-68-73-70-285	2,951.00
19.	Jim Gallagher, Jr.	70-69-72-68-279	16,315.00		Mark McCumber	70-70-75-70-285	2,951.00
	Davis Love III	70-68-72-69-279	16,315.00		Tommy Nakajima	73-68-76-68-285	2,951.00
	Joe Ozaki	73-69-68-69-279	16,315.00	60.	Gil Morgan	72-70-69-75-286	2,808.00
	Curtis Strange	72-67-68-72-279	16,315.00		Keith Clearwater	68-70-74-74-286	2,808.00
23.	Dillard Pruitt	71-70-70-69-280	12,480.00		Mike Hulbert	73-72-69-72-286	2,808.00
	Fred Funk	68-72-70-70-280	12,480.00		Mike Harwood	72-69-74-71-286	2,808.00
	Don Pooley	68-67-70-75-280	12,480.00		Jay Haas	71-72-73-70-286	2,808.00
26.	Tom Watson	72-70-70-69-281	8,847.23	65.		68-74-74-71-287	2,704.00
	Fuzzy Zoeller	74-69-69-69-281	8,847.23		Roger Maltbie	73-72-71-71-287	2,704.00
	Bruce Fleisher	71-70-70-70-281	8,847.22		John Huston	70-75-71-71-287	2,704.00
	David Gilford	76-68-68-69-281	8,847.22	68.	D.A. Weibring	72-71-71-74-288	2,626.00
	Duffy Waldorf	74-71-67-69-281	8,847.22		Larry Nelson	71-73-73-71-288	2,626.00
	Jim Woodward	71-69-70-71-281	8,847.22		Bob Lohr	73-70-75-70-288	2,626.00
	David Toms	71-72-71-67-281	8,847.22	71.	Wayne Riley	69-73-73-75-290	2,535.00
	Greg Norman	69-73-67-72-281	8,847.22		Mark Calcavecchia	73-71-71-75-290	2,535.00
0.5	Brian Claar	71-69-68-73-281	8,847.22		Mike Donald	73-72-70-75-290	2,535.00
35.	Jay Delsing	72-71-69-70-282	6,137.86	7.5	Scott Hoch	72-71-75-72-290	2,535.00
	Ken Green	70-72-71-69-282	6,137.86	75.	Hal Sutton	70-74-73-74-291	2,470.00
	Chip Beck	68-72-70-72-282	6,137.86	76.	Ronan Rafferty	70-74-74-75-293	2,444.00
	Peter Jacobsen	74-71-68-69-282	6,137.86				

Did Not Qualify

Brad Bryant 74-72, Gary Hallberg 76-70, Scott Simpson 76-70, Kenny Perry 73-73, Ian Baker-Finch 72-74, Craig Parry 75-71, Mark O'Meara 74-72, Howard Clark 75-72, Craig Stadler 77-70, Jose Maria Olazabal 75-72, Andy Bean 73-74, Tom Sieckmann 72-75, Brad Faxon 74-73, Todd Hamilton 77-70, Billy Ray Brown 77-71, Richard Zokol 73-75, Blaine McCallister 77-71, Tom Weiskopf 77-72, Doug Martin 77-72, Kirk Triplett 84-66, Jim Thorpe 75-75, Ricky Kawagishi 73-77, Phil Blackmar 74-76, A-David Eger 77-74, Kenny Knox 75-77, A-Allen Doyle 79-73, Andy North 78-74, Hubert Green 77-76, John Daly 78-75, Gene Sauers 78-77, David Graham 79-76, A-Gary Wolstenholme 79-77, A-Mitch Voges 87-71, Dave Rummells 74-WD, Bob Tway 76-WD, Jodie Mudd 79-WD, Lanny Wadkins 71-69-73-DQ.



Round 1

Corey Pavin, winner in Atlanta four days earlier and the leading money-winner on the PGA Tour, stayed hot with a bogey-free, 6-under-par 66 that gave him a onestroke lead over Dave Rummells.

With the Memorial one week later than the previous two years, the field was greeted by warm and humid weather, and scoring reflected it as 32 golfers broke par, most in a round in four years.

Round 2

Kenny Perry, a non-winner in his fifth year on the PGA Tour, had eight birdies and a hole in one on No.16 and broke the course record with a 63 to take a three-stroke lead at 11-under 133.

"I didn't know anything about the record," Perry said. "I got in a situation out there where I didn't even know how many under par I was.

"A day like today just happens. You can't account for it."

Perry began his round by making birdie putts of 40, 30 and 12 feet on the first three holes. Later, he was 6 under par in a six-hole stretch from Nos.11 through 16.

"A start like that is unbelievable in itself. The three early birdies took the pressure off me," he said.

"I couldn't believe it when that shot on 16 rolled in. The day was just unbelievable. It was just an unbelievable round. I've never seen so many balls go in the hole."

Forty-nine players broke par, tying the Memorial's single-round record set in the first round in 1987.

Round 3

Perry (69) putted only 25 times for the second day in a row and finished 14-under 202 to retain his lead by two strokes over Pavin (67).

Perry had only one bogey for the second straight day, birdied four of his first 12 holes, saved par twice on the back nine and caught a break when his second shot at No.15 avoided the creek after hitting a tree.

"Today was a big day for me personally," he said. "I've had some setbacks in my career and today was an important round for me. I needed to go out there and shoot a good score.

"It was a nice round to back up the round of yesterday. I wasn't as nervous as I thought I would be."

Two-time Memorial winners Hale Irwin (65-207) and Jack Nicklaus (69-208) joined the hunt. Irwin birdied seven of his last 12 holes while Nicklaus had one bogey in his previous 45 holes dating to the first round. "I don't think its going to be a giveaway for Kenny Perry." Irwin said. "There is such a thing as getting out

Perry," Irwin said. "There is such a thing as getting out in front of the field and then not knowing how to play out in front."

Round 4/Playoff

While most of his pursuers fell away, Perry's lead swelled to six strokes after he birdied the par-5 No.5. But he could not shake Irwin, whose own birdie at 5, in the group ahead of Perry's, started a run of six birdies in seven holes. That cut the margin between them to one after Perry hit his approach at No.9 into water and double-bogeyed.

"Hale was making quite a racket in front of us," Perry said. "but I never looked at a leaderboard."

Irwin (66), who one-putted 10 of 11 holes from Nos.7 through 17, took the lead with birdies at Nos. 12 and 15. But Perry (71) regained it with with birdies at 15 and 16. His missed 5-foot par putt at 17 deadlocked the two again, however, and after pars at 18, they went to sudden death tied at 15-under 273.

"I thought that birdie at 12 might set up something," Irwin said, "but I couldn't shake him."

Irwin hit a tree on the first hole of the playoff (No.15) and left himself no second shot to the green on the par-5. Perry split the fairway with a perfect drive, reached the green with a 2-iron from 237 yards and gave himself a 25-foot putt for eagle.

Irwin's bad break was reminiscent of his playoff loss to Roger Maltbie in the first Memorial in 1976, when Maltbie's wayward approach to No.17 hit a gallery-rope stake and caromed on the green, enabling Maltbie to par the hole and extend the playoff, which he won on the next hole.

"I felt it was his Tournament to win and not lose on the playoff hole," Irwin said. "That's a driving hole only. If you hit a good drive, you're OK. If you don't, you're cooked."

Irwin missed the green with his third shot, failed to hole his chip, and Perry, 30, two-putted for birdie and his first PGA Tour victory.

"This showed to me I could finally do it," he said. "I just wanted to execute under the pressure. In the past, I wasn't able to do that. It's nice to know I could do it. It means a lot to me."

Stats Leaders

Driving distance: John Daly (292.1) **Fairways hit:** Allen Doyle (51/56)

Greens in regulation: Craig Stadler (55/72)

Sand saves: Corey Pavin (11/13) Putts per round: David Frost (26.75)

Dates: May 16-19 **Purse:** \$1,200,000 **Par:** 36-36—72 **Yardage:** 7,104

Leaders

First round – Corey Pavin 66; Dave Rummells 67; Fuzzy Zoeller 68. **Second round** – Kenny Perry 133; Chip Beck 136; Zoeller, Pavin 137; Doug Tewell, Andy Bean 138. **Third round** – Perry 202; Pavin 204; Hale Irwin, Ted Schulz 207; Jack Nicklaus 208; Rummells 209.

Cut – 78 players from a starting field of 103 at 4-over-par 148 or better.

Weather – Thursday-Friday: Temperatures in the low 80s and humid. Saturday: Morning thunderstorm delayed start of play until 10:05 a.m. Temperatures in the 60s with lower humidity afterward. Sunday: Mostly sunny with temperatures in the low 70s.

1.	Kenny Perry	70-63-69-71-273	\$216,000.00		Buddy Gardner	73-73-70-73-289	4,560.00
_	(won playoff with birdie o		400 000 00		Brian Tennyson	70-74-72-73-289	4,560.00
2.	Hale Irwin	73-69-65-66-273	129,600.00		Mark Calcavecchia	73-71-72-73-289	4,560.00
3.	Corey Pavin	66-71-67-71-275	81,600.00		Kenny Knox	71-71-73-74-289	4,560.00
4.	Mike Hulbert	73-67-72-67-279	52,800.00		David Peoples	70-73-72-74-289	4,560.00
•	Craig Stadler	71-70-70-68-279	52,800.00		Fulton Allem	75-67-72-75-289	4,560.00
6.	Ian Baker-Finch	69-73-69-69-280	41,700.00	40	Davis Love III	72-74-68-75-289	4,560.00
•	Chip Beck	70-66-74-70-280	41,700.00	48.	Peter Persons	76-71-72-71-290	3,016.00
8.	Larry Mize	72-69-73-67-281	30,000.00		Curtis Strange	72-71-76-71-290	3,016.00
	David Frost	69-71-73-68-281	30,000.00		Bill Sander	74-74-70-72-290	3,016.00
	John Cook	72-72-69-68-281	30,000.00		Dan Halldorson	75-72-70-73-290	3,016.00
	Jay Don Blake	69-71-72-69-281	30,000.00		Robert Gamez	74-72-70-74-290	3,016.00
	Andy Bean	69-69-72-71-281	30,000.00		Chris Perry	71-71-74-74-290	3,016.00
	Doug Tewell	69-69-72-71-281	30,000.00	54.	Bobby Wadkins	71-73-76-71-291	2,748.00
	Ted Schulz	69-71-67-74-281	30,000.00		Wayne Levi	73-73-72-291	2,748.00
15.	Fuzzy Zoeller	68-69-75-70-282	20,400.00		Gil Morgan	73-73-73-72-291	2,748.00
	Tom Watson	68-73-70-71-282	20,400.00		Larry Nelson	72-71-76-72-291	2,748.00
	Jack Nicklaus	71-68-69-74-282	20,400.00	58.	Dan Forsman	75-72-72-73-292	2,652.00
18.	Scott Simpson	76-71-71-65-283	16,800.00		Ken Green	70-72-77-73-292	2,652.00
	Billy Andrade	69-71-71-72-283	16,800.00		Bob Wolcott	76-72-70-74-292	2,652.00
	Dave Rummells	67-74-68-74-283	16,800.00		Robert Wrenn	74-71-73-74-292	2,652.00
21.	Steve Pate	69-75-72-68-284	13,920.00	62.	Brad Faxon	72-71-74-76-293	2,592.00
	John Huston	74-69-70-71-284	13,920.00	63.	Jim Hallet	72-72-75-75-294	2,568.00
23.	Bob Tway	69-70-74-72-285	11,040.00	64.	Jay Haas	73-75-71-76-295	2,544.00
	Fred Funk	76-68-69-72-285	11,040.00		A-Allen Doyle	72-71-77-75-295	-
	Tom Purtzer	71-69-71-74-285	11,040.00	66.	Phil Blackmar	77-71-75-73-296	2,496.00
	Paul Azinger	72-71-67-75-285	11,040.00		Bob Estes	75-70-76-75-296	2,496.00
27.	Greg Norman	71-75-69-71-286	9,060.00		Bart Bryant	75-70-72-79-296	2,496.00
	Lanny Wadkins	72-70-73-71-286	9,060.00		A-Phil Mickelson	75-71-77-73-296	_
29.	Hal Sutton	75-69-73-70-287	7,465.72	70.	Steve Jones	77-71-76-73-297	2,436.00
	Nolan Henke	71-72-74-70-287	7,465.72		Mike Smith	76-70-75-76-297	2,436.00
	Scott Hoch	73-71-72-71-287	7,465.72	72.	Morris Hatalsky	73-74-75-76-298	2,400.00
	Peter Jacobsen	73-72-72-70-287	7,465.71	73.	Mike Reid	71-76-77-75-299	2,364.00
	Joey Sindelar	73-69-75 70-287	7,465.71		Billy Ray Brown	77-71-72-79-299	2,364.00
	Brian Claar	73-70-74-70-287	7,465.71	75.	Bob Eastwood	74-74-74-79-301	2,316.00
	Loren Roberts	73-69-73-72-287	7,465.71		Keith Clearwater	73-71-78-79-301	2,316.00
36.	Payne Stewart	79-68-72-69-288	6,030.00	77.	Rick Gibson	73-75-82-76-306	2,280.00
	Jim Gallagher, Jr.	69-70-74-75-288	6,030.00	78.	John Daly	74-74-83-83-314	2,256.00
38.	Jay Delsing	69-76-75-69-289	4,560.00		•		
	Mark McCumber	74-73-71-71-289	4,560.00				
	Bruce Lietzke	69-74-74-72-289	4,560.00				

Did Not Qualify

Ricky Kawagishi 73-76, Mike Donald 79-70, Rocco Mediate 75-74, Ed Dougherty 76-73, Steven Richardson 75-74, Bob Lohr 71-78, Jodie Mudd 72-77, Mark Wiebe 75-75, Jim Thorpe 75-76, Jerry Pate 78-73, Jeff Maggert 71-80, Hubert Green 74-77, Billy Mayfair 82-69, Tommy Armour III 74-77, Andrew Magee 78-74, John Morse 76-77, Tom Sieckmann 79-74, Bill Britton 78-75, David Graham 79-75, Eduardo Romero 78-76, Gene Sauers 77-77, Scott Verplank 76-80, Roger Maltbie 84-75, Andy North 76-84, A-Rolf Muntz 84-77.



Round 1

Fred Couples' 3-under 69 was the only subpar score on a windy, cold day that evoked memories of the infamous second round of the Memorial in 1979.

On the Memorial's earliest opening date, May 10, rain, hail, winds gusting to 40 mph and a wind-chill in the 30s combined to send the field's scoring average to a record 78.792 strokes. The previous record was 78.737 in the second round in 1979, when Tom Watson shot 69 in 13-degree wind chill.

"I thought today was tougher," course designer and Tournament host Jack Nicklaus said after shooting 78.

Couples said he could not explain how he shot the score he did, but his length helped. He hit wedges into eight of the course's 10 par-4 holes.

"A lot of luck was involved," he said. "I just seemed to hit the ball in the right place, and I judged the wind right. But that was luck. I wasn't doing anything somebody else couldn't have done."

Couples' four-stroke lead at the end of the day's play was a Memorial record for any round. Greg Norman (73) was one of seven golfers tied for second.

"It was British Open weather. But we don't play the British Open on a course like this," Norman said, referring to Muirfield Village's demands that golfers carry the ball in the air to the greens, whereas British Open courses allow for pitch-and-run approach shots.

"The score Freddie shot was like a 62 on an average day."

Pins also were set on the crowns of the undulating greens by PGA Tour officials as a precaution against rain that never came, which made controlling the ball on the firm greens nearly impossible.

Forty players shot 80 or higher, including Mark Calcavecchia (88), the leading money-winner on the PGA Tour and reigning British Open champion.

"I have only two things to say," Calcavecchia said. "WD."

Round 2

Couples (74) bogeyed four of his last seven holes, including the last two, but at 1-under 143 he remained the only golfer under par after a calmer second round. Don Pooley (71), the 1987 Memorial winner, was second at 144.

The temperature rose into the 60s and, except for a few gusts, winds diminished. But greens hardened by

the first-round wind again kept anyone from shooting better than 69, only 10 broke par, and the field averaged 75.772.

Round 3

After waiting out seven hours of rain and a two-hour delay earlier in the day, Couples built his lead to four strokes through 10 holes before his boat began taking on water.

Bogeys at Nos.11, 14 and 16 dropped him into a tie for the lead with Norman, who had birdied 11, 14 and 17 and saved par at 18 with a 10-foot putt. As Couples stood on the 18th tee, he decided he needed to sock a driver to advance his ball far enough up the fairway to have a chance at a decent approach and birdie chance

"I pulled it a little bit and it started to draw," he said. "I knew I was possibly going to be behind those trees in the rough. No one moved. No one did anything. There was a marshal 10 feet from the ball. I just assumed it was down there"

The ball never was found. "Reasonable evidence," his playing partner Don Pooley said, was that it had run into the creek without anyone noticing.

Stunned and upset, Couples (75) took a penalty drop in the rough, needed two more shots to reach the green and two-putted from 12 feet for double bogey to fall two strokes behind Norman (69-216) and one behind Payne Stewart (69) as darkness fell on a long and wet day.

Round 4 (canceled)

The start of play was suspended after more than 2 inches of rain fell in a little more than 24 hours. At 1:10 p.m., PGA Tour officials decided much of the course was unplayable, canceled the final round and declared Norman the 54-hole winner, the first in the Memorial's 15 years

Norman, 35, called it a "good break" after having been denied two wins earlier in the year when Robert Gamez and David Frost holed out on the final hole to heat him

"I was looking forward to going out and testing nerves and skill, having a tussle out there," Norman said. "On the other hand, I'm very happy to be a winner.

"I'm still a little bit shocked about it. Nobody likes to win the Tournament this way, but it goes to show you every day's important and every shot's important. Obviously, getting it up and down out of the bunker on 18 Saturday won the golf tournament for me."

Stats Leaders

Driving distance: Fred Couples (269.3)

Fairways hit: John Cook, Peter Jacobsen (37/42) Greens in regulation: Peter Jacobsen (41/54)

Sand saves: Ricky Kawagishi (10/11)

Putts per round: Gil Morgan, Don Pooley, Mark Wiebe

(26.67)

Dates: May 10-13 **Purse:** \$1,000,000 **Par:** 36-36—72 **Yardage:** 7,106

Leaders

First round – Fred Couples 69; Corey Pavin, Don Pooley, Lanny Wadkins, Greg Norman, Peter Persons, Hale Irwin, Jay Delsing 73. **Second round** – Couples 143; Pooley 144; Delsing 145; Brad Faxon, John Cook, Mark Brooks 146.

Cut - 73 players from a starting field of 108 at 13-over-par 157 or better.

Weather – Thursday: Mostly cloudy with rain and hail. Winds 15-20 mph gusting to 40 mph created chill factors in the 30s. Friday: Mostly cloudy with temperatures in the 60s and lighter winds. Saturday: Rain with temperatures in the high 40s. Play suspended at 1:20 p.m. and resumed at 3:35 p.m. (1 hour, 15 minutes). Sunday: Heavy morning rain suspended start of play. Final round was canceled at 1:10 p.m. and 54-hole scores declared official.

1.	Greg Norman	73-74-69-216	\$180,000.00	38.	Bill Britton	81-74-72-227	4,300.00
2.	Payne Stewart	74-74-69-217	108,000.00		Mike Hulbert	82-75-70-227	4,300.00
3.	Mark Brooks	76-70-72-218	48,000.00		Wayne Levi	78-73-76-227	4,300.00
	Fred Couples	69-74-75-218	48,000.00		Bruce Lietzke	80-71-76-227	4,300.00
	Brad Faxon	77-69-72-218	48,000.00		Mike Reid	82-72-73-227	4,300.00
	Don Pooley	73-71-74-218	48,000.00	43.	Dave Barr	78-76-74-228	2,922.00
7.	Peter Jacobsen	76-72-71-219	32,250.00		Billy Ray Brown	77-78-73-228	2,922.00
	Bill Sander	75-72-72-219	32,250.00		Mike Donald	81-72-75-228	2,922.00
9.	Paul Azinger	74-73-73-220	26,000.00		Jim Gallagher, Jr.	77-77-74-228	2,922.00
	Bill Glasson	78-71-71-220	26,000.00		Kenny Knox	76-78-74-228	2,922.00
	Gil Morgan	79-72-69-220	26,000.00		Roger Maltbie	77-73-78-228	2,922.00
	Steve Pate	75-75-70-220	26,000.00		David Peoples	75-76-77-228	2,922.00
13.	Mark Wiebe	79-70-72-221	19,333.34		Kenny Perry	77-75-76-228	2,922.00
	Hale Irwin	73-74-74-221	19,333.33		Hal Sutton	79-78-71-228	2,922.00
	Ricky Kawagishi	75-72-74-221	19,333.33		Jim Thorpe	79-78-71-228	2,922.00
16.	John Cook	77-69-76-222	14,500.00	53.	Curt Byrum	76-78-75-229	2,293.34
	Dan Forsman	79-71-72-222	14,500.00		John Mahaffey	84-73-72-229	2,293.34
	Davis Love III	77-74-71-222	14,500.00		Fulton Allem	76-74-79-229	2,293.33
	Larry Mize	81-70-71-222	14,500.00		Andy Bean	77-75-77-229	2,293.33
	Lanny Wadkins	73-76-73-222	14,500.00		Scott Hoch	79-74-76-229	2,293.33
	Tom Watson	77-74-71-222	14,500.00		Brian Tennyson	78-75-76-229	2,293.33
22.	Jay Delsing	73-72-78-223	10,000.00	59.	Hubert Green	77-75-78-230	2,180.00
	Bob Eastwood	76-75-72-223	10,000.00		Andrew Magee	80-74-76-230	2,180.00
	Ray Floyd	78-73-72-223	10,000.00		Jerry Pate	80-76-74-230	2,180.00
	Curtis Strange	80-70-73-223	10,000.00		Chris Perry	77-78-75-230	2,180.00
26.	Tommy Armour III	76-78-70-224	7,550.00		Leonard Thompson	77-75-78-230	2,180.00
	lan Baker-Finch	74-74-76-224	7,550.00	64.	David Frost	79-78-74-231	2,090.00
	Jack Nicklaus	78-73-73-224	7,550.00		Jay Haas	77-78-76-231	2,090.00
	Corey Pavin	73-76-75-224	7,550.00		Dave Rummells	80-76-75-231	2,090.00
30.	Mark Lye	78-78-69-225	6,650.00		Ted Schulz	78-76-77-231	2,090.00
	Scott Verplank	77-77-71-225	6,650.00	68.	Chip Beck	78-75-79-232	2,010.00
32.	Billy Andrade	79-73-74-226	5,533.34		Robert Gamez	81-75-76-232	2,010.00
	Andy North	75-75-76-226	5,533.34		Mark O'Meara	78-77-77-232	2,010.00
	Billy Mayfair	78-77-71-226	5,533.33		Tom Weiskopf	80-76-76-232	2,010.00
	Peter Persons	73-77-76-226	5,533.33	72.	Tom Byrum	78-75-80-233	1,960.00
	Scott Simpson	81-73-72-226	5,533.33	73.	Keith Clearwater	82-73-82-237	1,940.00
	Craig Stadler	77-74-75-226	5,533.33				

Did Not Qualify

Clarence Rose 84-74, David Edwards 82-76, John Huston 78-80, Bob Tway 75-83, Fuzzy Zoeller 77-81, Joey Sindelar 76-82, David Ogrin 81-78, Tom Purtzer 85-74, Wayne Grady 81-78, Brad Bryant 78-81, Sandy Lyle 79-80, Steve Jones 81-78, Mike Sullivan 83-76, David Graham 80-80, D.A. Weibring 84-76, Bobby Wadkins 78-84, Mark James 83-79, Jim Carter 79-83, Donnie Hammond 87-75, Stan Utley 84-78, Willie Wood 84-79, Robert Wrenn 83-81, Loren Roberts 84-81, A-Chris Patton 84-81, Wayne Westner 83-82, Rocco Mediate 82-84, Jim Simons 80-86, Clark Dennis 87-79, Ken Green 82-WD, Larry Nelson 82-WD, Gene Sauers 83-WD, Mark Calcavecchia 88-WD, Mark McCumber 88-DQ, Tim Simpson WD, Jeff Sluman WD.



Round 1

Sun, wind, soft conditions and temperatures in the 50s greeted the earliest start in Memorial history – May 11 – which was necessitated in part by a switch of television broadcast partners.

Fuzzy Zoeller, semi-retired and transitioning to the TV booth and golf course design because of back problems, grabbed the lead when he stopped his 8-iron approach shot 4 inches from the pin at No.18 and tapped in for birdie for a 3-under-par 69 and onestroke edge over Payne Stewart and Fred Couples.

"I never know about my crazy game anymore," said Zoeller, winless on the PGA Tour for two years. "I don't practice enough or play enough to be real competitive anymore. Who knows?

"Soft, mushy ground bothers people with bad backs because you don't have any footing; no traction. I'm twinge-ing a little bit."

Zoeller rediscovered his form on his final nine holes with birdies on five of them.

"Those 4-, 5- and 6-footers, when you're making those, it takes a lot of pressure off you," he said.

Round 2

Playing in a cold rain and temperatures in the 40s, Zoeller (66) birdied his first hole out of the gate, tied the Memorial's 18-hole record with nine birdies and finished 9-under 135 to take a five-stroke lead, largest of the season on the PGA Tour.

"I'm in shock, just being in the lead . . . but I kind of enjoy it," he said.

Using a new putter and a more open stance on the greens, Zoeller finished the first two rounds with 15 birdies. The new putter replaced one Zoeller used to win 10 tournaments in 17 years on the tour, including the 1979 Masters and 1984 U.S. Open.

His length off the tee made a difference, too. Seven of his birdies in the first two rounds came on the course's four par-5 holes.

"That means his back's in good shape and he's lettin' it go," said Raymond Floyd (67), one of three tied for second place.

Round 3

With preferred lies in effect after overnight rain saturated the course and delayed the start of play 3 1/2 hours, Zoeller was able to improve the lie of his

third shot at No.18 after his 6-iron approach spun off the green and 10 yards back into the fairway. He then chipped in for birdie from 45 feet to retain the lead after 54 holes

But at 9-under 207, Zoeller (72) saw his lead dwindle to one stroke over Bob Tway (68), who played his second round without a bogey in as many days and ran his streak of bogey-free holes to 50. Tway had the lead to himself on the back nine before Zoeller closed with a birdie at 15 and the chip-in at 18.

"I'm very pleased. It's the best position I've been in this year," said Tway, who was less than two months past changing his swing. "This puts me in the last group (off the tee in the final round). That's where I want to be. That's why I play golf, to get in the last group, feel the pressure and see how I do."

Round 4

Tway birdied the last two holes, and four of his last six, to prevail in a back-and-forth battle with Zoeller and win his first PGA Tour event since the 1986 PGA Championship.

"It's been three years since I'd won and I'd kind of forgot what it felt like," he said. "I've been hounded by questions of, 'What's wrong with your game?' and 'Why haven't you won?' And I couldn't answer any of them.

"Believe me, it was very frustrating. I figured if I just kept practicing and kept working hard, I'd play good again."

Tway, 30, had tap-in birdies at Nos.15 and 17 after staking his approach shots from preferred lies. After his drive at 18 hit a tree and bounced fortiuitously into the fairway, he lagged a 25-foot birdie putt into the cup for a 69 and an 11-under 277 total. Zoeller (72) finished at 279.

"Very rarely do you hit two shots that close to the hole in any round, much less coming down the stretch," Tway said. "It was nice not having to grind over (the birdie putts)."

Zoeller was four strokes ahead of Tway through four holes but gave up the lead after failing to save par out of bunkers on Nos.7, 8 and 11. They exchanged the lead twice more and were tied twice after that before Tway took command for good with a 2-inch tap-in at No.17.

Zoeller had five birdies the last two rounds after recording 15 the first two.

"Golf isn't fair," he said. "Golf will give you gray hair and make you drink a lot."

Stats Leaders

Driving distance: Davis Love III (263.8)

Fairways hit: David Edwards, Wayne Grady (53/56)

Greens in regulation: Larry Nelson (56/72)

Sand saves: Tom Byrum (8/9)

Putts per round: Mark Wiebe (27.25)

Dates: May 11-14 Purse: \$1,004,290 Par: 36-36—72 Yardage: 7.104

Leaders

First round – Fuzzy Zoeller 69; Payne Stewart, Fred Couples 70.

Second round – Zoeller 135; Ray Floyd, Bob Tway, Mark Calcavecchia 140; Couples, Donnie Hammond 142.

Third round – Zoeller 207; Tway 208; Couples, Bruce Lietzke 212; Calcavecchia, Floyd 213.

Cut - 70 players from a starting field of 117 at 6-over-par 150 or better.

Weather – Thursday: Mostly cloudy with temperatures in the 50s and winds gusting to 30 mph. **Friday:** Rain off and on all day with temperatures in the high 40s. **Saturday:** Start delayed by overnight rain from 7:38 a.m. in twosomes to 11:10 a.m. in threesomes off Nos.1 and 10 tees. Overcast with temperatures in the 50s. **Sunday:** Start delayed by heavy fog from 8:49 a.m. in twosomes to 9:45 a.m. in threesomes. Mostly cloudy with temperatures in the 60s.

		_, _,					
1.	Bob Tway	71-69-68-69-277	\$160,000.00		Peter Jacobsen	75-73-74-70-292	6,115.72
2.	Fuzzy Zoeller	69-66-72-72-279	96,000.00		Hale Irwin	76-70-74-72-292	6,115.71
3.	Payne Stewart	70-73-73-65-281	60,440.00		Billy Mayfair	72-74-73-73-292	6,115.71
4.	Mark Calcavecchia	72-68-73-70-283	40,835.00		Paul Azinger	73-73-73-292	6,115.71
	Bruce Lietzke	73-70-69-71-283	40,835.00		Mike Reid	72-75-71-74-292	6,115.71
6.	Scott Verplank	72-73-69-70-284	32,610.00	41.	Sandy Lyle	76-73-73-71-293	5,100.00
	Mark O'Meara	75-68-72-69-284	32,610.00		Ben Crenshaw	73-76-72-72-293	5,100.00
8.	David Frost	75-71-72-67-285	26,610.00		Davis Love III	75-75-70-73-293	5,100.00
	Scott Hoch	72-76-69-68-285	26,610.00		Mike Sullivan	72-74-74-73-293	5,100.00
	Larry Nelson	72-72-72-69-285	26,610.00	45.	Jim Hallet	81-69-73-71-294	4.265.00
	Ray Floyd	73-67-73-72-285	26,610.00		Ian Baker-Finch	74-74-74-72-294	4.265.00
12.	Tom Byrum	76-71-72-68-287	19,722.50		Brad Bryant	71-78-72-73-294	4.265.00
	Donnie Hammond	72-70-75-70-287	19,722.50		John Huston	72-77-72-73-294	4,265.00
	Greg Norman	75-68-73-71-287	19,722,50		Larry Rinker	74-70-74-76-294	4.265.00
	Dave Rummells	72-72-71-287	19.722.50		Andrew Magee	76-72-69-77-294	4.265.00
16.	Larry Mize	72-74-73-69-288	15.056.00	51	Howard Clark	79-71-75-70-295	3.842.50
	Corey Pavin	71-74-73-70-288	15.056.00	•	Tony Johnstone	75-73-74-73-295	3.842.50
	Dave Barr	74-72-72-70-288	15.056.00		Gene Sauers	78-71-70-76-295	3.842.50
	John Mahaffey	74-75-67-72-288	15.056.00		Bob Lohr	77-70-71-77-295	3.842.50
	Fred Couples	70-72-70-76-288	15.056.00	55	Nick Faldo	75-75-73-73-296	3.740.00
21	Mark Wiebe	71-75-75-68-289	11.680.00		Tom Kite	77-71-76-72-296	3.740.00
	David Edwards	71-73-73-72-289	11.680.00		Tommy Armour III	74-75-74-73-296	3.740.00
	Curtis Strange	78-69-69-73-289	11.680.00		D.A. Weibring	73-73-75-75-296	3.740.00
24.	Lanny Wadkins	77-73-69-71-290	8.921.67	59	Bob Gilder	75-75-74-73-297	3.680.00
	Kenny Knox	71-76-72-71-190	8.921.67	•••	Fulton Allem	75-73-78-71-297	3.680.00
	Tim Simpson	73-74-71-72-290	8.921.67		Robert Wrenn	76-74-69-78-297	3.680.00
	Craig Stadler	77-71-69-73-290	8.921.67	62.	Loren Roberts	74-74-76-298	3.640.00
	Clarence Rose	75-74-67-74-290	8.921.66	63.	Rocco Mediate	76-72-79-72-299	3.620.00
	Keith Clearwater	71-74-70-75-290	8.921.66	64.	Scott Simpson	78-72-75-75-300	3,600.00
30.	Johnny Miller	73-72-77-69-291	7.367.50	•	Morris Hatalsky	71-77-72-80-300	3,600.00
	David Ogrin	73-76-72-70-291	7,367.50	66.	Bill Glasson	72-76-78-75-301	3.570.00
	Ed Fiori	73-73-74-71-291	7.367.50	67.	Jack Nicklaus	72-78-77-75-302	3,550.00
	Wayne Grady	73-73-70-75-291	7,367.50	68.	Doug Tewell	77-72-78-76-303	3,540.00
34	Brad Faxon	77-73-75-67-292	6.115.72	69.	Mike Donald	75-75-76-78-304	3.520.00
04.	Jim Carter	71-79-72-70-292	6.115.72	00.	wind Dollaid	10-10-10-10-304	0,020.00
	onn oarter	11-13-12-10-232	0,110.72				

Did Not Qualify

Tom Watson 78-73, Don Pooley 75-76, Jerry Pate 77-74, Kenny Perry 73-78, Isao Aoki 76-75, Tom Purtzer 78-73, Ken Green 74-77, Hal Sutton 78-73, Roger Maltbie 79-73, Wayne Levi 78-74, Nick Price 79-73, Steve Jones 78-74, Phil Blackmar 74-78, Mark Brooks 74-78, Chip Beck 80-72, Gil Morgan 78-74, Steve Elkington 77-75, Jay Haas 81-71, Mark McCumber 75-77, P.H. Horgan III 76-76, Ted Schulz 76-77, Tom Sieckmann 76-77, Jim Simons 75-79, Jodie Mudd 79-75, Mike Hulbert 75-79, Dan Forsman 82-72, Dan Pohl 78-76, Greg Twiggs 81-74, Bobby Wadkins 77-78, Steve Pate 77-78, Masahiro Kuramoto 74-82, Keith Fergus 76-80, Blaine McCallister 79-78, Andy Bean 77-80, John Cook 77-81, Brian Claar 80-78, A-Danny Yates 80-78, Hubert Green 79-80, Joey Sindelar 80-79, Andy North 79-80, David Graham 81-78, A-Kevin Johnson 83-76, Jim Bonepe 85-80, A-Eric Meeks 84-82, Calvin Peete 77-DQ, Jeff Sluman 76-70-74-DQ, Curt Byrum 83-WD.



Round 1

Peter Jacobsen and John Mahaffey each shot 4-under-par 68 to share the lead by one stroke over six others.

Jacobsen, whose last PGA Tour win was in 1984, played with a ruptured disk in his back that he declined to have surgery on during the offseason. He said he had three choices: surgery, quit golf "or I could try to come back the hard way and do a lot of exercises and stretching and use the old noggin to try to get rid of the pain that way."

He chose the last, and after a runner-up finish in Las Vegas a few weeks earlier, "I'm glad to say that I'm back," he said. "Certainly I'm not all the way back, and certainly I haven't won yet, but I've overcome some problems and feel like a rookie again."

Mahaffey overcame an erratic start that included five birdies and three bogeys in his first 10 holes.

Round 2

Hale Irwin, the 1983 and '85 Memorial winner, admitted to having not a love affair but a "like affair" with Muirfield Village after a 68 gave him a 6-under 138 total for 36 holes and a one stroke lead over three players.

"Difficult courses seem to bring out the best golf in me," Irwin said. "We're seeing a different course than it was five or six years ago. The greens are very firm."

The field averaged nearly 74 strokes for the first two rounds, the highest in three years, as a spring drought made for a hard and fast course.

The highlight of Irwin's round came at No.14, where his 4-wood tee shot went so far to the right, all he could do with his second shot was pitch out to the fairway about 100 yards short of the green. He pitched in from there for birdie.

With Memorial founder Jack Nicklaus missing the cut by one stroke, Irwin became the only golfer to have made the cut in every Memorial. Besides his two wins, he also finished second in the inaugural event in 1976.

Round 3

Despite being weakened by an intestinal flu that hit him overnight, Irwin (68) retained his one-stroke lead at 10-under 206, one stroke better than Curtis Strange (64) and David Frost (68). Strange had nine birdies in tying the course record for one round. Scott Hoch also shot 64 on a beautiful day that saw 14 players shoot in the 60s, nearly equaling the total (16) from the first two days combined.

"I'm not sure why the scores are low today except maybe the players are getting used to it," Strange said. "You don't bomb it around Muirfield. You have to think where you want to put it."

Irwin's lead was halved when he three-putted No.18 for bogey.

"My first priority is to get this stomach thing settled and get a good night's sleep," he said.

"I didn't have an awful lot of energy out there; just weak and shaky. I just hope to keep playing the same kind of golf I have the last few days."

Round 4

Strange made birdie putts of 18 inches at No.15 and 12 feet at No.17 to pull away from Frost and win his fifth PGA Tour title in 10 months. He shot 67, the lowest closing round by a Memorial winner, to finish 14-under 274.

"He's the best player in the world right now," said Irwin (70), who chipped in for birdie on No.18 to tie Frost (69) for second place at 276.

Strange, 33, appreciated the compliment from Irwin but was having none of it.

"When you think of a dominant player, you talk about length – which translates to strength – or a great putter. I don't have anything that stands out," he said.

"People ask me what the strong point of my game is and I say my strong point is that I don't have any weaknesses. My game is consistency, driving the ball straight and reaching down and getting something extra when I need it."

Strange was one stroke behind Frost and tied with Irwin with seven holes to play. He tied Frost for the lead with a 10-foot birdie putt at No.12, saved par with a 15-foot putt at 13 and took the lead with the short putt at 15

His score of 13-under 131 for the final two rounds set a Tournament record for the closing 36 holes.

"We ran into a buzzsaw," Irwin said.

Strange had considered skipping the Memorial because the soft conditions the previous two years had not played to the strengths of his game. Instead, he found the course identical to the one he had played in the Ryder Cup the previous September.

"I'd never seen it play hard and firm" until then, he said. "When it gets firm, I get much more comfortable."

Stats Leaders

Driving distance: Greg Norman (274.9)

Fairways hit: Hale Irwin (53/56)

Greens in regulation: Hale Irwin (59/72) Sand saves: Curtis Strange (3/3) Putts per round: Steve Pate (27)

Dates: May 26-29 **Purse:** \$930,250 **Par:** 36-36—72 **Yardage:** 7,104

Leaders

First round – Peter Jacobsen, John Mahaffey 68; Rocco Mediate, Jim Hallet, John Houston, Aki Ohmachi, David Frost, Tom Kite 69. Second round – Hale Irwin 138; Huston, Frost, Kite 139; Andrew Magee 140.

Third round - Irwin 206; Frost, Curtis Strange 207; Magee, Payne Stewart 208; Scott Verplank 210.

Cut - 74 players from a starting field of 102 at 5-over-par 149 or better

Weather - Mostly sunny each day with temperatures reaching the high 80s by Sunday.

1.	Curtis Strange	73-70-64-67-274	\$160,000.00		John Cook	72-73-73-291	5.011.67
2	Hale Irwin	70-68-68-70-276	78,220.00		Hal Sutton	75-70-69-77-291	5.011.66
۷.	David Frost	69-70-68-69-276	78.220.00		Ed Fiori	73-72-70-76-291	5.011.66
4	John Huston	69-70-72-71-282	39,115.00	41		74-74-72-72-292	3,837.15
٦.	Andrew Magee	70-70-68-74-282	39,115.00	71.	J.C. Snead	72-71-76-73-292	3,837.15
6.	Lanny Wadkins	79-66-71-67-283	26.880.84		Jeff Sluman	72-71-72-77-292	3.837.14
0.	Jay Haas	72-75-69-67-283	26.880.84		Aki Ohmachi	69-73-72-78-292	3.837.14
	Payne Stewart	72-69-67-75-283	26.880.83		Clarence Rose	70-73-74-75-292	3.837.14
	Greg Norman	71-74-67-71-283	26.880.83		Bruce Lietzke	76-70-71-75-292	3.837.14
	Peter Jacobsen	68-74-72-69-283	26.880.83		Tom Byrum	74-70-73-75-292	3,837.14
	Scott Hoch	74-73-64-72-283	26,880.83	48	Bill Sander	76-70-73-74-293	2.977.00
12	Nick Price	74-67-71-72-284	18.970.00	40.	Rocco Mediate	69-75-73-76-293	2.977.00
12.	Paul Azinger	72-69-71-72-284	18,970.00		David Canipe	74-74-74-71-293	2,977.00
	Chip Beck	72-76-69-67-284	18,970.00		Ben Crenshaw	75-71-75-72-293	2.977.00
15	Tom Kite	69-70-73-73-285	15,833.34		Buddy Gardner	72-73-71-77-293	2.977.00
10.	Scott Verplank	73-69-68-75-285	15.833.33	53.	Joey Sindelar	70-73-74-77-294	2.784.00
	Fred Couples	72-72-68-73-285	15,833.33	00.	Mark O'Meara	72-70-80-72-294	2.784.00
18.	Mike Hulbert	74-71-72-69-286	14.060.00		Gil Morgan	76-73-73-72-294	2.784.00
19.	Bobby Wadkins	71-76-74-66-287	12.283.34		Kenny Knox	76-73-73-72-294	2.784.00
	Fuzzy Zoeller	72-70-69-76-287	12,283.33		Jim Hallet	69-79-71-75-294	2.784.00
	John Mahaffey	68-73-73-73-287	12.283.33	58.	Greg Ladehoff	73-72-76-74-295	2,693.34
22.	Craig Stadler	78-71-72-67-288	8.978.34		Denis Watson	76-68-74-77-295	2.693.33
	D.A. Weibring	70-75-71-72-288	8,978.34		Wayne Levi	76-72-71-76-295	2,693.33
	Mark Wiebe	75-71-70-72-288	8.978.33	61.		74-74-76-72-296	2.647.50
	Larry Mize	71-74-70-73-288	8.978.33		Don Pooley	76-72-70-78-296	2.647.50
	Steve Pate	70-74-71-73-288	8,978.33	63.		73-75-72-77-297	2.603.34
	Larry Nelson	73-69-72-74-288	8.978.33		Chris Perry	73-74-73-77-297	2.603.33
28.	Doug Tewell	74-73-74-68-289	6,758.00		Fulton Allem	71-70-73-83-297	2,603.33
	Mark McCumber	74-73-75-67-289	6,758.00	66.	Sam Randolph	74-74-74-76-298	2,570.00
	Dave Rummells	72-70-74-73-289	6,758.00	67.	Curt Byrum '	74-75-74-76-299	2,542.50
	Tom Purtzer	72-70-73-74-289	6,758.00		Dan Forsman	75-73-74-77-299	2,542.50
	Mark Calcavecchia	73-75-71-70-289	6,758.00	69.	Steve Jones	74-73-78-75-300	2,515.00
33.	Scott Simpson	71-73-69-77-290	5,862.50	70.	Richard Zokol	73-75-78-75-301	2,500.00
	Roger Maltbie	73-72-70-75-290	5,862.50		Fred Wadsworth	76-73-78-74-301	2,500.00
35.	Jay Don Blake	73-76-71-71-291	5,011.67		Johnny Miller	74-74-78-75-301	2,500.00
	Donnie Hammond	73-72-74-72-291	5,011.67	73.	Tim Simpson	76-73-76-77-302	2,500.00
	Gary Koch	73-75-70-73-291	5,011.67		*		

Did Not Qualify

Bob Murphy 75-75, Chien Soon Lu 71-79, Jack Nicklaus 74-76, Morris Hatalsky 78-73, Tommy Nakajima 74-77, Bill Glasson 76-75, David Graham 75-77, Gene Sauers 72-80, John Inman 73-79, Dave Barr 77-75, Corey Pavin 76-76, Tom Watson 76-76, Keith Clearwater 78-74, Rick Fehr 76-77, Brian Tennyson 79-75, Davis Love III 74-81, Jim Carter 79-76, Jim Thorpe 76-79, Bobby Clampett 85-71, Mac O'Grady 77-79, Bob Lohr 74-83, Ken Green 77-81, Jim Simons 84-74, Hubert Green 76-82, Jim Nelford 83-78, Gary Hallberg 80-82, Andy North 79-85, Jodie Mudd 85-WD, Roger Mackay 72-75-80-WD.



Round 1

In hot and muggy weather, absent any wind on a soft track, scoring picked up where it left off the year before and a record 49 players broke par on what host Jack Nicklaus described as a "defenseless" course.

Against a backdrop of intermittent swells of noise from 17-year cicadas that lasted all week, Curt Byrum led the charge into the red with an 8-under-par 64, tying the 18-hole Memorial record set by Mark McCumber in 1984.

Byrum, who grew up playing on sand greens in South Dakota, missed only one green in regulation, had four birdies on each nine and did not make a bogey in taking a two-stroke lead over Joey Sindelar

"I don't think I've ever had a better ball-striking round." Byrum said.

The field averaged 72.298 strokes, the fifth round in a row below 73 on a course that prior to 1986 had yielded only five such averages in the Memorial's first

"If you can't make birdies out there, you are going to get lapped," said Kenny Knox (68).

Round 2

Scott Hoch (64) was one of two players (defending champion Hal Sutton was the other) to tie the course record as Hoch opened a four-stroke lead over Byrum

"If a couple more people score low, we're liable to see the pins in the fringe," joked Hoch, whose scorecard for the round did not have a number higher than a 4 on it.

Bogey-free through two rounds, Hoch was at 13-under-par 131, three strokes better than Roger Maltbie's previous record for the Memorial's first 36

Hoch did it by eschewing his driver - he said a head cold made him too weak to hit it - in favor of a graphite-shafted 3-wood with a metal head.

Hoch had the low scoring average on the PGA Tour in 1986 but had not won a tournament in three years. "When I get in a rhythm, it all starts going," he said.

"I'll go from being 40th or 50th to finishing in the top five. "I haven't won, but I've had some high finishes during

my streaks."

Round 3

While the field averaged a record 71.195 strokes, Hoch continued to go lower than any player in Memorial history. He extended his streak without a bogey to 54 holes and shot 67 for a 54-hole record total of 18-under 198. He maintained his four-stroke lead over Don Pooley (65).

But the momentum Hoch built for three days ceased after heavy rain suspended play Saturday after he had completed 11 holes. To that point, through 47 holes, he had hit every fairway, missed only three greens and not bogeyed. Sunday morning, he played his final seven holes of the round 2 under par but missed three

It was a bad omen.

Round 4

Hoch parred the first hole of the final round, his 55th in a row for the Tournament and 68th over two Memorials. But that proved to be the highlight of his

"I just didn't feel right," he said.

Hoch bogeyed Nos.2, 3 and 4, shot 78 and was leapfrogged on the leader board by Pooley, whose 70 on a cloudy, windy day gave him a 16-under 272 total and a three-stroke victory over Byrum (71). Hoch tied for third at 276.

You take the good with the bad and today I was Clint Eastwood -- the good, the bad and the ugly," said Hoch, who shot 40 on the front nine and had two double bogeys on the back.

"I felt it depended totally on Scott," said Pooley, runner-up to Sutton in the 1986 Memorial. "I felt if he shot a good score, there'd be no way to catch him. I was just going to have to play the best I could and hope it was good enough. I was surprised it only took four holes to make up the difference.'

Pooley, 35, pulled away from Hoch after Hoch bogeyed No.9 by three-putting from 15 feet and double-bogeyed 10. Then he had to outlast bids by Byrum, David Frost (69), Denis Watson (70) and Chip Beck (68) down the stretch. Byrum caught him with a birdie at No.15 but bogeyed 16, and Pooley wrapped up the win with birdies on 17 and 18.

"My knees were shaking," Pooley said of his 15-foot birdie putt from the fringe at 17. "That was a critical point of the Tournament. That gave me a two-shot cushion. To finish with a birdie was icing on the cake."

The win was his first on the PGA Tour since 1980. "I've had a lot of tournaments I should have won and didn't. You just wonder if it's ever going to happen," Pooley said. "I'd be lying if I said I didn't have doubts."

The field's 72-hole average of 71.975 strokes was under par for the first time in the Memorial.

Stats Leaders

Driving distance: Fred Couples (273) Fairways hit: Calvin Peete (56/56)

Greens in regulation: Curt Byrum, Mark Hayes, Scott

Hoch, Denis Watson (59/72) Sand saves: Willie Wood (9/9), Jay Haas (5/5)

Putts per round: Don Pooley (26.5)

Dates: May 28-31 **Purse:** \$912,000 **Par:** 36-36—72 **Yardage:** 7.104

Leaders

First round - Curt Byrum 64; Joey Sindelar 66; Scott Hoch, Tom Watson 67.

Second round - Hoch 131; Byrum 135; Tom Watson, Scott Simpson, Fred Wadsworth 136; Don Pooley 137.

Third round - Hoch 198; Pooley 202; Byrum 204; John Mahaffey 205; Hal Sutton, Denis Watson 206.

Cut - 77 players from a starting field of 107 at 2-over-par 146 or better.

Pro-Am – \$7,500. Individual: Peter Jacobsen 67 (\$375). Team: Mark Calcavecchia 56 (\$375). Rain canceled afternoon play; pros received \$144.24 each.

Weather – Thursday-Friday: Humid with temperatures in the mid- to high 80s. Saturday: Still warm and humid. Heavy rain suspended play at 1:20 p.m. and the round was called for the day at 4:45 p.m. with 59 players on the course. Sunday: Cloudy and still humid with temperatures in the high 70s.

1.	Don Pooley	70-67-65-70-272	\$140,000.00		Jay Haas	71-74-70-71-286	3,980.00
2.	Curt Byrum	64-71-69-71-275	84,000.00		Gene Sauers	69-72-73-72-286	3,980.00
3.	Denis Watson	75-66-65-70-276	40,443.34		Sam Randolph	71-71-70-74-286	3,980.00
	Chip Beck	70-69-69-68-276	40,443.33		Mark McCumber	71-73-70-72-286	3,980.00
•	Scott Hoch	67-64-67-78-276	40,443.33		Bobby Wadkins	70-73-72-71-286	3,980.00
6.	Sandy Lyle	69-70-69-69-277	26,038.34	46.	Tom Kite	69-70-73-75-287	3,021.43
	David Frost	68-70-70-69-277	26,038.33		David Graham	68-73-74-72-287	3,021.43
_	Larry Nelson	69-69-70-69-277	26,038.33		Jim Thorpe	70-68-72-77-287	3,021.43
9.	John Cook	69-69-72-68-278	19,480.00		Calvin Peete	71-71-71-74-287	3,021.43
	Scott Simpson	68-68-72-70-278	19,480.00		Clarence Rose	75-71-72-69-287	3,021.43
	Hal Sutton	74-64-68-72-278	19,480.00		Jose Maria Olazabal	72-74-74-67-287	3,021.43
	John Mahaffey	69-71-65-73-278	19,480.00		Jodie Mudd	69-74-73-71-287	3,021.42
	Craig Stadler	71-67-71-69-278	19,480.00	53.	Anders Forsbrand	73-72-73-70-288	2,790.00
14.	Tom Watson	67-69-71-72-279	14,950.00	54.	Howard Clark	72-74-73-70-289	2,710.00
	Ken Green	69-74-68-68-279	14,950.00		Ronnie Black	70-76-70-73-289	2,710.00
	Larry Mize	68-72-69-70-279	14,950.00		Blaine McCallister	73-69-68-79-289	2,710.00
17.	D.A. Weibring	71-69-73-67-280	12,222.50		Steve Pate	74-66-70-79-289	2,710.00
	Dave Rummells	70-70-69-71-280	12,222.50		Kenny Knox	68-71-75-75-289	2,710.00
	Dan Pohl	71-71-68-70-280	12,222.50		Jim Simons	77-69-71-72-289	2,710.00
	Dave Barr	70-70-69-71-280	12,222.50		Roger Maltbie	73-71-71-74-289	2,710.00
21.	Mac O'Grady	70-70-70-71-281	9,660.00	61.	Mark Calcavecchia	73-70-73-74-290	2,627.50
	Tim Simpson	71-73-69-68-281	9,660.00		Bill Glasson	71-75-74-70-290	2,627.50
	Joey Sindelar	66-76-70-69-281	9,660.00	63.	Tom Purtzer	71-72-75-73-291	2,597.50
24.	Fred Couples	71-72-75-64-282	7,793.34		J.C. Snead	72-74-74-71-291	2,597.50
	Fred Wadsworth	68-68-71-75-282	7,793.33	65.	Bill Kratzert	72-72-76-292	2,575.00
	Bruce Lietzke	72-71-72-67-282	7,793.33	66.	George Burns	73-72-71-77-293	2,552.50
27.	Hale Irwin	74-72-69-68-283	6,700.00		Jack Nicklaus	73-73-72-75-293	2,552.50
	Buddy Gardner	69-70-71-73-283	6,700.00	68.	Ernie Gonzalez	75-70-72-77-294	2,530.00
	Greg Norman	70-72-69-72-283	6,700.00	69.	Larry Rinker	75-71-74-75-295	2,505.00
30.	Keith Clearwater	72-72-72-68-284	5,769.00		Rodger Davis	72-74-76-73-295	2,505.00
	Donnie Hammond	73-72-67-72-284	5,769.00		Bob Murphy	74-72-73-76-295	2,505.00
	Payne Stewart	74-69-70-71-284	5,769.00	72.	Pat McGowan	71-72-76-77-296	2,500.00
	Willie Wood	73-67-69-75-284	5,769.00		Dan Forsman	69-71-74-82-296	2,500.00
	Mark Hayes	69-75-69-71-284	5,769.00	74.	Lenny Clements	70-76-73-78-297	2,500.00
35.	Lanny Wadkins	70-70-69-76-285	4,863.75		Ossie Moore	72-73-76-76-297	2,500.00
	Johnny Miller	73-70-71-71-285	4,863.75	76.	Hubert Green	69-73-77-80-299	2,500.00
	Ben Crenshaw	71-73-70-71-285	4,863.75	77.	Tom Byrum	74-72-76-78-300	2,500.00
	Curtis Strange	70-69-72-74-285	4,863.75		•		
39.	Wayne Levi	72-73-72-69-286	3,980.00				
	lan Woosnam	71-69-73-73-286	3,980.00				

Did Not Qualify

Fulton Allem 75-72, Mike Hulbert 79-68, Mike Reid 70-77, Tony Sills 75-72, Scott Verplank 73-74, Bill Rogers 74-73, Rocco Mediate 74-73, Andy North 75-73, Mark Wiebe 74-74, Fuzzy Zoeller 75-73, Peter Jacobsen 74-75, Bob Tway 73-76, Mark O'Meara 78-72, Jim Hallet 76-74, Kenny Perry 75-75, Ray Floyd 76-74, Ed Fiori 73-77, Gordon Brand 74-76, Steve Elkington 79-72, Danny Edwards 77-74, Aki Ohmachi 75-77, Corey Pavin 79-73, Jeff Sluman 76-76, Dan Halldorson 77-75, Howard Twitty 75-77, Brad Fabel 76-77, Mike Sullivan 80-73, Rick Fehr 79-75, Mats Lanner 78-80, Phil Blackmar 82-77.



Round 1

Dan Halldorson had the lowest first-round score in a Memorial, a 7-under-par 65, and tied the 18-hole record with nine birdies to set the tone for what would be a record scoring assault on a soft course uncomplicated by wind.

Eighteen players shot in the 60s and 37 broke par, the most for any round in a Memorial.

"The course was more on the tender side," said Mac O'Grady (68). "You could caress the course more. It was delicate. It was like a little game of darts or pin the tail on the donkey."

Jack Nicklaus (66), coming off his historic Masters win six weeks earlier, was among three golfers tied for second. Nicklaus had six birdies and an eagle.

Ironically, Halldorson won a PGA Tour event in Mississippi the same day Nicklaus made his back-nine charge to his sixth green jacket.

"It was sort of quiet at first. I think everyone was a little cold," Nicklaus said. "Once I started making birdies, they got excited. I'm sure they felt a little bit of what happened in Augusta."

Round 2

Nicklaus (70) made a 15-foot downhill putt at No.18 to gain a share of the lead at 8-under 136 with Halldorson (71), Don Pooley (67) and Doug Tewell (70).

"It was one of those putts where you almost have to know the course to see the break," Nicklaus said. "There is more break than you can see."

Nicklaus hit only 12 greens in regulation and hit more 3-woods than drivers off the tee.

"I felt I played a little scratchy," he said. "When I left the practice tee last night, I thought I was swinging well after I made some changes. When I got to the practice tee this morning, I couldn't find the fella who was out there last night. I hit a lot more bad shots than I care to hit."

Though the course was drier and the greens faster than in the first round, a record 24 players shot in the 60s, 45 broke par, and the cut at 2-over 146 was three strokes less than the previous low.

Round 3

Hal Sutton eagled No.15 with a 25-foot putt, birdied 16 and 17, and shot 66 to take a three-shot lead over

Halldorson (70), Pooley (70) and Tewell (70). Nicklaus (72) was at 208.

"I played well all the way around the course today," Sutton said. "I felt like it was fixin' to happen at any minute. I hit so many good putts in the middle of the round that wouldn't go in the hole. Finally at 15, 16, 17, I made three in a row. It was one of those kind of feelings that you build up to. I kept thinking it would happen and it did."

Sutton finished a record 13-under 203 for 54 holes on a day that the field averaged 71.494 strokes, a record for any round in a Memorial. Six other golfers also finished better than the the previous three-round record of 208 set by David Graham in 1983 and matched by Lanny Wadkins in 1985.

Round 4

Six consecutive birdies by Nicklaus to start the back nine evoked memories of his Masters charge, but they did not unnerve Sutton (68), who never allowed Nicklaus or anyone else to get within three strokes of him on the back nine.

"I was familiar with those roars," Sutton said. "Jack and I went head-to-head in the PGA in '83 (won by Sutton). I let those roars get to me then.

"I'd made up my mind that Jack would get hot sometime during the round. I was going to try to answer whatever he dished out. He dished out a lot, and fortunately, I was able to answer him."

Sutton, 28, became the first in Memorial history to break 70 in each of the four rounds, and his 17-under 271 total smashed the previous 72-hole Tournament scoring record by nine shots. He won by four strokes over Pooley (69).

"I figured if I was going to win, I had to be aggressive today, had to have birdies. Fortunately, I got them," said Sutton, who birdied the first hole and maintained at least a two-stroke lead the entire round.

Nicklaus (69) closed with three straight bogeys after his early run up the board and tied for fifth at 277.

"It looked for a while that I might do something again," he said. But when he hit a poor chip and bogeyed No.16, "it just took the wind out of me."

For the week, the field averaged a record 72.045 strokes per round. Thirteen golfers bettered the previous 72-hole record of 280 by Graham in 1980 and Nicklaus in 1984.

Stats Leaders

Driving distance: Dan Pohl (287.5)
Fairways hit: Calvin Peete (56/56)
Greens in regulation: Hal Sutton (61/72)

Sand saves: Jay Haas, Scott Hoch, Mark McCumber,

Scott Simpson (6/7)

Putts per round: Chip Beck, Greg Norman, Scott

Simpson (26.5)

Dates: May 22-25 Purse: \$577,730 Par: 36-36—72 Yardage: 7.106

Leaders

First round – Dan Halldorson 65; Jack Nicklaus, Peter Jacobsen, Doug Tewell 66; Lanny Wadkins, Pat McGowan 67. **Second round** – Halldorson, Nicklaus, Tewell, Don Pooley 136; Jacobsen, Chip Beck, Lennie Clements, Larry Mize, Hal Sutton, Tom Purtzer 137.

Third round - Sutton 203; Tewell, Halldorson, Pooley 206; Jay Haas, Chip Beck, Clarence Rose 207.

Cut – 78 players from a starting field of 102 at 2-over-par 146 or better.

Pro-Am - \$7,500. Individual: Hale Irwin 67 (\$750). Team: Payne Stewart, Mac O'Grady, Mike Smith, Ray Floyd 55 (\$581.25 each).

Weather – Thursday: Overcast with temperatures in the 50s. Friday: Mostly cloudy with temperatures climbing to the mid-60s. Saturday: Clearing with temperatures warming to the mid-70s. Sunday: Overcast with temperatures in the low 70s.

1.	Hal Sutton	68-69-66-68-271	\$100,000.00	39.	Curtis Strange	76-69-70-71-286	2,668.00
2.	Don Pooley	69-67-70-69-275	60,000.00		Jim Simons	71-72-74-69-286	2,668.00
3.	Johnny Miller	70-69-69-68-276	32,225.00		D.A. Weibring	72-71-75-68-286	2,668.00
	Mark O'Meara	68-75-67-66-276	32,225.00		Mike Sullivan	71-75-69-71-286	2,668.00
5.	Jack Nicklaus	66-70-72-69-277	21,110.00		Mac O'Grady	68-77-70-71-286	2,668.00
	John Mahaffey	68-71-69-69-277	21,110.00	44.	Mark Lye	75-70-72-70-287	2,220.00
7.	Scott Simpson	70-72-68-68-278	17,313.34		Hale Irwin	75-69-72-71-287	2,220.00
	Payne Stewart	72-69-69-68-278	17,313.33		George Burns	69-72-72-74-287	2,220.00
	Chip Beck	71-66-70-71-278	17,313.33	47.	Tony Sills	73-73-69-73-288	1,858.00
10.	Craig Stadler	72-69-71-67-279	13,335.00		Bill Glasson	71-72-70-75-288	1,858.00
	Tom Purtzer	68-69-73-69-279	13,335.00		Pat McGowan	67-71-75-75-288	1,858.00
	Doug Tewell	66-70-70-73-279	13,335.00		Tim Simpson	74-71-71-72-288	1,858.00
	Greg Norman	73-67-71-68-279	13,335.00		Larry Rinker	74-69-71-74-288	1,858.00
14.	Ray Floyd	70-74-68-68-280	10,940.00	52.	Dave Barr	70-73-77-69-289	1,686.00
15.	Bruce Lietzke	69-72-70-70-281	10,110.00		Jim Thorpe	73-69-76-71-289	1,686.00
	Mark McCumber	73-73-69-66-281	10,110.00		Bobby Wadkins	76-70-70-73-289	1,686.00
17.	Phil Blackmar	69-74-68-71-282	7,908.34		Paul Azinger	72-69-73-75-289	1,686.00
	Jay Haas	70-69-68-75-282	7,908.34		Mike Reid	73-72-70-74-289	1,686.00
	Joey Sindelar	71-68-72-71-282	7,908.33	57.	Chris Perry	72-72-66-80-290	1,625.00
	Lennie Clements	69-68-72-73-282	7,908.33		Jack Renner	72-69-74-75-290	1,625.00
	Andy Bean	72-66-71-73-282	7,908.33		Calvin Peete	72-72-70-76-290	1,625.00
	Peter Jacobsen	66-71-72-73-282	7,908.33		Denis Watson	76-69-72-73-290	1,625.00
23.	Fuzzy Zoeller	71-72-69-71-283	5,723.34	61.	Bill Rogers	71-72-75-73-291	1,585.00
	Dan Pohl	72-71-71-69-283	5,723.33		Tom Byrum	72-74-71-74-291	1,585.00
	Lanny Wadkins	67-78-71-67-283	5,723.33		Mike Hulbert	73-68-76-74-291	1,585.00
26.	Mark Wiebe	75-71-69-69-284	4,666.67		Roger Maltbie	71-75-75-70-291	1,585.00
	Larry Mize	69-68-73-74-284	4,666.67	65.	Masahiro Kuramoto	74-70-74-74-292	1,550.00
	Scott Hoch	71-72-70-71-284	4,666.66		Hubert Green	72-71-74-75-292	1,550.00
29.	Davis Love III	72-73-67-73-285	3,628.00	67.	David Graham	73-73-75-72-293	1,512.00
	Kenny Knox	72-69-73-71-285	3,628.00		Bob Lohr	72-71-76-74-293	1,512.00
	Gil Morgan	70-74-70-71-285	3,628.00		Brett Upper	72-74-74-73-293	1,512.00
	Bob Murphy	72-73-71-69-285	3,628.00		Dan Forsman	73-72-74-74-293	1,512.00
	Clarence Rose	69-73-65-78-285	3,628.00		Peter Senior	72-73-73-75-293	1,512.00
	Andy North	72-70-70-73-285	3,628.00	72.	Ken Green	74-71-75-75-295	1,500.00
	Jim Colbert	75-68-72-70-285	3,628.00		Barry Jaeckel	73-69-76-77-295	1,500.00
	Bob Tway	70-73-72-70-285	3,628.00		Tom Sieckmann	70-76-70-79-295	1,500.00
	Dan Halldorson	65-71-70-79-285	3,628.00		Willie Wood	75-71-72-77-295	1,500.00
	Danny Edwards	74-71-68-72-285	3,628.00	76.	Lou Graham	70-75-81-74-300	1,500.00

Did Not Qualify

Fulton Allem 74-73, John Cook 74-73, Keith Fergus 74-73, Ed Fiori 72-75, Larry Nelson 71-76, Ron Streck 72-75, Ronnie Black 77-71, David Frost 72-76, David Edwards 73-76, Mark Hayes 77-73, Dick Mast 80-70, Ossie Moore 78-72, Tom Kite 75-76, Woody Blackburn 76-76, Fred Couples 75-77, Buddy Gardner 79-75, Lon Hinkle 78-76, Mike Smith 72-82, Roberto De Vicenzo 77-78, Bob Eastwood 80-75, Tom Weiskopf 80-78, Steve Pate 81-78, Bill Kratzert 84-80, Nick Price 76-WD, Jodie Mudd 72-73-WD, Gary Koch 73-73-80-WD.



Round 1

Jim Simons and Lon Hinkle each missed six greens on a windy day, but Simons holed out from off the green three times, Hinkle saved par on his last three holes, and they shared the lead at 5-under-par 67.

Simons, who had eight pars, one eagle, six birdies and three bogeys, chipped in from 50 feet at No.2, from 35 feet out of a bunker at No.4 and from 45 feet at No.15.

"How often do you hole out three times in a round? 'Maybe once every three or four years. I feel very fortunate," said Simons, the 1978 Memorial winner.

"I felt like a yo-yo out there, although the card might not indicate it. There's a lot of fear when you know you're not playing well, even if you're leading the Tournament"

Hinkle, in the Tournament on a sponsor's exemption by the Captains Club, had only one bogey, at No.1, but he avoided several more coming home. He missed the green at No.16 and chipped within 6 inches for par, chipped within 6 inches again at 17 for par and came out of a bunker at 18 to within 1 foot for another par.

"You really have to scramble when the wind blows here." he said.

Round 2

Hale Irwin shot a second bogey-free 68 to set a Memorial record and take a four-stroke lead at 8-under 136.

Irwin, the 1983 Memorial winner, saved par four times in 13 holes before making his move with birdies on three of his last five holes.

"It wasn't the spectacular shot-making that you might expect when you play another bogey-free round. If you're bogey-free, why aren't you 12 under par, say?" Irwin said. "I simply managed my misses.

"I just don't feel that Muirfield Village demands that you hit at the hole. It suggests, instead, that you play toward the fat part of the green, or away from the problem areas. I have avoided most of those areas as best I can. But I can't say I've avoided them entirely."

Round 3

Lanny Wadkins (67) made putts of 25 feet for eagle on No.15, 30 feet for par on 16 and 25 feet for birdie on 18 to take a one-stroke lead over Irwin (73).

Wadkins' 8-under 208 total tied the Memorial's 54-hole scoring record by David Graham in 1983.

"When things start going in for me, they start going in in bunches," Wadkins said. "Seems they went in all at once for me on the back nine.

"The pins were very demanding. Some were in awfully tough places toward the front of the greens. With the greens getting firm in the sun and wind here, it's hard to get the ball near the hole."

Irwin, sniffling and sneezing because of a cottonwood allergy, had his record streak of consecutive bogey-free holes end at 43 when he bogeyed No.8. He also bogeyed No.15, where Wadkins' eagle resulted in a three-stroke swing that tied the two for the lead.

"You just can't go around here forever without making a bogey," Irwin said.

"I'm going to a doctor for something tonight. I just hope the shot he gives me doesn't have an adverse affect on me tomorrow."

Round 4

Battling wind and slick greens, Wadkins bogeyed six of his first 12 holes to help Irwin build a four-stroke lead that he nursed to the finish for his second Memorial title in three years.

Irwin got his cottonwood allergy under control thanks to two injections he received after the third round and before the fourth. He shot 72 and finished 7-under 281, one stroke better than Wadkins (74), for his first PGA Tour win in 16 months.

The four-shot gap between them was halved when Wadkins birdied and Irwin bogeyed No.16. Irwin bogeyed again at No.18, but he escaped further damage when Wadkins could not convert a 25-foot biirdie chance to force a playoff.

"When I had the four-shot lead, I felt that if I could just manage to hang on, which I barely did, I could win," said Irwin, 39. "With a cushion like I had, sometimes you just can't get to the clubhouse fast enough

"It wasn't too pretty or too effective on the last few holes, but it worked."

Irwin's score for 72 holes was the same as it was in his 1983 victory, but he said he played better then. This time, "I think I managed what I had better, keeping out of trouble areas," he said. "I don't think I played up to my capabilities, but I took what I had and played within my limitations."

Stats Leaders

Driving distance: Mac O'Grady (283.1)
Fairways hit: Bob Murphy, Mike Reid (53/56)
Greens in regulation: Hale Irwin (53/72)
Sand saves: Andy North (11/12)
Putts per round: Jim Simons (26.5)

Dates: May 23-26 Purse: \$579,230 Par: 36-36—72 Yardage: 7,106

Leaders

First round – Lon Hinkle, Jim Simons 67; Hale Irwin, Dave Barr 68; Lanny Wadkins, Scott Hoch, Tim Simpson 69. Second round – Irwin 136; Barr, Nick Price, Bill Kratzert 140; Wadkins, Payne Stewart 141.

Third round - Wadkins 208; Irwin 209; Kratzert 211; Hinkle, Bill Rogers 213.

Cut - 72 players from a starting field of 99 at 6-over-par 150 or better.

Pro-Am - \$12,500. Individual: Mark O'Meara, Jim Thorpe 67 (\$1,125). Team: Mike Reid 55 (\$1,250).

Weather - Pleasant every day with high temperatures in the 70s. Wind gusts Sunday afternoon as high as 29 mph.

1.	Hale Irwin	68-68-73-72-281	\$100,000.00	38.	Mike Reid	77-71-71-76-295	2,890.00
2.	Lanny Wadkins	69-72-67-74-282	60,000.00		Andy Bean	74-74-74-73-295	2,890.00
3.	Bill Kratzert	69-71-71-73-284	37,780.00		Jim Nelford	74-74-76-71-295	2,890.00
4.	George Burns	72-74-71-69-286	22,963.34	41.	Denis Watson	76-74-71-75-296	2,500.00
	Corey Pavin	72-74-70-70-286	22,963.33		Calvin Peete	74-74-69-79-296	2,500.00
	Keith Fergus	73-72-69-72-286	22,963.33		Morris Hatalsky	74-76-70-76-296	2,500.00
7.	Bill Rogers	73-70-70-74-287	18,610.00		Mark Lye	72-72-78-74-296	2,500.00
8.	Jack Renner	76-73-70-69-288	16,665.00	45.	Craig Stadler	76-72-72-77-297	2,014.00
	Gil Morgan	70-72-75-71-288	16,665.00		John Cook	77-71-76-73-297	2,014.00
10.	Mark O'Meara	70-74-70-75-289	12,856.00		Fred Couples	71-78-73-75-297	2,014.00
	Doug Tewell	71-71-74-73-289	12,856.00		Tim Norris	73-74-75-75-297	2,014.00
	Paul Azinger	74-74-74-67-289	12,856.00		Johnny Miller	76-74-73-74-297	2,014.00
	Lon Hinkle	67-75-71-76-289	12,856.00	50.	Joey Sindelar	74-72-77-75-298	1,741.50
	Roger Maltbie	72-70-72-75-289	12,856.00		Nick Faldo	74-75-77-72-298	1,741.50
15.	Scott Hoch	69-73-72-76-290	9,833.34		Dan Forsman	71-77-75-75-298	1,741.50
	Jim Simons	67-77-71-75-290	9,833.33		Buddy Gardner	75-74-70-79-298	1,741.50
	Bob Murphy	70-72-76-72-290	9,833.33	54.	Tommy Nakajima	74-74 73-78-299	1,637.75
18.	D.A.Weibring	72-74-73-72-291	7,390.00		Ronnie Black	74-70-74-81-299	1,637.75
	Payne Stewart	71-70-75-75-291	7,390.00		Russ Cochran	72-75-75-77-299	1,637.75
	Willie Wood	73-70-73-75-291	7,390.00		David Graham	73-70-76-80-299	1,637.75
	Andy North	72-72-72-75-291	7,390.00		Jack Nicklaus	71-76-74-78-299	1,637.75
	Ray Floyd	72-74-71-74-291	7,390.00		Bob Lohr	71-74-77-77-299	1,637.75
	Hubert Green	72-74-69-76-291	7,390.00		Mark McCumber	74-75-75-75-299	1,637.75
24.	Hal Sutton	72-75-70-75-292	4,784.72		Mac O'Grady	77-73-71-78-299	1,637.75
	Peter Jacobsen	74-70-73-75-292	4,784.72	62.	Phil Blackmar	72-76-75-77-300	1,590.00
	Pat McGowan	76-71-69-76-292	4,784.72	63.	Larry Rinker	73-76-76-76-301	1,580.00
	Brett Upper	73-73-72-74-292	4,784.71	64.	Mike Bright	77-73-74 78-302	1,550.00
	Dan Pohl	73-73-70-76-292	4,784.71		Lou Graham	72-75-75-80-302	1,550.00
	Jim Colbert	73-75-70-74-292	4,784.71		Jay Haas	73-75-75-79-302	1,550.00
	John Mahaffey	73-77-69-73-292	4,784.71		Gary Hallberg	71-76-74-81-302	1,550.00
31.	Curtis Strange	74-72-74-73-293	3,833.34	68.	Loren Roberts	73-71-80-79-303	1,515.00
	Tom Purtzer	76-71-72-74-293	3,833.33		Larry Nelson	76-74-70-83-303	1,515.00
	Dan Halldorson	74-69-73-77-293	3,833.33	70.	Ian Baker-Finch	76-74-79-75-304	1,500.00
34.	Tim Simpson	69-73-73-79-294	3,320.00	71.	Mark McNulty	74-73-77-84-308	1,500.00
	Nick Price	73-67-76-78-294	3,320.00	72.	A-Randy Sonnier	71-74-83-83-311	
	Tom Watson	75-72-76-71-294	3,320.00		•		
	Dave Barr	68-72-74-80-294	3,320.00				

Did Not Qualify

Rex Caldwell 75-76, Ben Crenshaw 73-78, Bob Eastwood 73-78, Bruce Lietzke 72-79, Greg Norman 75-76, Chris Perry 73-78, Bobby Wadkins 78-73, David Edwards 73-79, Bill Glasson 76-76, Gary Koch 79-73, Mark Pfeil 77-75, Ron Streck 78-74, Fuzzy Zoeller 78-74, George Archer 74-79, Ed Fiori 79-74, Don Pooley 78-75, Mike Sullivan 80-73, Jim Thorpe 75-78, Woody Blackburn 81-73, David Frost 75-79, Mark Hayes 76-78, Brad Faxon 81-74, Larry Mize 79-76, Mike Smith 75-80, Chip Beck 80-76, Mike Donald 77-82, Mike Nicolette 79-80.



Round 1

Payne Stewart set a front-nine record with a 6-underpar 30 and finished at 5-under 67 to tie Gil Morgan and Bob Murphy for the lead.

Stewart birdied five holes in a row starting at No.4, and four of the putts were 12 feet or longer.

"I felt like every putt I got over, I would make," he said.

The co-leaders were among 12 players who broke 70, a record for the Memorial's first round.

"A lot of what went on out there today had to do with the course being soft and there being no wind," Morgan said. "Believe me, no one is going to shoot 20 under par and win this thing. I figure it will be about 10 or 12 under."

Round 2

Masters champion Ben Crenshaw (70) solved winds gusting to 30 mph by doing his best work close to the ground. He one-putted 12 holes, had only 22 putts in all and chipped in from 60 feet for birdie on No.13, and his 6-under 138 total left him one stroke ahead of Memorial host Jack Nicklaus (70).

Crenshaw, regarded as one of the game's best putters, followed his chip-in at the 13th with a 15-foot putt for birdie at 14 and a 10-foot putt for his third consecutive birdie at 15. He saved par on each of his last three holes with putts from inside 8 feet.

Only nine players were able to break par in the wind, which blew the field's scoring average to 75.233, the highest for a round in three years. Nine players shot 80 or more.

Nicklaus cost himself a share of the lead with a three-putt bogey at No.18 but said "it was as good a round of golf at managing my game as I have had in a long time."

Round 3

Chip Beck, who had not won nor previously held a 54-hole lead in six years on the PGA Tour, saved par from bunkers on the last two holes and shot 68 to take a one-stroke lead at 7-under 209.

One of his partners for the final round? Nicklaus (71) at 210

Beck, a runner-up twice in 1983, was asked if he could beat Nicklaus on the course Nicklaus designed and won the second Memorial in 1977.

"You're asking me that?" he said with a nervous laugh. "I'm in such awe of the man . . . "

But, he added, "To be perfectly honest, you have to believe you can win a tournament. I've been growing to that point. You have to believe you can win."

Nicklaus overcame three bogeys in a four-hole stretch to give himself a chance to tie for the lead but missed a 12-foot birdie putt on No. 18.

Crenshaw, the second-round leader, was 7 under par and leading at the turn before a triple bogey at No.10 sent him reeling. He bogeyed five holes after that and shot 79.

Round 4/Playoff

While Beck (74) bogeyed his first hole and faded from there, Andy Bean – playing in the same threesome with Beck and Nicklaus – birdied seven of his first 11 holes and, after starting three shots behind Nicklaus, caught him for a share of the lead at No.16.

Nicklaus' drive at No.17 went out of bounds to the right and landed on the deck of a home. He took a one-stroke penalty, returned to the tee and, after reaching the green with his fourth shot, made a curling, 25-foot putt for bogey. Bean parred to take a one-stroke lead

After missing the fairway again at No.18, Nicklaus needed two shots to reach the green, but he saved his par with a 5-foot putt. Bean had a 4-foot par putt to win but missed it left.

"I misread it," he said. "I thought it would be leftcenter, but it stayed on the left edge."

Deadlocked at 8-under 280, Bean (67) and Nicklaus (70) headed to sudden death at No.15. After splitting birdies there and pars at 16, they were on the verge of doing the same at 17 after Nicklaus missed a 6-foot birdie putt to win. But Bean missed another short one for par, from 3 feet, and Nicklaus became the Memorial's first two-time winner.

"It was the same putt I had on 18," Bean said. "I thought they were going straight and they didn't, so I'm a loser."

Nicklaus, 44, ended a two-year victory drought, a period during which he admitted he had thought of retiring.

"If I had a brain in my head, I'd say, right now, 'OK, folks, it's been fun playing for you over the years, but that's it. I'm through. Goodbye.'

"That's what I'd say if I was smart. But I'm not that smart. I happen to think I'll win some more majors. And that's why I'll keep on playing."

Stats Leaders

Driving distance: Tom Watson (263.4) Fairways hit: Tim Norris, Jack Renner (54/56) Greens in regulation: Jack Nicklaus (58/72)

Sand saves: Tom Purtzer (8/9)
Putts per round: Buddy Gardner (27)

Dates: May 24-27 **Purse:** \$565,500 **Par:** 36-36—72 **Yardage:** 7,116

Leaders

First round – Gil Morgan, Bob Murphy, Payne Stewart 67; Ben Crenshaw, Bruce Lietzke, Larry Nelson 68. Second round – Crenshaw 138; Jack Nicklaus 139; Murphy, Gil Morgan, Gary Koch 140. Third round – Chip Beck 209; Nicklaus 210; Koch, Andy Bean 213; Stewart, Morgan 214.

Cut - 72 players from a starting field of 103 at 7-over-par 151 or better.

Pro-Am - \$7,500. Individual: Vance Heafner 66 (\$750). Team: Chip Beck, Ed Fiori, Tom Kite, Mark Lye 57 (\$581.25 each).

Weather – Mostly sunny every day. Winds 15-20 mph per hour gusting to 30 mph on Friday afternoon.

1.	Jack Nicklaus	69-70-71-70-280	\$90,000.00	36.	Seve Ballesteros	72-71-81-70-294	2,753.43
	(won playoff with par on	third extra hole)			Dave Barr	74-76-70-74-294	2,753.43
2.	Andy Bean	71-75-67-67-280	54,000.00		Keith Fergus	71-74-76-73-294	2,753.43
3.	Roger Maltbie	70-73-73-67-283	26,000.00		Johnny Miller	73-73-75-73-294	2,753.43
	Payne Stewart	67-75-72-69-283	26,000.00		Jay Haas	72-78-73-71-294	2,753.43
	Chip Beck	69-72-68-74-283	26,000.00		Gary Hallberg	76-74-70-74-294	2,753.43
6.	Hal Sutton	71-73-73-68-285	17,375.00		Ray Floyd	72-75-70-77-294	2,753.42
	Gil Morgan	67-73-74-71-285	17,375.00	43.	Don Poolev	69-77-74-75-295	2.250.00
8.	Larry Nelson	68-73-75-70-286	15.000.00		John Cook	73-72-75-75-295	2.250.00
	Larry Mize	72-73-71-70-286	15,000.00		Tom Kite	73-77-73-72-295	2.250.00
10.	Mark McCumber	73-75-75-64-287	12,500.00	46.	Lanny Wadkins	72-76-74-74-296	1.886.00
	Bob Murphy	67-73-76-71-287	12.500.00		Tim Norris	71-79-74-72-296	1.886.00
	Gary Koch	69-71-73-74-287	12,500.00		Ben Crenshaw	68-70-79-79-296	1,886.00
13.	Mike Sullivan	72-71-72-73-288	10,000.00		Scott Hoch	74-75-76-71-296	1.886.00
	George Archer	74-72-73-69-288	10.000.00		Jim Nelford	72-78-75-71-296	1.886.00
	Peter Jacobsen	70-72-73-73-288	10,000.00	51.	Curtis Strange	72-72-81-72-297	1,684.00
16.	Craig Stadler	69-77-71-72-289	7,750.00		Bob Shearer	74-72-77-74-297	1.684.00
	Doug Tewell	72-72-72-73-289	7,750.00		Ed Fiori	75-69-79-74-297	1,684.00
	Jim Thorpe	70-73-75-71-289	7,750.00		Corey Pavin	72-72-75-78-297	1,684.00
	Jack Renner	74-68-75-72-289	7,750.00		Donnie Hammond	71-78-74-74-297	1,684.00
	Tom Watson	72-72-71-74-289	7,750.00	56.	Greg Norman	72-77-76-73-298	1,625.00
	Buddy Gardner	74-74-73-68-289	7,750.00		Ronnie Black	74-77-72-75-298	1,625.00
22.	Willie Wood	72-75-73-70-290	5,140.67		Hale Irwin	74-76-74-74-298	1,625.00
	Mike Nicolette	69-75-76-70-290	5,140.67		Gary Player	75-75-73-75-298	1,625.00
	George Burns	73-74-71-72-290	5,140.67	60.	D.A. Weibring	75-75-71-78-299	1,590.00
	Bruce Lietzke	68-75-77-70-290	5,140.67		Andy North	71-78-78-72-299	1,590.00
	Dan Pohl	73-70-76-71-290	5,140.66		Gavin Levenson	76-73-77-73-299	1,590.00
	Tom Purtzer	71-77-73-69-290	5,140.66	63.	Hubert Green	72-74-75-79-300	1,565.00
28.	Wayne Levi	73-74-71-73-291	4,200.00		Mark Hayes	76-74-74-76-300	1,565.00
29.	Mike Reid	72-72-74-74-292	3,900.00	65.	Pat Lindsey	75-76-72-78-301	1,540.00
	Peter Oosterhuis	71-72-72-77-292	3,900.00		Bob Eastwood	71-76-75-79-301	1,540.00
	Barry Jaeckel	71-72-73-76-292	3,900.00		J.C. Snead	76-75-74-76-301	1,540.00
32.	Mark Pfeil	76-71-74-72-293	3,394.00	68.	Bobby Wadkins	77-74-75-76-302	1,515.00
	Mark Lye	72-72-73-76-293	3,394.00		Lou Graham	71-78-76-77-302	1,515.00
	David Graham	71-76-72-74-293	3,394.00	70.	Ed Snead	74-74-75-80-303	1,500.00
	Masahiro Kuramoto	73-76-72-72-293	3,394.00	71.	A-Jim Holtgrieve	77-74-84-78-313	

Did Not Qualify

Brad Bryant 77-75, Bobby Clampett 74-78, Peter Fowler 73-79, Phil Hancock 77-75, Mark O'Meara 77-75, Tim Simpson 74-78, Leonard Thompson 72-80, Lee Trevino 74-78, Frank Conner 74-79, Lee Elder 78-75, John Fought 76-77, Bob Gilder 74-79, Vance Heafner 75-78, Nick Price 75-78, Bill Rogers 76-77, Scott Simpson 79-74, David Edwards 74-80, Brad Faxon 78-76, Morris Hatalsky 76-78, Lon Hinkle 79-75, John Mahaffey 71-83, Arnold Palmer 75-79, Larry Rinker 74-80, Ron Streck 75-79, Ken Brown 78-77, Fred Couples 75-80, John Jacobs 75-80, Joey Sindelar 75-80, Dave Stockton 81-75, John Adams 77-81, A-Nathaniel Crosby 83-80, Fuzzy Zoeller 71-79-WD.



Round 1

Ben Crenshaw and Lanny Wadkins shared the lead at 5-under-par 67, their best scores ever on a course that just the year before had extracted scores north of 80 from each in the final round.

"Seems like I made a couple of big numbers real quick, a double or triple bogey on one of the first few holes. It got completely out of hand," Wadkins recalled of his 83, which came after he began the final round only four strokes off the lead.

Crenshaw shot 81 that day.

"There are only a few places you can take liberties with this course," Crenshaw said. "Other times, you're just looking to find the green surface . . . (and) be content with par."

It was the first test for Muirfield Village's new greens, resurfaced after the 1982 Memorial to replace the previous set that had become diseased.

Round 2

Andy Bean, who had six birdies in a first-round 69, birdied seven of his first 11 holes and shot 67 for an 8-under 136 that left him two strokes ahead of Crenshaw (71).

Bean used a new driver that helped him hit the ball straighter and a new putter given him by his caddie that had a shaft 2 1/2 inches shorter than his previous one.

"The first putt I hit with it, it felt solid. I threw the other one down," Bean said.

"For a while, I stood pretty upright putting, but since I broke my hand (in 1981), I haven't been able to get comfortable.

"Everything just seems better now. I'm not a wristy putter; I'm an arms-and-shoulders putter. This is the first time I've been comfortable in a long time."

Without the breeze that was a factor in the first round, 30 golfers broke par in the second, the third-most for a round in Memorial history.

Round 3

Despite dealing with what he said was "pink eye," 1980 Memorial winner David Graham birdied four of his last six holes on his front nine, shot 69 for 8-under 208 and took a two-stroke lead over Bean (74) and Scott Hoch (70).

Bean was 10 under par and had a two-stroke lead after nine holes but played his last nine 4 over par. He bogeyed Nos. 10 and 11 and finished with a double bogey at No. 18, where he had to try to escape a fairway bunker while standing in the fairway, his feet above the ball.

"I was trying to hit it smooth and make good contact with the ball and I hit it right on the toe," Bean said.

The ball flared right and into the gallery. From there, Bean pitched 50 feet past the pin and three-putted, missing a 5-footer for bogey.

"The putts I made yesterday and the day before, today they just didn't go in," Bean said.

Round 4

Hale Irwin became the first player to break par in all four rounds of the Memorial and won by one stroke over Graham and Crenshaw with a 69 for a 7-under 281 total.

Irwin, 37, began the round four strokes off the lead but gained a share of it after 14 holes and a nearly two-hour rain delay. He lost the lead with bogey at No.15 but regained it by chipping in from 25 feet for birdie at 16, then posted his 72-hole score while the other contenders came down the stretch.

Graham (74), bidding to become the Memorial's first two-time winner, gave up the lead when his tee shot at No.16 flew the green. His wedge from the rough landed in a bunker between him and the green, and his sand shot stopped 18 feet past the pin. He two-putted from there for double bogey.

"I played (16) three times in practice rounds with the wind behind me, twice with a 5-iron, once with a 6-iron," Graham said, "and for some reason, I got up there today and pulled out a 4-iron and hit the ball 15 yards too far."

Crenshaw (71) missed the green at 17 and bogeyed, and both he and Graham missed long birdie putts at 18 that would have forced a playoff with Irwin. Each finished at 282.

"I think it would have been naive to think that Graham would have double-bogeyed and Crenshaw bogeyed to allow the events that happened to happen," Irwin said. "The thing I started thinking was playoff."

He said he had wanted to win the Memorial since being impaled by Roger Maltbie's "stake shot" in their playoff in the first Memorial in 1976.

"You never wish a guy to make double bogey," Irwin said, "but that was very nice of David to do that."

Tom Weiskopf set Memorial records in the final round with nine birdies and a score of 65.

Stats Leaders

Driving distance: Tom Purtzer (274.1) **Fairways hit:** Calvin Peete (54/56)

Greens in regulation: Calvin Peete (54/72)

Sand saves: Tom Kite (11/11), Masahiro Kuramoto (5/5) Putts per round: Tim Norris, Payne Stewart (27.5)

Dates: May 26-29 **Purse:** \$450,000 **Par:** 36-36—72 **Yardage:** 7,116

Leaders

First round – Ben Crenshaw, Lanny Wadkins 67; Andy Bean, Jim Nelford, Gary Koch 69. **Second round** – Bean 136; Crenshaw 138; Wadkins, David Graham, Peter Jacobsen 139. **Third round** – Graham 208; Bean, Scott Hoch 210; Crenshaw, Jacobsen 211.

Cut - 70 players from a starting field of 98 at 6-over-par 150 or better.

Pro-Am - \$7,500. Individual: Keith Fergus 65 (\$750). Team: Andy Bean 52 (\$750).

Weather – Thursday: Mostly cloudy with temperatures in the mid-50s. **Friday:** Clear with temperatures reaching the low 60s. **Saturday:** Temperatures in the mid-50s with a few light showers. **Sunday:** Overcast with temperatures in the mid-60s. Thunderstorms suspended play from 9:30-11:10 a.m. (1 hour, 40 minutes) and from 2:47-4:45 p.m. (1:58).

1. 2. 4. 5. 7. 9. 14. 17. 25.	Hale Irwin Ben Crenshaw David Graham Jim Thorpe Andy Bean Scott Hoch Calvin Peete Jay Haas Lanny Wadkins Jim Nelford Jack Renner Bill Rogers Bob Murphy Hal Sutton Payne Stewart Frank Conner Tom Weiskopf Mike Sullivan Fuzzy Zoeller Tom Watson Curtis Strange Bobby Wadkins Gary Hallberg Peter Jacobsen Doug Tewell John Fought Mike Nicolette Don Pooley Rex Caldwell Ray Floyd Tim Norris	71-71-70-69-281 67-71-73-71-282 72-67-69-74-282 74-69-70-70-283 69-67-74-74-284 72-68-70-74-284 72-71-69-73-285 67-72-75-72-286 69-72-73-72-286 69-72-73-72-286 69-72-73-72-286 73-68-71-74-286 74-71-69-68-286 72-73-71-71-287 73-69-73-72-287 70-74-71-72-287 73-69-73-72-288 72-72-72-288 72-72-72-288 72-72-72-288 73-67-72-70-73-288 73-67-72-70-73-288 73-67-72-70-73-288 73-67-72-70-73-288 70-71-72-70-77-289 70-72-70-77-289 70-72-70-77-289 70-72-70-77-289 75-72-72-71-290 72-76-70-72-290 72-69-76-73-290 74-69-70-77-290	\$72,000.00 35,200.00 35,200.00 19,200.00 15,200.00 12,900.00 12,900.00 10,000.00 10,000.00 10,000.00 7,200.00 7,200.00 7,200.00 5,060.00	37.41.47.50.52.58.62.64.65.	Denis Watson Keith Fergus Dan Halldorson Masahiro Kuramoto Steve Melnyk Ron Streck Andy North Bobby Clampett Johnny Miller Gary Koch Mike Donald Mark Hayes Nick Price Dan Pohl Vance Heafner Lee Trevino Scott Simpson J.C. Snead David Edwards Ed Fiori Roger Maltbie John Cook Donnie Hammond Gil Morgan Mark Lye George Archer Tom Purtzer Hubert Green Chip Beck Al Geiberger Bob Gilder	79-68-71-74-292 76-69-70-77-292 72-72-76-72-292 74-71-69-78-292 71-72-72-78-293 73-76-72-72-293 75-74-71-73-293 71-73-74-75-293 71-73-74-71-294 73-74-71-294 73-74-71-294 73-74-71-294 75-75-74-71-295 70-79-74-72-295 75-73-75-73-296 71-77-73-75-296 73-76-73-74-295 74-73-68-82-297 74-73-68-82-297 74-73-68-82-297 71-76-74-77-298 75-71-77-75-298 79-71-75-74-299 71-76-73-80-300 76-74-72-78-300	2,370.00 2,370.00 2,370.00 2,370.00 2,108.34 2,108.33 2,108.33 2,108.33 1,940.00 1,940.00 1,800.00 1,800.00 1,800.00 1,800.00 1,800.00 1,800.00 1,706.50 1,706.50 1,706.50 1,706.50 1,675.00 1,660.00 1,640.00
28.	Rex Caldwell Ray Floyd	72-76-70-72-290 72-69-76-73-290	2,992.00 2,992.00		Chip Beck Al Geiberger	71-76-73-80-300 76-74-72-78-300	1,640.00 1,640.00
33.	Tom Norris Tom Kite Tommy Nakajima Lon Hinkle Jack Nicklaus Barry Jaeckel	74-69-70-77-290 74-71-72-73-290 74-71-70-76-291 76-71-75-69-291 76-72-70-73-291 74-72-71-74-291	2,992.00 2,992.00 2,610.00 2,610.00 2,610.00	68. 69.	Bob Gilder Brad Bryant Dave Stockton Gary Player	77-72-79-72-300 77-72-77-75-301 72-76-76-79-303 75-75-76-77-303	1,640.00 1,620.00 1,605.00 1,605.00

Did Not Qualify

Bob Eastwood 75-76, Min-Nan Hsieh 80-71, Tom Jenkins 75-76, Mark McCumber 77-74, Larry Nelson 74-77, Jim Simons 75-76, Ed Sneed 75-76, Lou Graham 75-77, John Mahaffey 77-75, Larry Mize 77-75, Akira Yabe 77-75, Fred Couples 78-75, Ken Green 77-76, Mike Holland 79-74, Mike McCullough 75-78, Liang-Huan Lu 70-84, Chien Soon Lu 77-77, Arnold Palmer 73-81, George Burns 75-80, Tommy Valentine 78-77, Tze-Chung Chen 80-76, Craig Stadler 77-79, Leonard Thompson 81-75, Howard Twitty 75-81, Bruce Devlin 74-83, Morris Hatalsky 84-74, Mike Reid 83-77, Bill Britton 77-84.



Round 1

Roger Maltbie, who won the first Memorial in 1976 and had been winless since, emerged from a two-hour afternoon rain delay to birdie three and save par on two of his last six holes. It helped him to a 4-under-par 68 and one-stroke lead over four others that included defending champion Keith Fergus.

Maltbie's run included a 30-foot pitch-in for birdie from the hillside above the bunkers left of the 14th green. The ball hit the pin and fell in the cup.

Round 2

Maltbie had three birdies and an eagle in a span of eight holes, tied the 18-hole scoring record (66) on a soft course and built a record six-stroke lead at 10-under 134.

The 66 tied the record by Miller Barber in the second round of the 1980 Memorial. Maltbie's 134 total was three strokes lower than the previous 36-hole record by Jim Simons in 1978.

Maltbie one-putted six holes from Nos.7 through 15 – three to save par, two for birdies and one for an eagle at 15 after he stopped his 3-wood second shot 4 feet from the pin.

He said the par-saves at Nos.8 and 9 were "the keys to the round. Had I made bogey there, I would have felt it slipping away from me."

Instead, he said, "The swing started to feel very good, the rhythm and balance. There are times out there when you hit it, you know it's going to go straight and it's going to go the right distance. You know you've got it.

"It was my day. It was my day for the putts to go in, it was my day for a good score."

Round 3

Saturday wasn't Maltbie's day. His rhythm thrown off by three rain delays that totaled nearly 4 hours, he had bogeys at Nos.5 and 9, a double bogey at 11, and soared to a 75 that dropped him to a tie for the lead with Gil Morgan (67) at 7-under 209.

"Obviously, it was a trying day," Maltbie said. "Warming up three times to play one round of golf spanning 8 1/2 hours is not easy."

Morgan, who trailed Maltbie by eight strokes after two rounds, gained a share of the lead when he holed his 4-iron approach to No.18 for eagle.

"I had 167 (yards) to the hole, uphill and into the wind," Morgan said. "I hit it right on line. My first thought was it might be a fraction long. It landed about 6 inches from the hole. I saw it disappear, but I couldn't tell where."

The gallery let him know.

Ray Floyd (67) began the third round nine shots behind and finished one behind the co-leaders at 210.

"This is a golf course where you can make up space quickly and lose it quickly," Morgan said.

A record 36 players broke par, and the field averaged below par (71.861) for the first time in a Memorial round.

Round 4

Maltbie, Morgan and Floyd dueled for the lead with several others early during a windy final round in which the greens sizzled and no one broke 70 for the second year in a row.

Morgan had a one-stroke lead over Maltbie and Floyd after 11 holes but erased it with a bogey at No.12. Floyd took the lead by making a 20-foot birdie putt at 13. Maltbie fell two shots behind with a bogey at 14. Morgan and Maltbie birdied 15 to reach 6 and 5 under, respectively, but Floyd matched them to go to 7 under.

After Morgan bogeyed 16 and Floyd saved par from the sand to go two strokes ahead, he said he started smelling victory, which he closed out with pars on the final two holes.

"When you get it down to the strokes you're leading by matching the number of holes left, you kind of feel you can handle it," he said.

Floyd (71) finished 7-under 281, two strokes better than Morgan (74), Maltbie (74), Peter Jacobsen (72) and Wayne Levi (70).

Floyd, 39, had skipped the Memorial in 1981, he said, because he hadn't scored well on the course. In 14 previous rounds, he had broken par only three times

"Ray told me a year ago, 'Jack, I have a hard time figuring out your golf course," Tournament host Jack Nicklaus said.

One year later, that demon was exorcised.

"It was a very unsettling thing for me to feel that I have a game that is compatible for hard golf courses and be frustrated and upset that I couldn't play (better) here," Floyd said. "So I gave it a little extra effort."

Stats Leaders

Driving distance: Dan Pohl (273.8) **Fairways hit:** Bill Rogers (52/56)

Greens in regulation: Calvin Peete (57/72)

Sand saves: Dan Halldorson (6/7) Putts per round: Tom Purtzer (27)

Dates: May 27-30 **Purse:** \$380,445 **Par:** 36-36—72 **Yardage:** 7,116

Leaders

First round – Roger Maltbie 68; Keith Fergus, Frank Conner, Bruce Fleisher, Steve Melnyk 69.

Second round – Maltbie 134; Hale Irwin, Scott Simpson, Peter Oosterhuis, Hal Sutton 140.

Third round – Maltbie, Gil Morgan 209; Ray Floyd 210; Irwin, Simpson, Bob Gilder, Peter Jacobsen, Tom Purtzer 211.

Cut – 74 players from a starting field of 105 at 5-over-par 149 or better.

Pro-Am - \$7,500. Individual: George Archer 65 (\$750). Team: Archer, Tom Purtzer, Jack Nicklaus 55 (\$625 each).

Weather – Thursday: Rain suspended play from 3-5:02 p.m. (2 hours, 2 minutes). Friday: Mostly cloudy. Saturday: Rain suspended play three times for a total of 3 hours, 58 minutes. Sunday: Rain early, then mostly cloudy.

1. 2.	Ray Floyd Wayne Levi Peter Jacobsen Gil Morgan Roger Maltbie	74-69-67-71-281 74-70-69-70-283 74-69-68-72-283 72-70-67-74-283 68-66-75-74-283	\$63,000.00 23,100.00 23,100.00 23,100.00 23,100.00	40.	D.A. Wiebring Mark McNulty Frank Conner Danny Edwards J.C. Snead	76-72-73-70-291 73-74-73-71-291 69-72-72-78-291 71-73-73-74-291 76-69-71-75-291	2,000.00 2,000.00 2,000.00 2,000.00 2,000.00
6.	Bruce Lietzke Dan Pohl	73-70-71-70-284 70-72-70-72-284	12,161.50 12,161.50	46	Steve Melnyk Bob Eastwood	69-74-71-77-291 71-72-74-75-292	2,000.00 2,000.00 1.850.00
8.	Jay Haas	70-72-70-73-285 71-69-71-74-285	10,150.00 10,150.00	чо.	Skeeter Heath	73-76-71-72-292	1,850.00
	Scott Simpson Tom Purtzer	74-69-68-74-285	10,150.00		John Cook John Schroeder	70-72-76-74-292 76-69-73-74-292	1,850.00 1,850.00
11.	Jack Nicklaus Fred Couples	74-68-72-72-286 71-71-73-71-286	7,420.00 7,420.00	50.	Mike Reid Bobby Wadkins	72-74-74-73-293 76-73-70-74-293	1,760.00 1.760.00
	Howard Twitty	73-70-70-73-286	7,420.00		Seve Ballesteros	72-73-73-75-293	1,760.00
	Bobby Clampett Hale Irwin	74-68-70-74-286 70-70-71-75-286	7,420.00 7,420.00		Mark Hayes Greg Powers	71-78-70-74-293 70-74-71-78-293	1,760.00 1,760.00
16.	Hal Sutton Don Pooley	71-69-75-72-287 73-68-73-73-287	5,075.00 5.075.00	55.	Leonard Thompson Vance Heafner	74-72-73-75-294 75-71-69-79-294	1,680.00 1.680.00
	Tom Watson	74-73-70-70-287	5,075.00		Mark Lye	75-72-76-71-294	1,680.00
	Fuzzy Zoeller Peter Oosterhuis	76-72-66-73-287 71-69-72-75-287	5,075.00 5,075.00	58.	George Burns Yutaka Hagawa	74-70-76-75-295 74-74-72-75-295	1,611.50 1,611.50
22.	Bob Gilder Mike Sullivan	72-70-69-76-287 71-72-73-72-288	5,075.00 3.404.00		Bill Rogers Arnold Palmer	72-73-73-77-295 72-72-73-78-295	1,611.50 1.612.50
<i>LL</i> .	Tom Jenkins	71-73-71-73-288	3,404.00	62.	Bob Murphy	73-76-74-73-296	1,565.00
	Mike Holland Johnny Miller	75-71-68-74-288 70-72-71-75-288	3,404.00 3,404.00		Joe Inman Craig Stadler	77-72-71-76-296 74-73-73-76-296	1,565.00 1,565.00
27.	Calvin Peete Lou Graham	72-72-69-75-288 70-74-73-72-289	3,404.00 2,641.86	66.	Lanny Wadkins Ben Crenshaw	72-72-69-83-296 76-73-67-81-297	1,565.00 1.540.00
21.	Keith Fergus	69-76-72-72-289	2,641.86	67.	Payne Stewart	71-75-80-72-298	1,525.00
	Andy Bean Tom Kite	75-68-73-73-289 70-75-70-74-289	2,641.86 2.641.86	69.	Bill Kratzert A-Jay Sigel	73-72-74-79-298 75-74-78-72-299	1,525.00
	Gary Player	75-72-68-74-289	2,641.86		Al Geiberger	78-71-77-73-299	1,510.00
	Bruce Fleisher Lon Hinkle	69-73-70-77-289 72-72-68-77-289	2,641.85 2,641.85	71. 72.	Jack Renner A-Jim Holtgrieve	74-74-77-75-300 75-72-76-78-301	1,500.00
34.	Ed Sneed George Archer	74-72-72-72-290 78-68-71-73-290	2,275.00 2.275.00	74	Chip Beck Ron Streck	77-72-75-77-301 73-76-82-78-309	1,500.00 1.500.00
	Jim Colbert	71-71-73-75-290	2,275.00	17.	TON OUTON	10 10 02 10 003	1,000.00
	Jerry Pate Dan Halldorson	74-73 68-75-290 74-75-68-73-290	2,275.00 2,275.00				
	Scott Hoch	73-68-73-76-290	2,275.00				

Did Not Qualify

Tommy Aaron 77-74, Lennie Clements 74-77, David Edwards 74-77, Ed Fiori 75-76, David Graham 77-74, Morris Hatalsky 73-78, Mark O'Meara 77-74, Jim Simons 76-75, Tim Simpson 78-73, Lee Trevino 78-73, John Mahaffey 78-74, Jodie Mudd 73-79, Curtis Strange 79-73, Woody Blackburn 75-78, Gibby Gilbert 79-74, Jeff Mitchell 79-74, Dave Stockton 76-77, Andy North 79-75, Masahiro Kuramoto 76-79, Bob Shearer 78-79, Sam Snead 81-77, Brad Bryant 85-74, Tommy Valentine 78-81, Dave Barr 81-79, Jim Booros 82-78, Rex Caldwell 76-84, Barry Jaeckel 79-DQ, Denis Watson DQ, Tom Weiskopf 80-WD, Jim Dent WD, Larry Nelson WD.



Round 1

Mark Hayes used pinpoint accuracy with his irons to birdie six holes, shoot 5-under-par 67 and take a one-stroke lead over Bobby Clampett, Tom Purtzer, Lanny Wadkins and D.A. Weibring.

Four of Hayes' approach shots on the holes he birdied stopped within 7 feet of the pin, one as close as 3 inches.

"I've been fighting with my putting," said Hayes, who had not made a cut on the PGA Tour since losing a two-stroke lead on the 72nd hole and then a playoff at Greensboro in April. "I've changed a couple of things in my setup and grip, trying to strengthen my grip. I've felt comfortable for a couple of weeks now, but the ball hasn't been coming off (the clubface) like I want it, especially (with) my irons. But I'm hitting my irons very well this week."

The consensus among the contenders after the first round was that the greens, baked by sunny and dry weather, were the fastest in the Memorial's six-year history.

"And they slope so severely," Wadkins said, "that if they get much harder – and they will if it stays clear and dry – it's going to be difficult to get our approach shots close to the hole."

Round 2

Keith Fergus (68) birdied three of his last four holes, twice from 6 inches, and finished at 5-under 139 for a one-stroke lead over Wadkins (72) and Dan Halldorson (70).

The greens wreaked havoc with many other than Fergus, who posted his score early and then watched as the back nine took its toll on many of those around him on the leader board.

Hayes (75) was 7 under through seven holes but bogeyed six of his last 11. Wadkins was 7 under through 11 and bogeyed three of his last seven. Ben Crenshaw (69) had a Tournament record-tying eight birdies to reach 4 under par before he bogeyed his last three holes.

"It's so easy to get in serious trouble," said Fergus, who early in his round followed birdies at Nos.6 and 7 with a double bogey at 8. "You can't afford to give away shots here like I did at 8. It's too tough to get birdies."

Round 3

Craig Stadler (71) was 8 under par and had a threestroke lead through 13 holes, but double bogeys on Nos.14 and 15 dropped him into a tie for the lead with Tom Kite (69) and George Archer (69) at 4-under 212.

Stadler's approach to the narrow 14th green bounced off a grassy bank and into the stream right of the putting surface. He two-putted after his chip made it only to the fringe of the green.

"Fourteen didn't bother me. I hit a bad shot and got what I deserved," he said. "I wasn't thinking about it."

Regardless, he hooked his drive at 15 into the woods, and his second shot caught part of a tree and ricocheted into the creek for another penalty. After reaching the green in five, his 40-foot putt for bogey stopped short of the cup.

"Your basic disaster," Stadler said. "I hit three bad shots and it cost me five shots."

Archer had the lead alone until he bunkered his approach shot to No.18 and bogeyed.

Round 4

Fergus parred the last six holes on ultra-slick greens to eke out a one-stroke win over Jack Renner, who had at least a share of the lead twice on the back nine but lost it with bogeys each time.

Fergus shot 71 for 4-under 284. Renner also shot 71 on a windy day when no one broke 70 for the first time in the Memorial.

Kite (76) was only one stroke off the lead before dropping three shots on the last two holes and tying for seventh at 288.

"When I went out today, I noticed the wind had started blowing, so I knew the scores weren't going to be very low," Fergus said. "I played like I did the first three rounds – tried to drive the ball good, in the fairway, and two-putt for par, and if I got a chance for birdie, go for it."

Fergus, 27, had little trouble until his drive at No.18 lodged inches from the back lip of a fairway bunker. Despite having to take a stance outside the bunker, he was able to cleanly play a 6-iron 155 yards to the green and two-putted from 30 feet for par, making a 2-footer for the win. Renner missed a 35-footer for hirdle

It was the first victory for Fergus in 4 ½ years on the PGA Tour.

"I've been waiting for it for a long time. I didn't want to goof it up. I didn't want to miss it," he said of his clinching putt.

"I've always wondered how it felt. I've been working hard and putting in a lot of long hours and a lot of time, and I often wondered if it all was worth it. Believe me, it's worth it."

Stats Leaders

Driving distance: Fuzzy Zoeller (280.6) Fairways hit: John Mahaffey, Mike Reid (51/56) Greens in regulation: Keith Fergus (51/72)

Sand saves: Tommy Aaron (7/8) Putts per round: Ed Fiori (27)

Dates: May 21-24 **Purse:** \$380,445 **Par:** 36-36—72 **Yardage:** 7,116

Leaders

First round – Mark Hayes 67; Bobby Clampett, Tom Purtzer, Lanny Wadkins, D.A. Weibring 68.

Second round – Keith Fergus 139; Wadkins, Dan Halldorson 140; Craig Stadler 141; Hayes, Tom Purtzer 142.

Third round – George Archer, Tom Kite, Craig Stadler 212; Tom Watson, Ben Crenshaw, Fergus, Weibring 213.

Cut - 76 players from a starting field of 91 at 8-over-par 152 or better.

Pro-Am - \$7,500. Individual: Fuzzy Zoeller 69 (\$750). Team: Jeff Mitchell 58 (\$750).

Weather - Mostly sunny and pleasant every day.

1. 2. 3. 7. 12. 14. 16. 18.	Keith Fergus Jack Renner Tom Watson Tom Purtzer George Archer Craig Stadler Fuzzy Zoeller Mark Hayes Lanny Wadkins Dan Halldorson Tom Kite Jack Nicklaus John Mahaffey Tom Weiskopf Bob Murphy Jerry Pate Danny Edwards Isao Aoki Bill Rogers Scott Simpson John Schroeder Ben Crenshaw D.A. Weibring Don Pooley	71-68-74-71-284 75-70-69-71-285 72-72-69-74-287 68-74-72-73-287 74-69-69-75-287 70-71-71-75-287 73-72-72-71-288 68-72-75-73-288 70-70-74-74-288 71-72-69-76-288 72-71-74-72-289 71-73-71-75-290 72-71-72-76-291 72-74-69-76-291 75-72-75-70-292 73-70-73-76-292 71-74-72-75-292 73-76-67-6292 74-69-70-79-292 68-75-70-79-292 68-75-70-79-292	\$63,000.00 37,800.00 16,800.00 16,800.00 16,800.00 10,185.00 10,185.00 10,185.00 10,185.00 7,700.00 7,700.00 7,700.00 6,475.00 6,475.00 5,775.00 5,775.00 4,410.00 4,410.00 4,410.00 4,410.00 4,410.00 3,090.00	41.46.54.58.60.62.	Mark Lye Mike Reid John Fought David Edwards Ed Sneed Andy North Lon Hinkle Hale Irwin Jay Haas Jim Simons Ed Fiori Larry Nelson George Burns John Cook Gil Morgan Scott Hoch J.C. Snead Tom Jenkins Barry Jaeckel Jack Newton Bobby Clampett Mark O'Meara Tommy Aaron Lee Elder	75-74-76-72-297 73-73-75-76-297 78-72-71-76-297 70-73-75-79-297 72-72-74-79-297 72-72-74-79-298 72-79-74-73-298 76-74-74-75-298 71-75-76-76-298 71-75-73-79-298 71-75-73-79-298 71-75-73-79-298 73-73-73-79-298 73-74-77-72-99 73-74-77-79-299 73-74-77-73-00 75-75-74-76-300 73-74-77-77-301 68-79-71-83-301 74-78-74-76-302 75-76-75-76-302 74-72-77-79-302	2,020.00 2,020.00 2,020.00 2,020.00 1,830.00 1,830.00 1,830.00 1,830.00 1,830.00 1,830.00 1,710.00 1,710.00 1,710.00 1,710.00 1,650.00 1,650.00 1,650.00 1,610.00 1,580.00
28.	Roger Maltbie Bruce Lietzke Mike Sullivan Vance Heafner	72-74-75-72-293 74-75-71-73-293 71-73-70-79-293 71-74-78-71-294	3,090.00 3,090.00 3,090.00 2.661.50	65. 66.	Victor Regalado Terry Diehl Hubert Green A-Jay Sigel	78-69-75-81-303 74-77-78-76-305 76-75-76-78-305 76-76-75-78-305	1,560.00 1,545.00 1,545.00
00	Jim Colbert Dan Pohl Lou Graham	77-75-70-72-294 80-72-69-73-294 72-75-73-74-294	2,661.50 2,661.50 2,661.50	70.	A-Bob Tway Rex Caldwell Ron Streck	76-73-74-82-305 73-77-77-79-306 80-71-74-81-306	1,525.00 1,525.00
32. 35.	Mike Donald Jerry McGee Bruce Fleisher A-Jim Holtgrieve	76-75-73-71-295 76-68-78-73-295 73-73-74-75-295 71-75-78-72-296	2,450.00 2,450.00 2,450.00	72. 73.	Liang-Huan Lu Brad Bryant Leonard Thompson Gary Hallberg	76-76-78-77-307 71-78-82-77-308 78-73-81-76-308 74-72-74-88-308	1,510.00 1,500.00 1,500.00 1.500.00
	Peter Jacobsen Alan Tapie Bruce Douglass Jeff Mitchell Bruce Devlin	78-70-75-73-296 73-73-76-74-296 76-72-72-76-296 71-76-71-78-296 75-74-69-78-296	2,250.00 2,250.00 2,250.00 2,250.00 2,250.00	76.	Wayne Levi	80-71-72-86-309	1,500.00

Did Not Qualify

Bob Gilder 75-78, Gene Littler 77-76, Buddy Allin 73-81, Phil Hancock 80-74, Brian Jones 79-75, Gary Player 79-75, Barney Thompson 73-81, Hal Sutton 78-77, Bobby Wadkins 82-73, David Graham 81-75, Howard Twitty 76-81, Mike Gove 80-78, John Traub 81-77, Miller Barber 78-81, Bill Kratzert 80-WD.



Round 1

Bruce Lietzke, coming off a wire-to-wire win at Colonial, and Bobby Walzel matched the Memorial 18-hole scoring record with 5-under-par 67s to share the lead

A record-tying 27 golfers broke par and the field averaged a record 73.21 strokes on a hot and windless day.

Lietzke recovered from a double bogey and bogey on Nos.4 and 5 to play his last 13 holes 7 under, including an eagle at 15.

"I felt very good this morning," he said, "and I'm sure that momentum coming in from the Colonial – having the guys pat you on the back and tell you what a good tournament it was – helped relax me quite a bit.

"Under other circumstances, being 2 over after five holes, I might have shot a 72 or 73, maybe a 74 or even higher. But because I was pretty well relaxed, I didn't put any pressure on myself, made a couple birdies and came back in the hunt."

Round 2

Miller Barber, the 1979 runner-up, had a Memorial record eight birdies and lowered the 18-hole scoring record to 66 to gain a share of the lead at 6-under 138 with Ed Fiori (68), Peter Jacobsen (69) and Don Pooley (69).

Before meeting with reporters after his round, Barber was unaware he'd broken the scoring record.

"I did?" he said. "Good for me. Hooray for me. Let's have another drink."

A light rain eased scoring conditions further and led to another record assault on the course; 31 players broke par and the field averaged 72.977 strokes, bettering the previous records set only the day before.

Round 3

Bob Gilder passed 18 players with a 67 and, at 7-under 209, took a one-stroke lead over Barber (72), Pooley (72), David Graham (70) and Tom Watson (69).

After bogeying his first hole, Gilder birdied five of the last eight on the front nine and eagled No.15 to pass Barber, who had four bogeys in his last seven holes.

"I think I got a little tired (mentally) today," Barber said. "I haven't been in this position in so doggone

long. . . . I wouldn't say I can't handle it. Maybe I just got trying a little too hard there the last two or three holes."

Gilder said he hit the ball as well as he had all year. "I've been streaky. I haven't been able to concentrate and I've missed a lot of cuts," he said. "I feel that on this course, I concentrate longer. . . . You don't have any easy shots here. I concentrate better on harder courses."

Twenty players finished the round within five shots of the lead as the field lowered the record for average score (72.558) for the third consecutive day.

Round 4

Two days past his 34th birthday, for which Memorial officials had presented him a cake, Graham supplied the icing. He holed a slow-rolling, 30-foot downhill putt for birdle at No.18 and won by one stroke over Watson, the defending champion, after Watson missed a 25-footer for birdle on almost the same line as Graham's.

"I was about 15 to 20 degrees off his line," Watson said. "David's putt was pretty much straight. I played mine to hook a little bit right, but it didn't break as much as I had planned it and it went a foot by.

"I guess I need some glasses."

Graham (70) finished at 8-under 280, breaking by one stroke the previous Memorial record for 72 holes by Jack Nicklaus in 1977. Watson (71) was at 281.

The final round was a free-for-all in which more than a dozen golfers were within one stroke of the lead at one time or another.

While third-round leader Gilder imploded with an 82, and John Fought lost a two-stroke lead and more with a bogey at No.13 and quadruple-bogey 8 at 14, Graham stayed in the hunt by saving par out of the sand five times in his first 14 holes.

When Graham holed a 20-foot eagle putt at No.15, he moved within one stroke of Watson, who birdied the hole. When Watson three-putted No.17 for bogey, they were tied.

"I made a couple of putts coming in . . . and that was the difference," Graham said. "I knew I had to putt well today if I was going to beat Watson. He played nearperfect golf, as he always does.

"He missed three makeable putts for birdie on holes (3, 7 and 9) where I had chances to make bogey and we walked off each one even after pars. I was lucky."

Stats Leaders

Driving distance: Brad Bryant (273) **Fairways hit:** Bob Murphy (52/56)

Greens in regulation: David Graham, Tom Watson

(55/72)

Sand saves: Tom Watson (3/3) Putts per round: Jerry Pate (27.5)

Dates: May 22-25 **Purse:** \$354,485 **Par:** 36-36—72 **Yardage:** 7,116

Leaders

First round - Bruce Lietzke, Bobby Walzel 67; Ray Floyd 68.

Second round – Peter Jacobsen, Don Pooley, Miller Barber, Ed Fiori 138; Lietzke, John Fought, John Mahaffey, Hubert Green 139. Third round – Bob Gilder 209; Barber, Pooley, David Graham, Tom Watson 210

Cut - 75 players from a starting field of 90 at 6-over-par 150 or better

Pro-Am - \$7,500. Individual: Victor Regalado 68 (\$750). Team: Lon Hinkle, Hale Irwin 55 (\$675 each)

Weather – Thursday: Pleasant. Friday: Mostly cloudy. Saturday: Showers early. Play suspended from 1:08-1:28 p.m. (20 minutes) by a threat of lightning. Sunday: Mostly sunny

1.	David Graham	73-67-70-70-280	\$54,000.00	41.	Bob Gilder	73-69-67-82-291	1,760.00
2. 3.	Tom Watson	74-67-69-71-281	32,400.00		Andy North	76-72-74-69-291	1,760.00
3. 4.	Mike Reid Miller Barber	69-73-70-70-282 72-66-72-73-283	20,400.00		A-Bobby Clampett Lon Hinkle	77-72-69-73-291 71-70-75-75-291	1.760.00
4.		69-71-71-72-283	13,200.00 13,200.00	45.	Jack Newton	71-70-75-75-291 75-75-73-69-292	
6.	Tom Weiskopf Hale Irwin	72-71-71-70-284	10.425.00	45.	A-Jay Sigel	75-75-73-69-292 76-73-72-71-292	1,720.00
0.	Dan Halldorson	73-71-68-72-284	10,425.00	47.	Bill Kratzert	78-70-73-72-293	1.680.00
8.		70-71-75-69-285	7.800.00	41.		72-74-74-73-293	1,680.00
0.	Bob Murphy	71-72-71-71-285	7,800.00		Barry Jaeckel	72-75-70-76-293	1,680.00
	Lanny Wadkins Jay Haas	75-68-71-71-285	7,800.00		D. A. Weibring Rex Caldwell	70-77-74-72-293	1,680.00
	Scott Simpson	72-72-69-72-285	7,800.00		J. C. Snead	71-70-72-80-293	1,680.00
	Ray Floyd	68-73-71-73-285	7,800.00	52.	Craig Stadler	73-72-76-73-294	1,650.00
	John Mahaffey	72-67-72-74-285	7,800.00	52. 53.		73-72-76-73-294 74-75-75-71-295	1,630.00
14.		73-69-72-72-286	5.550.00	ეა.	Morris Hatalsky Dave Hill	74-75-75-71-295 73-76-71-75-295	1,630.00
14.	Victor Regalado	70-70-72-74-286	5,550.00		A-Mark O'Meara	75-76-71-75-295	1,030.00
16.	Bill Rogers Ed Fiori	70-68-76-73-287	4,650.00		Joe Inman	70-72-72-81-295	1.630.00
10.	Leonard Thompson	73-70-71-73-287	4,650.00	57		73-77-73-73-296	1,585.00
	Hubert Green	71-68-74-74-287	4,650.00	57.	Jim Colbert	79-71-72-74-296	1,585.00
	Keith Fergus	72-71-70-74-287	4,650.00			79-71-72-74-296	
20.					Mark Hayes Ron Streck	75-75-71-75-296	1,585.00
20.	Jerry Pate Alan Tapie	70-71-77-70-288 71-71-75-71-288	3,250.00 3,250.00		Tom Kite	76-72-72-76-296	1,585.00 1,585.00
	Jack Nicklaus	71-73-71-73-288	3,250.00				
	Bruce Lietzke	67-72-74-75-288	3,250.00	63.	Mark Lye George Burns	72-77-70-77-296 72-77-74-74-297	1,585.00 1.546.50
	Tom Purtzer	69-72-71-76-288	3,250.00	03.	George Burns Gene Littler	76-68-76-77-297	1,546.50
	Don Pooley	69-69-72-78-288	3,250.00	65.	Mike Sullivan	73-73-78-74-298	1,546.50
26.	Terry Diehl	72-75-70-72-289	2.380.00	00.	Bob Byman	71-75-71-81-298	1,536.50
20.	John Fought	71-68-72-78-289	2,380.00	67.		73-75-74-77-299	1,526.50
		71-72-68-78-289	2,380.00	07.		73-75-74-77-299	1,526.50
29.	Gil Morgan Jim Nelford	72-71-69-78-290	2,360.00 1.964.17	69.	Jerry McGee Buddy Allin	74-72-76-77-299 72-75-77-76-300	1,520.50
29.	Bruce Devlin	70-74-76-70-290	1,964.17	70.	Mark McCumber	71-79-78-73-301	1,520.00
	Kermit Zarley	77-69-73-71-290	1,964.17	10.	Lee Elder	74-76-73-78-301	1,511.50
	Chi Chi Rodriguez	74-72-72-72-290	1,964.17	72.		74-70-73-76-301	1,501.67
	Curtis Strange	73-73-71-73-290	1,964.17	12.	Liang-Huan Lu	75-74-79-75-303	1,501.67
	George Archer	73-70-72-75-290	1,964.17		Wayne Levi	74-74-77-78-303	1,501.67
	Bobby Walzel	67-76-73-74-290	1,964.17	75.	Bobby Wadkins	70-80-73-82-305	1,500.00
	Don January	73-71-71-75-290	1,964.17	15.	DODDY Waukins	10-60-13-62-303	1,500.00
	Gary Player	71-73-71-75-290	1,964.17				
	Peter Jacobsen	69-69-76-76-290	1,964.16				
	Ben Crenshaw	72-72-70-76-290	1,964.16				
	Brad Bryant	73-71-70-76-290	1,964.16				
	Diau Diyani	13-11-10-10-290	1,504.10				

Did Not Qualify

Jeff Mitchell 76-75, Jim Simons 77-74, Buddy Gardner 77-75, Lou Graham 79-73, Arnold Palmer 77-75, George Cadle 75-78, Roger Maltbie 76-77, John Schroeder 76-77, Doug Tewell 77-76, Bill Calfee 78-77; Michael Brannan 79-77, Wally Armstrong 82-75, Tommy Aaron 83-76, Rod Curl 76-83, Dan Pohl 75-88.



Round 1

Lanny Wadkins birdied four of his first seven holes, holed a bunker shot at No.17 for another birdie, and shot 3-under-par 69 for a one-stroke lead over Mike McCullough.

"I haven't been here for two years, but I've seen my brother play so well here, I knew it must be easy," Wadkins joked. Bobby Wadkins was the third-rounder leader in the 1977 Memorial and was tied for second after two rounds in 1978.

Lanny Wadkins said he could have scored even lower on a chilly, drizzly and windy day and on a soggy course that yielded only four scores below par, the fewest in a round in the Memorial's four years.

"I felt I putted poorly except for (three holes)," Wadkins said. "If I would have had a decent putting round, I feel I could have had a very low score. I left a lot of makeable putts (on the course). I'll have to start making those putts if I want to win the Tournament."

McCullough entered the Memorial having missed the cut in seven of 15 PGA Tour events but did not practice before teeing it up for the first round.

"I didn't expect anything from myself and it took a load off my mind," he said. "But when you don't expect something, it's easier to accept whatever happens."

Tim Simpson shot 79 but made Memorial history with the Tournament's first hole in one, using a 2-iron to ace No.4.

Round 2

A day that lives in Memorial lore saw Tom Watson make himself at home in 30-mph wind gusts that dropped the wind-chill factor to 13 degrees.

Wearing a knit cap and a sweater under his rainsuit, Watson shot 69 for a 2-under 142 and a four-stroke lead over Jack Nicklaus (73), Tom Kite (72) and Peter Jacobsen (74).

"It wasn't all that bad out there," joked Watson, a two-time British Open champion. "I practice in Kansas City in this kind of weather all winter. I think my feet are frozen, but I kept my hands in my pockets and kept 'em warm"

The north winds prompted PGA Tour officials to shorten Nos. 5, 6 and 10 a total of 97 yards, reducing the course to 7,004 yards for the round.

Watson and Terry Diehl (71) were the only golfers to break par, and the field averaged a record 78.737

strokes.. Forty-two of the 105 starters totaled 80 or more, and 1976 Memorial winner Roger Maltbie shot a 92 that included a 50 on the back nine. The cut was at 13-over-par 157.

With three birdies (at Nos.5, 8 and 18) and no bogeys, Watson said it was "one of the best (rounds) I ever played," but "definitely a struggle".

"I got out to a good start... and held on for dear life," he said, "You know you're going to hit some bad shots.... I just didn't make many mistakes. It's hard not to look at all the trouble on this golf course, and I felt I did it pretty well."

Nicklaus said he played with winter gloves (belonging to club pro Jim Gerring) for the first time he could remember and "by the time I reached 18, I had a hard time feeling the golf club." But he birdied the last two holes and "turned a decent round . . . into actually a good round."

Round 3

Watson's 72 in windy but warmer weather was good enough for him to stay at 2-under 214 and four strokes ahead. He negated a double bogey at No.8 with birdies at Nos.9 and 17, where his 4-iron approach stopped 18 inches from the pin.

"It wasn't nearly as good as yesterday's round," Watson said. "Of course, yesterday, how could you tell?

"Long putting was my savior today. "It was exceptionally good."

Miller Barber (71) claimed second place with a fourbirdie run on the back nine but squandered half of it with a double bogey at No.18 when "I tried to get cute" and shanked a 6-iron 60 yards to the right of the green.

"If I hit it perfect every time, golf wouldn't be any fun," he said.

Three birdies in his first five holes propelled Nicklaus (74) to within one shot of Watson, but he backed up after that with a double bogey at No.6 and bogeys at 10. 12 and 13.

"I turned a great start into a lousy finish," he said.

Round 4

Watson had birdies at Nos.5, 6 and 11 to build his lead to as much as six strokes and never was threatened, not even after bogeys at 12 and 15. He saved par with a 15-foot putt at No.16 and finished with a 71 for 3-under 285 and a three-stroke win.

Watson, 29, was the only player to finish below par for 72 holes.

"I didn't feel real solid out there," he said, "but I had enough good swings to get a few birdies early."

Barber (70) was second at 288 on a day in which play didn't get under way until 12:54 p.m. because of morning rain.

It was the fourth win of the year for Watson, the leading money-winner on the PGA Tour.

"He's playing so much better than anyone in the game right now," Nicklaus said. "He was head and shoulders above the field this week."

Dates: May 24-27 **Purse:** \$329,885 **Par:** 36-36—72 **Yardage:** 7,101

Leaders

First Round – Lanny Wadkins 69; Mike McCullough 70; Ed Sneed, Mac McLendon 71.

Second round – Tom Watson 142; Jack Nicklaus, Tom Kite, Peter Jacobsen 146; Miller Barber 147.

Third round – Watson 214; Barber 218; Kite, Nicklaus, Lon Hinkle 220.

Cut – 75 players from a starting field of 105 at 13-over-par 157 or better.

Pro-Am – \$7,500. Individual: Craig Stadler 64 (\$750). Team: Craig Stadler 54 (\$750).

Weather – Thursday: Cool with early showers and winds 12-24 mph. Friday: Rain most of the day. Winds 16-23 mph gusting to 38 mph and creating a wind-chill factor of 13 degrees. Saturday: Mostly cloudy, still windy but warmer. Sunday: Rain delayed the start of the round until 12:54 p.m. and the field played off Nos.1 and 10 tees. Mostly cloudy in the afternoon and not as windy.

1. 2.	Tom Watson Miller Barber	73-69-72-71-285 74-73-71-70-288	\$54,000.00 32.400.00	39.	Victor Regalado Orville Moody	75-79-73-75-302 75-79-76-72-302	1,390.00 1,390.00
3.	Bob Gilder	74-80-68-69-291	20.400.00		Art Wall	74-81-73-74-302	1,390.00
4.	Lanny Wadkins	69-79-73-71-292	13.200.00	42.	Gibby Gilbert	82-75-74-72-303	1,330.00
٦.	Tom Kite	74-72-74-72-292	13,200.00	٦۷.	Gil Morgan	80-76-75-72-303	1.270.00
6.	Ed Sneed	71-78-75-69-293	10,800.00		Gary Koch	78-74-78-73-303	1.270.00
7.	Howard Twitty	75-76-74-69-294	9.350.00		Arnold Palmer	75-81-74-73-303	1.270.00
	Jim Colbert	73-78-73-70-294	9,350.00		Wavne Levi	72-84-73-74-303	1.270.00
	Bill Rogers	77-75-71-71-294	9.350.00	47.	Phil Hancock	78-79-75-72-304	1.151.43
10.	George Burns	76-78-73-68-295	7.800.00		Graham Marsh	75-78-80-71-304	1.151.43
	Jay Haas	73-78-73-71-295	7,800.00		Dave Hill	75-76-74-79-304	1.151.43
12.	Fuzzy Zoeller	79-74-71-72-296	6.075.00		Ray Floyd	75-80-78-71-304	1.151.43
	Hubert Green	75-77-72-72-296	6,075.00		Larry Nelson	77-79-74-74-304	1,151.43
	Hale Irwin	73-80-76-67-296	6,075.00		Bob Zender	76-79-74-75-304	1,151.43
	Bruce Lietzke	75-74-72-75-296	6,075.00		John Schroeder	74-81-74-75-304	1,151.42
16.	Terry Diehl	79-71-74-73-297	4,350.00	54.	Bob Murphy	76-77-74-78-305	1,080.00
	Alan Tapie	75-76-73-73-297	4,350.00		Lou Graham	79-76-78-72-305	1,080.00
	Tom Weiskopf	76-73-74-74-297	4,350.00		Buddy Gardner	76-81-74-74-305	1,080.00
	Barry Jaeckel	76-77-76-68-297	4,350.00		Jerry McGee	77-78-76-74-305	1,080.00
	Lon Hinkle	75-73-72-77-297	4,350.00		Curtis Strange	73-81-76-75-305	1,080.00
	Lee Elder	75-76-77-69-297	4,350.00		Don January	73-81-75-76-305	1,080.00
22.	John Mahaffey	78-78-72-70-298	2,880.00		Morris Hatalsky	76-74-78-77-305	1,080.00
	Jim Nelford	73-78-75-72-298	2,880.00	61.	Rik Massengale	76-75-76-79-306	1,045.00
	J.C. Snead	76-73-77-72-298	2,880.00	62.	Fred Marti	77-80-77-73-307	1,036.50
	Bobby Walzel	73-78-75-72-298	2,880.00		Rex Caldwell	75-79-77-76-307	1,036.50
	Leonard Thompson	78-75-72-73-298	2,880.00	64.	Mac McLendon	71-81-81-75-308	1,025.00
27.	Craig Stadler	76-80-67-76-299	2,220.00		Frank Conner	76-79-76-77-308	1,025.00
	Wally Armstrong	76-75-71-77-299	2,220.00		Jerry Heard	78-77-75-78-308	1,025.00
	Jack Nicklaus	73-73-74-79-299	2,220.00	67.	Andy North	79-76-76-78-309	1,015.00
30.	Chi Chi Rodriguez	75-81-71-73-300	1,821.50	68.	Mike Hill	75-80-80-75-310	1,005.00
	David Graham	73-76-76-75-300	1,821.50		Tom Purtzer	75-82-78-75-310	1,005.00
	Keith Fergus	76-79-71-74-300	1,821.50	7.4	Lindy Miller	75-78-79-78-310	1,005.00
	Bob Mann	76-76-78-70-300	1,821.50	71.	Pat McGowan	79-77-78-77-311	1,000.00
	Peter Oosterhuis	73-76-74-77-300	1,821.50	72.	Mike Morley	78-79-80-75-312	1,000.00
20	Mike McCullough	70-82-76-72-300	1,821.50	74	Joe Inman	75-81-78-78-312	1,000.00
36.	Don Bies Peter Jacobsen	72-76-76-77-301	1,490.67	74.	Bill Kratzert	81-76-81-81-319	1,000.00
	Ron Streck	72-74-78-77-301 74-78-77-72-301	1,490.67				
	KOII Stieck	14-10-11-12-301	1,490.66				

Did Not Qualify

Andy Bean 76-82, Bob Byman 81-77, Billy Casper 82-76, Ben Crenshaw 76-82, Artie McNickle 76-82, Jerry Pate 73-85, Calvin Peete 79-79, Don Pooley 74-84, Yoshitaka Yamamoto 82-76, Mark Hayes 76-83, Jim Simons 80-79, Mike Sullivan 74-85, Michael Brannan 77-83, Charles Coody 77-83, Dave Eichelberger 77-83, John Fought 80-80, Steve Melnyk 80-80, Tim Simpson 79-82, D.A. Weibring 79-82, Kermit Zarley 80-81, Jack Newton 77-85, , Bobby Wadkins 77-85, Mike Reid 79-85, Marty Fleckman 82-83, Roger Maltbie 73-92, Tommy Aaron 84-82, Rod Funseth 81-86, Mark McCumber 84-83, Jim Thorpe 82-DQ, Bob Shearer 86-WD; Lee Trevino 74-81-WD.



Round 1

Abundant rainfall the previous week, and a downpour that canceled the Pro-Am on Tuesday, resulted in the PGA Tour invoking the lift, clean and place rule. Though Jack Nicklaus objected, he took advantage.

Nicklaus, the defending champion in the event he founded and on the course he designed, and longtime rival Gary Player shot 5-under-par 67 to share a one-stroke lead and tie the Tournament record – but "with asterisks," Nicklaus noted. Lift, clean and place "was the right decision," he said, "but it certainly was not golf."

Twenty-seven players broke par and the field averaged fewer than 74 strokes for a round for the first time

"I can't say much other than I played very, very well," Nicklaus said after his best score in three Memorials. "Today was probably the best driving round I've ever had. I never missed the center of the fairway, and that's unusual for me. I can't understand why I drove it so well."

He missed only two greens in regulation and did not have a bogey, and four of the five birdie putts he made were 10 feet or less.

Player had one bogey, after he missed the green at No.16.

Round 2

With the course still spongy, golfers played the ball "up" again, and Jim Simons staked himself to a twostroke lead with a 69 for 7-under 137.

After giving back two shots with bogeys at Nos.16 and 17, Simons capped his day by making a 40-foot birdie putt at 18.

"I was a little upset with myself near the end of the round," he said. "I haven't played that well the last couple of months, and I guess I was a little too keyed up the last few holes. I really feel good I birdied 18. You always feel a little better coming off with a birdie."

Player (72) started with a share of the lead and still had it until he three-putted No.18 for a double bogey.

Nicklaus (76) gave up ground quickly with a 41 on the front nine. He said he "was as bad today as I was good yesterday."

Simons created some controversy when, after hitting first in his group, he walked outside the ropes and to

his next shot while his partners were preparing to hit. He said it was his way of avoiding fines for slow play that the PGA Tour had begun levying on players.

"It's probably not the best etiquette," said Simons, one of the Tour's slowest players, "but I get a head start on my next shot. Then I can go through my routine of testing the wind and so forth."

Round 3

Playing the ball "down" for the first time and battling gusting winds, Simons saved par five times, shot 73 for 6-under 210 and retained the lead by one stroke over Bill Kratzert (69) when Simons made an 8-foot putt to birdie No. 18 for the second day in a row.

He said his biggest worry in the final round would be controlling his emotions in a grouping that included Nicklaus (71-214), the defending champion and fan favorite

"The only thing I'm really concerned about is driving the ball," Simons said. "When I get excited and pumped up, I go a little fast and tend to hook it.

"I'm going to be in control of myself, hang in there and keep playing. That's what I did today. I hit some bad shots and just kept on playing."

Kratzert, after a birdie at No.13 and eagle at 15, had a share of the lead until Simons' closing birdie.

"I drove the ball well and I putted well," Kratzert said.
"I don't think I could have scored any better than what I scored."

Rod Curl was two strokes off the lead, at 212, after the best back-to-back rounds (67-68) in Memorial history.

Round 4

Simons saved par on five of the last seven holes, including the last two, to hold off Kratzert and Nicklaus on a demanding day that yielded only six under-par rounds

Simons shot 74 to finish 4-under 284. Kratzert (74) checked in at 285 and Nicklaus (74) tied for fourth at 288

"I feel like I hit a lot of good shots this week," said Simons, 28. "I also hit a lot where I cringed. But I made the clutch putts."

Nicklaus said Simons was "a tiger out there. Boy, he sure got up and down from a couple places those last few holes."

Four strokes off the lead when the round began, Nicklaus suffered a triple bogey at No.4. But he birdied Nos.5, 6, 13 and 15 to rally within one stroke of Simons with three holes to play before a double bogey at No.17 dashed his hopes of repeating.

After salvaging his par at 17, Simons did it again at 18 by making a 21-foot putt to not only save his par but avert a playoff. Earlier, Kratzert had missed a 10-foot putt for birdie at the same hole.

"I was fighting it," said Simons, 28.. "I was very fatigued coming in. I haven't relaxed all week. And playing with Jack — with Jack making a run — it's not easy to go out and forget you're playing with Jack Nicklaus, especially here."

Dates: May 18-21 **Purse:** \$259,960 **Par:** 36-36—72 **Yardage:** 7,101

Leaders

First round – Jack Nicklaus, Gary Player 67; Tom Kite, Rex Caldwell, Jim Simons 68. **Second round** – Simons 137; Player, Andy Bean, Ed Sneed, Bobby Wadkins 139; Gil Morgan, Gary Koch 141. **Third round** – Simons 210; Bill Krazert 211; Rod Curl 212; Nicklaus, Player 214; Koch 215; Keith Fergus 216.

Cut – 73 players from a starting field of 105 at 5-over-par 149 or better.

Pro-Am – Canceled by rain.

Weather - Thursday-Friday: Mostly sunny. Lift, clean and place in effect because of wet course. Saturday-Sunday: Overcast.

1. Jim Simons 68-69-73-74-284 \$50,000.00 Mike McCullough 72-76-74-75-297 1,203 2. Bill Kratzert 72-70-69-74-285 28,500.00 Rex Caldwell 68-75-76-78-297 1,203 3. Fuzzy Zoeller 71-73-73-70-287 17,750.00 40. Bruce Devlin 72-77-76-73-298 993 4. Ed Sneed 69-70-78-71-288 10,333.33 Andy North 70-76-76-76-298 993 Gary Player 67-76-71-74-288 10,333.33 Bob Wynn 76-70-75-77-298 993 Jack Nicklaus 67-76-71-74-288 10,333.33 Bob Wynn 76-70-75-77-298 993 7. Morris Hatalsky 74-68-75-72-289 7,686.50 Hale Irwin 73-73-73-79-298 993 8. Gil Morgan 74-67-76-74-291 6,750.00 46. John Schroeder 76-73-79-71-299 910 9. Gil Morgan 74-67-76-74-291 5,300.00 Jeff Mitchell 73-76-75-75-299 910 10. Jerry Pate 76-73-74-69-292 5,300.00 Arnold Palmer 77-71-75-76-299 910 10. Jerry Pate 76-77-70-292 5,300.00<	
3. Fuzzy Zoeller 71-73-73-70-287 17,750.00 40. Bruce Devlin 72-77-76-73-298 993 4. Ed Sneed 69-70-78-71-288 10,333.34 Andy North 70-76-76-76-298 993 Gary Player 67-72-75-74-288 10,333.33 Gibby Gilbert 71-75-75-77-298 993 Jack Nicklaus 67-76-71-74-288 10,333.33 Bob Wynn 76-70-75-77-298 993 7. Morris Hatalsky 74-68-75-72-289 7,686.50 Hale Irwin 73-73-73-79-298 993 80 Shearer 72-72-70-75-289 7,686.50 Wally Armstrong 75-72-72-79-298 993 9. Gil Morgan 74-67-76-74-291 6,750.00 46. John Schroeder 76-73-79-71-299 910 10. Jerry Pate 76-73-74-69-292 5,300.00 Jeff Mitchell 73-76-75-75-299 910 Qurtis Strange 69-76-77-70-292 5,300.00 Arnold Palmer 77-71-75-72-99 910 Jay Haas 71-76-73-72-292 5,300.00 Bobby Wadkins 70-69-81-79-299 910 Tom Watson 73-72-72-75-292 5,300.00	
4. Ed Sneed 69-70-78-71-288 10,333.34 Andy North 70-76-76-76-72-98 993 Gary Player 67-72-75-74-288 10,333.33 Gibby Gilbert 71-75-75-77-298 993 Jack Nicklaus 67-76-71-74-288 10,333.33 Bob Wynn 76-70-75-77-298 993 7. Morris Hatalsky 74-68-75-72-289 7,686.50 Hale Irwin 73-73-79-298 993 80b Shearer 72-72-70-75-289 7,686.50 Wally Armstrong 75-72-72-79-298 993 9. Gil Morgan 74-67-76-74-291 6,750.00 46. John Schroeder 76-73-79-71-299 910 10. Jerry Pate 76-73-74-69-292 5,300.00 Jeff Mitchell 73-76-75-75-299 910 Curtis Strange 69-76-77-70-292 5,300.00 Arnold Palmer 77-71-75-76-299 910 Jay Haas 71-76-73-72-292 5,300.00 Gary Groh 78-68-76-77-299 910 Tom Watson 73-72-72-75-292 5,300.00 Bobby Wadkins 70-69-81-79-299 910 15. Bruce Lietzke 74-70-76-73-293 3,750.00 Lo	.00
Gary Player 67-72-75-74-288 10,333.33 Gibby Gilbert 71-75-75-77-298 993 Jack Nicklaus 67-76-71-74-288 10,333.33 Bob Wynn 76-70-75-77-298 993 7. Morris Hatalsky 74-68-75-72-289 7,686.50 Hale Irwin 73-73-73-79-298 993 8. Do Shearer 72-72-70-75-289 7,686.50 Wally Armstrong 75-72-72-79-298 993 9. Gil Morgan 74-67-76-74-291 6,750.00 46 John Schroeder 76-73-79-71-299 910 10. Jerry Pate 76-73-74-69-292 5,300.00 Jeff Mitchell 73-76-75-75-299 910 Curtis Strange 69-76-77-70-292 5,300.00 Arnold Palmer 77-71-75-76-299 910 Jay Haas 71-76-73-72-292 5,300.00 Gary Groh 78-68-76-77-299 910 David Graham 78-69-72-73-292 5,300.00 Bobby Wadkins 70-69-81-79-299 910 15. Bruce Lietzke 74-70-76-73-293 3,750.00 Lou Graham 71-75-71-82-299 910 Mark Hayes 70-78-72-73-293 3,750.00<	.34
Jack Nicklaus 67-76-71-74-288 10,333.33 Bob Wynn 76-70-75-77-298 993 7. Morris Hatalsky 74-68-75-72-289 7,686.50 Hale Irwin 73-73-73-79-298 993 Bob Shearer 72-72-70-75-289 7,686.50 Wally Armstrong 75-72-72-99-298 993 9. Gil Morgan 74-67-76-74-291 6,750.00 46. John Schroeder 76-73-79-71-299 910 10. Jerry Pate 76-73-74-69-292 5,300.00 Jeff Mitchell 73-76-75-75-299 910 Curtis Strange 69-76-77-70-292 5,300.00 Arnold Palmer 77-71-75-76-299 910 Jay Haas 71-76-73-72-292 5,300.00 Gary Groh 78-68-76-77-299 910 David Graham 78-69-72-73-292 5,300.00 Bobby Wadkins 70-69-81-79-299 910 15. Bruce Lietzke 74-70-76-73-293 3,750.00 Lou Graham 71-75-71-82-299 910 Mark Hayes 70-78-72-73-293 3,750.00 53. Jim Colbert 75-74-74-77-300 865 Howard Twitty 75-71-73-74-293 3,750.00 <t< td=""><td>.34</td></t<>	.34
7. Morris Hatalsky Bob Shearer 74-68-75-72-289 7,686.50 7,686.50 Wally Armstrong Hale Irwin 73-73-73-79-298 75-72-72-79-298 993 993 9. Gil Morgan 74-67-76-74-291 76-73-74-69-292 6,750.00 5,300.00 46. John Schroeder John Schroeder 76-73-79-71-299 76-73-79-71-299 910 910 10. Jerry Pate Curtis Strange 69-76-77-0292 69-76-77-0292 5,300.00 5,300.00 Arnold Palmer Gary Groh 77-71-75-76-299 78-68-76-77-299 910 910 Jay Haas 71-76-73-72-292 76-73-72-292 5,300.00 70-09-81-79-299 Bobby Wadkins 70-69-81-79-299 70-69-81-79-299 910 910 Tom Watson 73-72-72-75-292 5,300.00 73-72-72-75-293 Tommy Aaron 71-73-74-81-299 71-73-74-81-299 910 910 71-73-74-81-299 Mark Hayes 70-78-72-73-293 70-78-72-293 3,750.00 3,750.00 Lou Graham 71-75-75-80-300 865 73-72-75-80-300 865 73-72-75-80-300 865 73-72-75-80-300 865 74-74-79-74-301 815 815 Rod Curl 77-67-68-81-293 3,750.00 55. Tom Purtzer 74-74-79-74-301 815 77-72-79-73-301 815	.33
Bob Shearer 72-72-70-75-289 7,686.50 Wally Armstrong 75-72-72-79-298 993 9. Gil Morgan 74-67-76-74-291 6,750.00 46. John Schroeder 76-73-79-71-299 910 10. Jerry Pate 76-73-74-69-292 5,300.00 Jeff Mitchell 73-76-75-75-299 910 Curtis Strange 69-76-77-70-292 5,300.00 Arnold Palmer 77-71-75-76-299 910 Jay Haas 71-76-73-72-292 5,300.00 Gary Groh 78-68-76-77-299 910 David Graham 78-69-72-73-292 5,300.00 Bobby Wadkins 70-69-81-79-299 910 Tom Watson 73-72-72-75-292 5,300.00 Tommy Aaron 71-73-74-81-299 910 15. Bruce Lietzke 74-70-76-73-293 3,750.00 Lou Graham 71-75-71-82-299 910 Mark Hayes 70-78-72-73-293 3,750.00 53. Jim Colbert 75-74-74-77-300 865 Howard Twitty 75-71-73-74-293 3,750.00 Leonard Thompson 73-72-75-80-300 865 Keith Fergus 72-70-74-77-293 3,750.00 <td< td=""><td>.33</td></td<>	.33
9. Gil Morgan 74-67-76-74-291 6,750.00 46. John Schroeder 76-73-79-71-299 910 10. Jerry Pate 76-73-74-69-292 5,300.00 Jeff Mitchell 73-76-75-79-99 910 Curtis Strange 69-76-77-70-292 5,300.00 Arnold Palmer 77-71-75-76-299 910 Jay Haas 71-76-73-72-292 5,300.00 Gary Groh 78-68-76-77-299 910 David Graham 78-69-72-73-292 5,300.00 Bobby Wadkins 70-69-81-79-299 910 Tom Watson 73-72-72-75-292 5,300.00 Tommy Aaron 71-73-74-81-299 910 15. Bruce Lietzke 74-70-76-73-293 3,750.00 Lou Graham 71-75-71-82-299 910 Mark Hayes 70-78-72-73-293 3,750.00 53. Jim Colbert 75-74-74-77-300 865 Howard Twitty 75-71-73-74-293 3,750.00 Leonard Thompson 73-72-75-80-300 865 Keith Fergus 72-70-74-77-293 3,750.00 55. Tom Purtzer 74-74-79-74-301 815 Rod Curl 77-67-68-81-293 3,750.00 Bob E. Smith 77-72-79-73-301 815	.33
9. Gil Morgan 74-67-76-74-291 6,750.00 46. John Schroeder 76-73-79-71-299 910 10. Jerry Pate 76-73-74-69-292 5,300.00 Jeff Mitchell 73-76-75-75-299 910 Curtis Strange 69-76-77-70-292 5,300.00 Arnold Palmer 77-71-75-76-299 910 Jay Haas 71-76-73-72-292 5,300.00 Gary Groh 78-68-76-77-299 910 David Graham 78-69-72-73-292 5,300.00 Bobby Wadkins 70-69-81-79-299 910 Tom Watson 73-72-72-75-292 5,300.00 Tommy Aaron 71-73-74-81-299 910 15. Bruce Lietzke 74-70-76-73-293 3,750.00 Lou Graham 71-75-71-82-299 910 Mark Hayes 70-78-72-73-293 3,750.00 53. Jim Colbert 75-74-74-77-300 865 Howard Twitty 75-71-73-74-293 3,750.00 55. Tom Purtzer 74-74-79-74-301 815 Rod Curl 77-67-68-81-293 3,750.00 Bob E. Smith 77-72-79-73-301 815	.33
10. Jerry Pate 76-73-74-69-292 5,300.00 Jeff Mitchell 73-76-75-75-299 910 Curtis Strange 69-76-77-70-292 5,300.00 Arnold Palmer 77-71-75-76-299 910 Jay Haas 71-76-73-72-292 5,300.00 Gary Groh 78-68-76-77-299 910 David Graham 78-69-72-73-292 5,300.00 Bobby Wadkins 70-69-81-79-299 910 Tom Watson 73-72-72-75-292 5,300.00 Tommy Aaron 71-73-74-81-299 910 15. Bruce Lietzke 74-70-76-73-293 3,750.00 Lou Graham 71-75-71-82-299 910 Mark Hayes 70-78-72-73-293 3,750.00 53. Jim Colbert 75-74-74-77-300 865 Howard Twitty 75-71-73-74-293 3,750.00 Leonard Thompson 73-72-75-80-300 865 Rod Curl 77-67-68-81-293 3,750.00 Bob E. Smith 77-72-79-73-301 815	0.00
Jay Haas 71-76-73-72-292 5,300.00 Gary Groh 78-68-76-77-299 910 David Graham 78-69-72-73-292 5,300.00 Bobby Wadkins 70-69-81-79-299 910 Tom Watson 73-72-72-75-292 5,300.00 Tommy Aaron 71-73-74-81-299 910 15. Bruce Lietzke 74-70-76-73-293 3,750.00 Lou Graham 71-75-71-82-299 910 Mark Hayes 70-78-72-73-293 3,750.00 53. Jim Colbert 75-74-74-77-300 865 Howard Twitty 75-71-73-74-293 3,750.00 Leonard Thompson 73-72-75-80-300 865 Keith Fergus 72-70-74-77-293 3,750.00 55. Tom Purtzer 74-74-79-74-301 815 Rod Curl 77-67-68-81-293 3,750.00 Bob E. Smith 77-72-79-73-301 815	0.00
Dávid Graham 78-69-72-73-292 5,300.00 Bobby Wadkins 70-69-81-79-299 910 Tom Watson 73-72-72-75-292 5,300.00 Tommy Aaron 71-73-74-81-299 910 15. Bruce Lietzke 74-70-76-73-293 3,750.00 Lou Graham 71-75-71-82-299 910 Mark Hayes 70-78-72-73-293 3,750.00 53. Jim Colbert 75-74-74-77-300 865 Howard Twitty 75-71-73-74-293 3,750.00 Leonard Thompson 73-72-75-80-300 865 Keith Fergus 72-70-74-77-293 3,750.00 55. Tom Purtzer 74-74-79-74-301 815 Rod Curl 77-67-68-81-293 3,750.00 Bob E. Smith 77-72-79-73-301 815	0.00
Dávid Graham 78-69-72-73-292 5,300.00 Bobby Wadkins 70-69-81-79-299 910 Tom Watson 73-72-72-75-292 5,300.00 Tommy Aaron 71-73-74-81-299 910 15. Bruce Lietzke 74-70-76-73-293 3,750.00 Lou Graham 71-75-71-82-299 910 Mark Hayes 70-78-72-73-293 3,750.00 53. Jim Colbert 75-74-74-77-300 865 Howard Twitty 75-71-73-74-293 3,750.00 Leonard Thompson 73-72-75-80-300 865 Keith Fergus 72-70-74-77-293 3,750.00 55. Tom Purtzer 74-74-79-74-301 815 Rod Curl 77-67-68-81-293 3,750.00 Bob E. Smith 77-72-79-73-301 815	0.00
Tom Watson 73-72-72-75-292 5,300.00 Tommy Aaron 71-73-74-81-299 910 15. Bruce Lietzke 74-70-76-73-293 3,750.00 Lou Graham 71-75-71-82-299 910 Mark Hayes 70-78-72-73-293 3,750.00 53. Jim Colbert 75-74-74-77-300 865 Howard Twitty 75-71-73-74-293 3,750.00 Leonard Thompson 73-72-75-80-300 865 Keith Fergus 72-70-74-77-293 3,750.00 55. Tom Purtzer 74-74-79-74-301 815 Rod Curl 77-67-68-81-293 3,750.00 Bob E. Smith 77-72-79-73-301 815	0.00
15. Bruce Lietzke 74-70-76-73-293 3,750.00 Lou Graham 71-75-71-82-299 910 Mark Hayes 70-78-72-73-293 3,750.00 53. Jim Colbert 75-74-74-77-300 865 Howard Twitty 75-71-73-74-293 3,750.00 Leonard Thompson 73-72-75-80-300 865 Keith Fergus 72-70-74-77-293 3,750.00 55. Tom Purtzer 74-74-79-74-301 815 Rod Curl 77-67-68-81-293 3,750.00 Bob E. Smith 77-72-79-73-301 815	0.00
Howard Twitty 75-71-73-74-293 3,750.00 Leonard Thompson 73-72-75-80-300 865 Keith Fergus 72-70-74-77-293 3,750.00 55. Tom Purtzer 74-74-79-74-301 815 Rod Curl 77-67-68-81-293 3,750.00 Bob E. Smith 77-72-79-73-301 815	0.00
Keith Fergus 72-70-74-77-293 3,750.00 55. Tom Purtzer 74-74-79-74-301 815 Rod Curl 77-67-68-81-293 3,750.00 Bob E. Smith 77-72-79-73-301 815	.00
Keith Fergus 72-70-74-77-293 3,750.00 55. Tom Purtzer 74-74-79-74-301 815 Rod Curl 77-67-68-81-293 3,750.00 Bob E. Smith 77-72-79-73-301 815	.00
Rod Curl 77-67-68-81-293 3,750.00 Bob E. Smith 77-72-79-73-301 815	.88
20. Lee Elder 74-72-77-71-294 2,650.00 Mike Reid 74-73-77-7301 815	.88
	.88
Larry Nelson 77-71-75-294 2,650.00 Barry Jaeckel 74-74-75-78-301 815	.88
Steve Melnyk 71-75-73-75-294 2,650.00 Lon Hinkle 69-76-77-79-301 815	.87
Bob Gilder 75-74-70-75-294 2,650.00 Victor Regalado 73-75-74-79-301 815	.87
24. Tom Weiskopf 72-77-74-72-295 1,969.84 Doug Tewell 73-73-75-80-301 815	.87
Bobby Walzel 72-77-74-72-295 1,969.84 Tom Kite 68-75-78-80-301 815	.87
Andy Bean 71-68-81-75-295 1,969.83 63. Joe Inman 74-74-77-77-302 780	0.00
Don Pooley 71-76-74-74-295 1,969.83 Don Bies 74-71-80-77-302 780	0.00
Terry Diehl 72-73-74-76-295 1,969.83 Craig Stadler 72-75-79-76-302 780	0.00
Gary Koch 71-70-74-80-295 1,969.83 66. Gary McCord 71-76-70-86-303 770	0.00
30. Ben Crenshaw 72-77-75-72-296 1,517.84 67. Alan Tapie 70-74-81-79-304 765	.00
Mac McLendon 74-74-75-73-296 1,517.84 68. George Cadle 74-74-80-77-305 755	.00
Miller Barber 73-73-75-75-296 1,517.83 Frank Beard 75-71-81-78-305 755	.00
Mike Morley 70-74-76-76-296 1,517.83 Jerry Heard 71-78-77-79-305 755	.00
Charles Coody 74-72-74-76-296 1,517.83 71. Roger Maltbie 71-76-80-81-308 750	0.00
Bob Zender 74-72-71-79-296 1,517.83 Liang-Huan Lu 73-76-75-84-308 750	0.00
36. George Burns 71-74-78-74-297 1,203.00 73. Forrest Fezler 75-74-81-79-309 750	00.0
Hubert Green 71-74-76-76-297 1,203.00	

Did Not Qualify

Danny Edwards 73-77, Don January 72-78, Stan Lee 76-74, Fred Marti 73-77, Florentino Molina 74-76, Jim Nelford 74-76, J. C. Snead 74-76, Steve Veriato 77-73, John Mahaffey 75-76, Orville Moody 75-76, Bobby Nichols 75-76, Bill Rogers 76-75, Bobby Cole 79-73, Chi Chi Rodriguez 76-76, Rod Funseth 74-79, Phil Hancock 76-77, Lyn Lott 75-78, Rik Massengale 80-73, Jerry McGee 77-76, Joe Porter III 76-77, Jack Renner 76-77, John Schlee 74-79, Ron Cerrudo 77-77, Ray Floyd 74-80, Mike Hill 78-76, John Lister 76-78, Mark Lye 79-75, Bob Mallon 77-77, Takashi Murakami 78-77, Peter Oosterhuis 78-77, Homero Blancas 79-81, David Good 81-80.



Round 1

Bobby Wadkins, in the field as an alternate, was 5 over par after six holes and said he thought he might "toss it in" at the turn. But an eagle on No.7 brightened his mood, and seven birdies and a record score of 29 on the back nine gave him a 4-under 68 and a share of the lead with Mark Lye.

"Those last 12 holes, I played better than anyone can play," said Wadkins, the younger brother of Lanny Wadkins.

Wadkins hit a 2-iron second shot at No.7 that set up a 10-foot putt for eagle.

Lye didn't have to wait as long to feel good about his day. He birdied Nos.4, 5 and 6, a start he said surprised him "because I did not have a decent practice round. I went in blind."

Lye said he played "a fast nine holes" at Muirfield Village on Monday, played at nearby Riviera Country Club on Tuesday in preparation for a U.S. Open qualifier there the day after the Memorial, "and had a very unthinking practice round here Wednesday. So I was not too excited" about his chances.

The co-leaders were among 17 golfers who broke par in the round, seven more than in any round in the inaugural Memorial the year before.

Round 2

Gary Player (68) hit every green in regulation and avoided bogey to finish 6-under 138 and share the lead with Jerry McGee (68) on the second day of hot, humid and still conditions.

"I played well enough to score a 64," said Player, who had not played in the first Memorial in 1976. "I had many chances. I did have a super putting round."

McGee, who had finished two strokes out of the previous year's playoff thanks to a double bogey at No.11, put himself back in contention with birdies on three of four holes on the front nine after bogeys on two of the first three.

"I have been waiting for this Tournament for 365 days," he said.

Fuzzy Zoeller tied Rod Funseth's 1976 Tournament record with a 67 to move one stroke off the lead.

"This course is made for a long hitter like me," Zoeller said.

Memorial host and course designer Jack Nicklaus (68) entered the chase at 140.

"I'm in good shape," Nicklaus said. "I didn't get as much out of the back nine as I should have, but I made some longish putts."

Round 3

In swirling winds and temperatures that reached the low 90s, Wadkins shot 69 and claimed his first 54-hole lead on the PGA Tour, by one stroke, at 7-under 209.

"That is the best three rounds of golf I have ever shot," Wadkins said. "I just hope I can hang on for another day. I just have to keep believing in myself. You have to keep your mental poise all the way or this course can get to you."

While Player (76), McGee (79) and Zoeller (78) backed up in the tough conditions, the big move forward was by Nicklaus (70), who recovered from a double bogey at No.11 and bogey at 14 by birdieing two of the last four holes, including a holed bunker shot at No.18. He finished at 210, one stroke behind Wadkins and one ahead of Lye (70).

"I'm delighted to be in contention," Nicklaus said. "At the start of the week... I didn't think I could get myself thinking about golf and get myself in this position."

Round 4

After a thunderstorm suspended play Sunday night and forced a Monday morning finish, Nicklaus returned to par his last three holes, complete a 71 and win by two strokes over Hubert Green (69).

Nicklaus finished 7-under 281 and Green at 283. "I'm never nervous before a golf tournament, but I was pretty nervous this morning. I really wanted to win very badly," Nicklaus said.

Winner at that point of 14 major championships, Nicklaus, 37, nevertheless proclaimed the victory "my biggest thrill in golf" after spending a decade trying to finance and build Muirfield Village Golf Club on the outskirts of his hometown.

"After we've worked so hard with this course and this Tournament, I think it's my greatest accomplishment," he said

On a stormy Sunday that saw play suspended three times, a rollercoaster front nine for Wadkins (81) and Nicklaus ended with a double bogey by Wadkins at No.9 that gave Nicklaus a two-stroke lead at the turn.

Nicklaus had a 3-foot putt for birdie at No.11 when play was suspended for more than two hours by a heavy thunderstorm. After play resumed at 6:30 p.m., Wadkins continued to fade, but Green picked up the pursuit of Nicklaus with a birdie at No.13 that brought him within two strokes of the leader.

The margin remained the same when another storm hit little more than an hour later and ended play for the day with 10 players on the course.

After the round resumed under a sunny sky at 9 a.m. Monday, Green was unable to draw closer. But Nicklaus did have one anxious moment, when his tee shot at No.18 headed toward a tree at the bend in the dogleg.

"I hit that tree the last round last year and made a 6," he said. "I said to myself, 'Gosh, get over that tree,' and fortunately, it did."

 Dates: May 19-22
 Purse: \$238,260
 Par: 36-36—72

 Yardage: 7.101

Leaders

First round – Mark Lye, Bobby Wadkins 68; Bruce Lietzke, Jerry McGee, Gary Player, Chi Chi Rodriguez 70. Second round – McGee, Player 138; Fuzzy Zoeller 139; Wadkins, Jack Nicklaus 140; Lye, Tom Watson 141. Third round – Wadkins 209; Nicklaus 210; Lye 211; David Graham 212.

Cut - 75 players from a starting field of 104 at 9-over-par 153 or better.

Pro-Am - \$7,500. Individual: Andy North 67 (\$750). Team: Art Wall, Tom Watson 56 (\$675 each).

Weather – Thursday and **Friday**: Hot and humid with little wind. **Saturday**: Hot with winds increasing in the afternoon. **Sunday**: Hot and cloudy. Play suspended from 3-3:20 p.m. (20 minutes) by threat of lightning. Play suspended by thunderstorms from 4:10-6:30 p.m. (2 hours, 20 minutes). Play suspended at 7:39 p.m. by threat of lightning with 10 players on the course. **Monday**: Play resumed at 9 a.m.

1. 2. 3. 4.	Jack Nicklaus Hubert Green Tom Watson Lou Graham	72-68-70-71-281 71-71-72-69-283 71-70-73-71-285 77-70-70-70-287	\$45,000.00 25,650.00 15,975.00 10,575.00	40.	George Archer Don Bies Hale Irwin Lon Hinkle	76-75-74-72-297 71-79-74-73-297 72-75-74-76-297 77-72-71-77-297	980.00 980.00 980.00 980.00
5.	Chi Chi Rodriguez Fuzzy Zoeller	70-76-73-69-288 72-67-78-71-288	8,661.50 8,661.50	45.	Tom Weiskopf Wally Armstrong	71-71-73-82-297 77-76-72-73-298	980.00 940.00
7.	Lee Trevino	72-74-72-71-289	6.375.00	40.	Forrest Fezler	75-75-75-73-298	940.00
	Bob Murphy	72-72-73-72-289	6.375.00		Gene Littler	76-75-70-77-298	940.00
	Gary Player	70-68-76-75-289	6,375.00	48.	Leonard Thompson	76-72-78-73-299	890.00
	Joe Inman	71-73-71-74-289	6,375.00		Andy North	73-74-77-75-299	890.00
11.	Lyn Lott	71-75-74-70-290	4,950.00		Johnny Miller	74-72-77-76-299	890.00
	Bobby Wadkins	68-72-69-81-290	4,950.00		Ed Sneed	74-74-75-76-299	890.00
13.	Andy Bean	74-72-72-74-292	3,936.50		Homero Blancas	73-74-76-76-299	890.00
	Tom Kite	73-70-74-75-292	3,936.50		Stan Lee	75-76-71-77-299	890.00
	Bruce Devlin	71-74-72-75-292	3,936.50		Gill Morgan	76-75-68-80-299	890.00
	David Graham	74-70-68-80-292	3,936.50	55.	Kosaku Shimada	75-74-76-75-300	840.00
17.	Tom Purtzer	76-68-75-74-293	3,036.50		Orville Moody	76-76-74-74-300	840.00
	Bob Wynn	76-75-69-73-293	3,036.50		Fred Marti	71-75-77-77-300	840.00
	Mark Lye	68-73-70-82-293	3,036.50	58.	Butch Baird	74-79-73-75-301	806.25
0.4	Bruce Lietzke	70-76-73-74-293	3,036.50		Art Wall	72-80-73-76-301	806.25
21.	Danny Edwards	72-73-78-71-294	1,986.25		Jim Masserio	77-73-74-77-301	806.25
	John Schroeder	74-73-74-73-294	1,986.25	00	Mike McCullough	74-74-76-77-301	806.25
	J.C. Snead	71-73-77-73-294	1,986.25	62.	Frank Beard	79-73-76-74-302	781.50
	Peter Oosterhuis	74-71-75-74-294	1,986.25		George Burns	76-73-78-75-302	781.50
	Dave Stockton	71-76-73-74-294	1,986.25		Bob Gilder	76-72-76-78-302	781.50
	Ray Floyd Bob E. Smith	72-75-73-74-294 76-71-72-75-294	1,986.25	00	John Schlee	77-72-74-79-302	781.50
		72-70-75-77-294	1,986.25 1.986.25	66.	Mike Morley	74-72-83-74-303 76-76-78-73-303	766.50 766.50
29.	Gibby Gilbert Mac McLendon	75-75-75-70-295	1,900.25	68.	Gay Brewer, Jr.	75-78-76-75-303 75-78-76-75-304	756.50
29.	Rik Massengale	73-73-75-74-295	1,429.17	00.	Larry Nelson George Cadle	74-78-78-74-304	756.50 756.50
	Joe Porter III	75-74-72-74-295	1,429.17	70.	Dale Hayes	77-75-75-78-305	756.50
	Charles Coody	78-72-71-74-295	1,429.17	70. 71.	Liang-Huan Lu	75-77-78-76-306	750.00
	Jerry McGee	70-68-79-78-295	1,429.16	11.	Ron Cerrudo	76-77-75-78-306	750.00
	Roger Maltbie	72-75-70-78-295	1,429.16		John Lister	75-74-74-83-306	750.00
35.	Jim Simons	73-74-76-73-296	1.111.00	74.	Rod Curl	75-77-81-74-307	750.00
00.	Arnold Palmer	79-74-70-73-296	1,111.00	75.	Rex Caldwell, Jr.	73-80-80-82-315	750.00
	Gary McCord	71-73-76-76-296	1.111.00	70.	NON OUIGNOII, UI.	10 00 00 02 010	700.00
	Tom Jenkins	77-74-69-76-296	1.111.00				
	Victor Regalado	72-76-70-78-296	1,111.00				
	•						

Did Not Qualify

Al Geiberger 75-79; Barry Jaeckel 73-81, Alan Tapie 78-76, Tommy Aaron 75-80, Miller Barber 75-80, Woody Blackburn 76-79, Calvin Peete 79-76, Ed Sabo 75-80, Greg Norman 78-78, Dale Douglass 78-78, Rod Funseth 78-78, Bill Sander 79-77, Bob Shearer 77-79, Bob Menne 78-79, Dan Sikes 79-78, Howard Twitty 73-84, Bobby Nichols 80-78, Bill Rogers 82-76, John Fought 84-75, Bill Kratzert 77-82, Mason Rudolph 79-80, E. Perez Acosta 74-86, Ben Crenshaw 87-73, Craig Stadler 84-79, Bobby Walzel 82-81, Mike Hill 81-84, Bob Goalby 88-78, Eddie Pearce 82-DQ, Steve Melnyk WD.



Round 1

Don Bies did not miss a fairway, birdied Nos.17 and 18 with putts of less than 10 feet and shot 4-underpar 68 for a one-stroke lead over Hubert Green, who bogeyed No.18.

Bies was even par through 12 holes, with a birdie at No.4 and bogey at 12, before he birdied 13, eagled 15, bogeyed 16 and birdied the last two.

"I never played the course until Tuesday," he said. "I got here about 1 o'clock for a 1:30 starting time, so I raced out and shot a 79. I thought, 'What a monster.'

"It's one of the toughest courses we play all year. I don't think there's any doubt about that."

Gibby Gilbert (70) also gave up a share of the lead when he double-bogeyed 18 after hitting a tree with his second shot out of a bunker and three-putting.

Course designer and Memorial host Jack Nicklaus (71) was among only seven players who bettered par. He had six birdies and an eagle and was 4-under through 16 holes before finishing with a bogey and double bogey.

"What we tried to do was to build a golf course that would reward the good golf shot and penalize the bad one," he said. "Every time I hit a bad one, I got penalized. When I hit a good one, I was rewarded.

"I did not think it was going to be this difficult. I frankly didn't."

Round 2

Green shot 72 for 3-under 141 and a one-stroke lead over Roger Maltbie (71), the PGA Tour's 1975 rookie of the year.

Green, who had eight birdies in a first-round 69, holed five more but negated them with three bogeys and a double bogey in what was a rollercoaster start to his round. He bogeyed No.4, birdied 5, saved par on 6 and 7, double-bogeyed 8 and bogeyed 9 to go out in 39 but rallied with birdies at 10, 11, 15 and 17 around a bogey at 13.

The field averaged 76.523 strokes in swirling winds and on lightning-fast, U.S. Open-type greens, and the cut of 13-over 157 was the highest of the year on the Tour

"I never dreamed the guys would shoot that high," said Nicklaus (75).

Rod Funseth birdied five of his first six holes on the back nine for a 67, the lowest score of the first two rounds and four strokes better than any other in the second round. Three of his birdie putts were 5 feet or less.

Round 3

Despite bogeys on Nos.14, 15 and 16, Maltbie (70) broke par for the third straight day to finish 4-under 212 and take a two-stroke lead over Bies (71).

Maltbie averted disaster at No.18 when he took off his shoes and socks to play his second shot from the creek left of the fairway and the ball stopped 12 feet from the pin. He two-putted for par.

"That was maybe the best shot I've hit in the Tournament." he said.

Maltbie was 6 under par and looking like a runaway leader after birdies at Nos.11 and 12 before the bogeys brought him back to the field.

Round 4/Playoff

Maltbie (76) missed a 12-foot putt at No.18 to win in regulation to cap a closing round of 76, but a fortunate twist of fate gave him a second chance and he won on the fourth hole of a playoff with Hale Irwin.

Maltbie's wayward approach shot on the third playoff hole, No.17, hit a gallery-rope stake, caromed on the green and stopped 18 feet from the pin, from where he two-putted for par to prolong the playoff.

"I can't tell you how lucky I was," said Maltbie, 24, who carried the stake into his post-round interview after it had been retrieved by a course marshal. "When you think of hitting a stake maybe an inch wide from 187 yards away and having the ball bounce on the green, that is some sort of destiny."

Irwin (69) started the final round seven strokes off the lead, but after he birdied Nos.11 and 13, he led by two. But he squandered the advantage with two shots into the woods and a double bogey at 15 to fall into a tie for the lead.

Maltbie and Irwin finished 72 holes at par 288. Bies (75) missed a birdie putt on the last hole that would have put him in the playoff.

A three-hole, cumulative-score playoff (a format later outlawed by PGA Tour commissioner Deane Beman) began with Irwin and Maltbie matching birdies and pars on Nos.15 and 16. At 17, with Irwin's ball already on the green, 15 feet from a birdie, Maltbie's second shot headed left and seemingly past the green before the stake intervened.

Each parred the hole before heading to sudden death at No.18, where Irwin drove next to a tree and took three more shots to reach the green. He never finished as Maltbie closed out the win by making a 20-foot birdie putt.

"I don't lose very well," Irwin said. "I'm not bitter, but I am upset. I'll never forget that shot on 17."

"However lucky Hale said I was, I was twice that lucky," Maltbie said. "It was a long day. I didn't think I'd win, I really didn't. But a lot of things just turned out well."

Dates: May 27-30 Purse: \$200,000 Par: 36-36—72 Yardage: 7,027

Leaders

First Round – Don Bies 68; Hubert Green 69; Gibby Gilbert 70; Jack Nicklaus, Hale Irwin, Roger Maltbie, Jerry McGee 71. Second Round – Green 141; Maltbie 142; Bies, Rod Funseth 143; McGee, Ed Sneed 144.

Third Round - Maltbie 212; Bies 214; Funseth 215; McGee, Alan Tapie 216; Sneed, Jerry Pate, Gibby Gilbert 217.

Cut – 72 players from a starting field of 92 at 13-over-par 157 or better.

Pro-Am - \$7,500. Individual: Lee Trevino 70 (\$750). Team: Bob Murphy 57 (\$750).

Weather - Thursday: Clear and sunny. Friday: Cloudy and breezy. Saturday-Sunday: Mostly cloudy.

1.	Roger Maltbie	71-71-70-76-288	\$40,000.00	38.	Wally Armstrong	79-77-76-70-302	780.00
	(won playoff with birdie on				Victor Regalado	77-77-75-73-302	780.00
2.	Hale Irwin	71-74-74-69-288	22,800.00		John Schroeder	74-77-77-74-302	780.00
3.	Don Bies	68-75-71-75-289	14,200.00		Mike Hill	79-72-75-76-302	780.00
4.	Jerry Pate	74-73-70-73-290	8,800.00		Dennis Meyer	75-76-75-76-302	780.00
	Jerry McGee	71-73-72-74-290	8,800.00		Bob Shearer	76-77-72-77-302	780.00
6.	Tom Kite	74-74-70-73-291	6,880.00		Al Geiberger	75-74-76-77-302	780.00
	Lou Graham	72-74-73-72-291	6,880.00		Gay Brewer, Jr.	74-73-76-79-302	780.00
8.	Jack Nicklaus	71-75-73-73-292	5,650.00		John Schlee	73-80-72-77-302	780.00
	Rod Funseth	76-67-72-77-292	5,650.00	47.	Pat Fitzsimons	78-76-79-70-303	535.00
10.	Ed Sneed	73-71-73-76-293	4,800.00		Julius Boros	73-78-78-74-303	535.00
	Tom Weiskopf	77-74-70-72-293	4,800.00		Bob Gilder	78-74-76-75-303	535.00
12.	Bruce Lietzke	76-78-68-72-294	3,866.67		Kermit Zarley	80-77-70-76-303	535.00
	Gibby Gilbert	70-75-72-77-294	3,866.67	51.	Tom Shaw	74-74-81-75-304	490.00
	Alan Tapie	74-71-71-78-294	3,866.66	52.	Bobby Nichols	76-76-78-75-305	470.00
15.	Bill Rogers	74-76-72-73-295	3,200.00		Bruce Devlin	76-79-75-75-305	470.00
	Lee Trevino	79-74-70-72-295	3,200.00		Bob Menne	72-80-76-77-305	470.00
	Hubert Green	69-72-79-75-295	3,200.00	55.	Barry Jaeckel	76-80-75-75-306	430.00
18.	Howard Twitty	72-84-72-68-296	2,400.00		Mike Morley	76-78-76-76-306	430.00
	Johnny Miller	72-74-79-71-296	2,400.00		Mark Hayes	75-82-72-77-306	430.00
	Grier Jones	76-76-74-70-296	2,400.00		Terry Diehl	75-81-72-78-306	430.00
	Fred Marti	75-73-74-74-296	2,400.00		Allen Miller	73-76-78-79-306	430.00
	Charles Coody	73-77-72-74-296	2,400.00	60.	Tom Jenkins	79-74-78-76-307	395.00
23.	Larry Nelson	73-75-77-72-297	1,880.00		Lyn Lott	74-76-79-78-307	395.00
24.	Andy North	77-77-75-69-298	1,710.00	62.	Forrest Fezler	79-77-77-75-308	370.00
	Ron Cerrudo	76-74-73-75-298	1,710.00		Lanny Wadkins	77-79-74-78-308	370.00
26.	Joe Inman	73-73-81-72-299	1,450.00		Bobby Cole	80-70-78-80-308	370.00
	Takashi Murakami	76-75-76-72-299	1,450.00	65.	Bobby Walzel	78-79-78-74-309	345.00
	Homero Blancas	77-73-76-73-299	1,450.00		Miller Barber	75-77-75-82-309	345.00
	Dave Stockton	77-77-72-73-299	1,450.00	67.	Jim Simons	78-79-77-78-312	330.00
	Bob Murphy	76-76-70-77-299	1,450.00	68.	Ed Dougherty	80-76-79-78-313	320.00
	Bob Wynn	73-72-75-79-299	1,450.00	69.	Bobby Mitchell	77-79-79-80-315	310.00
32.	David Graham	78-72-79-71-300	1,183.34	70.	Gary Koch	79-75-85-77-316	300.00
	Ben Crenshaw	74-74-73-79-300	1,183.33	71.	Leonard Thompson	77-77-83-83-320	-
	Gil Morgan	76-71-74-79-300	1,183.33				
35.	Gary Groh	78-74-76-73-301	1,030.00				
	Bob E. Smith	75-75-76-75-301	1,030.00				
	Bruce Crampton	77-72-75-77-301	1,030.00				

Did Not Qualify

Mike McCullough 78-80, Eddie Pearce 75-83, Larry Hinson 81-78, Jim Masserio 81-78, Mac McLendon 80-79, Dave Newquist 82-77, Dean Refram 81-78, Sam Snead 76-83, Gary McCord 78-82, George Cadle 78-83, Bob Dickson 80-81, Marty Fleckman 80-81, Steve Melnyk 78-85, A-Fred Ridley 79-84, Butch Baird 80-84, Dale Douglass 82-86, Don Iverson 74-79-80-DQ, Art Wall 80-WD, Tommy Aaron 81-WD, George Burns 81-WD, Buddy Allin 83-WD.

AAROI	N, TO	MMY						
Year 1976 1977 1978 1979 1980 1981 1982 Totals	1st 81 75 71 84 83 75 77	2nd 80 73 82 76 76 74		4th 81 76	Total 81 155 299 166 159	Rounds Played 1 2 4 2 2 2 4 2 7	81.00 77.50	WD 0.00 CUT 0.00
ACOST	ГА, Е	. PER	EZ			D		
Year 1977 Totals	1st 74	2nd 86	3rd	4th	Total 160 160	Rounds Played 2 2	80.00	Finish Money CUT 0.00 \$0.00
ADAM	S, BL	AKE						
Year 2010 2011 2012 Totals	1st 72 71 69		3rd 72 71	70	Total 151 286	4 4	75.50 71.50 72.50	T19 72,540.00
ADAM	s, Jo	HN						
Year 1984 1995 Totals	1st 77 73	2nd 81 74	3rd	4th	Total	Rounds Played 2 2 4	Avg Score 79.00 73.50 76.25	Finish Money CUT 0.00 CUT 0.00 \$0.00
AIKEN	, THC	MAS	;			Doundo	Ava	
Year 2009 2011 2014 2015 2016 Totals	1st 67 75 70 69	83		4th 76	Total 150 146 145	2 2 4 2	Avg Score 75.00 73.00 72.50 70.75 71.50 72.25	CUT 0.00 T26 45.880.00
ALLAN	I, STI	EVE						
Year 2003 Totals	1st 77	2nd 77	3rd	4th		Rounds Played 2 2	Score	Finish Money CUT 0.00 \$0.00
ALLEN	1, FU	LTON				Danada	A	
Year 1986 1987 1988 1989 1990 1991 1992 1993 1994 1997 Totals	1st 74 75 71 75 76 75 68 72 74 79	2nd 73 72 70 73 74 67 74 76 70 71	73 78	83 71 75 71		Rounds Played 2 2 4 4 4 3 4 4 2 4 2 31	Avg Score 73.50 73.50 74.25 76.33 72.25 71.75 74.00 72.25 75.00 73.55	Finish CUT 0.00 0.00 0.00 0.00 0.00 0.00 0.00 0.
ALLEN	I, MIC	HAE	L			Dound-	Ave	
Year 1993 1994 Totals	1st 70 76	2nd 72 80	3rd 70	4th 68	Total	Played 4 2		Finish Money T12 28,350.00

ALLENBY, ROBERT Rounds Avg													
Year 1993 1995 1999 2000 2001 2002 2003 2004 2005 2006 2007 2008 2009 2010 2011 2011 2012 2013 2014 Totals	73 71 71 78 69 70 76 74 71 71 71 71 72 72 74 71 73 74 73	2nd 75 71 70 73 69 73 74 74 76 76 76 77 73 73 73 73	3rd 69 74 70 72 74 70 72 68 77 72	4th 69 75 73 68 66 74 71 75	Total 148 280 290 151 281 283 76 288 289 145 147 288 291 147 146 296 293 146 3985	Rounds Played 2 4 4 4 2 2 4 4 4 4 4 4 2 2 2 2 5 5 5 5	Avg Score 74.00 70.00 72.50 75.50 70.75 76.00 72.00 72.25 72.50 73.50 72.00 72.75 73.50 73.00 74.00 74.00 74.00 74.00 75.75 73.50 73.00 74.00 73.25 73.00 74.00	Finish (0.00 pt) (0.0					
ALLIN,	BUD	DY				Rounds	Avg						
Year 1976 1980 1981 Totals	1st 83 72 73	2nd 75 81	3rd 77	4th 76		Played 1 4 2 7	Score 83.00 75.00 77.00 76.71	Finish Money WD 0.00 69 1,520.00 CUT 0.00 \$1,520.00					
ALLRE	D, JA	ASON	l			D							
Year 2014 Totals	1st 74	2nd 68	3rd 74	4th 66		Rounds Played 4 4	Avg Score 70.50 70.50	Finish Money T15 102,300.00 \$102,300.00					
AMES,	STE	PHEN	ı			Rounds	A						
Year 2001 2003 2004 2005 2006 Totals	75 69 70 73	73 68 73 79	3rd 70 68	4th 72 74		Played 2 4 4 2 12	Avg Score 74.00 69.75 71.25 76.00 72.00	Finish Money WD 0.00 CUT 0.00 T6 182,437.50 T30 34,925.00 CUT 0.00 \$217,362.50					
AN, BY	EON	G HU	IN			Rounds	Avg						
Year 2010 2016 2017 2018 2019 2020 2021 2023 Totals	1st 77 71 68 68 72 71 79 72	2nd 71 70 72 67 72 82 75 71	3rd 69 71 69 70	4th 67 75 69 68 72		Played 2 4 4 4 4 2 2 2 4 26	Score 74.00 69.25 71.50 68.25 70.50 76.50 77.00 72.25 71.62	Finish Money CUT 11 158,666.67 T25 66,410.00 P2 783,200.00 T17 127,400.00 CUT 0.00 CUT 0.00 CUT 124 163,000.00 \$1,298,676.67					
ANCER	R, AB	RAH	ΑM			Rounds	٨٧٠						
Year 2018 2019 2020 2022 Totals	1st 65 72 72 69	2nd 75 71 75 72	3rd 73 75 72 71	4th 73 74 79 77		Played 4 4 4 4 16	Avg Score 71.50 73.00 74.50 72.25 73.00	Finish Money T57 19,758.00 T65 18,928.00 T58 21,111.00 T32 68,520.00 \$128,317.00					

ANDRA	ADE,	BILL	Y			D	4			ARMO	JR III	, TOI	ИMY			D d.			
Year 1990 1991 1992 1993 1994 1995 1996 1997 1998	1st 79 69 72 71 74 75 74 66 77	2nd 73 71 72 72 71 77 77 77 72 71	3rd 74 71 69 72 73	4th 72 65 72 68		Rounds Played 3 4 4 4 4 2 2 2 3 2	Avg Score 75.33 70.75 69.50 71.75 71.50 76.00 75.50 69.67 74.00	Finish T32 T18 T14 T40 T26 CUT CUT T10 CUT	Money 5,533.34 16,800.00 22,100.00 5,040.00 11,325.00 0.00 0.00 45,600.00 0.00	Year 1989 1990 1991 1998 1999 2004 2007 Totals	1st 74 76 74 73 72 72 71	2nd 75 78 77 77 78 72 77	3rd 74 70 72	4th 73	Total 296 224 151 150 150 292 148 1411	Rounds Played 4 3 2 2 2 2 4 2 19	Avg Score 74.00 74.67 75.50 75.00 75.00 73.00 74.00 74.26	Finish T55 T26 CUT CUT CUT T55 CUT	Money 3,740.00 7,550.00 0.00 0.00 0.00 11,812.50 0.00 \$23,102.50
1999 2000	69 76	72 74	72	75	288 150	4	72.00 75.00	T43 CUT	8,415.00 0.00	ARMS	RON	IG, W	ALL	Y		Rounds	Avg		
2001 2002 2003 2004 2005 2006 2007 2008	72 72 69 71 69 72 74 72	71 72 75 73 71 80 69 85	74 67 79 75 71 78	79 67 74 76 73	296 278 297 295 284 152 296 157	4 4 4 4 4 2 4 2	74.00 69.50 74.25 73.75 71.00 76.00 74.00 78.50	T52 T63 T24 CUT 70 CUT	8,692.00 117,000.00 11,725.00 11,130.00 44,550.00 0.00 12,000.00 0.00	Year 1976 1977 1978 1979 1980 Totals	1st 79 77 75 76 82	2nd 77 76 72 75 75	3rd 76 72 72 71	4th 70 73 79 77	Total 302 298 298 299 157 1354	Played 4 4 4 2 18	75.50 74.50 74.50 74.75 78.50 75.22	Finish T38 T45 T40 T27 CUT	780.00 940.00 993.33 2,220.00 0.00 \$4,933.33
2009 Totals	76				76 4589	63	76.00 72.84	WD \$:	0.00 319,910.34	ATWAL						Rounds	Avg	-	
Year 1981 1989	1st 75 76	2nd 72 75	3rd 75	4th 70	Total 292 151	Rounds Played 4	Avg Score 73.00 75.50	Finish T18 CUT	Money 4,410.00 0.00	Year 2004 2005 2011 Totals	1st 77 71 73	2nd 76 72 71	71 74	74 71	153 288 289 730	Played 2 4 4 10	76.50 72.00 72.25 73.00	Finish CUT T45 T51	Money 0.00 15,415.71 14,284.80 \$29,700.51
Totals	A DAU	. A.T. I	ZID A	DEC	443	6	73.83		\$4,410.00	AUBRE	EY, EI	MLYN	l			Rounds	Avg		
APHIB. Year	AKNI 1st	CAI , I 2nd	KIKA 3rd	4th		Rounds Played	Avg Score	Finish	Money	Year 1996	1st 71	2nd 75	3rd 72	4th 70	Total 288	Played 4	Score 72.00	Finish T39	Money 7,560.00
2014 2018	73 71	71 68	70 69	76 70	290 278	4	72.50 69.50	T62 T13	13,268.00 139,018.00	Totals AUSTII	u wa	יחטר	,		288	4	72.00		\$7,560.00
2019 Totals	70	71	71	70	282 850	4 12	70.50 70.83		127,400.00 279,686.00	Year	1, 110 1st	2nd	3rd	4th		Rounds Played	Avg Score	Finish	Money
APPLE	BY, S	STUA	RT			Rounds	Avg			1995 1996	67 69	76 69	68 73	72 73	283 284	4	70.75 71.00	T38 T18	6,630.00 25,200.00
Year 1997 1998 1999 2000 2001 2002 2003 2004 2005 2006	1st 74 75 69 76 67 67 71 73 76	2nd 76 76 72 69 71 73 71 74 70 71	72 69 69 71 76 70 74 74	73 69 74 73 69 78 72 73		Played 2 2 4 4 4 4 4 4 4 4 4 4 4 4 4 4 4 4 4	75.00 75.50 71.50 70.75 70.25 71.00 71.75 73.75 73.00 71.75	Finish CUT CUT T31 T17 T7 T32 T18 T63 T67 28	Money 0.00 0.00 15,459.25 46,500.00 127,783.33 22,860.00 11,130.00 11,055.00 42,550.00	1997 2003 2004 2005 2006 2007 2008 2009 2010 2014 Totals	75 68 73 67 71 71 75 71 75	75 74 74 73 69 72 76 70 73 71	76 78 65 67 70 76 73 72	82 72 74 73 73 84 70 72	150 300 297 279 280 286 307 288 288 146 3188	2 4 4 4 4 4 4 2 4	75.00 75.00 74.25 69.75 70.00 71.50 76.75 72.00 73.00 72.45	CUT T62 T66 T13 T7 T45 T73 T27 T47 CUT	0.00 10,750.00 10,815.00 110,000.00 179,208.33 17,160.00 40,800.00 15,864.00 0.00 \$428,007.33
2007 2008 2009	70 72 72	74 76 74	71 68 76	72 74 78	287 290 300	4 4 4	71.75 72.50	T51 T20	14,310.00 65,000.00 11,820.00	AXLEY	, ERI	С				Rounds	Avg		
2010 2011 2012	73 75 77	74 75 73	70	70	147 150 150	2 2 2	75.00 73.50 75.00 75.00	CUT CUT CUT	0.00 0.00 0.00	Year 2007 Totals	1st 75	2nd 74	3rd	4th	Total 149 149	Played 2 2	74.50 74.50	Finish CUT	0.00 \$0.00
2014 2016 Totals	77 70	77			77 147 4144	1 2 57	77.00 73.50 72.70	WD CUT	0.00 0.00 438,467.58	AZING	ER, P	AUL				Rounds	Avg		
ARCHE	ER, G	EOR	GE						,	Year 1985	1st 74	2nd 74	3rd 74	4th 67	Total 289	Played 4	Score 72.25	Finish T10	Money 12,856.00
Year 1977 1980 1981 1982 1983 1984 1985 Totals	1st 76 73 74 78 71 74 74	2nd 75 70 69 68 76 72 79	3rd 74 72 69 71 74 73	4th 72 75 75 73 77 69		Rounds Played 4 4 4 4 4 4 2 26	Avg Score 74.25 72.50 71.75 72.50 74.50 72.00 76.50 73.19	Finish T40 T29 T3 T34 T62 T13 CUT	Money 980.00 1,964.17 16,800.00 2,275.00 1,675.00 10,000.00 0.00 \$33,694.17	1986 1988 1989 1990 1991 1992 1993 1995 1996 1997 1999	72 73 74 72 68 68 76 72 73	69 73 73 71 67 69 74 71 72 69	73 71 73 73 67 71 68 72 71 66	75 72 73 75 72 69 75	289 284 292 220 285 278 274 150 290 216 284	4	72.25 71.00 73.00 73.33 71.25 69.50 68.50 75.00 72.50 72.00 71.00	T52 T12 T34 T9 T23 T14 1 CUT T49 T46 T19	1,686.00 18,970.00 6,115.71 26,000.00 11,040.00 22,100.00 0.00 4,361.14 5,006.50 30,906.00
ARMO	UR, R	YAN			R	Rounds	Avg			2000 2001 2002	72 68 73	71 67 68	69 69 69	66 74 74	278 278 284	4 4 4	69.50 69.50 71.00	T5 T2 T32	113,150.00 360,800.00 22,860.00
Year 2017 2018 2019 Totals	1st 76 68 71	2nd 76 70 71	72 71	4th 69 70		Played 2 4 4	76.00	CUT T23 T22	Money 0.00 76,985.00 87,360.00 164,345.00	2002 2003 2004 2005 2006 2007 2008 Totals	73 69 69 72 73 74 80	79 74 72 71 71 78	78 71 70 76	76 80 67 77	284 148 297 295 281 298 158 5468	2 4 4 4 4 2	71.00 74.00 74.25 73.75 70.25 74.50 79.00 71.95	CUT T66 77 10 71 CUT	22,860.00 0.00 10,815.00 10,230.00 155,250.00 11,880.00 0.00 1,076,026.35

BADDE	LEY	, AAR	ON			D d .				BARNI	ES, R	ICKY				D d.	•		
Year 2000 2001 2004 2005 2006 2007 2008 2009	1st 82 71 74 76 73 66 74 79	2nd 75 73 74 74 73 68 76 74	3rd 73 78 72 71 75	4th 74 72 79 71 72	Total 157 291 298 150 297 276 297 153	Rounds Played 2 4 4 2 4 4 4 4 4 2	Avg Score 78.50 72.75 74.50 75.00 74.25 69.00 74.25 76.50	Finish CUT T46 T69 CUT T66 T9 T58 CUT	Money 0.00 11,944.67 10,552.50 0.00 11,902.50 168,000.00 13,380.00 0.00	Year 2010 2011 2012 2013 2016 2017 Totals	1st 70 68 72 74 71 70	2nd 71 70 72 75 73 77	3rd 62 74 76	4th 73 70 71	Total 276 282 291 149 144 285 1427	Rounds Played 4 4 2 2 2 4 20	Avg Score 69.00 70.50 72.75 74.50 72.00 71.25 71.35	Finish T3 T18 T25 CUT CUT T22	Money 348,000.00 89,900.00 40,776.93 0.00 0.00 90,480.00 \$569,156.93
2010 2011 2012 2013 2014 2016 2017 2019 Totals	71 71 69 74 69 71 76 72	71 68 72 79 74 73 75 70	71 75 73 70 68	75 74 72 72 73	288 286 153 285 144 151 283 3797	4 4 2 4 2 2 4 52	72.00 72.00 71.50 76.50 71.25 72.00 75.50 70.75 73.02	T47 T45 T9 CUT T37 CUT CUT CUT T22	15,864.00 17,732.00 167,400.00 0.00 25,420.00 0.00 0.00 87,360.00 \$529,555.67	Year 1982 1984 1985 1986 1987 1988	1st 81 74 68 70 70	2nd 79 76 72 73 70 75	3rd 70 74 77 69	4th 74 80 69 71	Total 160 294 294 289 280 152	Rounds Played 2 4 4 4 4 4 2	Avg Score 80.00 73.50 73.50 72.25 70.00 76.00	Finish CUT T36 T34 T52 T17 CUT	Money 0.00 2,753.43 3,320.00 1,686.00 12,222.50 0.00
BAE, S	ANG	-MOC	ON			D				1989 1990	74 78	72 76	72 74	70	288 228	4	72.00 76.00	T16 T43	15,056.00 2,922.00
Year 2012 2013 2015	1st 79 77 74	2nd 78 66	3rd 78	4th 69		Rounds Played 1 2 4	Avg Score 79.00 77.50 71.75	Finish WD CUT T49	Money 0.00 0.00 15,665.34	1993 1994 1995 Totals	68 74 77	73 77 71	73	79	293 151 148 2577	4 2 2 35	73.25 75.50 74.00 73.63	T63 CUT CUT	2,982.00 0.00 0.00 \$40,941.93
2018 Totals	79	77			156 677	2 9	78.00 75.22	CUT	0.00 \$15,665.34	BATEN	ΙΑN,	BRIA	N			Rounds	Avg		
BAIRD			21	441-	Tatal	Rounds	Avg	Finial	Money	Year 2008 Totals	1st 78	2nd	3rd	4th	Total 78 78	Played 1	78.00 78.00	Finish WD	0.00 \$0.00
Year 2002 2003	1st 75 77	2nd 70 70	3rd 67	4th 75	Total 287 147	Played 4 2	71.75 73.50	Finish T49 CUT	10,902.85 0.00	BEAN,	AND	Υ							
2004 2005 2008 Totals	76 71 77	69 73	71 73	75 70	291 287 77 1089	4 4 1 15	72.75 71.75 77.00 72.60	T51 T39 WD	12,521.25 22,000.00 0.00 \$45,424.10	Year 1977 1978 1979 1982	1st 74 71 76 75	2nd 72 68 82 68	3rd 72 81 73	4th 74 75 73	Total 292 295 158 289	Rounds Played 4 4 2 4	Avg Score 73.00 73.75 79.00 72.25	Finish T13 T24 CUT T27	Money 3,936.50 1,969.83 0.00 2,641.86
BAIRD	, BU1	СН				Rounds	Avg			1983 1984	69 71	67 75	74 67	74 67	284 280	4 4	71.00 70.00	T5 P2	15,200.00 54,000.00
Year 1976 1977 Totals	1st 80 74	2nd 81 79	3rd 73	4th 75		Played 2 4 6	Score 80.50 75.25 77.00	Finish CUT T58	Money 0.00 806.00 \$806.00	1985 1986 1989 1990 1991	74 72 77 77 77 69	74 66 80 75 69	74 71 77 77 72	73 73 71	295 282 157 229 281	4 4 2 3 4	73.75 70.50 78.50 76.33 70.25	T38 T17 CUT T53 T8	2,890.00 7,908.33 0.00 2,293.33 30,000.00
BAKER	R-FIN	CH, I	AN			Rounds	Avg			1992 1993	73 76	74 71			147 147	2 2	73.50 73.50	CUT	0.00 0.00
Year 1985 1989 1990	1st 76 74 74	2nd 74 74 74	3rd 79 74 76	4th 75 72	Total 304 294 224		Score 76.00 73.50 74.67	Finish 70 T45 T26	Money 1,500.00 4,265.00	1994 1996 Totals	76 77	71 71	70	83	300 148 3584	4 2 49	75.00 74.00 73.14	T72 CUT	2,955.00 0.00 \$123,794.85
1991 1992	69 72	73 74	69	69	280 146	4 2	70.00 73.00	T6 CUT	7,550.00 41,700.00 0.00	BEARI), FR	ANK				Rounds	Avg		
1993 1994 1995 1996 Totals	75 79 84 78	69 76 79	72	71	287 155 84 157 1931	4 2 1 2 26	71.75 77.50 84.00 78.50 74.27	T40 CUT WD CUT	5,040.00 0.00 0.00 0.00 \$60,055.00	Year 1977 1978 Totals	1st 79 75	2nd 73 71	3rd 76 81	4th 74 78	Total 302 305 607	Played 4 4 8	Score 75.50 76.25 75.88	Finish T62 T68	Money 781.50 755.00 \$1,536.50
BALLE	STFI	209	SEV	F					400,000.00	BECK,	CHIE	•				Rounds	Avg		
Year 1982 1984 Totals	1st 72 72	2nd 73 71	3rd 73 81	4th 75 70	Total 293 294 587	Rounds Played 4 4 8	Avg Score 73.25 73.50 73.38	Finish T50 T36	Money 1,760.00 2,753.43 \$4,513.43	Year 1982 1983 1984 1985	1st 77 71 69 80	2nd 72 76 72 76	3rd 75 73 68	4th 77 80 74	301 300 283 156	Played 4 4 4 2	75.25 75.00 70.75 78.00	Finish T72 T65 T3 CUT	1,500.00 1,640.00 26,000.00 0.00
BARBE	ER, M	IILLE	R							1986 1987 1988	71 70 72	66 69 76	70 69 69	71 68 67	278 276	4 4 4	69.50 69.00	T7 T3 T12	17,313.33 40,443.33 18,970.00
Year 1976 1977 1978 1979 1980 1981 Totals	1st 75 75 73 74 72 78	2nd 77 80 73 73 66 81	3rd 75 75 71 72	4th 82 75 70 73		Rounds Played 4 2 4 4 4 2 2 20	77.25 77.50 74.00 72.00 70.75 79.50	Finish T65 CUT T30 2 T4 CUT	Money 345.00 0.00 1,517.83 32,400.00 13,200.00 0.00 \$47,462.83	1988 1989 1990 1991 1992 1993 1994 1995 Totals	72 80 78 70 68 71 72 69	76 72 75 66 72 73 70 70	79 74 70 74 70 74	70 72 68 71 69	284 152 232 280 282 286 283 282 3675	2 3 4 4 4 4 4	71.00 76.00 77.33 70.00 70.50 71.50 70.75 70.50 72.06	T12 CUT T68 T6 T35 T34 T14 T34	18,970.00 0.00 2,010.00 41,700.00 6,137.86 7,070.00 25,500.00 8,967.50 \$197,252.02
BARLO	OW, C	RAIG	3							BECKI	MAN,	CAM	ERO	N		Dounds	A		
Year 2001 Totals	1st 76	2nd 74	3rd	4th	Total 150 150	Rounds Played 2 2	Avg Score 75.00 75.00	Finish CUT	Money 0.00 \$0.00	Year 2002 2008 Totals	1st 72 76	2nd 70 76	3rd 69	4th 73		2	Avg Score 71.00 76.00 72.67	Finish T32 CUT	Money 22,860.00 0.00 \$22,860.00

BEEM, RICH	Darrada	A		BLACK, RONNIE
Year 1st 2nd 3rd 2000 71 69 75 2001 71 70 76 2004 71 71 71 72 2005 72 78 78 2006 83 78 Totals	Rounds 4th Total Played 75 290 4 75 289 4 75 289 4 150 2 161 2 1181 16	72.50 T51 72.75 T46 72.25 T40 75.00 CUT 80.50 CUT	Money 7,295.00 11,944.67 19,950.00 0.00 0.00 \$39,189.67	Year 1st 2nd 3rd 4th Total Played Score Finish Money 1984 74 77 72 75 298 4 74.50 156 1,625.00 1985 74 70 74 81 299 4 74.75 754 1,637.75 1986 77 71 148 2 74.00 CUT 0.00 1997 70 76 70 73 289 4 72.25 754 2,710.00 1992 69 71 67 75 282 4 70.50 735 6,137.85 1997 73 72 71 216 3 72.00 746 5,006.50 Totals 1532 221 72.95 \$17,117.10
BEGAY III, NOTAH	Rounds	Avg		BLACKBURN, WOODY
Year 1st 2nd 3rd 2000 72 74 68 2003 71 82 Totals	4th Total Played	Score Finish 72.25 T45 76.50 CUT	Money 8,866.00 0.00 \$8,866.00	No. No.
BELJAN, CHARLIE	Rounds	Avg		1986 76 76 152 2 76.00 CUT 0.00 Totals 614 8 76.75 \$0.00
Year 1st 2nd 3rd 2013 72 80 Totals	4th Total Played 152 2 152 2	Score Finish 76.00 CUT	0.00 \$0.00	BLACKMAR, PHIL Rounds Avg Year 1st 2nd 3rd 4th Total Played Score Finish Money
BENEPE, JIM	Davinda	A		Year 1st 2nd 3rd 4th Total Played Score Finish Money 1985 72 76 75 77 300 4 75.00 62 1,590.00 1986 69 74 68 71 282 4 70.50 T17 7,908.34
Year 1st 2nd 3rd 1989 85 80 Totals	Rounds 4th Total Played 165 2 165 2	82.50 CUT	Money 0.00 \$0.00	1987 82 77 159 2 79.50 CUT 0.00 1989 74 78 152 2 76.00 CUT 0.00 1991 77 71 75 73 296 4 74.00 T66 2,496.00 1992 74 76 150 2 75.00 CUT 0.00
BENNETT, SAM	Rounds	Avg		1993 69 74 72 70 285 4 71.25 T30 8,890.00 1997 68 74 70 212 3 70.67 T21 19,760.00 1998 73 69 71 75 288 4 72.00 T51 5,148.00
Year 1st 2nd 3rd 2023 71 73 72 Totals	4th Total Played	Score Finish 75.00 63	Money 43,800.00 \$43,800.00	1998 73 69 71 75 288 4 72.00 T51 5.148.00 Totals 2124 29 73.24 \$45,792.34 BLADON, WARREN
BERGANIO JR, DAV		A		Rounds Avg Year 1st 2nd 3rd 4th Total Played Score Finish Money
Year 1st 2nd 3rd 2001 74 74 2002 74 73 Totals	Rounds 4th Total Played 148 2 147 2 295 4	74.00 CUT 73.50 CUT	Money 0.00 0.00 \$0.00	1997 81 76 157 2 78.50 CUT 0.00 Totals 157 2 78.50 S0.00 BLAIR, ZAC
BERGER, DANIEL	293 4	13.13	\$0.00	Rounds Avg Year 1st 2nd 3rd 4th Total Played Score Finish Money
Year 1st 2nd 3rd 2015 71 76 2016 69 73 76 2020 73 75	147 2 71 289 4 148 2	73.50 CUT 72.25 67 74.00 CUT	0.00 17,510.00 0.00	2015 75 68 70 77 290 4 72.50 761 13,454.00 2016 69 67 68 75 279 4 69.75 727 59.075.00 2017 75 72 71 76 294 4 73.50 763 18,531.00 2020 76 78 154 2 77.00 CUT 0.00 Totals 1017 14 72.64 \$91,060.00
2022 70 72 67 Totals	73 282 4 866 12		411,600.00 \$429,110.00	BLAKE, JAY DON Rounds Avg
BETTENCOURT, MA	TT Rounds	Avg		Year 1st 2nd 3rd 4th Total Played Score Finish Money 1988 73 76 71 71 291 4 72.75 T35 5,011.00
Year 1st 2nd 3rd 2009 71 68 68 2011 68 72 75 Totals 75 75 75	4th Total Played 75 282 4 74 289 4	Score Finish 70.50 T5	Money 219,000.00 14,284.80 \$233,284.80	1991 69 71 72 69 281 4 70.25 T8 30,000.00 1992 74 68 73 70 285 4 71.25 T54 2,951.00 1993 71 74 76 72 293 4 73.25 T63 2,982.00 1994 74 75 149 2 74.50 CUT 0.00 1995 68 71 69 73 281 4 70.25 T29 11,050.00 1996 72 73 73 75 293 4 73.25 T67 3,690.00
BEZUIDENHOUT, CH	RISTIAAN Rounds	Avg		1996 72 73 73 75 293 4 73.25 T67 3,690.00 1997 72 71 71 214 3 71.33 T32 10,513.00 2000 76 72 76 73 297 4 74.25 79 5,704.00
Year 1st 2nd 3rd 2020 72 69 78 2021 69 77 72	4th Total Played 72 291 4	Score Finish 72.75 T22	Money 78,120.00 42,315.00	2002 76 69 75 70 290 4 72.50 T65 9,315.00 Totals 2674 37 72.27 \$81,216.00
2023 73 70 71 Totals	77 291 4 872 12	72.75 T38	91,000.00 \$211,435.00	BLANCAS, HOMERO Rounds Ava
BHATIA, AKSHAY				Year 1st 2nd 3rd 4th Total Played Score Finish Money 1976 77 73 76 73 299 4 74.75 T26 1,450.00
Year 1st 2nd 3rd 2023 73 78 Totals	Rounds 4th Total Played 151 2 151 2		Money 0.00 \$0.00	1977 73 74 76 76 299 4 74.75 T48 890.00 1978 79 81 160 2 80.00 CUT 0.00 Totals 758 10 75.80 \$2,340.00
BIES, DON				BLANKS, KRIS Rounds Avg
Year 1st 2nd 3rd 1976 68 75 71 1977 71 79 74 1978 74 71 80 1979 72 76 76 76 76 76 76	75 289 4 73 297 4 77 302 4 77 301 4	Score Finish 72.25 3 74.25 T40 75.50 T63 75.25 T36	Money 14,200.00 980.00 780.00 1,490.67	Year 1st 2nd 3rd 4th Total Played Score Finish Money 2010 71 78 149 2 74.50 CUT 0.00 2011 74 80 154 2 77.00 CUT 0.00 2012 76 76 152 2 75.00 CUT 0.00 Totals 455 6 75.83 \$0.00
Totals BJORN, THOMAS	1109 16	74.31	\$17,450.67	BLIXT, JONAS Rounds Avg
Year 1st 2nd 3rd 2004 71 76 78 Totals		Score Finish 75.00 T73	Money 10,132.50 \$10,132.50	Year 1st 2nd 3rd 4th Total Played Score Finish Money 2012 74 77 151 2 75.50 CUT 0.00 2016 71 69 69 73 282 4 70.50 146 25,000.00 2017 75 69 70 73 287 4 71.75 131 52,743.75 2018 71 77 148 2 74.00 CUT 0.00 Totals 868 12 72.33 \$78,243.75

BOHN, JA	SON								BRAN	D, GC	RDO	N						
2006 7 2007 7	st 2nd 3 72 2 71 2 71	3rd 74 74	4th 72 73		Rounds Played 4 2 4	Avg Score 72.75 71.50 72.50	Finish T38 WD T20	Money 25,300.00 0.00 65,000.00	Year 1987 Totals	1st 74	2nd 76	3rd	4th	Total 150 150	Rounds Played 2 2	75.00	Finish CUT	Money 0.00 \$0.00
2010 7	4 78 0 71	76	72	152 289	2	76.00 72.25	CUT T51	0.00 14,284.80	BRAN	NAN,	MICH	IAEL			Rounds	Avg		
2014 7	3 76 5 67	74 71	72 77	149 288 286 1888	2 4 4 26	74.50 72.00 71.50 72.62	CUT T52 T61	0.00 14,458.40 18,360.00 \$137,403.20	Year 1979 1980 Totals	1st 77 79	2nd 83 77	3rd	4th	Total 160 156 316	Played 2 2	Score 80.00 78.00 79.00	Finish CUT CUT	0.00 0.00 0.00 \$0.00
BOLLI, JU	JSTIN				Rounds	Avg			BREH	AUT,	JEFF							
2008 7	st 2nd 9 85 5 79	3rd	4th	Total 164 154 318	Played 2 2 4	Score 82.00 77.00	Finish CUT CUT	Money 0.00 0.00 \$0.00	Year 2006 Totals	1st 71	2nd 75	3rd 75	4th 74	Total 295 295	Rounds Played 4 4	Avg Score 73.75 73.75	Finish T57	Money 12,765.00 \$12,765.00
BOOKER	ERIC								BREH	M, RY	ΆN				Rounds	Avg		
	st 2nd 5 73	3rd 72	4th 74		Rounds Played 4 4	Avg Score 73.50 73.50	Finish T65	Money 5,329.50 \$5,329.50	Year 2022 Totals	1st 79	2nd 77	3rd	4th	Total 156 156	Played 2 2	Score 78.00	Finish CUT	0.00 \$0.00
BOOROS	, JIM								BREV	/ER J	R., G/	ΑY			Rounds	Avg		
1982 8	st 2nd 2 78 2 79	3rd	4th		Rounds Played 2 2 4	Avg Score 80.00 80.50 80.25	Finish CUT CUT	Money 0.00 0.00 \$0.00	Year 1976 1977 Totals	1 st 74 76	2nd 73 76	3rd 76 78	4th 79 73	Total 302 303 605	Played 4 4	Score 75.50 75.75 75.63	Finish T38 T66	Money 780.00 766.50 \$1,546.50
BOROS, O	GUY								BRIGI	⊣T, MI	KE				Rounds	Avg		
Year 1s 1995 7 1996 7	st 2nd 1 80 9 74		4th		Rounds Played 2 2	Avg Score 75.50 76.50	Finish CUT CUT	Money 0.00 0.00 34,200.00	Year 1985 Totals	1st 77	2nd 73	3rd 74	4th 78	Total 302 302	Played 4 4		Finish T64	Money 1,550.00 \$1,550.00
Totals	8 68	74		514	3 7	70.00 73.43	T14	\$34,200.00 \$34,200.00	BRISH	(Y, MI	KE				Rounds	Avg		
	JULIUS st 2nd 3 78	3rd 78	4th 74		Rounds Played	Avg Score 75.75	Finish T47	Money 535.00	Year 1997 1998 Totals	1st 71 72	2nd 70 77	3rd 73	4th	Total 214 149 363	Played 3 2	71.33 74.50 72.60	Finish T32 CUT	Money 10,513.33 0.00 \$10,513.33
Totals	3 10	70	14	303	4	75.75	147	\$535.00	BRITT	ON, E	BILL							
BOWDITO	H, STE	VEN			Doundo	Ava			Year	1st	2nd	3rd	4th		Rounds Played	Avg Score	Finish	Money
2014 7 2015 6 2016 7	st 2nd 5 70 9 71 7 78 2 78	3rd 68	4th 80		Rounds Played 2 4 2 2 2 10	72.50 72.00 77.50 75.00	Finish CUT T52 CUT CUT	Money 0.00 14,458.40 0.00 0.00 \$14,458.40	1983 1990 1991 1992 1993 Totals	77 81 78 68 72	84 74 75 74 74	72 68	75	161 227 153 285 146 972	4 2	80.50 75.67 76.50 71.25 73.00 74.77	CUT T38 CUT T54 CUT	0.00 4,300.00 0.00 2,951.00 0.00 \$7,251.00
BRADLEY	, KEEG	AN							BROO	KS, N	IARK				Pounds	Δνα		
Year 1s 2011 7 2012 7 2013 7 2014 6 2015 6 2017 7 2018 6 2019 7 2020 7 2021 7 2022 2023 7 Totals	st 2nd 72 66 74 74 77 75 88 74 88 69 0 81 88 70 44 74 74 73 73 88 72 9 75 74 73	75 70 65 70 70 77 69 65	72 73 70 69 71 78 77			Avg Score 74.00 75.00 73.00 71.25 69.25 69.00 75.50 69.75 74.00 75.25 75.00 72.50 72.50 72.31	Finish CUT T50 T37 T8 T8 CUT T23 CUT T68 CUT T737 T68 T737 T730	Money 0.00 0.00 15,252.00 25,420.00 179,800.00 246,500.00 0.00 76,985.00 0.00 19,158.00 0.00 51,000.00 117,250.00 \$731,365.00	Year 1989 1990 1992 1994 1995 1996 1998 2000 2001 2003 2006 2008 2009 Totals	1st 74 76 67 64 69 74 68 72 72 72 76 70 80 75	2nd 78 70 68 75 75 69 75 71 69 72 80 71 74 73	72 69 70 69 69 72 75 72 72 79	71 71 70 74 72 75 73 70 66	Total 152 218 275 280 283 286 287 293 286 286 156 286 154 299 3541	Rounds Played 2 2 3 4 4 4 4 4 4 4 4 4 4 4 4 4 4 4 4 4	Avg Score 76.00 72.67 68.75 70.00 70.75 71.50 71.50 71.50 71.50 71.50 74.75 72.27	Finish CUT T3 T5 T7 T38 T26 T48 T59 T33 T24 CUT T18 CUT T69	Money 0.00 48,000.00 49,400.00 48,375.00 6,630.00 13,590.00 5,764.00 33,210.00 63,077.50 0.00 12,120.00 \$302,078.33
BRADLE					Rounds	Avg	_		BROV	VN, BI	LLY F	RAY			Rounds	Avg		
1993 7 1996 7 1997 7	st 2nd 22 66 22 70 22 70 0 88	76 70 73	4th 75 71	289 283 215 158 945	Played 4 4 3 2 13	72.25 70.75 71.67	Finish T50 T14 T38 CUT	Money 3,328.00 31,500.00 7,600.00 0.00 \$42,428.00	Year 1990 1991 1992 1999 Totals	1st 77 77 77 78	2nd 78 71 71 73	3rd 73 72	4th 79	Total 228 299 148 151 826	Played	76.00 74.75 74.00 75.50	Finish T43 T73 CUT CUT	Money 2,922.00 2,364.00 0.00 0.00 \$5,286.00
BRAMLET	ΓΤ, JOS	EPH							BROV	VN, KI	ΞN							
	st 2nd 3 70		4th 75			Avg Score 72.00 72.00	Finish T16		Year 1984 Totals	1st		3rd	4th	Total 155 155	Rounds Played 2 2	Avg Score 77.50 77.50	Finish CUT	Money 0.00 \$0.00

BROWN, SO	сотт				Davinda	A			BURN	IS, GE	ORG	E			Davinda	A		
Year 1st 2013 75 2014 70 2015 69 2017 75 2018 72 2019 75 Totals	2nd 73 69 73 67 75 74 72	3rd 71 69	4th 71 74		Rounds Played 2 4 2 4 2 2 2 2 2 18	Avg Score 74.00 70.25 72.00 69.75 75.00 73.00 73.50 71.94	Finish CUT T13 CUT T27 CUT CUT CUT	Money 0.00 124,000.00 0.00 59,075.00 0.00 0.00 0.00 \$183,075.00	Year 1976 1977 1978 1979 1980 1981 1982 1983	1st 81 76 71 76 72 73 74 75	73 74 78 77 73 70 80 74	78 78 73 74 73 76	75 74 68 74 79 75	81 302 297 295 297 298 295 155 290	Rounds Played 1 4 4 4 4 4 2 4	Avg Score 81.00 75.50 74.25 73.75 74.50 73.75 77.50 72.50	Finish WD T62 T36 T10 T63 T46 T58 CUT T22	Money 0.00 781.50 1,203.00 7,800.00 1,546.50 1,830.00 1,611.50 0.00 5,140.67
BROWNE, 0					Rounds	Avg			1985 1986 1987	72 69 73	74 72 72	71 72 71	69 74 77	286 287 293	4 4 4	71.50 71.75 73.25	T4 T44 T66	22,963.34 2,220.00 2,552.50
Year 1st 2000 71 2001 73 2002 70 Totals	2nd 68 76 71	3rd 72 71	4th 71 73	282 149 285 716	Played 4 2 4 10	70.50 74.50 71.25 71.60	Finish T13 CUT T42	Money 58,125.00 0.00 16,650.00 \$74,775.00	Totals	IS, SA		3rd	4th	3176	43 Rounds Played	73.86 Avg	Finish	\$47,649.01 Money
BRYAN, WE	SLEY	1			D				2018 2019	73 81	71		MDF	225 81	3 1	75.00 81.00	81 WD	15,842.00 0.00
Year 1st 2018 68 Totals	2nd 68	3rd 72	4th 77		Rounds Played 4 4	Avg Score 71.25 71.25	Finish T52	Money 20,754.80 \$20,754.80	2021 2023 Totals	71 71	71 71	75 73	76 73	293 288 887	4 4 12	73.25 72.00 73.92	T50 T16	23.343.00 275,500.00 \$314,685.00
BRYANT, B	ART								BYMA	N, BC	В				Rounds	Avg		
Year 1st 1991 75 2005 69 2006 70 2007 73	2nd 70 69 75 72	3rd 72 66 71 75	4th 79 68 70 70	Total 296 272 286 290	Rounds Played 4 4 4	Avg Score 74.00 68.00 71.50 72.50	Finish T66 1 T18 T62	Money 2,496.00 990,000.00 63,077.50 12,780.00	Year 1979 1980 Totals	1st 81 71	2nd 77 75	3rd 71	4th 81	Total 158 298 456	Played 2 4 6	79.00 74.50 76.00	Finish CUT T65	Money 0.00 1,536.50 \$1,536.50
2007 73 2008 76 2009 73	74 79	71	74	295 152	4 2	73.75 76.00	T46 CUT	16,045.71 0.00	BYRD	, JON	ATH.	λN			Rounds	Avg		
Totals BRYANT, BI				1591	22	72.32		1,084,399.21	Year 2002 2003	1st 78 74	2nd 69 72	3rd 71	4th 74	147 291	Played 2 4	73.50 72.75	Finish CUT T29	Money 0.00 32,500.00
Year 1st 1980 73 1981 71 1982 85 1983 77 1984 77 1989 71 1990 78 1992 74 1993 71 1996 73	2nd 71 78 74 72 75 78 81 72 84 71	3rd 70 82 77 72 69 72	4th 76 77 75 73		Rounds Played 4 4 2 4 2 4 2 2 2 2 4 4 2 4 4 4 2 4	Avg Score 72.50 77.00 79.50 75.25 76.00 73.50 79.50 73.00 77.50 70.00 73.00	Finish T29 T73 CUT 68 CUT T45 CUT CUT WD T21 T65	Money 1,964.16 1,500.00 0.00 1,620.00 0.00 4,265.00 0.00 0.00 0.00 15,958.75 3,762.00	2004 2005 2007 2008 2009 2010 2011 2012 2013 2015 Totals	80 75 70 76 69 72 71 71 77 68	76 72 80 76 68 76 67 70 76 71	71 69 72 71	72 73 71 76	156 147 150 152 280 148 280 284 153 286 2474	2 2 2 2 4 4 2 4 4 2 4 34	78.00 73.50 75.00 76.00 70.00 74.00 71.00 76.50 71.50 72.76	CUT CUT CUT T3 CUT T7 T6 CUT T40	0.00 0.00 0.00 348,000.00 174,116.66 215,450.00 0.00 21,727.55 \$791,794.21
Totals	13	12	14	2536	34	74.59	103	\$29,069.91	Year	IM, CU	2nd	3rd	4th	Total	Rounds Played	Avg	Finish	Money
BUCKLEY,	HAYD	EN			Rounds	Aum			1987 1988	1st 64 74	71 75	69 74	71 76	275 299	4	Score 68.75 74.75	2 T67	84,000.00 2,542.50
Year 1st 2023 80 Totals	2nd 77	3rd	4th		Played 2	Avg Score 78.50 78.50	Finish CUT	0.00 \$0.00	1989 1990 Totals	83 76	78	75	70	83 229 886	1 3 12	83.00 76.33 73.83	WD T53	0.00 2,293.34 \$88,835.84
BURGOON,	BRO	NSO	N		Rounds	Avg			BYRU	IM, TO	M				Rounds	Avg		
Year 1st 2019 73 Totals	2nd 74	3rd	4th		Played 2 2	73.50 73.50	Finish CUT	0.00 \$0.00	Year 1986 1987 1988	1st 72 74 74	2nd 74 72 70	3rd 71 76 73	4th 74 78 75	291 300 292	Played 4 4 4	72.75 75.00 73.00	Finish T61 77 T41	Money 1,585.00 2,500.00 3,837.14
BURKE, PA	TRICI	K			Rounds	Avg			1989 1990	76 78	71 75	72 80	68	287 233	4	71.75 77.67	T12 72	19,722.50 1,960.00
Year 1st 1996 75 Totals	2nd	3rd	4th	Total 75 75	Played 1 1	Score 75.00	Finish WD	Money 0.00 \$0.00	1998 Totals	70 RERA,	76 ANG	FI		146 1549	2 21	73.00 73.76	CUT	0.00 \$29,604.64
BURNS, BC	В								Year	1st	2nd	3rd	4th		Rounds Played	Avg Score	Finish	Money
Year 1st 2003 75 Totals	2nd 68	3rd 82	4th 74		Rounds Played 4 4	Avg Score 74.75 74.75	Finish T58	Money 11,050.00 \$11,050.00	2010 2011 2012 2016 Totals	73 70 75 75	75 73 74	71	70	148 284 149 75 656	2 4 2 1	74.00 71.00 74.50 75.00 72.89	CUT T22 CUT WD	0.00 54,405.00 0.00 0.00 \$ 54,405.00
									CABF	RERAI	BELL	0, R	AFA			Rounds	Avg	
									Year 2016 2017 2019 2020 2021 2022 Totals	1st 69 79 72 74 68 74	2nd 73 71 71 75 72 74	3rd 71 74 78	4th 71 70 72	Total 284 150 287 149 290 148 1308	Played 4 2 4 2 4 2	Score 71.00 75.00 71.75 74.50 72.50 74.00 72.50	Finish T52 CUT T41 CUT T37 CUT	Money 19,822.00 0.00 31,850.00 0.00 42,315.00 0.00 \$93,987.00

CADLE	, GE	ORG	E							CA	ARTE	R, JII	M							
Year 1976 1977 1978 1980 Totals	1st 78 74 74 75	2nd 83 78 74 78	3rd 78 80	74 77	Total 161 304 305 153 923	Rounds Played 2 4 4 2 12	Avg Score 80.50 76.00 76.25 76.50 76.92	Finish CUT T68 T68 CUT	Money 0.00 756.50 755.00 0.00 \$1,511.50	19 19 19 19 20 20	ear 988 989 990 998 000	1st 79 71 79 74 77 75	2nd 76 79 83 71 72 75	3rd 72 69	4th 70 75	Total 155 292 162 289 149 150	Rounds Played 2 4 2 4 2 2 2	Avg Score 77.50 73.00 81.00 72.25 74.50 75.00	Finish CUT T34 CUT T58 CUT CUT	Money 0.00 6,115.72 0.00 4,884.00 0.00 0.00
CALCA			•			Rounds	Avg			Tot		DAL				1197	16	74.81		\$10,999.72
Year 1987 1988 1989 1990 1991 1992 1993 1994 1995 1996 1997 1998	73 73 72 88 73 75 74 69 72 73 68	2nd 70 75 68 71 71 80 74 71 75 70 69	73 71 73 72 71 68 66 71 67 72	74 70 70 73 75 76 67 65 70	Total 290 289 283 88 289 290 155 292 273 283 210 279	Played 4 4 4 4 4 4 4 4 4 4 4 4 4 4 4 4 4 4 4	72.50 72.25 70.75 72.25 72.50 77.50 73.00 68.25 70.75 70.00 69.75	Finish T61 T28 T4 WD T38 T71 WD T54 T2 T14 T14 T7	Money 2,627.50 6,758.00 40,835.00 0.00 4,560.00 2,535.00 0.00 3,435.00 126,933.33 31,500.00 34,200.00 66,275.00	20 20 20 20 20 20 20 20 20 70	ear 006 007 008 009 014 016 020 cals	1st 70 72 76 73 66 70 71	2nd 73 69 71 70 66 77 77	3rd 70 70 79 75 76	4th 73 72 71 78 73	Total 286 283 297 296 281 147 148 1738	Rounds Played 4 4 4 4 2 2 2 24	Avg Score 71.50 70.75 74.25 74.00 70.25 73.50 74.00 72.42	Finish T18 T31 T58 T63 T13 CUT CUT	Money 63,077.50 36,375.00 13,380.00 12,660.00 124,000.00 0.00 \$249,492.50
1999 2000	71 71	67 72	71 73	76 72	285 288	4 4	71.25 72.00	T24 T41	20,181.42 11,780.00			R, BI					Rounds	Avg	.	
2001 2002 2003 2004	69 75 69 74	73 76 70 72	74 70 73	73 73 75	289 151 282 294	4 2 4 4	72.25 75.50 70.50 73.50	T40 CUT 9 62	16,810.00 0.00 145,000.00 11,340.00	19	ear 979 als	1 st 82	2nd 76	3rd	4th	158 158	Played 2 2	79.00 79.00	Finish CUT	0.00 \$0.00
2005 2006	73 71	74 71	79	71	147 292	2 4	73.50 73.00	CUT T42	0.00 20,700.00	CA	STR	0, R	OBE	RTO			Rounds	Avg		
2007 2008 2009 2010 Totals	70 72 72 72 72	70 84 79 72	72 74	72 75	284 156 151 293 5933	4 2 2 4 82	71.00 78.00 75.50 73.25 72.35	T35 CUT CUT 66	28,950.00 0.00 0.00 12,480.00 \$586,900.25	20 20 20	ear 013 014 016 017 als	1st 71 76 70 77	2nd 70 71 70 73	3rd 75 71	4th 71 66		Played 4 2 4 2 12	Score 71.75 73.50 69.25 75.00 71.75	Finish T21 CUT T11 CUT	Money 58,202.50 0.00 158,666.67 0.00 \$216,869.17
CALDV				4th	Total	Rounds Played	Avg	Einich	Monoy	C.A	ULE	Y, BL	JD							
Year 1977 1978 1979 1980 1981 1982 1983 1985 Totals	73 68 75 70 73 76 72 75	2nd 80 75 79 77 77 84 76 76	3rd 80 76 77 74 77	82 78 76 72 79	315 297 307 293 306 160 290 151 2119	4 4 4 4 4 2 2 28	78.75 74.25 76.75 73.25 76.50 80.00 72.50 75.68	75 T36 T62 T47 T70 CUT T28 CUT	750.00 1,203.00 1,036.50 1,680.00 1,525.00 0.00 2,992.00 0.00 \$9,186.50	20 20 20 20 20 20 20	ear 012 013 016 017 018 019 020	1st 70 71 69 75 77 67 75	2nd 76 73 73 67 76 70 71	3rd 77 76 66 70 70 73	4th 72 69 73 74 72 76	Total 295 289 281 286 153 279 295 1878	Rounds Played 4 4 4 4 2 4 2 4 2 6	Avg Score 73.75 72.25 70.25 71.50 76.50 69.75 73.75 72.23	Finish T52 T34 T38 T25 CUT T9 T44	Money 14,539.00 33,480.00 34,000.00 66,410.00 0.00 236,600.00 30,225.00 \$415,254.00
CALFE	E, BI	LL				Rounds	Avg					, ALE	Χ							,
Year 1980 Totals	1st 78	2nd 77	3rd	4th		Played 2	Score 77.50 77.50	Finish CUT	0.00 \$0.00	20	ear 004 005	1st 78 69	2nd 73 71	3rd 73	4th 74	151 287	Rounds Played 2 4	Avg Score 75.50 71.75	Finish CUT T39	0.00 22,000.00
CAMPI	BELL	, CHA	۸D			Rounds	Avg			20	007 009 010	71 73 71	72 68 67	68 73 74	69 73 73	280 287 285	4 4 4	70.00 71.75 71.25	T21 T23 T28	69,600.00 55,200.00
Year 2002 2003 2004 2005 2008 Totals	76 67 72 74 76	2nd 69 70 73 70 81	72 74 74 74 68	4th 73 70 68 73		Played 4 4 4 4 2 2 18	Score 72.50 70.25 71.75 71.25 78.50 72.22	Finish T65 T7 T24 T30 CUT	Money 9,315.00 161,250.00 39,725.00 34,925.00 0.00 \$245,215.00	20 20 20 20	011 015 016 017 018	71 73 70 74 69	72 78 72 73 70	74 74 68 75 72	75 71 72	297 151 285 293 283 2599	4 2 4 4 4 36	74.25 75.50 71.25 73.25 70.75 72.19	T71 DQ T57 T57 T40	40,800.00 12,152.00 0.00 18,955.00 19,227.00 35,600.00 \$273,534.00
CANIP	E, DA	VID				Rounds	Ava					IDO, I	RON				Rounds	Avg		
Year 1988 Totals	1 st 74	2nd 74	3rd 74	4th 71		Played 4	Avg Score 73.25 73.25	Finish T48	Money 2,977.00 \$2,977.00	19 19 19	ear 976 977 978	76 76 77	2nd 74 77 77	3rd 73 75	4th 75 78	298 306 154	Played 4 4 2	74.50 76.50 77.00	Finish T24 T71 CUT	Money 1,710.00 750.00 0.00
CANTL	.AY, F	PATRI	CK			Rounds	Avg				als JAIN	IEDE	CDI	-6		758	10	75.80		\$2,460.00
Year 2017 2018 2019 2020 2021 2022 2023 Totals	1st 71 68 68 70 69 72 71	72 69 69 70 67 69 67	3rd 74 66 68 73 68 69 74	4th 71 71 64 79 71 71 78		Played 4 4 4 4 4 4 28		T35 4 1 T32 P1 T3 T30	Money 42,891.00 427,200.00 1,638,000.00 51,925.00 1,674,000.00 708,000.00 117,250.00 44,659,266.00	Y 19 20 20 20 20 20 20 20	ear 999 000 001 002 010 012 013	1st 76 71 72 83 74 71 78 71	2nd 68 75 68 72 70 71 71 72	3rd 71 72 71 70 77	4th 72 71 74 74 73	Total 287 289 285 155 288 292 149 293	Rounds Played 4 4 2 4 4 2 4	71.75 72.25 71.25 77.50 72.00 73.00 74.50 73.25	Finish T35 T45 T20 CUT T47 T38 CUT T72	Money 11,777.37 8,866.00 47,765.00 0.00 15,864.00 24,800.00 0.00 12,090.00
CARNE		上, IVI <i>F</i> 2nd		4th		Rounds Played	Avg Score	Finish	Money	20	015 017 als	69 75	73 68	70 77	72 72	284 292 2614	4 4 36	71.00 73.00 72.61	T31 T52	36,766.00 20,288.40 \$178,216.77
1993 Totals	72	75	Jiu	7611	147 147	2	73.50 73.50	CUT	0.00 \$0.00	100	MIO					2014	J0	12.01		¥110,210.11

CHAM	BLEE	, BR	ANDI	EL		D d.				CINK	, STE\	VART				D			
Year 1995 1996 1998 1999 Totals	1st 73 76 71 78	2nd 73 76 72 77	3rd 66	4th 69	Total 146 152 278 155 731	Played 2 2 4 2 10	Avg Score 73.00 76.00 69.50 77.50 73.10	Finish CUT CUT T5 CUT	Money 0.00 0.00 83,600.00 0.00 \$83,600.00	Year 1996 1997 1998 1999 2000 2001	1st 73 79 75 69 76 72	2nd 72 73 69 71 72 69	3rd 71 70 73 69 67	4th 73 71 72 72 71	Total 289 152 285 285 289 279	Rounds Played 4 2 4 4 4 4	Avg Score 72.25 76.00 71.25 71.25 72.25 69.75	Finish T43 CUT T38 T24 T45 4	5,772.00 0.00 9,240.00 20,181.43 8,866.00 196,800.00
CHAM	P, CA	MER	ON			Doundo	Ava			2002 2003	66 70	70 69	69 72	73 69	278 280	4 4	69.50 70.00	T9 6	117,000.00 180,000.00
Year 2019 2020 2021 2022 Totals	1st 72 75 82 72	2nd 77 77 77	3rd	4th	Total 149 152 82 149 532	Rounds Played 2 2 1 2 7	Avg Score 74.50 76.00 82.00 74.50 76.00	Finish CUT CUT WD CUT	Money 0.00 0.00 0.00 0.00 \$0.00	2004 2005 2006 2007 2008 2009 2010	70 69 69 69 71 68 70	74 69 74 71 77 72 67	75 76 70 65 69 72 71	70 74 70 69 75 71 70	289 288 283 274 292 283 278	4 4 4 4 4 4	72.25 72.00 70.75 68.50 73.00 70.75 69.50	T40 T45 T12 T5 T30 T8 T8	19,950.00 15,415.71 126,500.00 210,750.00 34,133.34 180,000.00 180,000.00
CHAP	PELL	, KEV	'IN			Rounds	Avg			2011 2012	68 71	73 73	74 73	70 74	285 291	4	71.25 72.75	T30 T25	36,845.71 40,776.92
Year 2009 2011 2012 2013 2014 2015 2016 2017 2018	1st 86 69 74 71 73 71 71 76 76	2nd 75 73 74 71 72 72 70 69 70	3rd 68 68 71 70 71	4th 76 68 73 72 76	161 286 148 278 145 287 283 292 146	Played 2 4 2 4 4 4 4 4 2 2	80.50 71.50 74.00 69.50 72.50 71.75 70.75 73.00 73.00	Finish CUT T37 CUT 2 CUT T49 T48 T52 CUT	0.00 27,900.00 0.00 669,600.00 15,665.33 21,930.00 20,288.40 0.00	2013 2014 2015 2017 2018 2020 2021 2022 2023 Totals	70 71 72 72 75 73 70 71 73	72 73 71 73 73 74 74 81 71	76 72 71 68 74 77 78	70 71 70 73 79 71 76	288 287 284 286 148 300 292 152 298 7035	4 4 4 2 4 4 2 4 98	72.00 71.75 71.00 71.50 74.00 75.00 73.00 76.00 74.50 71.79	T29 T49 T31 T25 CUT T62 T47 CUT T60	40,300.00 15,148.67 36,766.00 66,410.00 20,088.00 26,009.00 0.00 44,800.00 1,631,752.78
Totals			DD\/		2026	28	72.36		\$755,383.73	CLAA	R, BR	IAN				Rounds	Avg		
CHEES				44h	Total	Rounds	Avg	Einich	Manay	Year 1989	1 st 80	2nd 78	3rd	4th	158	Played 2	Score 79.00	Finish CUT	Money 0.00
Year 1998 Totals	1st 72	2nd 75	3rd	4th	147 147	Played 2 2	73.50 73.50	Finish CUT	0.00 \$0.00	1991 1992 1993 1995	73 71 70 71	70 69 69 71	74 68 74 73	70 73 72 75	287 281 285 290	4 4 4 4	71.75 70.25 71.25 72.50	T29 T26 T30 T66	7,465.71 8,847.22 8,890.00 3.451.00
CHEN,						Rounds	Avg			Totals					1301	18	72.28		\$28,653.93
Year 1983 Totals	1st 80	2nd 76	3rd	4th	156 156	Played 2 2	78.00 78.00	Finish CUT	Money 0.00 \$0.00		APETT			441-	Tatal	Rounds	Avg	Finish.	Manau
CHOI,	KYOI	JNG-	JU "I	K.J.'		-			40.00	Year 1980 1981	1st 77 68	2nd 72 79	3rd 69 71	4th 73 83	291 301	Played 4 4	72.75 75.25	Finish T41 T60	Money (A) 1,610.00
Year 1999 2001 2002	1st 69 75 71	2nd 72 73 74	3rd 76 71	4th 68 68	Total 285 148 284	Rounds Played 4 2 4	Avg Score 71.25 74.00 71.00	Finish T24 CUT T32	20,181.43 0.00 22,860.00	1982 1983 1984 1988 Totals	74 71 74 85	68 73 78 71	70 74	74 75	286 293 152 156 1479	4 4 2 2 20	71.50 73.25 76.00 78.00 73.95	T11 T41 CUT CUT	7,420.00 2,108.33 0.00 0.00 \$11,138.33
2003 2004 2005	70 71 69	70 67 72	73 68 69	73 72 68	286 278 278	4 4 4	71.50 69.50 69.50	T13 5 T8	91,000.00 210,000.00 148,500.00	CLAF	RK II, N	AICH <i>A</i>	ÆL			Rounds	Avg		
2006 2007 2008 2009	71 69 76 73	76 70 74 70	73 67 74 72	76 65 72 70	296 271 296 285	4 4 4 4	74.00 67.75 74.00 71.25	T62 1 T53 13	12,247.50 1,080,000.00 13,824.00 126,000.00	Year 2001 Totals	1st 72	2nd 78	3rd	4th	Total 150 150	Played 2	Score 75.00 75.00	Finish CUT	0.00 \$0.00
2010 2011	69 70	74 73	71 73	75 68	289 284	4 4	72.25 71.00	T52 T22	14,160.00 54,405.00	CLAF	RK, HC	WAR	D			Doundo	Ava		
2012 2013 2014 2015 2016 2017	74 72 73 71 68 78	71 74 71 73 69 69	77 70 72 69 75	68 71 68 78 74	290 287 284 144 284 296	4 4 2 4 4	72.50 71.75 71.00 72.00 71.00 74.00	T19 T21 T28 CUT T52 T67	72,540.00 58,202.50 38,646.67 0.00 19,822.00 17,661.00	Year 1987 1989 1992 Totals	1st 72 79 75	2nd 74 71 72	3rd 73 75	4th 70 70	Total 289 295 147 731	Rounds Played 4 4 2 10	Avg Score 72.25 73.75 73.50 73.10	Finish T54 T51 CUT	Money 2,710.00 3,842.50 0.00 \$6,552.50
2018 2019 2020	80 76 79	74 67 81	77	77	154 297 160	2 4 2	77.00 74.25 80.00	CUT T71 CUT	0.00 17,927.00 0.00	CLAF	RK, TII	/				Rounds	Avg		
2021 2023 Totals	74 81	73 75			147 156 5779	2 2 80	73.50 78.00 72.24	CUT	0.00 0.00 2,017,977.10	Year 2002 2003 2004	1st 77 74 73	2nd 64 72 75	3rd 68 79 69	4th 71 72 72	Total 280 297 289	Played 4 4 4	70.00 74.25 72.25	Finish T16 T52 T40	Money 72,000.00 11,725.00 19,950.00
СНОРІ				4		Rounds	Avg			2004 2006 2010 2014	73 69 70 73	69 71 72	75 75	73 79	286 295 145	4 4 4 2	71.50 73.75 72.50	T18 T68 CUT	63,077.50 12,180.00 0.00
Year 2007 2008	1st 71 76	2nd 72 68	3rd 74 76	71 76	288 296		72.00	Finish T55 T53	Money 13,620.00 13,824.00	Totals					1592		72.36	00.	\$178,932.50
2009 Totals	72	69	73	72	286 870	4	71.50 72.50	T14	90,133.34 \$117,577.34		RK, W			4		Rounds	Avg		
CHRIS	TIE, I	ИІСН	AEL			D 1				Year 2020 2021	1st 72 74	2nd 79 78	3rd	4th	Total 151 152	Played 2 2	75.50 76.00	Finish CUT CUT	0.00 0.00
Year 1997 Totals	1st 72	2nd 76	3rd	4th	Total 148 148		74.00	Finish CUT	Money 0.00 \$0.00	2022 2023 Totals	68 70	76 71	73 70	73 76	290 287 880	4	72.50 71.75 73.33	T37 T12	51,000.00 410,000.00 \$461,000.00

CLAXT	ON,	WILL								COL	SAER	TS	, NIC	COL	AS					
Year 2012 Totals	1st 74	2nd 75	3rd	4th		Rounds Played 2 2	Avg Score 74.50 74.50	Finish CUT	0.00 \$0.00	Year 2012 2013 2014	72	2	2nd 74 72 71	3rd 73	4th 72	Total 291 152 147	Rounds Played 4 2 2	Avg Score 72.75 76.00 73.50	Finish T25 CUT CUT	Money 40,776.92 0.00 0.00
CLEAF	RWAT	ER, Ł	(EITI	Н		Rounds	Δνα			Totals		ט	/ 1			590	8	73.75	CUI	\$40,776.92
Year 1987	1 st 72	2nd 72	3rd 72	4th 68	Total 284	Played 4	Score 71.00	Finish T30	Money 5,769.00	COL	TART,	A١	IDRI	EW			Rounds	Avg		
1988 1989 1990 1991	78 71 82 73	74 74 73 71	70 82 78	75 79	152 290 237 301	2 4 3 4	76.00 72.50 79.00 75.25	CUT T24 73 T75	0.00 8,921.66 1,940.00 2,316.00	Year 1996 Totals	7		2nd 69	3rd 72	4th 74	290 290	Played 4 4	72.50 72.50	Finish T49	Money 4,361.14 \$4,361.14
1992 1993	68 70	70 73	74 72	74 71	286 286	4 4	71.50 71.50	T60 T34	2,808.00 7,070.00	COM	PTON	N, E	RIK				Doundo	Avg		
1994 Totals	73	73	72	78	296 2132	4 29	74.00 73.52	T67	3,105.00 \$31,929.66	Yea 2002	1s		2nd 72	3rd	4th	Total 148	Rounds Played 2	Score 74.00	Finish CUT	Money 0.00
CLEME	ENTS	, LEN	INIE							2009 2010	72 73	2	75 72	74 72	81 82	302 299	4	75.50 74.75	T76 71	11,340.00 11,880.00
Year	1st	2nd	3rd	4th	Total	Rounds Played	Avg Score	Finish	Money	2012 2013	74	4	75 76	75	75	292 150	4 2	73.00 75.00	T38 CUT	24,800.00
1982 1986 1987	74 69 70	77 68 76	72 73	73 78	151 282 297	2 4 4	75.50 70.50 74.25	CUT T17 T74	0.00 7,908.33 2,500.00	2014 2015 Totals	68		72 69	71	77	148 285 1624	2 4 22	74.00 71.25 73.82	CUT T36	0.00 29,837.50 \$77,857.50
1994 1995	71 71	71 69	72 66	73 74	287 280	4	71.75 70.00	T30 T21	9,315.00 15,958.75		NER,	FR	ANK	(1024	22	70.02		ψ11,001.00
1996 1997 Totals	78 76	74			152 76 1525	2 1 21	76.00 76.00 72.62	CUT WD	0.00 0.00 \$35,682.08	Year			2nd	3rd			Rounds Played	Avg Score	Finish	Money
COCEI	DEC	IOSE			1323	21	12.02		φ33,002.00	1979 1982	69	9	79 72 69	76 72 73	77 78 72	308 291 287	4 4	77.00 72.75	T64 T40 T14	1,025.00 2,000.00 7,200.00
Year	1st		3rd	4th		Rounds Played	Avg Score	Finish	Money	1983 1984 Totals	. 74		79	13	12	153 1039	2 14	71.75 76.50 74.21	CUT	0.00 \$10,225.00
2002 2007	70 74	73 72	74 69	72 74	289 289	4 4	72.25 72.25	T60 T59	9,720.00 13,200.00		NERS	s. C	ORE	Υ						Ų:0,220:00
Totals			_		578	8	72.25		\$22,920.00	Year			2nd	3rd	4th	Total	Rounds Played	Avg Score	Finish	Money
COCHI						Rounds	Avg			2019 2020	73	3	69 74	74 72	77 72	292 291	4	73.00 72.75	T65 T22	18,928.00 78,120.00
Year 1985	1st 72	2nd 75	3rd 75	4th 77	299	Played 4	74.75	Finish T54	Money 1,637.75	2021 2022	69	9	69 73	74 74	77 69	294 285	4	73.50 71.25	T53 T13	21,994.50 221,400.00
1993 Totals	70	74	72	71	287 586	4 8	71.75 73.25	T40	5,040.00 \$6,677.75	2023 Totals		1	75			152 1314	2 18	76.00 73.00	CUT	0.00 \$340,442.50
COETZ	ZEE, (GEOF	RGE			Rounds	Avg			coo	DY, C	НА	RLE	S			Rounds	Avg		
Year 2013	1st 70	2nd 75	3rd 72	4th 79		Played 4	Score 74.00	Finish T65	Money 12,896.00	Yea r 1976			2nd 77	3rd 72	4th 74	Total 296	Played 4		Finish T18	Money 2,400.00
2015 2016	76 71	74 69	77	75	150 292	2 4	75.00 73.00	CUT 73	0.00 16,490.00	1977 1978	78	8 4	72 72	71 74	74 76	295 296	4	73.75 74.00	T29 T30	1,429.17 1,517.83
Totals					738	10	73.80		\$29,386.00	1979 Totals		7	83			160 1047	2 14	80.00 74.79	CUT	0.00 \$5,347.00
COLBI			01	441-		Rounds	Avg	Fluidate		coo	K, AU	JST	IN				D d.			
Year 1978 1979	75 73	2nd 74 78	3rd 74 73	4th 77 70	300 294	Played 4 4	75.00 73.50	Finish T53 T7	Money 865.00 9,350.00	Yea i 2018			2nd 72	3rd	4th	Total 148	Rounds Played	Avg Score 74.00	Finish CUT	Money 0.00
1980 1981	79 77	71 75	72 70	74 72	296 294	4 4	74.00 73.50	T57 T28	1,585.00 2,661.50	2019 2019 Totals	7		67	76	70	284 432	4	71.00 72.00	T27	63,245.00 \$63,245.00
1982 1985	71 73	71 75	73 70	75 74	290 292	4 4	72.50 73.00	T34 T24	2,275.00 4,784.71		K, JO	HN	I			.02	·	. 2.00		¥00,2 :0:00
1986 Totals	75	68	72	70	285 2051	28	71.25 73.25	T29	3,628.00 \$25,149.21	Year	1s	t 2	2nd	3rd	4th		Rounds Played	Avg Score	Finish	Money
COLE,	вов	BY				Rounds	Δνα			1981 1982 1983	70	0	76 72 72	72 76 74	76 74 76	299 292 297	4 4 4	74.75 73.00 74.25	T54 T46 T58	1,710.00 1,850.00
Year 1976	1st 80	2nd 70	3rd 78	4th 80		Played 4	Score 77.00	Finish T62	Money 370.00	1984 1985	- 73	3	72 71	75 76	75 73	295 297	4 4	73.75 74.25	T43 T45	1,706.50 2,250.00 2.014.00
1978 Totals	79	73	10	00	152 460	2	76.00 76.67	CUT	0.00 \$370.00	1986 1987	74	4	73 69	72	68	147 278	2	73.50 69.50	CUT T9	0.00 19,480.00
COLE,	ERIC	;								1988 1989 1990	72 7	2 7	73 81	73 76	73	291 158 222	4 2 3	72.75 79.00 74.00	T35 CUT T16	5,011.67 0.00 14,500.00
Year 2023	1st 75	2nd 70	3rd 70	4th 74		Rounds Played	Score 72.25	Finish T24	Money 163,000.00	1991 1992 1992	72	2	69 72 68	69 72	68 73	281 284	4	70.25 71.00	T8 T48	30,000.00 3,267.34
Totals	75	70	70	74	289 289	4	72.25 72.25	124	\$163,000.00	1993 1994	6	7	73 69	71 69	69 71	280 276	4	70.00 69.00	T12	28,350.00 102,000.00
COLET	ΓTA, Ι	BRET	Т			Rounds	Avg			1995 1996	70 74) 4	77 69	76	72	147 291	2 4	73.50 72.75	CUT T56	0.00 3,960.00
Year 2017	1st 72	2nd 69	3rd 72	4th 73		Played	Score 71.50	Finish T25	Money 66,410.00	1997 1998 1999	74	4	68 68 71	73 68 72	74 74	216 284 287	3 4 4	72.00 71.00 71.75	T46 T31 T35	5,006.50 12,477.00 11,777.37
Totals			-	-	286		71.50		\$66,410.00	2000 2001	76	6	72 68	72 72 72	75 73	295 285	4 4	73.75 71.25	T68 T20	6,169.00 47,765.00
COLLI						Rounds	Avg	_		2002 2004	73	3 1	69 74	65 71	69 69	276 285	4 4	69.00 71.25	T2 T19	396,000.00 65,887.50
Year 2010	1st 73	2nd 72	3rd 68	4th 71	284		71.00	Finish T23	Money 53,400.00	2006 Totals		4	75			149 6212	2 86	74.50 72.23	CUT	0.00 \$761,181.88
Totals					284	4	71.00		\$53,400.00	'										

COUCH	I, CH	RIS								C	URL,	ROD								
Year 2006 2007 2010 2011 2012	1st 76 72 73 70 75	2nd 76 75 73 77	3rd 76	4th 70	Total 76 148 148 289 152	Rounds Played 1 2 2 4 2	Avg Score 76.00 74.00 74.00 72.25 76.00	Finish WD CUT CUT T51 CUT	Money 0.00 0.00 0.00 14,284.80 0.00	1 1	Year 1977 1978 1980 otals	1st 75 77 76	2nd 77 67 83	3rd 81 68	4th 74 81		Rounds Played 4 4 2 10	Avg Score 76.75 73.25 79.50 75.90	Finish 74 T15 CUT	Money 750.00 3,750.00 0.00 \$4,500.00
Totals					813	11	73.91		\$14,284.80	C	URRA	AN, J	ON				Rounds	Avg		
COUPL	.ES, I 1st	FREC 2nd	3rd	4th	Total	Rounds Played	Avg Score	Finish	Money	2	Year 2016 otals	1st 68	2nd 67	3rd 68	4th 70		Played 4 4	Score 68.25 68.25	Finish P2	Money 918,000.00 \$918,000.00
1982 1983	71 78	71 75	73	71	286 153	4 2	71.50 76.50	T11 CUT	7,420.00 0.00		URTI	S. BE	N							*****
1984 1985	75 71	80 78	73	75	155 297	2	77.50 74.25	CUT T45	0.00 2,014.00		Year	1st	2nd	3rd	4th		Rounds Played	Avg Score	Finish	Money
1986 1987 1988	75 71 72	77 72 72	75 68	64 73	152 282 285	2 4 4	76.00 70.50 71.25	CUT T24 T15	0.00 7,793.34 15,833.33	2	2003 2004	74 68	76 69	73	72	150 282	2	75.00 70.50	CUT T8	0.00 152,250.00
1989 1990	70 69	72 74	70 75	76	288 218	4	72.00 72.67	T16 T3	15,056.00 48,000.00	2	2005 2006 2007	78 74 70	77 74 72	76 69	73 74	155 297 285	2 4 4	77.50 74.25 71.25	CUT T66 T41	0.00 11,902.50 22,800.00
1993 1998	67 68	68 67	73 67	69 69	277 271	4	69.25 67.75	T4 1	50,750.00 396,000.00	2	2008 2009	76 71	72 71	71 72	76 77	295 291	4	73.75 72.75	T46 T41	16,045.71 22,800.00
1999 2000 2001	71 74 72	74 69 75	76 69 72	72 67 65	293 279 284	4 4 4	73.25 69.75 71.00	T59 T8 T15	5,533.84 93,000.00 65,600.00	2	2010 2011	73 70	72 75	69 69	71 67	285 281	4 4 2	71.25 70.25	T28 T13	40,800.00 112,840.00
2002 2004	80 69	71 69	68	68	151 274	2 4	75.50 68.50	CUT 2	0.00 567,000.00	2	2012 2013 2014	70 73 69	79 70 71	73 69	75 70	149 291 279	4	74.50 72.75 69.75	CUT T41 T6	0.00 20,556.45 215,450.00
2005 2006 2008	71 69 72	67 80 71	66 77	69 75	273 149 295	4 2 4	68.25 74.50 73.75	2 CUT T46	594,000.00 0.00 16,045.71	2	2015 otals	72	75			147 3187	2 44	73.50 72.43	CUT	0.00 \$615,444.66
2011 2012	79 74	72 73	76	71	151 294	2 4	75.50 73.50	CUT T50	0.00 15,438.00	D	AFFU	IE, M.	J.				Rounds	Aum		
2013 Totals	70	75	70	77	292 5399	4 75	73.00 71.99	T50 \$	15,252.00 1,914,736.22		Year 2023	1st 77	2nd 73	3rd	4th		Played 2	Score 75.00	Finish CUT	Money 0.00
CRAMI	PTON	, BR	UCE			Rounds	Avg				otals					150	2	75.00		\$0.00
Year 1976	1st 77	2nd 72	3rd 75	4th 77	301	Played 4	Score 75.25	Finish T35	Money 1,030.00		AHMI			01	441-		Rounds	Avg	Flatab	
Totals					301	4	75.25		\$1,030.00	1 2	Year 2019 2020	1 st 72 75	2nd 70 72	3rd 77 78	4th 74 81	293 306	Played 4 4	73.25 76.50	Finish T68 74	Money 18,382.00 18,321.00
CRANE		N 2nd	3rd	4th	Total	Rounds Played	Avg Score	Finish	Money	2 2	2021 2022	68 69	73 73	73 71	75 76	289 289	4 4	72.25 72.25	T32 T32	53,103.00 68,520.00
2003 2004	73 78	68 75	73	74	288 153	4	72.00 76.50	T21 CUT	56,000.00 0.00		2023 otals	76	72			148 1325	2 18	74.00 73.61	CUT	0.00 \$158,326.00
2006 2012	73 72	70 75	76 74	79 80	298 301	4 4 14	74.50 75.25	T68 69	11,500.00 12,524.00	D	ALY, .	JOHN	I				Rounds	Avg		
Totals CRENS	наи	/ RFI	N		1040	14	74.29		\$80,024.00	1	Year 1991	1st 74	2nd 74	3rd 83	4th 83	Total 314	Played 4	Score 78.50	Finish 78	Money 2,256.00
Year	1st	2nd	3rd	4th	Total	Rounds Played	Avg Score	Finish	Money	1 1	1992 1993 1994	78 70 74	75 70 74	79 73	78 78	153 297 299	2 4 4	76.50 74.25 74.75	CUT T70 71	0.00 2,786.00 3,000.00
1976 1977	74 87	74 73	73	79	300 160	4 2	75.00 80.00	T32 CUT	1,183.33 0.00	1	1996 1997	70 76	74 71	73 80	79	296 227	4 3	74.00 75.67	T73 74	3,474.00 3,648.00
1978 1979 1980	72 76 72	77 82 72	75 70	72 76	296 158 290	4 2 4	74.00 79.00 72.50	T30 CUT T29	1,517.84 0.00 1,964.16	2	1999	82 78	72	75	00	82 150	1 2	82.00 75.00	WD CUT	0.00 0.00
1981 1982	74 76	69 73	70 67	79 81	292 297	4	73.00 74.25	T18 66	4,410.00 1,540.00	2	2001 2002 2003	73 81 68	68 71 73	75 83	69 74	285 152 298	4 2 4	71.25 76.00 74.50	T20 CUT T56	47,765.00 0.00 11,350.00
1983 1984	67 68	71 70	73 79	71 79	282 296 151	4 4 2	70.50 74.00	T2 T46	35,200.00 1,886.00	2 2	2004 2005	72 76	69 71	73	69	283 147	4 2	70.75 73.50	T11 CUT	111,300.00 0.00
1985 1987 1988	73 71 75	78 73 71	70 75	71 72	285 293	4 4	75.50 71.25 73.25	CUT T35 T48	0.00 4,863.75 2,977.00		2006 otals	80				80 3063	1 41	80.00 74.71	WD	0.00 \$185,579.00
1989 1993	73 70	76 69	72 71	72 72	293 282	4 4	73.25 70.50	T41 T19	5,100.00 18,200.00	D	AMR	ON, R	OBE	RT			Rounds	Avg		
1994 1995 1996	72 67 74	66 68 69	74 71 70	68 69 74	280 275 287	4 4 4	70.00 68.75 71.75	T7 T5 T30	48,375.00 57,630.00 10,240.00		Year 1997	1st 71	2nd 70	3rd 71	4th		Played 3	Score 70.67	Finish T21	Money 19,760.00
1999 Totals	77	75	,,	1-1	152 4669	2	76.00 72.95	CUT	0.00 \$195,087.08	2	2000	74 74	69 71	71 70	71 79	285 294	4	71.25 73.50	T25 T56	22,669.00 9,225.00
CROSE	BY, N	ATH.	NIEI	L							2002 otals	72	73	74	69	288 1079	15	72.00 71.93	T56	10,125.00 \$61,779.00
Year 1984		2nd 80	3rd	4th		Rounds Played	Score 81.50	Finish CUT	Money (A)	D	AVIS,						Rounds	Avg		
Totals	00	00			163		81.50	001	(A)	2	Year 2008	70	81	3rd	4th	151	Played 2	75.50	CUT	0.00
CROU						Rounds				2	2009 2010 2011	78 71 73	77 73 71	73 70	77 68	155 294 282	2 4 4	77.50 73.50 70.50	CUT 67 T18	0.00 12,360.00 89,900.00
Year 2015 Totals		2nd 74	3rd	4th		Played 2	Score 75.00	Finish CUT	0.00 \$0.00	2 2	2012 2013	73 75	72 70	74 69	72 70	291 284	4 4	72.75 71.00	T25 T8	40,776.93 167,400.00
iulais					130	2	75.00		\$0.00		2014 otals	72	79			151 1608	2 22	75.50 73.09	CUT	0.00 \$310,436.93

DAVIS.	CAN	1								DELS	ING. J	IAY							
Year 2018	1st 72	2nd 74	3rd	4th		Rounds Played 2	Avg Score 73.00	Finish CUT	Money 0.00	Year 1990	1st 73	2nd 72	3rd 78	4th		Rounds Played 3	Avg Score 74.33	Finish T22	Money 10,000.00
2021 2022	77 71	76 75	78	70	153 294	2	76.50 73.50	CUT T53	0.00 27,994.29	1991 1992	69 72	76 71 74	75 69	69 70	289 282 148	4 4	72.25 70.50	T38 T35	4,560.00 6,137.86
2023 Totals	74	79			153 746	2 10	76.50 74.60	CUT	0.00 \$27,994.29	1993 1994 1998	74 71 77	79 72			150 149	2 2 2	74.00 75.00 74.50	CUT CUT CUT	0.00 0.00 0.00
DAVIS	ROD					Rounds	Avg			Totals	SEY, T	∩nn			1241	17	73.00		\$20,697.86
Year 1987 Totals	1st 72	2nd 74	3rd 76	4th 73	Total 295 295	Played 4 4	73.75 73.75	Finish T69	Money 2,505.00 \$2,505.00	Year 1996	1st 75		3rd	4th		Rounds Played	Avg Score 74.50	Finish CUT	Money 0.00
DAWS	ON, N	IARC	0			D				Totals					149	2 2	74.50	001	\$0.00
Year 2008 Totals	1st 81	2nd 80	3rd	4th		Rounds Played 2 2	Avg Score 80.50 80.50	Finish CUT	Money 0.00 \$0.00	Year	IIS, CL	2nd	3rd	4th		Rounds Played		Finish	Money
DAY, G	LEN					_			*****	1990 1994 1995	87 72 70	79 74 71	73 74	69 68	166 288 283	2 4 4	83.00 72.00 70.75	CUT T35 T38	0.00 7,725.00 6,630.00
Year	1st	2nd	3rd	4th	Total	Rounds Played	Avg Score	Finish		1998 Totals	73	77			150 887	2 12	75.00 73.92	CUT	0.00 \$14,355.00
1994 1995 1997	75 74 66	74 78 74	69		149 152 209	2 2 3	74.50 76.00 69.67	CUT CUT T10	0.00 0.00 45,600.00	DENT	, JIM					Rounds	A		
1998 1999 2000	73 71 72	71 75 73	65 71 68	71 71 75	280 288 288	4 4 4	70.00 72.00 72.00	T11 T43 T41	46,640.00 8,415.00	Year 1982	1st	2nd	3rd	4th	Total	Played	Avg Score	Finish WD	Money 0.00
2000 2001 2002	74 72	78 69	74	72	152 287	2 4	76.00 71.75	CUT T49	11,780.00 0.00 10,902.86	Totals									\$0.00
2003 Totals	73	73	74	72	292 2097	4 29	73.00 72.31	T34	25,250.00 \$148,587.86		Y, THO			441		Rounds	Avg	-	
DAY, J	ASO	١				Rounds	A			Year 2023 Totals	1st 73	2nd 72	3rd 77	4th 71	293 293	Played 4 4	73.25 73.25	Finish T48	Money 52,600.00 \$ 52,600.00
Year 2008	1st 73	2nd 82	3rd	4th	Total 155	Played 2	Avg Score 77.50	Finish CUT	Money 0.00		IN, BF	RUCE					. 0.20		402 ,000.00
2009 2010 2012	67 67 74	73 69 76	75 72	73 78	288 286 150	4 4 2	72.00 71.50 75.00	T27 T33 CUT	40,800.00 30,375.00	Year	1st	2nd	3rd			Rounds Played	Avg Score		Money
2012 2013 2014	72 72	75 69	72 70	72 74	291 285	4	72.75 71.25	T41 T37	0.00 20,556.44 25,420.00	1976 1977 1978	76 71 72	79 74 77	75 72 76	75 75 73	305 292 298	4 4 4	76.25 73.00 74.50	T52 T13 T40	470.00 3,936.50 993.34
2015 2016	72 66	72 71	68	74	144 279	4 2 4	72.00 69.75	CUT T27	0.00 59,075.00	1980 1981	70 75	74 74	76 69	70 78	290 296	4	72.50 74.00	T29 T35	1,964.17 2,250.00
2017 2018 2019	75 68 75	71 68 74	67 74	70 74	283 284 149	4 4 2	70.75 71.00 74.50	T15 T44 CUT	143,550.00 25,721.00 0.00	1983 Totals	74	83			157 1638	2 22	78.50 74.45	CUT	0.00 \$9,614.01
2020 2022	73 71	66 74	72 68	73 75	284 288	4	71.00 72.00	T4 31	418,500.00 78,600.00	DICK	ERSO	N, BU	IBBA						
2023 Totals	76	72			148 3314	46	74.00 72.04	CUT	0.00 \$842,597.44	Year 2002	1st 74	2nd 72	3rd 78	4th 76	Total 300	Rounds Played 4	Score 75.00	Finish 74	Money 8,640.00
DE JO	NGE,	BRE	NDO	N		Rounds	Avg			Totals					300	4	75.00	• •	\$8,640.00
Year 2010	1st 71	2nd 69	3rd 65 73	4th 75 75	280	Played 4 4	70.00	Finish T12	Money 117,600.00		SON, I					Rounds	Avg		
2011 2012 2013	71 73 75	73 71 75	74	74	292 292 150	4 2	73.00 73.00 75.00	T63 T38 CUT	12,896.00 24,800.00 0.00	Year 1976 Totals	1st 80	2nd 81	3rd	4th	161 161	Played 2 2	80.50 80.50	Finish CUT	Money 0.00 \$0.00
2014 2015 2016	75 73 72	69 72 70	69	73	284 144 143	4 2 2 2	71.00 72.00	T28 CUT CUT	38,646.67 0.00 0.00		., TER	RY			101	2	00.50		φ0.00
2017 Totals	73 72	77			149 1734	2 24	71.50 74.50 72.25	CUT	0.00 \$193,942.67	Year	1st	2nd	3rd	4th		Rounds Played	Avg Score		Money
DE VIC	ENZ	0, R0	BEF	RTO						1976 1978 1979	75 72 79	81 73 71	72 74 74	78 76 73	306 295 297	4 4 4	76.50 73.75 74.25	T55 T24 T16	430.00 1,969.83 4,350.00
Year 1986	1st 77	2nd 78	3rd	4th		Rounds Played 2	Avg Score 77.50	Finish CUT	Money 0.00	1980 1981	72 74	75 77	70 78	72 76	289 305	4 4	72.25 76.25	T26 T66	2,380.00 1,545.00
Totals	"	70			155	2	77.50	001	\$0.00	Totals			_		1492	20	74.60		\$10,674.83
DECH						Rounds	Avg				RCO,			441-	Tatal	Rounds	Avg	Timinh.	Manau
Year 2016 2018	1st 72 69	2nd 67 67	3rd 69 66	4th 73 71	281 273	Played 4 4	70.25 68.25	Finish T38 P1	Money 34,000.00 1,602,000.00	Year 2000 2001	1st 75 74	2nd 75 70	3rd 74	4tn 69	150 287	Played 2 4	75.00 71.75	Finish CUT T30	Money 0.00 24,365.71
2019 2020	74 73	70 76	73	66	283 149	4	70.75 74.50	T22 CUT	87,360.00 0.00	2004 2005	71 74	74 69	72 73	70 73	287 289	4	71.75 72.25	T24 T52	39,725.00 12,826.00
2021 2022 Totals	71 76	72 77	73	71	287 153 1426	4 2 20	71.75 76.50 71.30	T18 CUT	110,670.00 0.00 1,834,030.00	2006 2007 2008	72 74 75	71 75 72	73 73	78 73	294 149 293	4 2 4	73.50 74.50 73.25	T52 CUT T39	13,409.00 0.00 24,000.00
DELAE	T. GF	RAHA	M		1720	20	11.30	ş	1,004,000.00	2009 2011	73 67	67 77	73 74	73 71	286 289	4 4	71.50 72.25	T14 T51	90,133.33 14,284.80
Year	1st	2nd	3rd	4th	Total	Rounds Played	Avg Score	Finish	Money	2012 Totals	73	72	73	79	297 2621	4 36	74.25 72.81	T58	13,702.00 \$232,445.84
2010 2013 2015	75 70 69	71 72 69	74 72	71 73	146 287 283	4 4	73.00 71.75 70.75	CUT T21 T26	0.00 58,202.50 45,880.00										
2017 Totals	73	67	73	68	281 997	4 14	70.25 71.21	T10	217,500.00 \$321,582.50										

DODDS	S, TR	EVO	₹							DUFN	IER, J	ASON	ı						
Year 1998	1 st 66	2nd 72	3rd 72	4th 75	Total 285	Rounds Played 4	71.25	Finish T38	9,240.00	Year 2009	1st 77	2nd 73	3rd	4th	Total 150	Rounds Played 2	75.00	Finish CUT	0.00
1999 Totals	73	72	75	73	293 578	4 8	73.25 72.25	T59	5,533.83 \$14,773.83	2010 2014 2015	74 71 66	74 69 67	71 74	72	148 283 282	2 4 4	74.00 70.75 70.50	CUT T19 T24	0.00 65,237.78
DONAL	D, L	UKE				Rounds	Avg			2015 2016 2017	68 65	70 65	70 77	75 72 68	280 275	4 4 4	70.50 70.00 68.75	T33	57,040.00 45,900.00 1,566,000.00
Year 2000	1st 74	2nd 71	3rd 73	4th 72		Played 4	Score 72.50	Finish T51	(A)	2018 2019	75 72	73 69	68	69	148 278	2	74.00 69.50	CUT T7	0.00 293,475.00
2003 2004	70 78	69 72	80	75	294 150	4	73.50 75.00	T45 CUT	15,050.00 0.00	2020 2021 2022	72 70 73	73 73 77	73 77	77 70	295 290 150	4 4 2	73.75 72.50 75.00	T44 T37 CUT	30,225.00 42,315.00 0.00
2007 2008 2009	73 68 64	70 71 76	71 74 72	70 73 74	284 286 286	4 4 4	71.00 71.50 71.50	T35 T6 T14	28,950.00 201,000.00 90,133.33	2023 Totals	76	77			153 2732	2 38	76.50 71.89	CUT	0.00 2,100,192.78
2011 2012	70 71	69 73	73 75	68 68	280 287	4	70.00 71.75	T7 12	174,116.67 142,600.00	DUKE	E, KEN	I							
2013 2014 2016	73 71 67	73 69 73	71 73 78	70 74 72	287 287 290	4 4 4	71.75 71.75 72.50	T21 T49 68	58,202.50 15,148.67 17,340.00	Year 2007	1st 73	2nd 72	3rd 73	4th 69		Rounds Played 4	Score 71.75	Finish T51	Money 14,310.00
2017 2019	72 72	76 73	65	80	148 290	2	74.00 72.50	CUT T57	0.00 20,202.00	2008 2009	71 76	77 74	75	73	296 150	4	74.00 75.00	T53 CUT	13,824.00 0.00
2022 2023 Totals	70 72	77 69	74	76	147 291 3897	2 4 54	73.50 72.75 72.17	CUT T38	0.00 91,000.00 \$853,743.17	2012 2013 2014	75 75 75	76 69 75	72	70	151 286 150	2 4 2	75.50 71.50 75.00	CUT T16 CUT	0.00 93,000.00 0.00
DONAL	D M	IKF			3031	04	12.11		\$000,140.11	2015 2016	67 72	75 70	77 72	74 77	293 291	4 4	73.25 72.75	T65 T69	12,896.00 16,915.00
Year	1st	2nd	3rd	4th	Total	Rounds Played	Avg Score	Finish		Totals		DO!!			1904	26	73.23		\$150,945.00
1981 1983 1985	76 71 77	75 69 82	73 77	71 77	295 294 159	4 4 2	73.75 73.50 79.50	T32 T47 CUT	2,450.00 1,940.00 0.00	Year	AKEY, 1st		ت 3rd	/th		Rounds Played	Avg Score	Finish	Money
1989 1990	75 81	75 72	76 75	78	304 228	4	76.00 76.00	69 T43	3,520.00 2,922.00	1999 Totals	72	77	Jiu	701	149 149	2	74.50 74.50	CUT	0.00 \$0.00
1991 1992 1995	79 73 73	70 72 78	70	75	149 290 151	2 4 2	74.50 72.50 75.50	CUT T71 CUT	0.00 2,535.00 0.00	DUNG	CAN, T	YLEF	}						
Totals	75	70			1870	25	74.80	001	\$13,367.00	Year 2020	1st 75	2nd 71	3rd 71	4th 84		Rounds Played 4	Score 75.25	Finish T68	Money 19,158.00
DORN,	AND 1st	REW 2nd		44h		Rounds Played	Avg Score	Finish	Money	2021 Totals	78	75		٠.	153 454	2 6	76.50 75.67	CUT	0.00 \$19,158.00
Year 2018 Totals	69	74	73	71	287 287	4	71.75 71.75	T62	19,046.00 \$19,046.00	DUNI	OAS, S	TEPH	IEN			Rounds	Avg		
DOUGI	HERT	Y, EI)							Year 1993	1st 79	2nd 74	3rd	4th	Total 153	Played 2	Score 76.50	Finish CUT	Money (A)
Year 1976	1 st 80	2nd 76	3rd 79	4th 78		Rounds Played 4	Avg Score 78.25	Finish 68	Money 320.00	Totals	.AP, S	COTT			153	2	76.50		\$0.00
1991 1993	76 72	73 80			149 152	2	74.50 76.00	CUT	0.00 0.00	Year	1st	2nd		4th	Total	Rounds Played	Avg Score	Finish	Money 6,882.00
Totals DOUGI	۸۹۹	. DDI	ICE		614	8	76.75		\$320.00	2000 2001 Totals	76 77	72 71	71	72	291 148 439	4 2 6	72.75 74.00 73.17	T58 CUT	6,882.00 0.00 \$6,882.00
Year	-ASS 1st	2nd		4th		Rounds Played	Avg Score	Finish	Money		ANT, J	0E			433	v	79.17		ψ0,002.00
1981 Totals	76	72	72	76	296 296	4 4	74.00 74.00	T35	2,250.00 \$2,250.00	Year	1st	2nd	3rd	4th	Total	Rounds Played	Avg Score	Finish	Money
DOUGI	ASS	, DAI	LE			Rounds	Avg			1999 2001 2006	71 76 75	71 75 70	74 70	71 78	287 151 293	2 4	71.75 75.50 73.25	T35 CUT T46	11,777.38 0.00 15,640.00
Year 1976	1st 82	2nd 86	3rd	4th	Total 168	Played 2	Score 84.00	Finish CUT	Money 0.00	Totals					731	10	73.10		\$27,417.38
1977 Totals	78	78			156 324	2 4	78.00 81.00	CUT	0.00 \$0.00	DUVA Year	L, DA	VID 2nd	3rd	4th	Total	Rounds Played	Avg Score	Finish	Money
DOYLE	, ALI	EN				Rounds	Avg			1994 1995	73 70	73 71	72 64	69 68	287 273	4 4	71.75 68.25	T30 T2	9,315.00 126,933.34
Year 1991	1st 72	2nd 71	3rd 77	4th 75		Played 4	Score 73.75	Finish T64	Money (A)	1996 1997 1998	72 73 74	70 69 66	67 69 67	67 69	276 211 276	4 3 4	69.00 70.33 69.00	2 T17 3	194,400.00 27,550.00 149,600.00
1992 1993	79 73	73 76	75	70	152 149	2 2 4	76.00 74.50	CUT	(A) (A)	1999 2000	72 73	68 69	69 68	70 75	279 285	4	69.75 71.25 69.25	T3 T25	132,600.00 22,669.00
1994 1995 1996	75 73 69	72 72 74	75 76 71	73 74 77	295 295 291	4 4	73.75 73.75 72.75	T64 74 T56	(A) 3,264.00 3,960.00	2002 2003 2006	73 75 73 71	69 72 76	67 78 73	66 78 82	277 301 302	4 4 4	75.25 75.50	T4 T64 74	169,650.00 10,550.00 11,040.00
Totals					1477	20	73.85		\$7,224.00	2008 2009 2010	80 71 79	78 74 79	74	76	158 295 158	2 4 2	79.00 73.75 79.00	CUT T58 CUT	0.00 13,320.00 0.00
DRISC Year	OLL, 1st	JAM 2nd		4th	Total	Rounds Played	Avg Score	Finish	Money	2010 2011 Totals	72	73	75	76	296 3674	4 51	74.00	70	12,400.00 \$880,027.34
2005 2008	76 80	73 83	-		149 163	2 2	74.50 81.50	CUT	0.00 0.00	EAKS	6, R.W					Dounda	Aue		
2009 2012 2013	77 73 70	80 76 75	73	67	157 149 285	2 2 4	78.50 74.50 71.25	CUT CUT T13	0.00 0.00 119,866.67	Year 1998	1st 76	2nd 74	3rd	4th	Total 150	Rounds Played 2	75.00	Finish CUT	Money 0.00
Totals	. •		. •	٠.	903		75.25		\$119,866.67	Totals					150	2	75.00		\$0.00

EASTV	1000), BO	В			Dde	•			ELDE	R, BR	AD							
Year 1982 1983 1984 1985 1986	1st 71 75 71 73 80	2nd 72 76 76 76 78 75	3rd 74 75	4th 75 79	Total 292 151 301 151 155	Played 4 2 4 2 2	Avg Score 73.00 75.50 75.25 75.50 77.50	Finish T46 CUT T65 CUT CUT	Money 1,850.00 0.00 1,540.00 0.00 0.00	Year 1998 2000 2001 Totals	1st 70 71 75	2nd 72 68 73	3rd 70 69	4th 75 73	Total 287 281 148 716	Rounds Played 4 4 2 10	Avg Score 71.75 70.25 74.00 71.60	Finish T48 12 CUT	Money 5,764.00 71,300.00 0.00 \$77,064.00
1990 1991 Totals	76 74	75 74	72 74	79	223 301 1574	3 4 21	74.33 75.25 74.95	T22 T75	10,000.00 2,316.00 \$15,706.00	ELDE	R, LEI	Ε				Rounds	Avg		
ECHA\	/ARR	IA. N	ICO						****	Year 1978	1st 74	2nd 72	3rd 77	4th 71	Total 294	4	73.50	Finish T20	Money 2,650.00
Year 2023 Totals	1st 78	2nd 72	3rd	4th		Rounds Played 2 2	Avg Score 75.00 75.00	Finish CUT	Money 0.00 \$0.00	1979 1980 1981 1984	75 74 74 78	76 76 72 75	77 73 77	69 78 79	297 301 302 153	4 4 4 2	74.25 75.25 75.50 76.50	T16 T70 T62 CUT	4,350.00 1,511.50 1,580.00 0.00
ECKR	DAT.	AUST	'IN		100	-	70.00		ψ0.00	Totals	0.00		-\-		1347	18	74.83		\$10,091.50
Year	1st	2nd	3rd	4th	Total	Rounds Played	Avg Score	Finish	Money	ELKIN Year	1st	ا, کا ا 2nd	3rd	4th	Total	Rounds Played	Avg Score	Finish	Money
2023 Totals	69	72	72	77	290 290	4	72.50 72.50	T30	117,250.00 \$117,250.00	1987 1989	79 77	72 75	Jiu	401	151 152	2	75.50 76.00	CUT	0.00 0.00
EDFO	RS, J	MAHO	١			Rounds	Avg			1992 1994	75 69	66 72	70 72	67 77	278 290	4 4	69.50 72.50	T14 T45	22,100.00 4,392.00
Year 2007 Totals	1st 70	2nd 72	3rd 76	4th 72	Total 290 290	Played 4 4	72.50 72.50	Finish T62	Money 12,780.00 \$12,780.00	1995 1996 1999 2004	69 73 74 75	68 72 75 73	69 72	67 73	273 290 149 148	4 4 2 2	68.25 72.50 74.50 74.00	T2 T49 CUT WD	126,933.33 4,361.14 0.00 0.00
EDWA	RDS,	DAN	NY			Rounds	Avg			Totals		DV			1731	24	72.13		\$157,786.47
Year 1977	1st 72	2nd 73	3rd 78	4th 71	Total 294	4	73.50	Finish T21	Money 1,986.25	ELLIS Year		CRY 2nd	3rd	4th	Total	Rounds Played	Avg Score	Einiah	Manay
1978 1981 1982	73 72 71	77 74 73	69 73	76 74	150 291 291	2 4 4	75.00 72.75 72.75	CUT T16 T40	0.00 5,775.00 2,000.00	2018 Totals	1st 73	80	Jiu	401	153 153	2 2 2	76.50 76.50	Finish CUT	Money (A) \$0.00
1986 1987	74 77	71 74	68	72	285 151	4	71.25 75.50	T29 CUT	3,628.00 0.00	ELS, E	RNIE	:							*****
Totals		D 41/	_		1462	20	73.10		\$13,389.25	Year	1st	2nd	3rd	4th		Rounds Played	Avg Score	Finish	Money
EDWA Year	RDS, 1st	2nd	3rd	4th	Total	Rounds Played	Avg Score	Finish	Money	1994 1995 1996	72 72 70	74 68 67	68 70 68	76 68 75	290 278 280	4 4 4	72.50 69.50 70.00	T45 T13 T6	4,392.00 30,033.34 56,340.00
1981 1982	70 74	73 77	75	79	297 151	4 2	74.25 75.50	T41 CUT	2,020.00 0.00	1997 1998	68 67	74 72	73 67	73	215 279	3 4	71.67 69.75	T38 T7	7,600.00 66,275.00
1983 1984	76 74	71 80	76	73	296 154	4 2 2	74.00 77.00	T52 CUT	1,800.00 0.00	1999 2000	69 73	72 64	70 72	70 65	281 274	4	70.25 68.50	T7 T2	76,818.75 272,800.00
1985 1986 1989	73 73 71	79 76 73	73	72	152 149 289	2 4	76.00 74.50 72.25	CUT CUT T21	0.00 0.00 11,680.00	2001 2002	69 70	75 71	75 69	77 69	296 279	4	74.00 69.75	T63 T13	8,692.00 87,000.00
1990 1992	82 71	76 65	70	67	158 273	2 4	79.00 68.25	CUT P1	0.00 234,000.00	2003 2004 2005	73 68 73	70 70 71	70 66 72	73 66 72	286 270 288	4 4 4	71.50 67.50 72.00	T13 1 T45	91,000.00 945,000.00 15,415.72
1993 1994	69 69	75 67 71	74 72	71 70	289 278	4 4 4	72.25 69.50	T50 5	3,328.00 60,000.00	2006 2007	74 66	70 75	73 71	81 67	298 279	4 4	74.50 69.75	T68 T15	11,500.00 93,000.00
1995 1996 1997	72 73 73	68 74	68 73 74	69 75	280 289 221	4 3	70.00 72.25 73.67	T21 T43 T67	15,958.75 5,772.00 3,800.00	2008 2009	73 70	78 70	71	72	151 283	2 4	75.50 70.75	CUT T8	0.00
1998 1999	74 72	69 69	72 77	76 73	291 291	4 4	72.75 72.75	T64 T54	4,620.00 5,840.00	2010 2011	74 71	72 73	75 74	71	146 290	2	73.00 72.50	CUT 61	0.00 13,516.00
2000 2002	71 73 72	72 69 73	77 72 81	71 75 77	291 289	4 4 4	72.75 72.25 75.75	T58 T60	6,882.00 9,720.00	2012 2013 2014	70 73 70	75 70 72	74 74 69	78 73 72	297 290 283	4 4 4	74.25 72.50 70.75	T58 T37 T19	13,702.00 28,520.00 65,237.78
2003 2004 2005	81 75	73	01	11	303 81 148	1 2	81.00 74.00	T66 WD CUT	10,350.00 0.00 0.00	2015 2016	77 76	72 68	00	12	149 144	2 2	74.50 72.00	CUT	0.00 0.00
Totals					4970	68	73.09		\$375,770.7	2018 2019	75 78	74			149 78	2	74.50 78.00	CUT WD	0.00 0.00
EDWA						Rounds	Avg			2020 Totals	72	77			149 6302	2 88	74.50 71.61	CUT \$	0.00 2,066,842.59
Year 1993 1996	1st 71 74	2nd 75 73	3rd 68	4th 73	146 288	Played 2 4	73.00 72.00	Finish CUT T39	Money 0.00 7,560.00	ENGL	ISH, F	IARR	IS			Rounds	Avg		
2000 2002	73 75	74 68	73 73	75 71	295 287	4 4	73.75 71.75	T68 T49	6,169.00 10,902.86	Year 2012	1st 71	2nd 75	3rd 80	4th 72	Total 298			Finish T62	Money 13,206.00
2003 Totals	72	76			148 1164	2	74.00 72.75		0.00 \$24,631.86	2015 2020	67 70	71 73	72 74	71 72	281 289	4 4	70.25 72.25	T18 T13	78,120.00 171,585.00
EGER,	DAV	ID				D de	•			2022 2023 Totals	77 71	77 73	76	74	154 294 1316	2 4 18	77.00 73.50 73.11	CUT T52	0.00 48,600.00 \$311,511.00
Year 1992	1st 77	2nd 74	3rd	4th	Total 151		75.50	Finish CUT	Money (A)	ERNS	T, DEI	REK							,
Totals			D41	.	151	2	75.50		\$0.00	Year 2013	1st 70	2nd 73		4th 73	Total 294	Rounds Played	Score 73.50	Finish T57	Money 13,702.00
EICHE	ւբբի	(GER	, DA	٧Ľ		Rounds	Λνα			2014	81	74	10	13	155	2	77.50	CUT	0.00
Year		2nd	3rd	/th		Played	Avg	Finish	Money	Totals					449	6	74.83		\$13,702.00

ESTES	, BOI	3				Rounds	Avg			FEI	HR, F	RICK					Rounds	Avg		
Year 1991 1993 1994 1995 1998 1999 2000 Totals	1st 75 72 71 71 72 72 71	2nd 70 71 68 72 68 73 71	3rd 76 73 70 74 74 71 75	4th 75 73 75 77 72 73 79	Total 296 289 284 294 286 289 296 2034	Played 4 4 4 4 4 4 4 28	74.00 72.25 71.00 73.50 71.50 72.25 74.00 72.64	Finish T66 T50 T19 73 T44 T48 T76	Money 2,496.00 3,328.00 18,180.00 3,298.00 7,240.00 6,579.00 5,828.00 \$46,949.00	Ye 19 19 19 19 19 19 19 Tota	37 38 92 93 94 95	1st 79 76 69 73 75 72 75	2nd 75 77 70 75 72 77 69	3rd 67 71	4th 67 74		Played 2 2 4 2 4 2 2 18	77.00 76.50 68.25 74.00 73.00 74.50 72.00 72.94	Finish CUT CUT P2 CUT T54 CUT WD	Money 0.00 0.00 140,400.00 0.00 3,435.00 0.00 0.00 \$143,835.00
EVERY	, MA	Т				Rounds	Avg			FEI	RGU	S, KI	EITH				Rounds	Avg		
Year 2012 2013 2014 2015 2017 2019 Totals	1st 69 74 74 74 76 79	2nd 75 84 72 72 76 72	3rd 71	4th 69	Total 284 158 146 146 152 151 1037	Played 4 2 2 2 2 2 2 2 14	71.00 79.00 73.00 73.00 76.00 75.50 74.07	Finish T6 CUT CUT CUT CUT CUT	Money 215,450.00 0.00 0.00 0.00 0.00 0.00 9.00 \$215,450.00	Ye 19 19 19 19 19 19 19	78 79 30 31 32 33	1st 72 76 72 71 69 76 71 73	2nd 70 79 71 68 76 69 74 72	3rd 74 71 70 74 72 70 76 69	4th 77 74 74 71 72 77 73 72	Total 293 300 287 284 289 292 294 286	Played 4 4 4 4 4 4 4 4 4 4 4 4	73.25 75.00 71.75 71.00 72.25 73.00 73.50 71.50	Finish T15 T30 T16 1 T27 T37 T36 T4	Money 3,750.00 1,821.50 4,650.00 63,000.00 2,641.86 2,370.00 2,753.43 22,963.33
FABEL	, BR	۸D				Rounds	Avg			19i	39	74 76	73 80			147 156	2 2	73.50 78.00	CUT	0.00 0.00
Year 1987 1993 1998 Totals	76 70 71	2nd 77 71 71	73 70	73 71	Total 153 287 283 723	Played 2 4 4 10	76.50 71.75 70.75 72.30	Finish CUT T40 T28	Money 0.00 5,040.00 15,620.00 \$20,660.00	19: 19: 19: 19: 19:	95 96 97 98 99	76 72 73 74 74 80	78 70 68 71 75 75	74 76 74	74 70	154 290 287 219 149 155	2 4 4 3 2 2	77.00 72.50 71.75 73.00 74.50 77.50	T66 T30 T60 CUT CUT	0.00 3,451.00 10,240.00 4,104.00 0.00 0.00
FALDO	, NIC	K				Rounds	Avg			20 20 20)1	73 83 69	75 76 76	73 79	74 75	295 159 299	4 2 4	73.75 79.50 74.75	T68 CUT T58	6,169.00 0.00 11.050.00
Year 1985 1989 1994	1st 74 75 76	2nd 75 75 74	3rd 77 73	4th 72 73	Total 298 296		Score 74.50 74.00 75.00	Finish T50 T55	Money 1,741.50 3,740.00	Tota	ls		/o RRE		/5	4 635	63	73.57	158	\$138,964.12
1995 1998 2000 Totals	68 71 79	72 70 69	70 69 71	68 74 72	150 278 284 291 1597	4 4 4 22	69.50 71.00 72.75 72.59	CUT T13 T31 T58	0.00 30,033.33 12,477.00 6,882.00 \$54,873.83	Ye 19 19 19	ar 76 77	1st 79 75 75	2nd 77 75 74	3rd 77 75 81	4th 75 73 79	Total 308 298 309	Rounds Played 4 4 4	Avg Score 77.00 74.50 77.25	Finish T62 T45 73	Money 370.00 940.00 750.00
FASTH	, NIC	LAS				Rounds	Avg			Tota						915	12	76.25		\$2,060.00
Year 2004	1st 75	2nd 70	3rd 73	4th 73	Total 291	Played 4	Score 72.75	Finish T51	Money 12,521.25			•	DARI		441-		Rounds	Avg	Flatab	
Totals FAXON	l, BR	ΑD			291	4 Rounds	72.75 Avg		\$12,521.25	20 20 70 Tota	00 04	1st 82 70	2nd 73 78	3rd 74	4th 78	Total 155 300 455	Played 2 4 6	77.50 75.00 75.83	Finish CUT T73	Money 0.00 10,132.50 \$10,132.50
Year 1984	1st 78	2nd 76	3rd	4th	Total 154	Played 2	Score 77.00	Finish CUT	Money 0.00	FIN	AU,	TON	Υ							
1985 1989 1990 1991 1992 1993 1994 1995 1996 1997 1998	81 77 77 72 74 69 72 72 74 74 74	74 73 69 71 73 69 68 72 72 69 71	75 72 74 70 72 71 68 75 69	67 76 69 69 69 66	155 292 218 293 147 277 281 284 280 218 288	2 4 3 4 2 4 4 4 4 3 4	77.50 73.00 72.67 73.25 73.50 69.25 70.25 71.00 70.00 72.67 72.00	CUT T34 T3 62 CUT T4 T9 T47 T6 T57 T51	0.00 6,115.72 48,000.00 2,592.00 0.00 50,750.00 42,000.00 4,494.80 56,340.00 4,256.00 5,148.00	Ye 20 20 20 20 20 20 7 7 7	15 16 17 18 19 20 21	1st 71 70 74 71 77 66 72	2nd 66 69 73 68 74 69 68	3rd 73 70 68 72 73 76	4th 67 68 74 67 78 73	Total 277 277 289 278 151 286 289 1847	Rounds Played 4 4 4 4 2 4 2 4 26	Avg Score 69.25 69.25 72.25 69.50 75.50 71.50 72.25 71.04	Finish T8 T11 T40 T13 CUT 8 T32	Money 179,800.00 158,666.67 33,930.00 139,018.00 0.00 290,625.00 53,103.00 \$855,142.67
2000 2001	74 70	73 71	68 75	71 71	286 287	4	71.50 71.75	T33 T30	16,378.00 24,365.72	FIC	RI, E	D					Rounds	Avg		
2002 2003 2004 2005 2006 2007 2009 2010 Totals	71 67 72 74 73 74 83 73	69 77 74 72 72 75 78 79	70 74 71 67 74	69 75 68 70 74	279 293 285 283 293 149 161 152 5355	4 4 4 4 2 2 2 74	69.75 73.25 71.25 70.75 73.25 74.50 80.50 76.00 72.36	T13 T40 T19 T21 T46 CUT CUT CUT	87,000.00 19,500.00 65,887.50 61,600.00 15,640.00 0.00 0.00 \$510,067.74	Ye 19 19 19 19 19 19 19 19	30 31 32 33 34 35 36 37	1st 70 76 75 74 75 79 72 73 73	2nd 68 70 76 75 69 74 75 77 72	3rd 76 73 73 79	4th 73 79 74 74	Total 287 298 151 296 297 153 147 150 291	Played 4 4 2 4 4 2 2 2 2 4 4	71.75 74.50 75.50 74.00 74.25 76.50 73.50 75.00 72.75	Finish T16 T46 CUT T52 T51 CUT CUT CUT T35	Money 4,650.00 1,830.00 0.00 1,800.00 1,684.00 0.00 0.00 0.00 5,011.66
FERNA	NDE	Z-CA	STA	NO,		ZALO Rounds	Ave			19i Tota	39	73	73	74	71	291 2361	4 32	72.75 73.78	T30	7,367.50 \$22,343.16
Year 2013 2014 2015 Totals	1st 72 73 69	2nd 74 70 78	3rd 77 79	4th 74 77	Total 297 299 147 743	Played 4 4 2 10	Avg Score 74.25 74.75 73.50 74.30	Finish 68 T75 CUT	Money 12,648.00 11,718.00 0.00 \$24,366.00		HER ar	, RO 1st 73	2nd 69	3rd 70	4th 73		Rounds Played	Avg Score 71.25	Finish T22	Money 90,480.00
TOTALS					143	10	14.30		ψ 24 ,300.00	Tota		13	υσ	70	13	285	4	71.25 71.25	122	\$90,480.00 \$90,480.00

FITZPA	TRIC	K, M	ATT							FORS	BRAN	ND, A	NDEI	RS					
Year 2019 2020	1st 73 75	2nd 71 66	3rd 74 74	4th 75 68	Total 293 283	Rounds Played 4 4	Avg Score 73.25 70.75	Finish T68	18,382.00 641,700.00	Year 1987 Totals	1st 73	2nd 72	3rd 73	4th 70		Rounds Played 4 4	Avg Score 72.00 72.00	Finish 53	Money 2,790.00 \$2,790.00
2021 2022 2023	75 74 76	72 73 68	70	72	147 147 286	2 2 4	73.50 73.50 71.50	CUT CUT T9	0.00 0.00 545,000.00	FORS	MAN,	DAN				Rounds	Avg		
Totals			_		1156	16	72.25		51,205,082.00	Year 1985	1st 71	2nd 77	3rd 75	4th 75	298	Played 4	Score 74.50	Finish T50	Money 1,741.50
FITZSII	MON:			4th		Rounds Played	Avg Score	Finish	Money	1986 1987 1988	73 69 75	72 71 73	74 74 74	74 82 77	293 296 299	4 4 4	73.25 74.00 74.75	T67 T72 T67	1,512.00 2,500.00 2,542.50
Year 1976 Totals	78	76	79	70	303 303	4 4	75.75 75.75	T47	535.00 \$535.00	1989 1990	82 79	72 71	72	11	154 222	2 3	77.00 74.00	CUT T16	0.00 14,500.00
FLANA	GAN	, NIC	K							1991 1992 1993	75 74 72	72 71 71	72 70 77	73 68 74	292 283 294		73.00 70.75 73.50	T58 T42 65	2,652.00 4,420.00 2,940.00
Year 2004 Totals	1st 78	2nd 73	3rd	4th		Rounds Played 2 2	Avg Score 75.50 75.50	Finish CUT	0.00 \$0.00	1994 1997 1998 2004	72 75 69 73	78 68 75 73	74 68 67	70 74	150 217 282 287	2 3 4 4	75.00 72.33 70.50 71.75	CUT T54 T23 T24	0.00 4,370.00 19,580.00 39,725.00
FLECK	MAN	, MAI	RTY			Rounds	Avg			Totals					3367	46	73.20		\$96,483.00
Year 1976	1st 80	2nd 81	3rd	4th		Played 2	Score 80.50	Finish CUT	Money 0.00		HT, J		01	441-	T-4-1	Rounds	Avg	Finish	
1979 Totals	82	83			165 326	2 4	82.50 81.50	CUT	0.00 \$0.00	Year 1977 1979	1st 84 80	2nd 75 80	3rd	4111	159 160	Played 2 2	79.50 80.00	Finish CUT CUT	0.00 0.00
FLEET	woo	D, TO	MMC	Υ		Rounds	Avg			1980 1981	71 78	68 72	72 71	78 76	289 297	4 4	72.25 74.25	T26 T41	2,380.00 2,020.00
Year 2015	1st 76	2nd 71	3rd	4th		Played 2	Score 73.50	Finish CUT	0.00	1983 1984 Totals	70 76	72 77	70	77	289 153 1347	4 2 18	72.25 76.50 74.83	T25 CUT	3,540.00 0.00 \$7,940.00
2017 Totals	77	76			153 300	2 4	76.50 75.00	CUT	0.00 \$0.00		_ER, F	PETEI	R		10-11		14.00		ψ1,540.00
FLEISH	IER,	BRU	CE			Rounds	Avg			Year	1st	2nd	3rd	4th		Rounds Played		Finish	Money
Year 1981	1st 73	2nd 73	3rd 74	4th 75	Total 295	Played 4	Score 73.75	Finish T32	2,450.00	1984 Totals	73	79			152 152	2 2	76.00 76.00	CUT	0.00 \$0.00
1982 1992 1993	69 71 73	73 70	70 70	77 70	289 281	4 4 2	72.25 70.25 73.00	T27 T26	2,641.85 8,847.22 0.00	FOW	LER, F	RICKI	E			Rounds	Avg		
Totals	13	73			146 1011	14	72.21	CUT	\$13,939.07	Year 2010	1st 65	2nd 66	3rd 69	4th 73	273	Played 4	Score 68.25	Finish 2	Money 648,000.00
FLESC	H, S	EVE				Rounds	Avg			2011 2012 2013	68 71 72	73 71 71	74 69 76	69 84 71	284 295 290	4 4 4	71.00 73.75 72.50	T22 T52 T37	54,405.00 14,539.00 28,520.00
Year 1998	1st 75	2nd 73	3rd		Total 148	Played 2	Score 74.00	Finish	0.00	2014 2015	75 72	70 72	70	/ 1	145 144	2	72.50 72.50 72.00	CUT	0.00 0.00
1999 2000 2001	70 76 72	78 68 67	72 64 71	71 70 73	291 278 283	4 4 4	72.75 69.50 70.75	T54 T5 T11	5,840.00 113,150.00 90,200.00	2016 2017	75 70	69 66 69	72 68	70	144 278	2 4 4	72.00 69.50	CUT T2	0.00 765,600.00
2002 2003	73 76	75 77			148 153	2	74.00 76.50	CUT	0.00	2018 2019 2020	72 69 81	68 68	72	68 72	277 281 149	4 2	69.25 70.25 74.50	T8 T14 CUT	240,300.00 163,800.00 0.00
2004 2005 2006	72 69 66	73 69 72	72 73 85	71 75 75	288 286 298	4 4 4	72.00 71.50 74.50	T33 T34 T68	27,150.00 28,380.00 11,500.00	2021 2022	69 70	70 74	75 75	70 77	284 296	4 4	71.00 74.00	T11 T64	225,525.00 25,800.00
2007 2008	72 76	75 81			147 157	2	73.50 78.50	CUT	0.00 0.00	2023 Totals	72	68	74	72	286 3426	4 48	71.50 71.38	T9 \$	545,000.00 2,711,489.00
2009 2010	73 79	75 80	74	69	291 159 2927	4 2 40	72.75 79.50 73.18	T41 CUT	22,800.00	FOX,	RYAN					Rounds	Avg		
Totals FLORE	:с м	ΔΡΤΙ	N		2921	40	73.10		\$299,020.00	Year 2019	1st 75	2nd 72	3rd	4th	147	Played 2	Score 73.50	Finish CUT	Money 0.00
Year	1st	2nd		4th	Total	Rounds Played	Avg Score	Finish		2023 Totals	77	70	73	70	290 437	4 6	72.50 72.83	T30	117,250.00 \$117,250.00
2012 2014	74 69	75 68	75	71	149 283	2 4	74.50 70.75	CUT T19	0.00 65,237.78	FOX,	STEV	EN				Rounds	Avg		
Totals FLOYD	DA'	,			432	6	72.00		\$65,237.78	Year 2013	1st 78	2nd 78	3rd	4th	156	Played 2	Score 78.00	Finish CUT	Money (A)
Year	1st	2nd	3rd	4th		Rounds Played	Avg Score	Finish	Money	Totals	100.0	ADL	00		156	2	78.00		\$0.00
1977 1978	72 74	75 80	73	74	294 154	4 2	73.50 77.00	T21 CUT	1,986.25 0.00	Year	ICO, C	ARL 2nd	3rd	4th	Total	Rounds Played	Avg	Finish	Money
1979 1980 1982	75 68 74	80 73 69	78 71 67	71 73 71	304 285 281	4 4 4	76.00 71.25 70.25	T47 T8 1	1,151.43 7,800.00 63,000.00	1994 1999	80 74	75 67	70	68	155 279	2 4	77.50 69.75	CUT T3	0.00 132,600.00
1983 1984	72 72	69 75	76 70	73 77	290 294	4 4	72.50 73.50	T28 T36	2,992.00 2,753.42	2000	73 69	71 74 71	70 77 78	70 78	284 298	4 4 4	71.00 74.50	T20 67	34,844.00 8,446.00
1985 1986 1987	72 70 76	74 74 74	71 68	74 68	291 280 150	4 4 2	72.75 70.00 75.00	T18 14 CUT	7,390.00 10,940.00 0.00	2002 2003 2005	74 78 69	71 74 73	78 73	79 74	302 152 289	2 4	75.50 76.00 72.25	75 CUT T52	8,550.00 0.00 12,826.00
1989 1990	73 78	67 73	73 72	72	285 223	4 3	71.25 74.33	T8 T22	26,610.00 10,000.00	Totals					1759		73.29		\$197,266.00
Totals					3131	43	72.81		\$134,623.10										

	R, HARR	ISON			D	4			FUNSE	TH, F	ROD				D			
Year 1998 1999 2000 2001 2002 2003	1st 2nd 68 69 72 76 66 69 76 71 70 65 74 77	75 72	4th 73 70 71 78 67		Rounds Played 4 4 4 4 4 4 2	Avg Score 71.25 72.50 71.00 75.00 69.25 75.50	Finish T38 T52 T20 68 T4 CUT	Money 9,240.00 6,069.00 34,844.00 8,364.00 169,650.00 0.00	Year 1976 1977 1978 1979 Totals	1st 76 78 74 81	2nd 67 78 79 86	3rd 72	4th 77		Rounds Played 4 2 2 2 10	Avg Score 73.00 78.00 76.50 83.50 76.80	Finish T8 CUT CUT CUT	Money 5,650.00 0.00 0.00 0.00 \$5,650.00
2004 2005	73 72 69 68		72 74	286 284	4 4	71.50 71.00	23 T24	54,600.00 44,550.00	FURYK	, JIM					Rounds	Avg		
Totals FREEMA	AN. ROE	BIN		2157	30	71.90		\$327,317.00	Year 1995 1996	1st 71 69	2nd 71 74	3rd 68 72	4th 76 75	Total 286 290	Played 4 4	71.50 72.50	Finish T53 T49	Money 3,898.66 4,361.14
	1st 2nd 73 73	3rd	4th 73	Total 291 291	Rounds Played 4 4	Avg Score 72.75 72.75	Finish T56	Money 3,960.00 \$3,960.00	1997 1998 1999 2000 2001	71 74 71 73 69	66 68 67 70 69	67 67 76 69 74	68 74 73 74	204 277 288 285 286	3 4 4 4 4	68.00 69.25 72.00 71.25 71.50	T2 4 T43 T25 T24	167,200.00 105,600.00 8,415.00 22,669.00 33,210.00
FRIEND,	, BOB				Rounds	Avg			2002 2003	71 68	70 70	68 75	65 76	274 289	4	68.50 72.25	1 T24	810,000.00 44,000.00
Year 1998 1999 Totals	1st 2nd 74 73 74 74		4th 72		Played 2 4 6	Score 73.50 74.75 74.33	Finish CUT T72	Money 0.00 4,972.50 \$4,972.50	2005 2006 2007 2008 2009	73 73 70 71 67	73 71 69 74 70	64 72 71 73 71	68 70 71 75 69	278 286 281 293 277	4 4 4 4	69.50 71.50 70.25 73.25 69.25	T8 T18 T23 T39 2	148,500.00 63,077.50 51,900.00 24,000.00 648,000.00
FRITTEL	LLI, DYL	AN.			Davinda	A			2010 2011	68 77	67 75	72	72	279 152	4	69.75 76.00	T10 CUT	156,000.00 0.00
Year 2020 2021 2023 Totals	1st 2nd 73 68 74 74	74	4th 76		Rounds Played 4 2	Avg Score 72.75 74.00 73.17	Finish T22 CUT WD	Money 78,120.00 0.00 0.00 \$78,120.00	2012 2013 2014 2015 2016 2017	72 75 73 69 69 76	68 70 68 66 70 75	75 69 72 70 72	73 73 70 71 73	288 287 283 276 284 151	4 4 4 4 4 2	72.00 71.75 70.75 69.00 71.00 75.50	T13 T21 T19 T5 T52 CUT	119,866.66 58,202.50 65,237.78 226,300.00 19,822.00 0.00
FROST,	DAVID				Dd.				2018 2019	76 72	71 69	75	69	147 285	2	73.50 71.25	CUT T33	0.00 50,278.50
Year 1985	1st 2nd 75 79	3rd	4th	Total 154	Rounds Played	Avg Score 77.00	Finish CUT	Money 0.00	2020 Totals	72	68	79	77	296 6622	93	74.00 71.20	T48 \$:	23,839.00 2,854.377.74
1986 1987	72 76 68 70	70	69	148 277	2 4	74.00 69.25	CUT T6	0.00 26,038.33	GAINE	Y, TO	M				Rounds	Avg		
1988 1989 1990 1991 1992 1993	69 70 75 71 79 78 69 71 72 70 75 69	68 72 74 73 69 71	69 67 68 65 69	276 285 231 281 276 284	4 4 3 4 4	69.00 71.25 77.00 70.25 69.00 71.00	T2 T8 T64 T8 T7 T25	78,220.00 26,610.00 2,090.00 30,000.00 37,830.00 10,920.00	Year 2011 2012 2013 Totals	78 79 71	2nd 70 77 80	3rd	4th		Played 2 2 2 6	74.00 78.00 75.50 75.83	Finish CUT CUT CUT	0.00 0.00 0.00 0.00 \$ 0.00
1994 1995	69 71 68 72	71 65	71 70	282 275	4 4	70.50 68.75	T11 T5	34,500.00 57,630.00	GALLA	GHE	R, JE	FF			Rounds	Avg		
1996 1997 1998 1999	73 68 72 70 72 78 74 74	69	67 74	278 211 150	4 3 2	69.50 70.33	T3 T17	104,400.00	Year 1998	1st 71	2nd 74	3rd 68	4th 75	Total	Played		Finish	Money 5,148.00
2001 2002 Totals	71 72			295	4	75.00 73.75	CUT T67	27,550.00 0.00 5,227.50	Totals	/ 1			15	288 288	4 4	72.00 72.00	T51	\$5,148.00
	71 76		72	290 147	4 2	73.75 72.50 73.50		0.00 5,227.50 14,350.00 0.00							4	72.00 72.00	151	
				290	4	73.75 72.50	T67 T43	0.00 5,227.50 14,350.00	Totals GALLA Year 1990	GHE 1st 77	R, JR 2nd 77	R., JII 3rd 74		288 Total 228	Rounds Played	72.00 72.00 Avg Score 76.00	Finish T43	\$5,148.00 Money 2,922.00
FRYATT,		3rd 69		290 147 4140	4 2	73.75 72.50 73.50	T67 T43	0.00 5,227.50 14,350.00 0.00	Totals GALLA Year 1990 1991 1992 1993 1994 1995 1996	1st 77 69 70 75 77 67 78	R, JR 2nd 77 70 69 77 78 75 70	R., Jll 3rd	М	288 288 279 152 155 283 148	Rounds Played 3 4 4 2 2 4 2	72.00 72.00 Avg Score 76.00 72.00 69.75 76.00 77.50 70.75 74.00	Finish	Money 2,922.00 6,030.00 16,315.00 0.00 0.00 6,630.00 0.00
FRYATT, Year 1998 2000	, EDWAI 1st 2nd 73 70 78 70	3rd 69 70	72 4th 73 70	290 147 4140 Total 285 288 573	4 2 58 Rounds Played 4 4	73.75 72.50 73.50 71.38 Avg Score 71.25 72.00	T67 T43 CUT	0.00 5.227.50 14,350.00 0.00 \$455,365.83 Money 9,240.00 11,780.00 \$21,020.00	Totals GALLA Year 1990 1991 1992 1993 1994 1995	GHE 1st 77 69 70 75 77 67	R, JR 2nd 77 70 69 77 78 75	3rd 74 74 74 72	VI 4th 75 68	288 228 288 279 152 155 283	Rounds Played 3 4 4 2 2	72.00 72.00 Avg Score 76.00 72.00 69.75 76.00 77.50 70.75	Finish T43 T36 T19 CUT CUT T38	Money 2,922.00 6,030.00 16,315.00 0.00 6,630.00
FRYATT, Year 1998 2000 Totals FUKABO Year 2004	7, EDWAI 73 70 78 70 78 70 78 70 78 70	3rd 69 70 ICHIR 3rd 74	72 4th 73 70	290 147 4140 Total 285 288 573 Total 292	4 2 58 Rounds Played 4 4 8 Rounds Played 4 4 8	73.75 72.50 73.50 71.38 Avg Score 71.25 72.00 71.63 Avg Score 73.00	T67 T43 CUT Finish T38 T41	0.00 5,227.50 14,350.00 0.00 \$455,365.83 Money 9,240.00 \$21,020.00	Totals GALLA Year 1990 1991 1992 1993 1994 1995 1996 1997	1st 77 69 70 75 77 67 78 73	R, JR 2nd 77 70 69 77 78 75 70 76	3rd 74 74 72 73	VI 4th 75 68	288 288 279 152 155 283 148 149	Rounds Played 3 4 4 2 2 2 2 3 23	72.00 72.00 72.00 Avg Score 76.00 72.00 69.75 76.00 77.50 70.75 74.00 74.50 73.13	Finish	Money 2,922.00 6,030.00 16,315.00 0.00 6,630.00 0.00 0.00
FRYATT, Year 1998 2000 Totals FUKABO	7, EDWAI 1st 2nd 73 70 78 70 ORI, KEI 1st 2nd	3rd 69 70 ICHIR 3rd 74	72 4th 73 70	290 147 4140 Total 285 288 573	4 2 58 Rounds Played 4 4 8 Rounds Played	73.75 72.50 73.50 71.38 Avg Score 71.25 72.00 71.63 Avg Score	T67 T43 CUT Finish T38 T41	0.00 5.227.50 14,350.00 0.00 \$455,365.83 Money 9.240.00 11,780.00 \$21,020.00	Totals GALLA Year 1990 1991 1992 1993 1993 1994 1995 1996 1997 Totals GAMEZ Year 1990	1st 77 69 70 75 77 67 78 73 2, RO 1st 81	2nd 77 70 69 77 78 75 70 76 BER	74 74 74 72 73	4th 75 68 68 4th	Total 228 288 279 152 155 283 149 1682 Total 232	Rounds Played 3 4 4 2 2 2 23 Rounds Played 3	72.00 72.00 72.00 Avg Score 76.00 72.00 69.75 76.00 70.75 74.00 74.50 73.13 Avg Score 77.33	Finish T43 T36 T19 CUT T38 CUT CUT	\$5,148.00 Money 2,922.00 6,030.00 0.00 0.00 0.00 0.00 \$31,897.00
FRYATT, Year 1998 2000 Totals FUKABO Year 2004 2006	, EDWAI 1st 2nd 73 70 78 70 ORI, KEI 1st 2nd 72 74 77 75	3rd 69 70 ICHIR 3rd 74	72 4th 73 70	290 147 4140 Total 285 288 573 Total 292 152 444	Rounds Played 4 8 Rounds Played 4 2 6 Rounds	73.75 72.50 73.50 71.38 Avg Score 71.25 72.00 71.63 Avg Score 73.00 76.00 74.00	T67 T43 CUT Finish T38 T41	0.00 5.227.50 14,350.00 0.00 \$455,365.83 Money 9.240.00 11,780.00 \$21,020.00 Money 11,812.50 0.00	Totals GALLA Year 1990 1991 1992 1993 1994 1995 1996 1997 Totals GAMEZ Year 1990 1991 1993	GHE 1st 77 69 70 75 77 67 78 73 2, RO 1st 81 74 70	R, JF 2nd 77 70 69 77 78 75 70 76 BER 2nd 75 72 72	73 73 73 73 73 73	M 4th 75 68 68 4th 74 77	Total 228 288 279 152 155 283 148 149 1682 Total 232 290 295	Rounds Played 4 4 2 2 2 2 2 2 3 Rounds Played 3 4 4 4 4 4 4 4 4 4 4 4 4 4 4 4 4 4 4	72.00 72.00 Avg Score 76.00 72.00 69.75 76.00 77.50 70.75 74.00 74.50 73.13 Avg Score 77.33 72.50 73.75	Finish T43 T36 CUT CUT T38 CUT CUT Finish T68 T48 T48 T66	\$5,148.00 Money 2,922.00 6,030.00 16,315.00 0.00 6,630.00 0.00 \$31,897.00 Money 2,010.00 3,016.00 2,884.00
FRYATT, Year 1998 2000 Totals FUKABO Year 2004 2006 Totals FUNK, F	, EDWAI 1st 2nd 73 70 78 70 ORI, KEI 1st 2nd 72 74 77 75	3rd 69 70 1CHIR 3rd 74 3rd 69 70 74 67 68 74 70 72 71 71 71	72 4th 73 70	290 147 4140 Total 285 288 573 Total 292 152 444	4 2 58 Rounds Played 4 4 8 Rounds Played 4 2	73.75 72.50 73.50 71.38 Avg Score 71.25 72.00 71.63 Avg Score 73.00 76.00	T67 T43 CUT Finish T38 T41	0.00 5.227.50 14,350.00 0.00 \$455,365.83 Money 9.240.00 11,780.00 \$21,020.00 Money 11,812.50 0.00	Totals GALLA Year 1990 1991 1992 1993 1994 1995 1996 1997 Totals GAMEZ Year 1990 1991	9 1st 77 69 70 75 77 67 78 73 1st 81 74	R, JR 2nd 77 70 69 77 78 75 70 76 BER 2nd 75 72	74 74 74 72 73	M 4th 75 68 68 4th 74	Total 228 288 279 152 155 283 148 149 1682 Total 232 290	Rounds Played 2 2 2 23 Rounds Played 3 4 4 2 2 2 2 2 3 3 3 4 4 4 3 2 2 3 3 4 4 4 3 4 4 5 4 5 4 5 6 6 6 6 6 6 6 6 6 6 6 6 6	72.00 72.00 72.00 8core 76.00 72.00 69.75 76.00 77.50 74.50 73.13 Avg Score 77.33 72.50	Finish T43 T36 CUT T38 CUT CUT T38 T68 T48 T66 6 T5 CUT T13 CUT T13 CUT T13 CUT T13 CUT T13 CUT T15 T18	Money 2,922.00 6,030.00 0.00 0.00 6,630.00 0.00 \$31,897.00 Money 2,010.00 3,016.00

GARCI	IA, SI	ERGI)			Rounds	Aum		1	GIBSO	N, KE	ELLY				Rounds	Aum		
Year 1999 2001	1st 67 68	2nd 70 69	3rd 74 70	71 71	282 278	Played 4 4	Avg Score 70.50 69.50	Finish T11 T2	Money 58,650.00 360,800.00	Year 1997 Totals	1st 69	2nd 78	3rd 70	4th		Played 3	Avg Score 72.33 72.33	Finish T54	Money 4,370.00 \$4,370.00
2002 2003 2004	75 73 73	70 74 69	77 72	75 73	297 147 287	4 2 4	74.25 73.50 71.75	73 CUT T24	8,730.00 0.00 39,725.00	GIBSO	N, RI	СК							
2004 2006 2007 2008 2020	69 69 72 72	74 73 77 73	74 69 75 73	69 70 70 74	286 281 294 292	4 4 4 4	71.50 70.25 73.50 73.00	T18 T23 45 T32	63,077.50 51,900.00 19,800.00 51,925.00	Year 1991 Totals	1st 73	2nd 75	3rd 82	4th 76	Total 306 306	Rounds Played 4 4	Avg Score 76.50 76.50	Finish 77	Money 2,280.00 \$2,280.00
Totals					2444	34	71.88		\$654,607.50	GILBEI	RT, G	IBBY				Rounds	Avg		
GARDI						Rounds	Avg	-		Year 1976	1st 70	2nd 75	3rd 72	4th 77	Total 294	Played 4	Score 73.50	Finish T12	Money 3,866.67
Year 1979 1980 1984 1985 1986	1st 76 77 74 75 79	2nd 81 75 74 74 75	74 73 70	4th 74 68 79	305 152 289 298 154	Played 4 2 4 4 2	76.25 76.00 72.25 74.50 77.00	Finish T54 CUT T16 T50 CUT	Money 1,080.00 0.00 7,750.00 1,741.50 0.00	1977 1978 1979 1982 Totals	72 71 82 79	70 75 75 74	75 75 74	77 77 72	294 298 303 153 1342	4 4 2 18	73.50 74.50 75.75 76.50 74.56	T21 T40 T42 CUT	1,986.25 993.33 1,270.00 0.00 \$8,116.25
1987 1988	69 72	70 73	71 71	73 77	283 293	4 4	70.75 73.25	T27 T48	6,700.00 2,977.00	GILDE	R, BC	В				Danada	A		
1991 Totals	73	73	70	73	289 2063	4 28	72.25 73.68	T38	4,560.00 \$24,808.50	Year 1976	1st 78	2nd 74	3rd 76	4th 75		Rounds Played 4	Avg Score 75.75	Finish T47	Money 535.00
GARNI	ETT, I	BRIC	E							1977 1978	76 75	72 74	76 70	78 75	302 294	4	75.50 73.50	T62 T20	781.50 2,650.00
Year 2014	1st 72	2nd	3rd	4th	Total 147	Rounds Played 2	Avg Score 73.50	Finish CUT	Money 0.00	1979 1980	74 73	80 69	68 67	69 82	291 291	4 4	72.75 72.75	3 T41	20,400.00 1,760.00
2018 2019	74 74	75 68 72	73	72	287 146	4 2	71.75 73.00	T62 CUT	19,046.00 0.00	1981 1982	75 72	78 70	69	76	153 287	2	76.50 71.75	CUT T16	0.00 5,075.00
Totals	•				580	8	72.50	00.	\$19,046.00	1983 1984 1989	77 74 75	72 79 75	79 74	72 73	300 153 297	4 2 4	75.00 76.50 74.25	T65 CUT T59	1,640.00 0.00 3,680.00
GARRI	IGUS	, ROE	BERT	•		Rounds	Avg			1992 Totals	71	67	68	70	276 2947	4 40	69.00 73.68	T7	37,830.00 \$74,351.50
Year 2007	1st 69	2nd 74	3rd 70	4th 71	284	Played 4	Score 71.00	Finish T35	Money 28,950.00	GILFO	RD. D	AVID)						
2008 2011	80 69	76 75	74	79	156 297	2	78.00 74.25	CUT T71	0.00 12,152.00	Year	1st	2nd	3rd	4th		Rounds Played	Avg Score	Finish	Money
2012 2014 Totals	71 72	76 70	79 70	77 72	303 284 1324	4 4 18	75.75 71.00 73.56	T70 T28	12,338.00 38,646.67 \$92,086.67	1992 Totals	76	68	68	69	281 281	4 4	70.25 70.25	T26	8,847.22 \$8,847.22
GATES	S BO	RRY			1524	10	70.00		ψ3 2 ,000.01	GILLIS	, TON	/				D d.	A		
Year), DC 1st	2nd	3rd	4th	Total	Rounds Played	Avg Score	Finish	Money	Year 2010	1st 71	2nd 72	3rd 71	4th 73		Rounds Played 4	Score 71.75	Finish T41	Money 21,600.00
2011 Totals	76	73			149 149	2 2	74.50 74.50	CUT	0.00 \$0.00	2011 2012	74 81	73	/ 1	13	147 81	2	73.50 81.00	CUT	0.00 0.00
GAY, B	RIAN	ı								2013 Totals	73	70	75	81	299 814	4 11	74.75 74.00	T69	12,462.00 \$34,062.00
Year	1st	2nd 74	3rd	4th		Rounds Played	Avg Score	Finish	Money	GLASS	ON,	BILL							
2001 2018 2019	71 69 72	71 76	78 71	72 73	295 284 148	4 2	73.75 71.00 74.00	T60 T44 CUT	8,938.00 25,721.00 0.00	Year	1st	2nd	3rd	4th	Total	Rounds Played	Avg Score	Finish	Money
2021 Totals	73	75			148 875	2	74.00	CUT	0.00	1985 1986	76	76	70	75	152	4	76.00	CUT T47	0.00 1,858.00
					013	12	72.92		\$34,659.00		71 71	72 75	70 71	75 70	288		72.00	T61	
GEIBE	RGE	R. AL			013	12	72.92		\$34,659.00	1987 1988	71 76	75 75	74	70	290 151	4 2 4	72.50 75.50	T61 CUT 66	2,627.50 0.00 3.570.00
GEIBE Year	RGEI	2nd	3rd	4th		Rounds Played	Avg Score	Finish	Money	1987 1988 1989 1990 1992	71 76 72 78 70	75 75 76 71 74	74 78 71 68	70 75 72	290 151 301 220 284	4 2	72.50 75.50 75.25 73.33 71.00	CUT 66 T9 T48	0.00 3,570.00 26,000.00 3,267.34
Year 1976 1977	1st 75 75	2nd 74 79	76	77	Total 302 154	Rounds Played 4 2	Avg Score 75.50 77.00	T38 CUT	Money 780.00 0.00	1987 1988 1989 1990 1992 1993 1995	71 76 72 78 70 69 72	75 75 76 71 74 69 66	74 78 71 68 68 71	70 75	290 151 301 220 284 278 278	4 2 4 3 4 4 4	72.50 75.50 75.25 73.33 71.00 69.50 69.50	CUT 66 T9 T48 T10 T13	0.00 3,570.00 26,000.00 3,267.34 36,400.00 30,033.33
Year 1976 1977 1982 1983	1st 75	2nd 74			Total 302 154 299 300	Rounds Played 4 2 4 4	Avg Score 75.50 77.00 74.75 75.00	T38	Money 780.00 0.00 1,510.00 1,640.00	1987 1988 1989 1990 1992 1993 1995 1997 1999	71 76 72 78 70 69 72 74 70	75 75 76 71 74 69 66 71 68	74 78 71 68 68 71 74 71	70 75 72 72 69 72	290 151 301 220 284 278 278 219 281	4 2 4 3 4 4 4 3 4	72.50 75.50 75.25 73.33 71.00 69.50 69.50 73.00 70.25	CUT 66 T9 T48 T10 T13 T60 T7	0.00 3,570.00 26,000.00 3,267.34 36,400.00 30,033.33 4,104.00 76,818.75
Year 1976 1977 1982 1983 Totals	1st 75 75 78 76	2nd 74 79 71 74	76 77 72	77 73	Total 302 154 299	Rounds Played 4 2 4	Avg Score 75.50 77.00 74.75	T38 CUT T69	Money 780.00 0.00 1,510.00	1987 1988 1989 1990 1992 1993 1995 1997	71 76 72 78 70 69 72 74	75 75 76 71 74 69 66 71	74 78 71 68 68 71 74	70 75 72 72 69	290 151 301 220 284 278 278 219	4 2 4 3 4 4 4 3	72.50 75.50 75.25 73.33 71.00 69.50 69.50 73.00	CUT 66 T9 T48 T10 T13 T60	0.00 3,570.00 26,000.00 3,267.34 36,400.00 30,033.33 4,104.00
Year 1976 1977 1982 1983 Totals	1st 75 75 78 76	2nd 74 79 71 74 R, BR	76 77 72 ENT	77 73 78	Total 302 154 299 300 1055	Rounds Played 4 2 4 4 14 Rounds	Avg Score 75.50 77.00 74.75 75.00 75.36 Avg	T38 CUT T69 T65	Money 780.00 0.00 1,510.00 1,640.00 \$3,930.00	1987 1988 1989 1990 1992 1993 1995 1997 1999 2000	71 76 72 78 70 69 72 74 70	75 75 76 71 74 69 66 71 68	74 78 71 68 68 71 74 71	70 75 72 72 69 72	290 151 301 220 284 278 278 219 281 284	4 2 4 3 4 4 4 3 4	72.50 75.50 75.25 73.33 71.00 69.50 69.50 73.00 70.25 71.00	CUT 66 T9 T48 T10 T13 T60 T7	0.00 3,570.00 26,000.00 3,267.34 36,400.00 30,033.33 4,104.00 76,818.75 34,844.00
Year 1976 1977 1982 1983 Totals GEIBE Year 1997	1st 75 75 78 76 RGE I	2nd 74 79 71 74 R, BR	76 77 72 ENT	77 73 78	Total 302 154 299 300 1055 Total 148	Rounds Played 4 2 4 4 14	Avg Score 75.50 77.00 74.75 75.00 75.36 Avg Score 74.00	T38 CUT T69	Money 780.00 0.00 1,510.00 1,640.00 \$3,930.00	1987 1988 1989 1990 1992 1993 1995 1997 1999 2000	71 76 72 78 70 69 72 74 70	75 75 76 71 74 69 66 71 68	74 78 71 68 68 71 74 71	70 75 72 72 69 72	290 151 301 220 284 278 278 219 281 284	4 2 4 3 4 4 4 3 4	72.50 75.50 75.25 73.33 71.00 69.50 69.50 73.00 70.25 71.00	CUT 66 T9 T48 T10 T13 T60 T7	0.00 3,570.00 26,000.00 3,267.34 36,400.00 30,033.33 4,104.00 76,818.75 34,844.00
Year 1976 1977 1982 1983 Totals GEIBE Year 1997 1998 1999 2000	1st 75 75 78 76 RGE I	2nd 74 79 71 74 R, BR 2nd 76	76 77 72 ENT 3rd	77 73 78 4th	Total 302 154 299 300 1055 Total 148 287 291 290	Rounds Played 4 2 4 4 14 4 4 14 Rounds Played 2 4 4 4 4 4 4 4	Avg Score 75.50 77.00 74.75 75.00 75.36 Avg Score 74.00 71.75 72.75 72.50	T38 CUT T69 T65	Money 780.00 0.00 1,510.00 1,640.00 \$3,930.00 Money 0.00 5,764.00 5,840.00 7,295.00	1987 1988 1989 1990 1992 1993 1995 1997 1999 2000	71 76 72 78 70 69 72 74 70	75 75 76 71 74 69 66 71 68	74 78 71 68 68 71 74 71	70 75 72 72 69 72	290 151 301 220 284 278 278 219 281 284	4 2 4 3 4 4 4 3 4	72.50 75.50 75.25 73.33 71.00 69.50 69.50 73.00 70.25 71.00	CUT 66 T9 T48 T10 T13 T60 T7	0.00 3,570.00 26,000.00 3,267.34 36,400.00 30,033.33 4,104.00 76,818.75 34,844.00
Year 1976 1977 1982 1983 Totals GEIBE Year 1997 1998 1999 2000 Totals	1st 75 78 76 76 RGEI 1st 72 69 72 72	2nd 74 79 71 74 R, BR 2nd 76 70 75 72	76 77 72 EENT 3rd 76 70	77 73 78 4th 72 74	Total 302 154 299 300 1055 Total 148 287 291	Rounds Played 4 2 4 4 14 4 4 14 Rounds Played 2 4 4 4 4 4 4 4	Avg Score 75.50 77.00 74.75 75.00 75.36 Avg Score 74.00 71.75 72.75	T38 CUT T69 T65 Finish CUT T48 T54	Money 780.00 0.00 1,510.00 1,640.00 \$3,930.00 Money 0.00 5,764.00 5,840.00	1987 1988 1989 1990 1992 1993 1995 1997 1999 2000	71 76 72 78 70 69 72 74 70	75 75 76 71 74 69 66 71 68	74 78 71 68 68 71 74 71	70 75 72 72 69 72	290 151 301 220 284 278 278 219 281 284	4 2 4 3 4 4 4 3 4	72.50 75.50 75.25 73.33 71.00 69.50 69.50 73.00 70.25 71.00	CUT 66 T9 T48 T10 T13 T60 T7	0.00 3,570.00 26,000.00 3,267.34 36,400.00 30,033.33 4,104.00 76,818.75 34,844.00
Year 1976 1977 1982 1983 Totals GEIBE Year 1997 1998 1999 2000 Totals GHIM,	1st 75 75 78 76 RGEI 1st 72 69 72 72	2nd 74 79 71 74 R, BR 2nd 76 70 75 72	76 77 72 EENT 3rd 76 70 73	77 73 78 4th 72 74 73	Total 302 154 299 300 1055 Total 148 287 291 290 1016	Rounds Played 4 2 4 4 14 4 4 14 Rounds Played 4 4 14 Rounds Rounds Rounds Rounds	Avg Score 75.50 77.00 74.75 75.00 75.36 Avg Score 74.05 72.75 72.50 72.57	T38 CUT T69 T65 Finish CUT T48 T54 T51	Money 780.00 0.00 1,510.00 1,640.00 \$3,930.00 Money 0.00 5,764.00 5,840.00 7,295.00 \$18,899.00	1987 1988 1989 1990 1992 1993 1995 1997 1999 2000	71 76 72 78 70 69 72 74 70	75 75 76 71 74 69 66 71 68	74 78 71 68 68 71 74 71	70 75 72 72 69 72	290 151 301 220 284 278 278 219 281 284	4 2 4 3 4 4 4 3 4	72.50 75.50 75.25 73.33 71.00 69.50 69.50 73.00 70.25 71.00	CUT 66 T9 T48 T10 T13 T60 T7	0.00 3,570.00 26,000.00 3,267.34 36,400.00 30,033.33 4,104.00 76,818.75 34,844.00
Year 1976 1977 1982 1983 Totals GEIBE Year 1997 1998 1999 2000 Totals	1st 75 75 78 76 RGEI 1st 72 69 72 72	2nd 74 79 71 74 R, BR 2nd 76 70 75 72	76 77 72 EENT 3rd 76 70 73	77 73 78 4th 72 74 73	Total 302 154 299 300 1055 Total 148 287 291 290 1016	Rounds Played 4 4 4 14 Rounds Played 2 4 4 4 4 4 4 4 4 4 4 4 4 4 4 4 4 4 4	Avg Score 75.50 77.00 74.75 75.00 75.36 Avg Score 74.05 72.75 72.50 72.57	T38 CUT T69 T65 Finish CUT T48 T54 T51	Money 780.00 0.00 1,510.00 1,640.00 \$3,930.00 Money 0.00 5,764.00 5,840.00 7,295.00	1987 1988 1989 1990 1992 1993 1995 1997 1999 2000	71 76 72 78 70 69 72 74 70	75 75 76 71 74 69 66 71 68	74 78 71 68 68 71 74 71	70 75 72 72 69 72	290 151 301 220 284 278 278 219 281 284	4 2 4 3 4 4 4 3 4	72.50 75.50 75.25 73.33 71.00 69.50 69.50 73.00 70.25 71.00	CUT 66 T9 T48 T10 T13 T60 T7	0.00 3,570.00 26,000.00 3,267.34 36,400.00 30,033.33 4,104.00 76,818.75 34,844.00

GLOVI	ER, L	UCAS	3			Doundo	Aum			GORD	ON, V	VILL				Doundo	Ava		
Year 2005 2006	1st 67 75	2nd 70 79	3rd 73	4th 68		Rounds Played 4 2	Avg Score 69.50 77.00	T8 CUT	148,500.00 0.00	Year 2023 Totals	1st 78	2nd 71	3rd	4th	Total 149 149	Rounds Played 2 2	74.50	Finish CUT	0.00 \$0.00
2007 2008	74 75	77 69	72	76	151 292	2	75.50	WD CUT T45	0.00 0.00	GORE,	JAS	ON							
2009 2010 2011 2012 2013 2014 2015 2016	76 72 74 78 70 68 70	74 79 68 72 73 72 67	75 76 82 73 72	76 76 73 72 70	150 151 293 150 292 294 280	2 2 4 2 4 4 4 4	73.00 75.00 75.50 73.25 75.00 73.00 73.50 70.00	CUT CUT T46 CUT T69 T68 T33	18,600.00 0.00 0.00 17,577.00 0.00 12,400.00 12,524.00 45,900.00	Year 2006 2007 2008 2015 2016 Totals	1st 77 70 76 76 76 72	2nd 72 70 76 74 67	3rd 71 71	4th 68 73	Total 149 279 152 150 283 1013	Rounds Played 2 4 2 2 4 14	Avg Score 74.50 69.75 76.00 75.00 70.75 72.36	Finish CUT T15 CUT CUT T48	Money 0.00 93,000.00 0.00 21,930.00 \$114,930.00
2017 2018 2019	67 67 72	73 74 72	72 69	78 72 76	290 285 289	4 4 4	72.50 71.25 72.25	T45 T52 T52	26,187.00 20,754.80 21,221.20	GOSSI	ETT, [DAVII)						
2020 2021 2022 2023 Totals	69 72 75 74	72 70 70 70 77	74 72 77	78 76 73	293 290 295 151 4379	4 4 4 2 60	73.25 72.50 73.75 75.50 72.98	T38 T37 T60 CUT	43,245.00 42,315.00 26,640.00 0.00 \$435,864.00	Year 2002 2003 Totals	1st 70 72	2nd 72 74	3rd 69 75	4th 73 74	Total 284 295 579	Rounds Played 4 4 8	Avg Score 71.00 73.75 72.38	Finish T32 T49	Money 22,860.00 12,800.00 \$35,660.00
GOAL	BY, B	ОВ								GOTTE	RUP	, CHF	RIS			Dd.			
Year 1977 Totals	1st 88	2nd 78	3rd	4th	Total 166 166		83.00	Finish CUT	Money 0.00 \$0.00	Year 2023 Totals	1st 77	2nd 73	3rd	4th		Rounds Played 2 2	Avg Score 75.00 75.00	Finish CUT	0.00 \$0.00
GOGE	L, MA	TT								GOVE,	MIKE	Ε				Rounds	Ava		
Year 2000 2002	1st 76 73	2nd 75 73	3rd 71	4th 72	Total 151 289	Rounds Played 2 4	75.50 72.25	Finish CUT T60	0.00 9,720.00	Year 1981 Totals	1st 80	2nd 78	3rd	4th	Total 158 158	Played 2	Avg Score 79.00 79.00	Finish CUT	0.00 \$0.00
2003 Totals	75	79			154 594	2 8	77.00 74.25	CUT	0.00 \$9,720.00	GOYD	OS, P	AUL				Rounds	Avg		
GOGG	IN, M	ATHE	W			Davinda	A			Year 1994	1st 74	2nd 72	3rd 71	4th 78		Played 4		Finish T64	Money 3,165.00
Year 2008 2009 2010 Totals	1st 65 73 73	2nd 72 73 73	3rd 71 70	4th 74 72		4	Avg Score 70.50 72.00 73.00 71.60	Finish T2 T27 CUT	Money 396,000.00 40,800.00 0.00 \$436,800.00	1996 1997 1998 1999 2000 Totals	71 72 74 78 72	77 69 72 73 72	72 70	72	148 213 146 151 286 1239	2 3 2 2 4 17	74.00 71.00 73.00 75.50 71.50	CUT T26 CUT CUT T33	0.00 13,775.00 0.00 0.00 16,378.00 \$33,318.00
GOME	Z, FA	BIAN				Rounds	Avg			GRACI	E. BR	AND	EN						
Year 2013 2016 2017 Totals	1st 76 73 73	2nd 68 78 75	3rd 77	4th 78		Played		Finish T69 CUT CUT	Money 12,462.00 0.00 0.00 \$12,462.00	Year 2012 2013 2014 2018	74 74 78 77 69		3rd 75	4th 70	Total 291 153 151 285	Rounds Played 4 2 2 4	Avg Score 72.75 76.50 75.50 71.25	Finish T25 CUT CUT T52	Money 40,776.93 0.00 0.00 20,754.80
GONZ	ALES	, ANI	ORES	3		D	4			2019 2020	75 74	72 75			147 149	2 2	73.50 74.50	CUT	0.00
Year 2015 Totals	1st 73	2nd 72	3rd	4th		Rounds Played 2 2	Avg Score 72.50 72.50	Finish CUT	Money 0.00 \$0.00	2021 Totals GRAD	68 Y WA	72 YNF	67	71	278 1454	20 20	69.50 72.70	4	455,700.00 \$517,231.73
GONZ	ALEZ	, ERN	NE							Year	1st	2nd	3rd	4th	Total	Rounds Played	Avg Score	Finish	Money
Year 1987 Totals	1st 75	2nd 70	3rd 72	4th 77		Rounds Played 4		Finish 68	Money 2,530.00 \$2,530.00	1989 1990 1992 1993 1994	73 81 72 74	73 78 73 72	70 69 70	75 70 81	291 159 284 146 294	4 2 4 2 4	72.75 79.50 71.00 73.00	T30 CUT T48 CUT	7,367.50 0.00 3,267.33 0.00
GOOC	H, TA	LOR				Rounds	Avg			1995 1996	73 69 75	70 71 71	72 69	74 76	286 291	4 4	73.50 71.50 72.75	T60 T53 T56	3,255.00 3,898.66 3,960.00
Year 2019	1st 76	2nd 76	3rd	4th		Played 2	Score 76.00	Finish CUT	Money 0.00	1998 1999	76 71	74 74	73	74	150 292	2	75.00 73.00	CUT 58	0.00 5,712.00
2020 2021 Totals	78 74	70 71	71	71	148 287 587	2	74.00 71.75 73.38	CUT	0.00 110,670.00 \$110,670.00	Totals					2193	30	73.10		\$27,460.49
GOOD	, DAV	'ID				Rounds	Avg												
Year 1978 Totals	1st 81	2nd 80	3rd	4th		Played 2		Finish CUT	Money 0.00 \$0.00										
GOOS	EN, R	ETIE	F			Rounds	Avg												
Year 2003 2004 2006 2015 2017 Totals	1st 67 70 74 70 77	2nd 67 72 72 71 72	3rd 74 69 75 71	4th 73 71 75 72	Total 281 282 296 284 149 1292	Played 4 4 4 2		Finish T7 T8 T62 T31 CUT	Money 161,250.00 152,250.00 12,247.50 36,766.00 0.00 \$362,513.50										

GRAH	AM, C	AVID)							GREE	N, RIC	CHAR	D						
Year 1976 1977 1978 1979	1st 78 74 78 73	2nd 72 70 69 76	3rd 79 68 72 76	4th 71 80 73 75		Rounds Played 4 4 4 4	Avg Score 75.00 73.00 73.00 75.00	Finish T32 T13 T10 T30	Money 1,183.34 3,936.50 5,300.00 1,821.50	Year 2005 2008 Totals	1st 67 72	2nd 72 75	3rd 69 77	4th 70 71		Rounds Played 4 4 8	Avg Score 69.50 73.75 71.63	Finish T8 T46	Money 148,500.00 16,045.72 \$164,545.72
1980 1981	73 81	67 75	70	70	280 156	4	70.00 78.00	1 CUT	54,000.00 0.00	GREG	ORY,	sco ⁻	ΙΤ			Rounds	Avg		
1982 1983 1984 1985	77 72 71 73	74 67 76 70	69 72 76	74 74 80	151 282 293 299	2 4 4 4	75.50 70.50 73.25 74.75	CUT T2 T32 T54	0.00 35,200.00 3,394.00 1,637.75	Year 2017 Totals	1st 76	2nd 72	3rd	4th		Played 2	74.00 74.00	Finish CUT	Money (A) \$0.00
1986 1987	73 68	73 73	75 74	72 72	293 287	4	73.25 71.75	T67 T46	1,512.00 3,021.43	GRIFF	IN, BI	ΕN				Rounds	Avg		
1988 1989 1990 1991	75 81 80 79	77 78 80 75			152 159 160 154	2 2 2 2	76.00 79.50 80.00 77.00	CUT CUT CUT	0.00 0.00 0.00 0.00	Year 2023 Totals	1st 72	2nd 76	3rd	4th	Total 148 148	Played 2	74.00 74.00	Finish CUT	0.00 \$0.00
1992 1993 1994	79 79 81	76 73 77			155 152 158	2 2 2	77.50 76.00 79.00	CUT CUT CUT	0.00 0.00 0.00	GRIFF	IN, L	ANTO)			Rounds	Avg		
1995 Totals	73	72	78	79	302 4617	4 62	75.50 74.47	76	3,196.00 \$114,202.52	Year 2020	1st 72	2nd 73	3rd 76	4th 74		Played 4	Score 73.75	Finish T44	Money 30,225.00
GRAH	AM. I	OU				-			¥ · · · ·,======	2021 2022	76 74	71 72	76	71	147 293	2 4	73.50 71.25	CUT T51	0.00 29,760.00
Year 1976	1st 72	2nd 74	3rd 73	4th 72		Rounds Played 4	Avg Score 72.75	Finish T6	Money 6,880.00	2023 Totals	73	74	78	76	301 1036	4 14	75.25 73.50	64	43,400.00 \$103,385.00
1977 1978	77 71	70 75	70 71	70 82	287 299	4	71.75 74.75	4 T46	10,575.00 910.00	GRIFF	IN, M	ATTH	EW			Rounds	Avg		
1979 1980 1981 1982	79 79 72 70	76 73 75 74	78 73 73	72 74 72	305 152 294 289	4 2 4 4	76.25 76.00 73.50 72.25	T54 CUT T28 T27	1,080.00 0.00 2,661.50 2,641.86	Year 2017 Totals	1st 75	2nd 71	3rd 78	4th 82		Played 4 4	76.50 76.50	Finish 76	Money 16,356.00 \$16,356.00
1983 1984	75 71	77 78	76	77	152 302	2 4	76.00 75.50	CUT T68	0.00 1,515.00	GRILL	O, EN	IILIA	NO			Rounds	Avg		
1985 1986 Totals	72 70	75 75	75 81	80 74	302 300 2973	4 4 40	75.50 75.00 74.33	T64 76	1,550.00 1,500.00 \$29,313.36	Year 2016 2017 2018	1st 67 71 72	2nd 66 68 69	3rd 70 73 68	4th 74 77 70	Total 277 289 279	Played 4 4 4	Score 69.25 72.25 69.75	Finish T11 T40 T23	Money 158,666.66 33,930.00 76,985.00
GREE	N, HU	BER	Γ		1	Rounds	Avg			2019 2020	69 79	68 75	71	71	279 154	4 2	69.75 77.00	T9 CUT	236,600.00
Year 1976 1977 1978 1979	1st 69 71 71 75	2nd 72 71 74 77	79 72 76 72	4th 75 69 76 72	Total 295 283 297 296	Played 4 4 4 4	73.75 70.75 74.25 74.00	Finish T15 2 T36 T12	Money 3,200.00 25,650.00 1,203.00 6,075.00	2021 2022 2023 Totals	71 71 71	78 73 73	70 73	75 76	149 289 293 2009	2 4 4 28	74.50 72.25 73.25 71.75	CUT T32 T48	0.00 68,520.00 52,600.00 \$627,301.66
1980 1981	71 76	68 75	74 76	74 78	287 305	4	71.75 76.25	T16 T66	4,650.00 1,545.00	GRIMI	ИER,	WILL				Rounds	Ava		
1983 1984 1985 1986	79 72 72 72	71 74 74 71	75 75 69 74	74 79 76 75	299 300 291 292	4 4 4 4	74.75 75.00 72.75 73.00	64 T63 T18 T65	1,660.00 1,565.00 7,390.00 1,550.00	Year 2019 Totals	1st 75	2nd 77	3rd	4th		Played 2	Avg Score 76.00 76.00	Finish CUT	Money (A) \$0.00
1987 1988	69 76	73 82	77	80	299 158	4	74.75 79.00	76 CUT	2,500.00 0.00	GROH	, GAF	RY				Dd.			
1989 1990 1991 1992 1993	79 77 74 77 75	80 75 77 76 74	78		159 230 151 153 149	2 3 2 2 2	79.50 76.67 75.50 76.50 74.50	CUT T59 CUT CUT CUT	0.00 2,180.00 0.00 0.00 0.00	Year 1976 1978 Totals	1st 78 78	2nd 74 68	3rd 76 76	4th 73 77	Total 301 299 600	Rounds Played 4 4 8	Avg Score 75.25 74.75 75.00	Finish T35 T46	Money 1,030.00 910.00 \$1,940.00
1995 Totals	71	74	71	71	287 4531	4 61	71.75 74.28	T59	3,740.00 \$62,908.00	GRON	BERG	, MA	THIA	S		Dd.			
GREE	N, KE	N								Year 2004	1st 80	2nd 71	3rd	4th	Total 151	Rounds Played 2	Avg Score 75.50	Finish CUT	Money 0.00
Year	1st	2nd	3rd	4th	Total	Rounds Played	Score	Finish		2007 Totals	74	73			147 298	2 4	73.50 74.50	CUT	0.00 \$0.00
1983 1986 1987	77 74 69	76 71 74	75 68	75 68	153 295 279	2 4 4	76.50 73.75 69.75	CUT T72 T14	0.00 1,500.00 14.950.00	GUAN	TIAN	JI AN	G						*****
1988 1989	77 74	81 77	00	00	158 151	2 2	79.00 75.50	CUT	0.00	Year	-			4th		Rounds Played	Avg Score	Finish	Money
1990 1991 1992 Totals	82 70 70	72 72	77 71	73 69	82 292 282 1692	1 4 4 23	82.00 73.00 70.50	WD T58 T35	0.00 2,652.00 6,137.86 \$25,239.86	2013 Totals	72	79			151 151	2	75.50 75.50		\$0.00
GREEN	J NA	ТНАМ	ı		1032	25	10.01		Ψ20,233.00	GUMP Year			3rd	/th		Rounds Played	Avg	Einich	Money
Year 2006 2007	1st 74 73	2nd 72 70	3rd 78 71	74 71	Total 298 285	4	74.50 71.25	T68 T41	11,500.00 22,800.00	1997 1999 2000 Totals	71 75 79	69 74 73	74	701	214 149 152 515	3 2 2	71.33 74.50 76.00 73.57	T32 CUT CUT	10,513.33 0.00 0.00 \$10,513.33
2008 2010 Totals	75 72	71 72	73 67	71 76	290 287 1160		72.50 71.75 72.50	T20 T41	65,000.00 21,600.00 \$120,900.00	GUTH	RIE, L	UKE				Daumale	A		
						.,				Year 2013 2014 Totals	1st 72 75	2nd 74 69		4th 74 70	Total 292 280 572	4	Avg Score 73.00 70.00 71.50	Finish T50 T8	Money 15,252.00 167,400.00 \$182,652.00

HAAS,	BILL					Rounds	Avg			HA	GY,	BRA	NDO	N			Rounds	Avg		
Year 2005 2006 2008	1st 70 78 74	2nd 76 72 72	3rd 66 69	80 77	Total 292 150 292	Played 4 2 4		Finish T67 CUT T30	Money 11,055.00 0.00 34,133.33	20	22	1st 76 77	2nd 70 78	3rd 77	4th 70	Total 293 155 448	Played 4 2 6	73.25 77.50 74.67	Finish T50 CUT	Money 23,343.00 0.00 \$23,343.00
2009 2010	74 73 71	72 70	77 71	76 73 72	299 287	4	74.75 71.75	T69 T41	12,120.00 21,600.00	НА	HN.	JAM	FS							
2011 2012 2013 2014 2015 2016 2017 2018 2019 Totals	71 73 68 73 70 70 73 70 76	71 75 67 67 71 73 69 69 72	74 76 72 71 71 72	72 71 68 69 73 75	288 148 282 280 281 143 286 286 148 3462	4 2 4 4 2 4 4 2 48	72.00 74.00 70.50 70.00 70.25 71.50 71.50 74.00 72.13	T45 CUT T4 T8 T18 CUT T25 T57 CUT	17,732.00 0.00 272,800.00 167,400.00 78,120.00 0.00 66,410.00 19,758.00 0.00 \$701,128.33	Y €	ar 13 15 17 18 21	1st 75 71 74 78 73	2nd 77 70 72 67 74	3rd 73 65	4th 74 69	Total 152 288 280 145 147 1012	Rounds Played 2 4 4 2 2 2 14	Avg Score 76.00 72.00 70.00 72.50 73.50 72.29	Finish CUT T52 T6 CUT CUT	Money 0.00 14,458.40 281,662.50 0.00 0.00 \$296,120.90
HAAS,	ним	TER			0.02				4.0. , .20.00	HA	HN,	JOH					Rounds	Avg		
Year	1st	2nd 85	3rd	4th	Total 160	Rounds Played 2	Avg Score 80.00	Finish CUT	Money		ar 16 als	1st 73	2nd 75	3rd	4th	148 148	Played 2 2	74.00 74.00	Finish CUT	0.00 \$0.00
2000 2011 Totals	75 77	74			151 311	2 4	75.50 77.75	CUT	0.00 0.00 \$0.00			ANTO	N							
HAAS,	JAY					Rounds	Avg				ar 08	1st 71	2nd 79	3rd 83	4th 78	Total 311	Rounds Played 4	Avg Score 77.75	Finish 76	Money 11,280.00
Year 1978	1st 71	2nd 76	3rd 73	4th 72	Total 292	Played 4	Score 73.00	Finish T10	Money 5,300.00	Tota	als					311	4	77.75		\$11,280.00
1979 1980 1981	73 75 75	78 68 74	73 71 74	71 71 75	295 285 298	4 4 4	73.75 71.25 74.50	T10 T8 T46	7,800.00 7,800.00 1,830.00		,	KEVI		2-4	441-	Tatal	Rounds	Avg	Finish	Manau
1982 1983 1984	70 72 72	72 68 78	70 73 73	75 73 72 71	285 285 294	4 4	71.25 71.25 73.50	T8 T7 T36	10,150.00 12,900.00 2,753.43		ar 06 als	1st 79	2nd 79	3rd	4th	158 158	Played 2 2	79.00 79.00	Finish CUT	0.00 \$0.00
1985 1986	73 70	75 69	75 68	79 75	302 282	4 4	75.50 70.50	T64 T17	1,550.00 7,908.34	НА	LLE	BERG	, GAI	RY			D d.	A		
1987 1988 1989 1990 1991 1992 1993 1994 1995 1996 1997 1998 1999	71 72 81 77 73 71 67 72 72 70 74 69 72	74 75 71 78 75 72 70 70 72 70 68 76	70 69 76 71 73 72 74 66 71 70 67 72	71 67 76 70 68 68 65 76 70 74	286 283 152 231 295 286 277 284 275 287 212 282 287	4 4 2 3 4 4 4 4 4 4 4 4 4 4 4 4 4 4 4 4	71.50 70.75 76.00 77.00 73.75 71.50 69.25 71.00 68.75 71.75 70.67 70.50 71.75	T39 T6 CUT T64 T64 T60 T4 T19 T5 T30 T21 T23 T35	3,980.00 26,880.84 0.00 2,090.00 2,544.00 2,808.00 50,750.00 18,180.00 10,240.00 19,760.00 19,580.00 11,777.37	19 19 19 19 19	83 84 85 88 92 93 94	1st 74 70 76 71 80 76 70 77	2nd 72 71 74 76 82 70 72 66 73	3rd 74 77 70 74 73 68	4th 88 70 74 81 75 71		Rounds Played 4 4 4 4 2 2 4 4 2 30	Avg Score 77.00 72.00 73.50 75.50 81.00 73.00 72.50 70.50 74.00 74.00	Finish	Money 1,500.00 5,060.00 2,753.43 1,550.00 0.00 3,136.00 34,500.00 0.00 \$48,499.43
2000 2001	75 68	70 76	69 72	69 69	283 285	4	70.75 71.25	T17 T20	46,500.00 47,765.00	НА	LLD	ORS	ON, I	DAN						
2002 2003 2004 2005 2006 Totals	74 75 70 69 72	73 69 72 70 71	71 69 71 72	73 71 73 73	147 288 282 283 288 7911	2 4 4 4 110	73.50 72.00 70.50 70.75 72.00 71.92	CUT T21 T8 T21 T29	0.00 56,000.00 152,250.00 61,600.00 39,962.50 \$688,289.48	19 19 19 19 19	82 83 85	1st 73 70 74 72 74	2nd 71 70 75 72 69 71	3rd 68 74 68 76 73 70	4th 72 74 73 72 77 79	284 288 290 292 293	Rounds Played 4 4 4 4 4	Avg Score 71.00 72.00 72.50 73.00 73.25 71.25	Finish T6 T7 T34 T37 T31 T29	Money 10,425.00 10,185.00 2,275.00 2,370.00 3,833.33
HADLE Year		1ESS 2nd		4th		Rounds Played	Avg Score	Finish	Money	19 19 19	87	65 77 75	75 72	70	79	285 152 290	4 2 4	76.00 72.50	CUT T48	3,628.00 0.00 3,016.00
2014 2015 2018 2019 Totals	74 74 74 73 73	75 66 70 75	73 71	74 69	149 287 283 148 867	2 4 4	74.50 71.75 70.75 74.00 72.25	CUT T49 T40 CUT	0.00 15,665.33 35,600.00 0.00 \$51,265.33	Tota HA	als	ET, JIN		3rd	4th	2174	30 Rounds Played	72.47 Avg Score	Finish	\$35,732.33 Money
HADW	IN, AI	DAM								19 19	87 88	76 69	74 79	71	75	150 294	2 4	75.00 73.50	CUT T53	0.00 2,784.00
Year 2015 2016 2017	1st 72 70 78	2nd 68 66 74	3rd 71 67	4th 78 74		Rounds Played 4 4 2	Avg Score 72.25 69.25 76.00	Finish T57 T11 CUT	Money 13,826.00 158,666.66 0.00	19 19 19 Tot :	89 91 92	81 72 74	69 72 70	73 75 70	71 75 71	294 294 285 1317	4 4 4 18	73.50 73.50 71.25 73.17	T45 63 T54	4,265.00 2,568.00 2,951.00 \$12,568.00
2018 2019	74 72	70 73 70	73	MDF 71	217 289 297	3 4	72.33 72.25 74.25	T74 T52	16,732.00 21,221.20	НА	MIL	TON,	TOD	D			Rounds	Aum		
2020 2021 2022 2023 Totals	76 74 76 69	70 73 68 79	70 70	81 72	297 147 286 148 2102	4 2 4 2 29	74.25 73.50 71.50 74.00 72.48	T54 CUT T18 CUT	21,762.00 0.00 142,800.00 0.00 \$375,007.86	19 20 20	92 04 05	1st 77 69 69	2nd 70 70 78	3rd 73	4th 76	Total 147 288 147	Played 2 4 2	73.50 72.00 73.50	Finish CUT T33 CUT	Money 0.00 27,150.00 0.00
HAGAV	VA, Y	UTAI	K A			_				20 20 20	07	75 75 70	75 71 76	75 74	70 73	150 291 293	2 4 4	75.00 72.75 73.25	CUT 66 T39	0.00 12,480.00 24,000.00
Year 1982 Totals	1st 74	2nd 74	3rd 72	4th 75		Rounds Played 4 4	Avg Score 73.75 73.75	Finish T58	Money 1,611.50 \$1,611.50	20	09 11	73 74	78 76	. 7	. 0	151 150 1617	2 2 22	75.50 75.00 73.50	CUT	0.00 0.00 \$63,630.00

HAMMOND, DONNIE	HART, DUDLEY	
None None	1999 73 72 72 70 287 4 71.75 T35 11,777 2003 69 72 76 79 296 4 74.00 51 12,300	00 00 00 38 00 00 00 33
HANCOCK, PHIL	Rounds Avg Year 1st 2nd 3rd 4th Total Played Score Finish Mor	ey
Rounds Avg	1992 72 69 74 71 286 4 71.50 T60 2,808 Totals 286 4 71.50 \$2,808	
1979 78 79 75 72 304 4 76.00 T47 1,151.43 1981 80 74 154 2 77.00 CUT 0.00	HATALSKY, MORRIS Rounds Avg	
1984 77 75 152 2 76.00 CUT 0.00 Totals 763 10 76.30 \$1,151.43	Year 1st 2nd 3rd 4th Total Played Score Finish Mor 1978 74 68 75 72 289 4 72.25 T7 7,686	50
HANSON, PETER Rounds Avg	1979 76 74 78 77 305 4 76.25 T54 1,080 1980 74 75 75 71 295 4 73.75 T53 1,630 1982 73 78 151 2 75.50 CUT 0	
Year 1st 2nd 3rd 4th Total Played Score Finish Money 2010 71 71 74 71 287 4 71.75 T41 21,600.00 Totals 287 4 71.75 \$21,600.00	1983 84 74 158 2 79.00 CUT 0 1984 76 78 154 2 77.00 CUT 0 1985 74 76 70 76 296 4 74.00 T41 2,500	00 00
HARDY, NICK Rounds Avg	1989 71 77 72 80 300 4 75.00 T64 3,600 1991 73 74 75 76 298 4 74.50 72 2,400	00 00
Year 1st 2nd 3rd 4th Total Played Score Finish Money 2023 74 75 149 2 74.50 CUT 0.00 Totals 149 2 74.50 \$0.00	Totals 2397 32 74.91 \$18,896 HATTON, TYRELL Rounds Avg	50
HARKINS, BRANDON Rounds Avg	Year 1st 2nd 3rd 4th Total Played Score Finish Mor 2019 71 72 72 70 285 4 71.25 T33 50,278	ey 50
Year 1st 2nd 3rd 4th Total Played Score Finish Money 2018 79 70 149 2 74.50 CUT 0.00 Totals 149 2 74.50 \$0.00 \$0.00	2023 71 71 73 72 287 4 71.75 T12 410,000 Totals 572 8 71.50 \$460,278	00
HARMAN, BRIAN Rounds Ava	HAYES, DALE Rounds Avg Year 1st 2nd 3rd 4th Total Played Score Finish Mor	ev
Year 1st 2nd 3rd 4th Total Played Score Finish Money 2012 77 82 159 2 79.50 CUT 0.00 2013 74 77 151 2 75.50 CUT 0.00	1977 77 75 75 78 305 4 76.25 70 756 Totals 305 4 76.25 \$756	50
2014 74 74 148 2 74.00 CUT 0.00	HAYES, J.P.	ev
2016 68 70 69 73 280 4 70.00 T33 45,900.00 2017 76 76 152 2 76.00 CUT 0.00	Rounds Avg Year 1st 2nd 3rd 4th Total Played Score Finish Mor	
2017 76 76 152 2 76.00 CUT 0.00 2019 71 69 71 73 284 4 71.00 T27 63,245.00 2020 74 75 149 2 74.50 CUT 0.00	Year 1st 2nd 3rd 4th Total Played Score Finish Mor 1999 71 68 73 71 283 4 70.75 T14 43.350 2000 74 66 71 69 280 4 70.00 T10 80,600	00 00
2017 76 76 152 2 76.00 CUT 0.00 2019 71 69 71 73 284 4 71.00 T27 63,245.00	Year 1st 2nd 3rd 4th Total Played Score Finish Mor 1999 71 68 73 71 283 4 70.75 T14 43,350 2001 74 66 71 69 280 4 70.00 T10 80,600 2001 71 76 74 71 292 4 73.00 T49 10,229 2003 73 72 73 74 292 4 73.00 T34 25,250 2010 72 70 72 76 290 4 72.50 T55 13,560	00 00 50 00
2017 76 76 152 2 76.00 CUT 0.00 2019 71 69 71 73 284 4 71.00 T27 63.245.00 2020 74 75 149 2 74.50 CUT 0.00 2022 73 70 71 72 286 4 71.50 T18 142,800.00 2023 77 74 151 2 75.50 CUT 0.00 Totals 1760 24 73.33 \$251,945.00	Year 1st 2nd 3rd 4th Total Played Score Finish Mor 1999 71 68 73 71 283 4 70.05 714 43,350 2000 74 66 71 69 280 4 70.00 710 80,600 2001 71 76 74 71 292 4 73.00 734 25,250 2010 72 70 72 76 290 4 72.50 755 13,560 Totals 74 74 74 74 72 76 290 4 72.50 755 13,560	00 00 50 00 00
2017 76 76 152 2 76.00 CUT 0.00 2019 71 69 71 73 284 4 71.00 T27 63.245.00 2020 74 75 149 2 74.50 CUT 0.00 2022 73 70 71 72 286 4 71.50 T18 142,800.00 2023 77 74 151 2 75.50 CUT 0.00 Totals 1760 24 73.33 \$251,945.00 HARRINGTON, PADRAIG Year 1st 2nd 3rd 4th Total Played Score Finish Money	Year 1st 2nd 3rd 4th Total Played Score Finish Mor 1999 71 68 73 71 283 4 70.05 714 43,350 2000 74 66 71 69 280 4 70.00 710 80,600 2001 71 76 74 71 292 4 73.00 734 25,250 2010 72 70 72 76 290 4 72.50 755 13,560 Totals HAYES, MARK Rounds Avg	00 00 50 00 00 50
2017 76 76 152 2 76.00 CUT 0.00	Year 1st 2nd 3rd 4th Total Played Score Finish Mor 1999 71 68 73 71 283 4 70.05 T14 43,350 2000 74 66 71 69 280 4 70.00 T10 80,600 2001 71 76 74 71 292 4 73.00 T34 25,250 2010 72 70 72 76 290 4 72.50 T55 13,560 Totals RAYES, MARK Year 1st 2nd 4th Total Played Score Finish Mor 1976 75 82 72 77 306 4 76.50 T55 \$172,989	00 00 50 00 00 50 60 00 00
2017 76 76 152 2 76.00 CUT 0.00 2019 71 69 71 73 284 4 71.00 T27 63.245.00 2020 74 75 149 2 74.50 CUT 0.00 2022 73 70 71 72 286 4 71.50 T18 142,800.00 2023 77 74 151 2 75.50 CUT 0.00 Totals 1760 24 73.33 \$251,945.00 HARRINGTON, PADRAIG Year 1st 2nd 3rd 4th Total Played Score Finish Money 2003 70 71 73 72 286 4 71.50 T13 91,000.00 2004 71 74 74 70 289 4 72.25 T40 19,000.00 2004 71 74 74 70 289 4 72.25 T40 19,000.00 2009 75 77 152 2 76.00 CUT 0.00 2017 71 71 72 73 287 4 71.75 T31 52,743.75 2021 78 77 155 2 77.50 CUT 0.00	Year 1st 2nd 3rd 4th Total Played Score Finish Mor 1999 71 68 73 71 283 4 70.00 T10 80,600 2000 74 66 71 69 280 4 70.00 T10 80,600 2001 73 76 74 71 292 4 73.00 T39 10,229 2010 72 70 72 76 290 4 72.50 T55 13,560 Totals RAYES, MARK Rounds Avg Finish Mor 1976 75 82 72 77 306 200 4 72.50 75.5 \$172,989 HAYES, MARK Rounds Rounds Avg Finish Mor 1976 75 82 72 77 306 4 76.50 T55	00 00 50 00 00 50 6 6 9 00 00 00 00
2017 76 76 152 2 76.00 CUT 0.00	Year 1st 2nd 3rd 4th Total Played Score Finish Finish Mor 1999 71 68 73 71 283 4 70.05 T14 43,350 2000 74 66 71 69 280 4 70.00 T10 80,600 2001 71 76 74 71 292 4 73.00 T34 25,250 2010 72 70 72 76 290 4 72.50 T55 13,560 Totals Rounds Avg Year 1st 2nd 3rd 4th Total Played Score Finish Mor 1976 75 82 72 77 306 4 76.50 T55 13,560 1976 75 82 72 77 306 4 76.50 5175 430 1978 70	00 00 50 00 50 00 50 ey 00 00 00 00 00 00 00 00 00 00 00 00 00
2017 76 76 152 2 76.00 CUT 0.00	Year 1st 2nd 3rd 4th Total Played Score Finish Finish Mor 1999 71 68 73 71 283 4 70.05 T14 43,350 2000 74 66 71 69 280 4 70.00 T10 80,600 2001 73 72 73 74 292 4 73.00 T39 10,229 2010 72 70 72 76 290 4 72.50 T55 13,560 Totals Rounds Avg 1976 75 73 4th Total Played Score Finish Mor 1976 75 82 72 77 306 4 76.50 Finish Mor 1976 75 78 293 4 73.25 715 430 1980 72 77 72 75	00 00 50 00 00 50 ey 00 00 00 00 00 00 00 00 00 00 00 00 00
2017 76 76 152 2 76.00 CUT 0.00	Year 1st 2nd 3rd 4th Total Played Score Finish Finish Mor 1999 71 68 73 71 283 4 70.00 T10 80,600 2000 74 66 71 69 280 4 70.00 T10 80,600 2001 73 72 73 74 292 4 73.00 T39 10,229 2010 72 70 72 76 290 4 72.50 T55 13,560 Totals RAYES, MARK Rounds Avg Finish Mor 1976 75 82 72 77 306 4 76.50 T55 13,560 1976 75 82 72 77 306 4 76.50 T15 430 1976 75 82 72 77 306 4 76.50 <td< td=""><td>00 00 50 00 00 50 ey 00 00 00 00 00 00 00 00 00 00 00 00 00</br></td></td<>	00 00 50
2017	Year 1st 2nd 3rd 4th Total Played Score Finish 1,075 Mor 1999 71 68 73 71 283 4 70.00 T10 80,600 2001 74 66 71 69 280 4 70.00 T19 80,600 2001 72 70 72 76 292 4 73.00 T39 10,229 2010 72 70 72 76 290 4 72.50 T55 13,560 Totals Rounds Avg Finish Mor HAYES, MARK Rounds Avg Finish Mor Totals Rounds Avg Finish Mor 1976 5 82 72 74 70 78 72 73 293 4 73.25 T15 430 198 1	00 00 50 00 00 50 ey 00 00 00 00 00 00 00 00 00 00 00 00 00
2017	Year	00 00 50 00 00 50 ey 00 00 00 00 00 00 00 00 00 00 00 00 00
2017	Year 1st 2nd 3rd 4th Total Played Score Finish Finish Mor 1999 71 68 73 71 283 4 70.05 T14 43,350 2000 74 66 71 69 280 4 70.00 T19 80,600 2001 72 70 72 76 290 4 73.00 T39 10,229 2010 72 70 72 76 290 4 72.50 T55 13,560 Totals RAY Year 1st 2nd 3rd 4th Total Played Score Finish Mor 1976 75 82 72 77 306 AV 75.00 75 430 1978 70 78 72 77 306 AV 75.00 CUT 0 1979 76 83	00 00 50 000 50 ey 000 000 000 000 000 000 000 000 000 0
2017	Year 1st 2nd 3rd 4th Total Played Score Finish Finish Mor 1999 71 68 73 71 283 4 70.05 T14 43,350 2000 74 66 71 69 280 4 70.00 T19 80,600 2001 72 70 72 76 290 4 73.00 T39 10,229 2010 72 70 72 76 290 4 72.50 T55 13,560 Totals RAY Year 1st 2nd 3rd 4th Total Played Score Finish Mor 1976 75 82 72 77 306 AV 75.00 75 430 1978 70 78 72 77 306 AV 75.00 CUT 0 1979 76 83	00 00 50 00 50 ey 00 00 00 00 00 00 00 00 00 00 00 00 00
2017	Year 1st 2nd 3rd 4th Total Played Score Finish Mor 1999 71 68 73 71 283 4 70.05 T14 43,350 2000 74 66 71 69 280 4 70.00 T10 80,600 2001 72 70 72 76 290 4 73.00 T39 10,229 2010 72 70 72 76 290 4 73.00 T35 13,560 Totals RAY Year 1st 2nd 3rd 4th Total Played Score Finish Mor 1976 75 82 72 77 306 4 75.50 T55 430 1978 70 78 72 77 306 4 73.25 T15 3,750 1979 76 83	00 00 00 50 00 00 50 ey 00 00 00 00 00 00 00 00 00 00 00 00 00
2017	Year 1st 2nd 3rd 4th Total Played Score Finish Mor 1999 71 68 73 71 283 4 70.05 T14 43,350 2000 74 66 71 69 280 4 70.00 T10 80,600 2001 71 76 74 71 292 4 73.00 T34 25,250 2010 72 70 72 76 290 4 72.50 T55 13,560 Totals Rounds Avg St72 77 70 80 4 76.50 755 13,560 1976 75 82 72 77 306 4 76.50 755 13,560 1976 75 82 72 77 306 4 76.50 76.50 155 3,750 432 72.93 4 73.25 155 <t< td=""><td>00 00 00 50 00 00 50 ey 00 00 00 00 00 00 00 00 00 00 00 00 00</td></t<>	00 00 00 50 00 00 50 ey 00 00 00 00 00 00 00 00 00 00 00 00 00

HEAR	N, DA	VID				D d .	A			1	HERM	AN, J	IM				D	4		
Year 2012 2013 2014 2015 2016 2017 Totals	1st 70 71 71 70 66 74	2nd 75 71 73 75 73 74	3rd 70 74 69 72	4th 76 71 71 68	Total 291 287 284 145 279 148 1434	Rounds Played 4 4 4 2 4 2 2 20	Avg Score 72.75 71.75 71.00 72.50 69.75 74.00 71.70	Finish T25 T21 T28 CUT T27 CUT	Money 40,776.92 58,202.50 38,646.67 0.00 59,075.00 0.00 \$196,701.09		Year 2015 2016 2017 2020 2021 Totals	1st 70 72 70 73 72	2nd 72 71 74 77 68	3rd 68 67 72	4th 76 73 76	Total 286 143 284 150 288 1151	Rounds Played 4 2 4 2 4 16	Avg Score 71.50 71.50 71.00 75.00 72.00 71.94	Finish T40 CUT T19 CUT T26	Money 21,727.55 0.00 113,100.00 0.00 67,890.00 \$202,717.55
HEATH	I, SKI	EETE	R								HERRO	-					Rounds	Avg	-	
Year 1982 Totals	1st 73	2nd 76	3rd 71	4th 72		Rounds Played 4 4	Avg Score 73.00 73.00	Finish T46	Money 1,850.00 \$1,850.00		Year 1996 1997 1998 1999	1st 73 66 72 71	2nd 69 72 72 73	75 70 67 72	4th 74 68 71	291 208 279 287	Played 4 3 4 4	72.75 69.33 69.75 71.75	Finish T56 T8 T7 T35	Money 3,960.00 57,000.00 66,275.00 11,777.37
HEINE	N, MI	KE									2000 2001	74 74	71 74	75	69	289 148	4 2	72.25 74.00	T45 CUT	8,866.00 0.00
Year 1994 1995 1996 Totals	1st 71 73 74	2nd 73 73 73	3rd 76 70	4th 66 70	Total 286 146 287 719	Rounds Played 4 2 4 10	Avg Score 71.50 73.00 71.75 71.90	Finish T26 CUT T30	Money 11,325.00 0.00 10,240.00 \$21,565.00		2002 2003 2004 2005 2006 2007 2009	74 72 76 68 70 66 75	69 68 71 70 71 73 73	71 77 66 79 81 69 76	72 72 72 71 76 71 72	286 289 285 288 298 279 296	4 4 4 4 4 4	71.50 72.25 71.25 72.00 74.50 69.75 74.00	T45 T24 T19 T45 T68 T15 T63	13,545.00 44,000.00 65,887.50 15,415.72 11,500.00 93,000.00 12,660.00
HENKE	E, NO	LAN				Rounds	Avg				2010 2011	71 74	73 73	74	72	290 147	4 2	72.50 73.50	T55 CUT	13,560.00
Year 1991	1st 71	2nd 72	3rd 74	4th 70	287	Played 4	Score 71.75	Finish T29	Money 7,465.72		Totals	14 14				3960	55	72.00		\$417,446.59
1992 1993 1994	65 77	69 76	71	70	275 153 292	4 2 4	68.75 76.50	T5 WD T54	49,400.00 0.00		HICKO				441-		Rounds	Avg	Finish	Manan
1995 1996 1999	72 75 76 76	71 70 71 80	73 73 72	76 78 76	296 295 156	4 4 2	73.00 74.00 73.75 78.00	75 T71 CUT	3,435.00 3,230.00 3,546.00 0.00		Year 2022 Totals	1st 75	2nd 71	3rd 76	4th 74	295 295	Played 4 4	73.75 73.75	Finish T64	Money 25,800.00 \$25,800.00
Totals	DI				1754	24	73.08		\$67,076.72		HICKS						Rounds	Avg		
Year 2013 2014	1st 67 71	2nd 77 74	3rd 70	4th 69	Total 283 145	Rounds Played 4 2	Avg Score 70.75 72.50	Finish T6 CUT	Money 215,450.00 0.00		Year 2013 2014 Totals	1 st 73 73	2nd 73 67	3rd 81 71	4th 76 75	303 286 589	Played 4 4 8	75.75 71.50 73.63	Finish 72 T46	Money 12,152.00 18,062.66 \$30,214.66
2015 2016	76 68	76 70	69	73	152 280	2 4	76.00 70.00	CUT T33	0.00 0.00 45,900.00		HIGA,	KAZL	JKI				Rounds	Avg		
2018 2021 2023 Totals	71 73 74	73 75 71	68 68	68 75	280 148 288 1576	4 2 4 22	70.00 74.00 72.00 71.64	T29 CUT T16	56,589.17 0.00 275,500.00 \$593,439.17		Year 2023 Totals	1st 72	2nd 76	3rd	4th		Played 2 2	Score 74.00 74.00	Finish CUT	0.00 \$0.00
HENNI	NGEI	R. BR	IAN						, ,		HIGGO	, GAI	RRIC	K			Rounds	Avg		
Year 1994 1995 1997	1st 74 76 72	2nd 69 75 71	3rd 72 77	4th 76	291 151 220	Rounds Played 4 2 3	Avg Score 72.75 75.50 73.33	Finish T50 CUT T65	Money 3,652.50 0.00 3,971.00		Year 2022 2023 Totals	1st 75 71	2nd 71 73	3rd 70 71	4th 70 75		Played 4 4 8	Score 71.50 72.50 72.00	Finish T18 T30	Money 142,800.00 117,250.00 \$260,050.00
2000 Totals	75	75			150 812	2 11	75.00 73.82	CUT	0.00 \$7,623.50		HIGGS	, HAF	RRY				Rounds	Avg		
HENRY Year	1st	2nd	3rd	4th		Rounds Played	Avg Score	Finish	Money		Year 2020 2021 Totals	1st 74 76	2nd 78 69	3rd 76	4th 84	Total 152 305 457	Played 2 4 6	Score 76.00 76.25 76.17	Finish CUT 68	Money 0.00 19,437.00 \$19,437.00
2002 2006 2008	75 70 76	76 69 77	75	76	151 290 153	2 4 2	75.50 72.50 76.50	CUT T34 CUT	0.00 30,331.25 0.00		HILL, C	DAVE								
2011 2013 Totals	70 72	75 72	69 68	74 76	288 288 1170	4 4 16	72.00 72.00 73.13	T45 T29	17,732.00 40,300.00 \$88,363.25		Year 1979 1980	1st 75 73	2nd 76 76	3rd 74 71	4th 79 75	304 295	Rounds Played 4 4	Avg Score 76.00 73.75	Finish T47 T53	Money 1,151.43 1,630.00
HENSE	BY, M	ARK				Rounds	Avg				Totals					599	8	74.88		\$2,781.43
Year 2004 2005 2006 2007 2008	1st 74 74 77 71 74	2nd 74 72 72 71 84	3rd 73 69 73	4th 69 75 77	Total 290 290 149 292 158	Played 4 4 2 4 2 2	72.50 72.50 74.50 73.00 79.00	Finish T46 T57 CUT 67 CUT	14,553.00 12,265.00 0.00 12,360.00 0.00		Year 2010 Totals	1st 72	2nd 76	3rd	4th		Rounds Played 2 2	74.00	Finish CUT	Money 0.00 \$0.00
Totals HERBE	:pt i	IICA	9		1179	16	73.69		\$39,178.00		Year	1st	2nd	3rd	4th		Rounds Played	Avg Score	Finish	Money
Year 2021 2022 2023 Totals	1st 71 70 76		3rd 71 70	4th 76 76		Rounds Played 4 4 2 10	71.75 73.00 75.00	Finish T18 T48 CUT	Money 110,670.00 32,040.00 0.00 \$142,710.00		1976 1977 1978 1979 Totals	79 81 78 75	72 84 76 80	75 80	76 75	302 165 154 310 931	4 2 2 4	75.50 82.50 77.00	T38 CUT CUT T68	780.00 0.00 0.00 1,005.00 \$1,785.00

HINKL	E, LO	N				Doundo	Aum				HOFFN	ΙΑΝ,	CHA	RLE	Y		Daunda	Aum		
Year 1977 1978 1979 1980 1981 1982 1983 1984 1985 1986 Totals	1st 77 69 75 71 72 72 76 79 67	2nd 72 76 73 70 79 72 71 75 75	3rd 71 77 72 75 74 68 75	4th 77 79 77 75 73 77 69		Rounds Played 4 4 4 4 4 4 4 2 36	Avg Score 74.25 75.25 74.25 72.75 74.50 72.25 77.00 72.25 77.00 73.92	Finish T40 T55 T16 T41 T46 T27 T33 CUT T10 CUT	Money 980.00 815.87 4,350.00 1,760.00 1,830.00 2,641.85 2,610.00 0.00 12,856.00 0.00 \$27,843.72		Year 2007 2008 2009 2010 2011 2012 2013 2014 2017 2018 2019 2021	1st 72 74 71 72 69 75 73 69 72 74 73 72	2nd 73 74 72 71 74 76 69 72 71 73 73	3rd 72 76 76 72 75 72 73 72	4th 71 82 74 80 69 81 69 75		Rounds Played 4 4 4 4 4 2 4 4 4 4 2 2 4 4 4 2 4	Avg Score 72.00 76.50 73.25 73.75 71.75 75.50 73.75 70.75 72.50 73.00 73.75	T55 72 T48 T68 T42 CUT T63 T19 T45 CUT CUT T57	Money 13,620.00 11,760.00 15,264.00 12,180.00 22,940.00 0.00 13,206.00 65,237.78 26,187.00 0.00 21,111.00
HINSO						Rounds	Avg				2022 Totals	74	73			147 3223	2 44	73.50 73.25	CUT	0.00 \$201,505.78
Year 1976 Totals	1st 81	2nd 78	3rd	4th	159 159	Played 2 2	79.50 79.50	Finish CUT	Money 0.00 \$0.00		HOFFN	IANN	I, MO	RGA	N		Rounds	Avg		
HJERT	STE	OT, G	ABR	IEL					•••		Year 2014	1st 78	2nd 71	3rd	4th	149	Played 2	Score 74.50	Finish	0.00
Year 1998 1999 2000 Totals	1st 69 79 70	2nd 75 73 70	3rd 70 72			Rounds Played 4 2 4 10	Avg Score 72.50 76.00 71.50 72.80	Finish T61 CUT T33	Money 4,752.00 0.00 16,378.00 \$21,130.00		2015 2016 2017 Totals	78 69 76	75 76 72			153 145 148 595	2 2 2 8	76.50 72.50 74.00 74.38	CUT CUT CUT	0.00 0.00 0.00 \$0.00
HNATII	JK. G	LEN			720	10	72.00		φ21,130.00		Year	1st	2nd		4th	Total	Rounds Played	Avg Score		
Year 1998 Totals	1st 73		3rd	4th		Rounds Played 1 1	Avg Score 73.00 73.00	Finish WD	0.00 \$0.00		2018 2020 2021 2022 2023	71 76 78 73 74	67 73 75 76 69	70 77	70 85	278 149 153 149 305	4 2 2 2 4	69.50 74.50 76.50 74.50 76.25	T13 CUT CUT CUT 65	139,018.00 0.00 0.00 0.00 43,000.00
HOAG,						Rounds	Avg				Totals HOJG/	\ A D F	NIC	·ΟΙ Λ		1034	14	73.86		\$182,018.00
Year 2012 2020 2021 2022	1st 80 75 68 76	2nd 77 67 73 75	79 72	79 72	157 300 285 151	Played 2 4 4 2	78.50 75.00 71.25 75.50	Finish CUT T62 T13 CUT	0.00 20,088.00 182,125.00 0.00		Year 2023 Totals	1st 77	-	3rd			Rounds Played 2 2	Avg Score 76.00 76.00	Finish CUT	Money 0.00 \$0.00
2023 Totals	76	78			154 1047	2 14	77.00 74.79	CUT	0.00 \$202,213.00		HOLLA	ND,	MIKE				Rounds	Avg		
Year	1st 71	2nd 80	3rd 71	4th	Total 299	Rounds Played	Avg Score 74.75	Finish T54	Money 1,710.00		Year 1982 1983 Totals	1st 75 79	2nd 71 74	3rd 68	4th 74	Total 288 153 441	Played 4 2 6	72.00 76.50 73.50	Finish T22 CUT	Money 3,404.00 0.00 \$3,404.00
1982 1983 1984	73 72 74	68 68 75	73 70 76	76 74 71	290 284 296	4 4 4	72.50 71.00 74.00	T34 T5 T46	2,275.00 15,200.00 1,886.00		HOLM	AN, N	IATH/	AΝ			Rounds	Avg		
1985 1986 1987 1988	69 71 67 74	73 72 64 73	72 70 67 64	76 71 78 72	290 284 276 283	4 4 4 4	72.50 71.00 69.00 70.75	T15 T26 T3 T6	9,833.34 4,666.66 40,443.33 26,880.83		Year 2016 Totals	1st 71	2nd 72	3rd	4th		Played 2 2		Finish CUT	0.00 \$0.00
1989 1990	72 79	76 74	69 76	68	285 229	4	71.25 76.33	T8 T53	26,610.00 2,293.33		HOLM	ES, J	В.				Rounds	Avg		
1991 1992 1993 1994 1995 1996 1997 1998 2000 2001 Totals	73 72 71 71 67 71 67 75 74 70	71 71 70 73 72 73 65 74 67 69	72 75 73 71 72 73 73 71 69	71 72 70 68 72 73 70 74	287 290 284 283 290 205 149 282 282 5451	4 4 4 4 4 3 2 4 4 76	71.75 72.50 71.00 70.75 70.75 72.50 68.33 74.50 70.50 70.50 71.72	T29 T71 T25 T14 T38 T49 T4 CUT T13	7,465.72 2,535.00 10,920.00 25,500.00 6,630.00 4,361.14 78,533.33 0.00 58,125.00 110,700.00 \$436,568.68		Year 2006 2007 2008 2009 2010 2011 2012 2014 2016 2017	75 75 74 82 68 72 72 67 71 76	2nd 83 72 69 72 74 72 75 75 68 78	70 71 72 74 81 67	77 72 73 67 76 69	158 147 290 154 285 289 288 299 275 154	Played 2 2 4 4 4 4 4 4 4 4 4 4 4 4 4 4 4 4 4	79.00 73.50 72.50 77.00 71.25 72.25 72.00 74.75 68.75 77.00	Finish CUT CUT T20 CUT T28 T51 T13 T75 T4 CUT	Money 0.00 0.00 65,000.00 0.00 40,800.00 14,284.80 119,866.67 11,718.00 334,687.50 0.00 139,018.00
HODGI	ES, L					Rounds	Avg				2018 2019 2021	76 76	66 71	71	71	278 147 76	2	69.50 73.50 76.00	T13 CUT WD	0.00 0.00
Year 2023 Totals	1st 72			4th 76	Total 287 287		71.75 71.75	Finish T12	Money 410,000.00 \$410.000.00		Totals	DIE	/E II	N.A		2840	39	72.82		\$725,374.97
HOEY,	MICH	IΔFI			201	7	11		ψ+10,000.00		HOLTG Year		-		4th		Rounds Played	Avg Score	Finish	Money
Year 2002 Totals	1st		3rd	4th			Avg Score 73.50 73.50	Finish CUT	Money 0.00 \$0.00		1981 1982 1984 Totals	71 75 77	75 72 74	78 76 84	72 78 78	296 301 313 910	4 4 4	74.00 75.25 78.25 75.83	T35 T72 71	(A) (A) (A) \$0.00
											HOMA	MA)	(Rounds	Avg		
										160	Year 2019 2020 2021 2022 Totals	1st 70 70 69 69	2nd 72 78 69 74	3rd 74 72 70	4th 70 72 69	Total 286 148 282 282 998	Played 4 2 4 4	71.50 74.00	Finish T37 CUT T6 T5	Money 41,860.00 0.00 313,875.00 411,600.00 \$767,335.00

НОМА	N, W	ES								HUE	BAR	D, I	MAR	K						
Year 2016 Totals	1st 73	2nd 72	3rd	4th		Rounds Played 2 2	Avg Score 72.50 72.50	Finish CUT	0.00 \$0.00	Yea 201 202	ĵ :	st 73 70	2nd 75 76	3rd 76	80	Total 148 302	Rounds Played 2 4	74.00 75.50	Finish CUT 72	0.00 18,693.00
HORG	AN III	, P.H .								202 202 Total	3 (73 69	72 70	72 72	74 79	291 290 1031	4 4 14	72.75 72.50 73.64	T42 T30	33,015.00 117,250.00 \$168,958.00
Year 1989 Totals	1st 76	2nd 76	3rd	4th		Rounds Played 2 2	Avg Score 76.00 76.00	Finish CUT	Money 0.00 \$0.00		HES	, BI	RADI	LEY			Rounds	Avg		
HORS	CHEL	, BIL	LY							Yea 199	4	st 74	2nd 73	3rd 74	4th 72	293	Played 4 4	73.25	Finish T58	3,345.00
Year 2013	1st 70	2nd 75	3rd 76	4th 70		Rounds Played 4	Score 72.75	Finish T41	Money 20,556.44	Total	s SHES	М	۸CK	FN7I	F	293	4	73.25		\$3,345.00
2014 2015	71 70	69 68	68 71	74 69	282 278	4 4	70.50 69.50	T15 T11	102,300.00 148,800.00	Yea		st	2nd	3rd			Rounds Played	Avg Score	Finish	Money
2017 2018	78 70	71 76			149 146	2	74.50 73.00	CUT	0.00	201 201	7 8	76 72	70 73	70	74	290 145	4 2	72.50 72.50	T45 CUT	26,187.00 0.00
2019 2020 2021	71 76 76	70 71 70	70 70 82	68 72 73	279 289 301	4 4 4	69.75 72.25 75.25	T9 T13 67	236,600.00 171,585.00 19,623.00	202 202 202	1 :	74 77 67	66 77 73	73 76	72 74	285 154 290	4 2 4	71.25 77.00 72.50	T6 CUT T37	325,500.00 0.00 51,000.00
2022 2023	70 84	68 72	65	72	275 156	4 2	68.75 78.00		2,160,000.00 0.00	202 202 Total	3	75	73	70	14	148 1312	2	74.00 72.89	CUT	0.00 \$402,687.00
Totals					2446	34	71.94		2,859,464.44		ı, JOI	HN								, . ,
HOSOI						Rounds	Avg			Yea	r 1	st	2nd	3rd	4th		Rounds Played	Avg Score	Finish	
Year 1997 2000	74	2nd 75 76	3rd	4th	149 159	Played 2 2	74.50	Finish CUT	Money 0.00 0.00	201:	3	71 72	74 76 70	76 75	69	290 148 290	4 2 4	72.50 74.00	CUT	72,540.00
Totals	83	70			308	4	79.50 77.00	CUT	\$0.00	201- 201- 201-	5	73 72 69	66 69	73 67	72 74 74	285 279	4 4 4	72.50 71.25 69.75	T62 T36 T27	13,268.00 29,837.50 59,075.00
HOSSI	LER,	BEAU	J			Rounds	Avg			201 Total	3	75	69	69	71	284 1576	4 22	71.00 71.64	T44	25,721.00 \$200,441.50
Year 2018	1st 66	2nd 71	3rd 74	4th 73	Total 284	Played 4	Score 71.00	Finish T44	Money 25,721.00	HUL	BER	T, N	IIKE							
2019 2022	82 72	67 70	71	76	149 289	2	74.50 72.25	CUT T32	0.00 68,520.00	Yea	r 1	st	2nd	3rd	4th		Rounds Played	Avg Score	Finish	Money
2023 Totals	72	71	74	72	289 1011	4 14	72.25 72.21	T24	163,000.00 \$257,241.00	198 198 198	7	73 79 74	68 68 71	76 72	74 69	291 147 286	4 2 4	72.75 73.50 71.50	T61 CUT 18	1,585.00 0.00 14,060.00
HOVLA	AND,	VIKT	OR			Rounds	Avg			198 199	9 :	75 82	79 75	70	00	154 227	2	77.00 75.67	CUT T38	0.00 4,300.00
Year 2020	1st 74	2nd 66	3rd 77	4th 79	Total 296	Played 4	Score 74.00	Finish T48	Money 23,839.00	199 199	2	73 73	67 72	72 69	67 72	279 286	4	69.75 71.50	T4 T60	52,800.00 2,808.00
2021 2022	72 71	70 73	76 78	74 71	292 293	4	73.00 73.25	T47 T51	26,009.00 29,760.00	199 199 199	5 (69 68 74	72 68 68	74 75 69	71 72 69	286 283 280	4 4 4	71.50 70.75 70.00	T34 T38 T6	7,070.00 6,630.00 56,340.00
2023 Totals	71	71	69	70	281 1162	4 16	70.25 72.63		3,600,000.00 3,679,608.00	199 199	7	73 70	71 75	69 70	75	213 290	3 4	71.00 72.50	T26 T61	13,775.00 4,752.00
HOWE	LL III	, CHA	ARLE	S		Rounds	Avg			200 Total	2 :	79	70			149 3171	2 44	74.50 72.07	CUT	0.00 \$164,120.00
Year 2001	1st 73	2nd 68	3rd 70	4th 73		Played 4	Score 71.00	Finish T15	Money 65,600.00	HUN	IENIŁ	(, E	D							
2002 2003	70 64	76 74	67 77	70 75	283 290	4	70.75 72.50	T27 T27	31,950.00 37,750.00	Yea 199	r 1	st 74	2nd 74	3rd 74	4th 69		Rounds Played 4	Score 72.75	Finish T50	Money 3,652.50
2004 2005 2006	71 77 74	78 69 75	73	72	149 291 149	2 4 2	74.50 72.75 74.50	CUT T61 CUT	0.00 11,715.00 0.00	Total		, ,	14	17	00	291	4	72.75	100	\$3,652.50
2006 2007 2008	69 74	73 80	80		222 154	3 2	74.00 77.00	WD	0.00 0.00 0.00	HUF	RLEY	III,	BILL	Y			Rounds	Avg		
2009 2011	75 72	77 70	70	72	152 284	2 4	76.00 71.00	CUT T22	0.00 54,405.00	Yea 201:	2 8	st 84	2nd 71	3rd		155	Played 2	Score 77.50	Finish CUT	0.00
2013 2014	72 69	70 75	73 71	72 74	287 289	4	71.75 72.25	T21 T57	58,202.50 13,764.00	201 201	7	73 79	70 75	74	68	285 154	4 2	71.25 77.00	T37 CUT	25,420.00
2015 2016 2018	75 72 73	66 70 70	70 72 71	73 69 74	284 283 288	4 4 4	71.00 70.75 72.00	T31 T48 T65	36,766.00 21,930.00 18,423.00	Total		10	NUM			594	8	74.25		\$25,420.00
2019 2020	72 69	78 77	73	77	150 296	2 4	75.00 74.00	CUT T48	0.00	Yea	TON	, JC st	2nd	3rd	4th	Total	Rounds Played	Avg	Finish	Money
2021 2022	75 71	74 72	70	73	149 286	2	74.50 71.50	CUT T18	0.00 142,800.00	198 198	В (69 72	70 77	72 72	71 73	282 294	4	70.50 73.50	T4 T45	39,115.00 4,265.00
Totals		AVID			4570	63	72.54		\$517,144.50	199 199	1	78 74	80 69	70	71	158 284	2	79.00 71.00	CUT T21	0.00 13,920.00
HOWE Year	LL, D	2nd	3rd	4th	Total	Rounds Played	Avg Score	Finish	Money	199 199 199	3	70 70 73	75 73 74	71 73 68	71 72 71	287 288 286	4 4 4	71.75 72.00 71.50	T65 T48 T26	2,704.00 3,738.00 11,325.00
1999 2006	76 69	79 70	83	71	155 293	2	77.50 73.25	CUT T46	0.00 15,640.00	199 199	5	74 74	76 61	71	73	150 279	2 4	75.00 69.75	CUT 5	0.00 72,000.00
Totals					448	6	74.67	•	\$15,640.00	199 199	7 :	77 69	74 75	65	75	151 284	2	75.50 71.00	CUT T31	0.00 12,477.00
HSIEH						Rounds	Avg			199 200 200) :	72 71 73	72 70	72 71	76 68	72 291 282	1 4 4	72.00 72.75 70.50	WD T58 T22	0.00 6,882.00 43,200.00
Year 1983	1st 80	2nd 71	3rd	4th	151 1 51	Played 2	75.50 75.50	Finish CUT	Money 0.00 \$0.00	200: 200: Total :	3 (66	74	78	69	287 3675	4 51	71.75	T18	70,000.00 \$279,626.00
Totals					191	2	10.00		φυ.υυ		-					- 3. 3	• •			, , , ,

IKEDA	, YUT	Ά							
Year 2017 2018 Totals	1st 78 76	2nd 75 68	3rd 73	4th MDF	Total 153 217 370	Rounds Played 2 3 5	Avg Score 76.50 72.33 74.00	Finish CUT T74	Money 0.00 16,732.00 \$16,732.00
ILONE	N, MI	кко							
Year 2001 Totals	1st 78	2nd 70	3rd	4th		Rounds Played 2 2	Avg Score 74.00 74.00	Finish CUT	0.00 \$0.00
IM, SU	NGJA	λE				Danuada	A		
Year 2019 2020 2021 2022 2023 Totals	72 78 70 70 70	2nd 70 70 77 70 76	3rd 75 75 67	4th 73 69 79		Rounds Played 4 2 2 4 4 4 16	Avg Score 72.50 74.00 73.50 71.00 73.00 72.56	Finish T57 CUT CUT T10 T41	Money 20,202.00 0.00 0.00 303,000.00 71,000.00 \$394,202.00
IMADA	, RYI	JJI				Rounds	Avg		
Year 2007 2008 2009 2010 2011 2012 Totals	1st 69 75 70 72 71 75	2nd 75 72 69 76 70 72	3rd 74 72 74 77 77	4th 69 74 73 70 80	Total 287 293 286 148 288 298 1600	Played 4 4 4 2 4 4 4 22	71.75 73.25 71.50 74.00 72.00 74.50 72.73	T51 T39 T14 CUT T45 T62	Money 14,310.00 24,000.00 90,133.33 0.00 17,732.00 13,206.00 \$159,381.33
IMMEL	MAN	, TRE	VOF	2		D d .			
Year 2001 2003 2004 2005 2006 2007 2008 2011 2012 2013 2014 Totals	1st 77 72 73 70 72 72 72 78 71 70 74	2nd 71 75 73 74 70 67 78 70 70 72 75	3rd 69 72 69 70 73 75 74	75 73 69 74 69 75 74	Total 148 147 290 289 280 283 292 148 291 290 149 2607	Rounds Played 2 2 4 4 4 4 4 4 2 2 36	Avg Score 74.00 73.50 72.50 72.25 70.00 70.75 73.00 74.00 72.75 72.50 74.50 72.42	Finish CUT CUT T46 T52 T7 T31 T30 CUT T25 T37 CUT	Money 0.00 0.00 14,553.00 12,826.00 179,208.33 36,375.00 34,133.34 0.00 40,776.92 28,520.00 0.00 \$346,392.59
INMAN	I, JOE	Ē				Rounds	Avg		
Year 1976 1977 1978 1979 1980 1982 Totals	1st 73 71 74 75 70 77	2nd 73 73 74 81 72 72	3rd 81 71 77 78 72 71	4th 72 74 77 78 81 76		Played 4 4 4 4 4 4 4 4 4 4 4 4 4 4 4 4 4 4 4	Score 74.75 72.25 75.50 78.00 73.75 74.00 74.71	Finish T26 T7 T63 T72 T53 T62	Money 1,450.00 6,375.00 780.00 1,000.00 1,630.00 1,565.00 \$12,800.00
INMAN	l, JOH	ΗN				Rounds	Avg		
Year 1988 1994 Totals	1st 73 78	2nd 79 74	3rd	4th		Played 2 2 4	76.00 76.00 76.00	Finish CUT CUT	0.00 0.00 \$0.00

	HAL	E							
Year 1976 1977 1978 1979 1980 1981 1982 1983 1984 1985 1986 1987 1988 1989 1990 1991 1993 1994 1995 Totals	71 72 73 73 72 76 70 71 74 68 75 74 70 76 73 73 70 73 70	2nd 74 75 73 80 71 74 70 71 76 68 69 72 68 70 74 69 76 70	3rd 74 73 76 71 74 71 70 74 73 72 69 68 74 74 65	4th 69 76 79 67 70 74 75 69 74 72 71 68 70 72 66	Total 288 297 298 296 284 298 286 281 298 281 297 283 273 146 283 281 5249	Rounds Played 4 4 4 4 4 4 4 4 4 4 4 4 4 4 4 4 4 4 4	Avg Score 72.00 74.25 74.50 71.00 71.50 70.25 71.75 70.25 71.75 70.75 69.00 73.00 73.67 68.25 71.75 70.75 70.75 70.75	Finish P2 T40 T40 T12 T6 T46 T11 1 T56 1 T44 T27 T2 T34 T13 P2 CUT T14 T29	Money 22,800.00 980.00 980.00 993.33 6,075.00 10,425.00 1,830.00 72,000.00 1,625.00 100,000.00 2,220.00 6,115.71 19,333.33 129,600.00 0,000.00 25,500.00 11,050.00 \$\$502,887.37
ISHIKA	WA,	RYO				Rounds	Avg		
Year 2012 2013 2014 2015 2017 Totals	72 74 72 75 73	2nd 70 73 71 73 75	3rd 71 74 71	4th 73 73 75	Total 286 294 289 148 148 1165	Played 4 4 2 2 16	71.50 73.50 72.25 74.00 74.00 72.81	Finish T9 T57 T57 CUT CUT	Money 167,400.00 13,702.00 13,764.00 0.00 0.00 \$194,866.00
IVERS	ON, D	ON				Rounds	Avg		
Year 1976 Totals	1st 74	2nd 79	3rd 80	4th	Total 233 233	Played 3	Score 77.67 77.67	Finish DQ	Money 0.00 \$0.00
IWATA,	HIR	OSHI				Rounds	Avg		
Year 2016 Totals	1st 75	2nd 67	3rd 70	4th 70	Total 282 282	Played 4 4	Score 70.50 70.50	Finish T46	Money 25,500.00 \$25,500.00
JACOE	3S, J0	ОНО				Rounds	Avg		
Year 1984 Totals	1st 75	2nd 80	3rd	4th	Total 155 155	Played 2 2	77.50 77.50	Finish CUT	0.00 \$0.00
JACOE	SEN	DET	ER						
		, , , ,				Pounde	Δνα		
Year 1979 1980 1981 1982 1983 1984 1985 1986 1987 1998 1991 1992 1993 1994 1995 1996 1997 1998 2000 2003 2005 Totals	1st 72 69 78 70 70 74 66 75 76 73 74 72 72 72 68 72 71 72 73 73	2nd 74 69 70 69 69 72 70 71 75 74 73 72 72 71 76 68 71 74 68 71 69	3rd 78 76 75 68 72 73 73 72 72 74 71 70 70 69 74 80 74	4th 777 766 733 757 73 757 73 70 69 70 70 69 73 72 72	Total 301 290 296 283 288 288 292 282 219 287 282 219 287 282 292 292 296 26074	Rounds Played 4 4 4 4 4 4 4 4 4 4 4 4 4 4 4 4 4 4 4	Avg Score 75.25 72.50 74.00 70.75 70.50 70.50 74.50 73.00 73.00 71.75 73.00 71.50 72.25 75.75 75	Finish T36 T29 T35 T2 T17 T13 T24 T17 T17 T17 T29 T35 T34 T38 T34 T38 CUT T17 T45 T66 T67	Money 1,490.66 1,964.16 2,250.00 23,100.00 5,060.00 10,000.00 4,784.72 7,908.33 6,115.72 32,250.00 7,465.71 6,137.86 7,070.00 6,150.00 30,033.33 0.00 27,550.00 0.00 8,866.00 10,350.00 11,055.00 \$236,482.32
1979 1980 1981 1982 1983 1984 1985 1986 1987 1989 1990 1991 1992 1993 1995 1995 1996 1997 1998 2000 2003 2005	72 69 78 74 70 70 74 66 75 76 73 74 72 72 68 72 71 72 74 73 73	2nd 74 69 70 69 69 72 70 71 75 74 73 72 72 71 76 68 71 74 68 71 69	3rd 78 76 75 68 72 73 73 72 72 74 71 70 70 69 74 80 74	77 76 73 72 77 73 75 73 75 70 69 70 70 69 73 72 72	Total 3011 290 2966 2833 2888 2992 2822 1499 283 2992 219 282 2866 2899 291 1446 289 303 292 6074	Played 4 4 4 4 4 4 4 4 4 4 4 4 4 4 4 4 4 4 4	75.25 72.50 74.00 70.75 72.00 73.00 74.50 74.50 70.75 73.00 71.75 70.50 71.75 69.50 74.00 72.25 69.50 74.30 70.30 70.30 71.30	T36 T29 T35 T2 T17 T13 T24 T17 CUT T6 T34 T7 T29 T35 T34 T35 T34 T35 T13 CUT T17 CUT T17 CUT	1,490.66 1,964.16 2,250.00 23,100.00 5,060.00 10,000.00 4,784.72 7,908.33 6,115.72 32,250.00 7,455.71 6,137.86 7,070.00 6,150.00 30,033.33 0.00 27,550.00 27,550.00 10,350.00 11,055.00

JAECK	EL, E	BARR	RΥ							JOBE,	BRA	NDT							
Year 1976 1977 1978 1979 1980 1981 1982 1983	1st 76 73 74 76 72 75 79 74	2nd 80 81 74 77 74 75	3rd 75 75 76 74 74 71	4th 75 78 68 73 76		Rounds Played 4 2 4 4 4 4 4 1	Avg Score 76.50 77.00 75.25 74.25 73.25 75.00 79.00 72.75	Finish T55 CUT T55 T16 T47 T58 DQ T33	Money 430.00 0.00 815.88 4,350.00 1,680.00 0.00 2,610.00	Year 1995 2005 2006 2011 2012 2013 Totals	1st 78 75 70 71 73 70	2nd 72 71 68 68 74 75	3rd 74 74 69 79 78	72 67 65 73 68		Rounds Played 2 4 4 4 4 4 22	Avg Score 75.00 73.00 69.75 68.25 74.75 72.75 72.00	Finish CUT T67 T4 T2 T66 T41	Money 0.00 11,055.00 237,666.67 545,600.00 12,834.00 20,556.44 \$827,712.11
1984 1986 Totals	71 73	72 69	73 76	76 77	292 295 2608	4 4 35	73.00 73.75 74.51	T29 T72	3,900.00 1,500.00 \$16,935.88	JOHA Year	1st	2nd	ER-U 3rd		Total	Rounds Played	Avg Score	Finish	Money
JAEGE	R, S	ГЕРН	EN			Dd.				1996 1999	78 74	76 69	79	71	154 293	4	77.00 73.25	CUT T59	0.00 5,533.84
Year 2023	1st 72	2nd 70	3rd 71	4th 76	Total 289	Rounds Played 4	Score 72.25	Finish T24	Money 163,000.00	2002 Totals	73	78			151 598	2 8	75.50 74.75	CUT	0.00 \$5,533.84
Totals	12	70	71	70	289	4	72.25	124	\$163,000.00	JOHN	SON,	CHA	SE			Rounds	Aum		
JAIDEE	E, TH	ONG	СНА	I		Rounds	Avg			Year 2021	1st 72	2nd 75	3rd	4th	Total 147	Played 2	Avg Score 73.50	Finish CUT	Money 0.00
Year 2004	1st 71	2nd 79	3rd	4th	Total 150	Played 2	Score 75.00	Finish CUT	Money 0.00	Totals					147	2	73.50	00.	\$0.00
2010 Totals	71	70	69	72	282 432	4 6	70.50 72.00	T19	75,300.00 \$75,300.00	JOHN						Rounds	Avg		
JAMES	, MA	RK				Dd.	4			Year 2008	1st 75	2nd 73	3rd 77	4th 79	304	Played 4	76.00	Finish 68	Money 12,240.00
Year 1990 Totals	1 st 83	2nd 79	3rd	4th		Rounds Played 2 2	Avg Score 81.00 81.00	Finish CUT	0.00 \$0.00	2009 2010 2011 2012 2013	73 72 68 71 73	68 69 73 71 76	72 73 70 73	73 72 65 75	286 286 276 290 149	4 4 4 4 2	71.50 71.50 69.00 72.50 74.50	T14 T33 4 T19 CUT	90,133.33 30,375.00 297,600.00 72,540.00 0.00
JANEV	/ATT	ANA	IONI	O, JA		Rounds	Avg			2014 2015	73 72	68 71	72 65	73 71	286 279	4 4	71.50 69.75	T46 T13	18,062.67 116,250.00
Year 2020 Totals	1st 79	2nd 78	3rd	4th		Played 2	78.50 78.50	Finish CUT	Money 0.00 \$0.00	2016 2017 2018 2020	64 78 72 80	71 74 66 80	68 72	71 67	274 152 277 160	4 2 4 2	68.50 76.00 69.25 80.00	CUT T8 CUT	578,000.00 0.00 240,300.00 0.00
JANUA	RY, I	OON				Rounds	Avg			Totals	2011	V=\#			3019	42	71.88	\$	1,455,501.00
Year 1978 1979 1980 Totals	72 73 73	2nd 78 81 71	75 71	76 75	150 305 290 745	Played 2 4 4 10	75.00 76.25 72.50 74.50	Finish CUT T54 T29	Money 0.00 1,080.00 1,964.17 \$3,044.17	Year 1989 2010 Totals	1st 83 73	2nd 76 75		4th		Rounds Played 2 2 4	Avg Score 79.50 74.00 76.75	Finish CUT CUT	Money (A) 0.00 \$0.00
JANZE	N, LE	E				Rounds	Avg			JOHN	SON,	RICH	ARD	S.					
Year 1992 1993 1994 1995 1996	74 72 72 72 69 76	2nd 70 69 75 73 76	3rd 67 78 75 69	4th 66 70 72 68	277 289 294 279 152	Played 4 4 4 2	Score 69.25 72.25 73.50 69.75 76.00	Finish T12 T50 T60 T19 CUT	Money 28,600.00 3,328.00 3,255.00 22,950.00 0.00	Year 2006 2007 2009 Totals	1st 73 73 76	2nd 71 69 76	3rd 73 68	4th 77 70	Total 294 280 152 726	Rounds Played 4 4 2 10	Avg Score 73.50 70.00 76.00 72.60	Finish T52 T21 CUT	Money 13,409.00 69,600.00 0.00 \$83,009.00
1997 1998 1999	70 68 65	67 74 70	68 70 78	72 73	205 284 286	3 4 4	68.33 71.00 71.50	T4 T31 T31	78,533.33 12,477.00 15,459.25	JOHN	SON,	ZACI	1			Rounds	Avg		
2001 2002 2003 2004 2008	74 73 67 69 74	71 68 67 73 76	71 70 71 72 75	67 73 72 74 80	283 284 277 288 305	4 4 4 4 4	71.30 70.75 71.00 69.25 72.00 76.25	T11 T32 2 T33 T69	90,200.00 22,860.00 540,000.00 27,150.00 12,000.00	Year 2004 2005 2006 2007	1st 69 73 70	2nd 73 68 68	3rd 70 75 70	4th 75 70 70		Played 4 4 4	Score 71.75 71.50 69.50	Finish T24 T34 T2 WD	Money 39,725.00 28,380.00 506,000.00 0.00
2009 Totals	72	73	75	73	293 3796	4 53	73.25 71.62	T48	15,264.00 \$872,076.58	2008 2009	71 71	79 73	72 75	73 76	295 295	4	73.75 73.75	T46 T58	16,045.72 13,320.00
JENKIN	IS, T	ОМ								2010 2013	73 73	68 72	73 81	74 75	288 301	4	72.00 75.25	T47 71	15,864.00 12,276.00
Year 1976 1977 1981 1982	1st 79 77 73 71		3rd 78 69 78 71	4th 76 76 77 73	Total 307 296 300 288	Rounds Played 4 4 4 4	76.75 74.00 75.00	Finish T60 T35 T58 T22	Money 395.00 1,111.00 1,650.00 3,404.00	2017 2018 2020 2023 Totals	76 75 76 73	71 69 70 75	70 72 75	72 67 77	289 283 298 148 3048	4 4 2 42	72.25 70.75 74.50 74.00 72.57	T40 T40 T58 CUT	33,930.00 35,600.00 21,111.00 0.00 \$722,251.72
1983 Totals	75	76	7.1	13	151 1342	2	72.00 75.50 74.56	CUT	0.00 \$6,560.00	JOHN		-				Rounds	Avg		
JEONG	i, JIN									Year 1989	75	73	3rd 74	4th 73	Total 295	Played 4	Score 73.75	T51	Money 3,842.50
Year 2011		2nd 86	3rd	4th		Rounds Played	Avg Score 81.00	Finish CUT	Money 0.00	1994 Totals	74	78			152 447	6	76.00 74.50	CUT	0.00 \$3,842.50
Totals	70	00			162		81.00	001	\$0.00	JONE	S, BR	IAN				Rounds	Avg		
										Year 1981 Totals		2nd 75	3rd	4th		Played 2		Finish CUT	0.00 \$0.00

JONES	s, GR	IER								KATA	/AMA	, SHII	NGO						
Year 1976 Totals	1st 76	2nd 76	3rd 74	4th 70		Rounds Played 4 4	Avg Score 74.00 74.00	Finish T18	Money 2,400.00 \$2,400.00	Year 2001 Totals	1st 71	2nd 76	3rd 76	4th 71	Total 294 294	Rounds Played 4 4	Avg Score 73.50 73.50	Finish T56	Money 9,225.00 \$9,225.00
JONES	, MA	TT								KAUF	MAN,	SMY	LIE						
Year 2008 2010 2011 2013	1st 77 70 82 69	2nd 79 71 75 72	3rd 73 70	4th 78 72	Total 156 292 157 283	Rounds Played 2 4 2 4	Avg Score 78.00 73.00 78.50 70.75	Finish CUT T64 CUT T6	Money 0.00 12,660.00 0.00 215,450.00	Year 2016 2017 Totals	1st 71 73	2nd 67 77	3rd 71	4th 69	Total 278 150 428	Rounds Played 4 2 6	Avg Score 69.50 75.00 71.33	Finish T20 CUT	Money 88,642.86 0.00 \$88,642.86
2014 2015	72 71	80 68	74	73	152 286	2	76.00 71.50	CUT T40	0.00 21,727.56	KAWA	GISH	I, RIC	KY			Rounds	Avg		
2016 2019 2021 2022 Totals	71 75 76 75	68 67 73 74	68 69	71 76	278 287 149 149 2189	4 4 2 2 30	69.50 71.75 74.50 74.50 72.97	T20 T41 CUT CUT	88,642.86 31,850.00 0.00 0.00 \$370,330.42	Year 1990 1991 1992 Totals	75 73 73	2nd 72 76 77	3rd 74	4th	221 149 150 520	Played 3 2 2 7	73.67 74.50 75.00 74.29	Finish T13 CUT CUT	Money 19,333.33 0.00 0.00 \$19,333.33
JONES	S, STE	EVE				Rounds	Avg			KAYE	JON	ATHA	N						
Year 1988 1989 1990 1991 1995 1996 1997 1998	1st 74 78 81 77 72 71 74 68	2nd 73 74 78 71 70 77 72 71	3rd 78 76 71 73 72	4th 75 73 73	Total 300 152 159 297 286 148 219 283	Played 4 2 2 4 4 4 2 3 4	75.00 76.00 79.50 74.25 71.50 74.00 73.00 70.75	Finish 69 CUT CUT T70 T53 CUT T60 T28	Money 2,515.00 0.00 0.00 2,436.00 3,898.67 0.00 4,104.00 15,620.00	Year 2000 2001 2003 2004 2005 2006 Totals	1st 72 71 73 78 67 74	2nd 69 71 73 72 70 73	3rd 72 74 76 68 71	4th 72 71 79 72 76	Total 285 287 301 150 277 294 1594	Rounds Played 4 4 2 4 4 2 2 2	Avg Score 71.25 71.75 75.25 75.00 69.25 73.50 72.45	Finish T25 T30 T64 CUT T6 T52	Money 22,669.00 24,365.72 10,550.00 0.00 191,125.00 13,409.00 \$262,118.72
2000 2001	74 75	73 74 70	77 68	71	295 149 286	4 2	73.75 74.50	T68 CUT	6,169.00 0.00	KAYM	ER, N	IART	IN			Rounds	Avg		
2002 2005 2006 Totals	74 75 73	72 76	00	74	147 149 2870	4 2 2 39	71.50 73.50 74.50 73.59	T45 CUT CUT	13,545.00 0.00 0.00 \$48,287.67	Year 2009 2019 Totals	1st 71 67	2nd 76 68	3rd 72 66	4th 75 72	Total 294 273 567	Played 4 4 8	Score 73.50 68.25 70.88	Finish T53 3	Money 13,890.00 618,800.00 \$632,690.00
JULIA	N, JE	FF				Rounds	Avg			KELLY	, JER	RY							
Year 2002 Totals	1st 77	2nd 71	3rd	4th		Played 2	Score 74.00 74.00	Finish CUT	0.00 \$0.00	Year 1996 1997	1st 76 76	2nd 71 73	3rd 73	4th 71	291 149	Rounds Played 4 2	Avg Score 72.75 74.50	Finish T56 CUT	Money 3,960.00 0.00
KAMT	E, JA	MES				Rounds	Avg			1998 2000 2001	80 72	75 71	70	72	155 285	2 4 2	77.50 71.25	CUT T25	0.00 22,669.00
Year 2009 Totals	1st 77	2nd 78	3rd	4th		Played 2	Score 77.50	Finish CUT	0.00 \$0.00	2001 2002 2003 2004	75 71 70 74	73 71 72 70	68 84 70	68 73 70	148 278 299 284	4 4 4	74.00 69.50 74.75 71.00	T9 T58 T16	0.00 117,000.00 11,050.00 84,000.00
KANA	DA, C	RAIG	ì			Rounds	Avg			2005 2006 2007	70 69 73	71 72 72	69 75 69	70 79 72	280 295 286	4 4 4	70.00 73.75 71.50	T15 T57 T45	96,250.00 12,765.00 17,160.00
Year 2007 Totals	1st 70	2nd 70	3rd 70	4th 74		Played 4 4	Score 71.00 71.00	Finish T35	Money 28,950.00 \$28,950.00	2008 2009 2010 2011	66 72 72 78	72 72 70 71	73 75 72	71 67 74	282 286 288 149	4 4 4 2	70.50 71.50 72.00 74.50	T2 T14 T47 CUT	396,000.00 90,133.34 15,864.00 0.00
KANA	A, TA	AKUN	11			Rounds	Avg			2012 Totals	75	78			153 3908	2 54	76.50 72.37	CUT	0.00 \$866,851.34
Year 2021 Totals	1st 76	2nd 73	3rd	4th		Played 2 2	74.50 74.50	Finish CUT	0.00 \$0.00	KEND			3rd	4th	Total	Rounds Played	Avg Score	Einiah	Money
KANG	SUN	G				Dounds	Aum			Year 1998 1999	76 72	2nd 70 67	75	75	146 289	2	73.00 72.25	Finish CUT T48	Money 0.00 6,579.00
Year 2017 2018 2019 2020 2021	1st 75 74 77 74 70	2nd 72 67 76 72 72	3rd 71 74 78 78	4th 83 71 80 73	Total 301 286 153 304 289	Rounds Played 4 4 2 4 4	Avg Score 75.25 71.50 76.50 76.00 72.25	75 T57 CUT 73 T32	Money 16,530.00 19,758.00 0.00 18,507.00 53,103.00	2000 2001 2002 2004 2005 Totals	73 73 73 77 77	72 70 66 71 75	73 72 68 69	77 71 73 75	295 286 280 292 147 1735	4 4 4 4 2 24	73.75 71.50 70.00 73.00 73.50 72.29	T68 T24 T16 T55 CUT	6,169.00 33,210.00 72,000.00 11,812.50 0.00 \$129,770.50
Totals		. D.C.		-	1333	18	74.06		\$107,898.00	KILLE	EN, J	.J.				Dounda	A.,		
Year 1998	1st 77	2nd 74	3rd	4th	Total 151	Rounds Played	75.50	CUT	0.00	Year 2012 Totals	1st 76	2nd 77	3rd	4th			Avg Score 76.50 76.50	Finish CUT	0.00 \$0.00
2011 2013	74 69	71 71	76 76	71 73	292 289	4 4	73.00 72.25	T63 T34	12,896.00 33,480.00	KIM, A	NTH	YNC				Dau-d-	A		
Totals	חוטי	. IVI			732	10	73.20		\$46,376.00	Year 2007	1st 74	2nd 72		4th 67		Rounds Played	Avg Score 71.00	Finish T35	Money 28,950.00
Year 1997 Totals		2nd	3rd 74	4th			Avg Score 73.67 73.67	Finish T67	Money 3,800.00 \$3,800.00	Totals		12	* *	51	284	4		.00	\$28,950.00

									•										
KIM, CH	HAN					Doundo	Ava			KITAYA	MA,	KUR	Т			Doundo	Ava		
Year 2022 Totals	1st 73	2nd 73	3rd 70	4th 83		Rounds Played 4 4	Avg Score 74.75 74.75	Finish T67	Money 25,200.00 \$25,200.00	Year 2022 2023 Totals	1st 75 76	2nd 72 79	3rd	4th	Total 147 155 302	Rounds Played 2 2 4	Avg Score 74.25 77.50 75.50	Finish CUT CUT	0.00 0.00 0.00 \$0.00
KIM, HY	YUNG	3-SU	NG			Rounds	Avg			KITE, T	OM.				002	7	70.00		ψ0.00
Year 2014 Totals	1st 70	2nd 72	3rd 76	4th 73	Total 291 291	Played 4 4	Score 72.75 72.75	Finish T65	Money 12,834.00 \$12,834.00	Year 1976 1977	1st 74 73	2nd 74 70	3rd 70 74	4th 73 75	Total 291 292	Rounds Played 4 4	Avg Score 72.75 73.00	Finish T6 T13	Money 6,880.00 3,936.50
KIM, MI	СНА	EL								1978 1979	68 74	75 72	78 78	80 72	301 292	4 4	75.25 73.00	T55 T4	815.87 13,200.00
Year 2014 2017 2019 Totals	1st 73 76 71	2nd 72 76 75	3rd	4th	Total 145 152 146 443	Rounds Played 2 2 2 2 6	Avg Score 72.50 76.00 73.00 73.83	Finish CUT CUT CUT	Money 0.00 0.00 0.00 \$0.00	1980 1981 1982 1983 1984 1986	76 71 70 74 73 75	72 72 75 71 77 76	72 69 70 72 73	76 76 74 73 72	296 288 289 290 295 151	4 4 4 4 2	74.00 72.00 72.25 72.50 73.75 75.50	T57 T7 T27 T28 T43 CUT	1,585.00 10,185.00 2,641.86 2,992.00 2,250.00 0.00
KIM, SE	ONO	3-HY	EON	"S.F	l."	Doundo	Ava			1987 1988	69 69	70 70	73 73	75 73	287 285	4	71.75 71.25	T46 T15	3,021.43 15,833.34
Year 2023 Totals	1st 75	2nd 71	3rd 70	4th 76	Total 292 292	Rounds Played 4 4	Avg Score 73.00 73.00	Finish T41	Money 71,000.00 \$71,000.00	1989 1992 1995 Totals	77 74 72	71 67 72	76 67 67	72 68 72	296 276 283 4212	4 4 4 58	74.00 69.00 70.75 72.62	T55 T7 T38	3,740.00 37,830.00 6,630.00 \$111,541.00
KIM, SI	woo	0				Doundo	Ava			KIZZIR	E, PA	TTO	N						
Year 2016 2017 2018 2019 2020 2021 2022 2023	1st 71 76 71 69 73 73 72 71	2nd 69 71 67 70 73 70 71 68	3rd 80 70 76 70 68 71 71	4th 73 72 72 74 72 71 73	Total 293 147 280 287 290 283 285 283	Rounds Played 4 2 4 4 4 4 4 4	Avg Score 73.25 73.50 70.00 71.75 72.50 70.75 71.25 70.75	Finish T74 WD T29 T41 T18 T9 T13 4	Money 16,235.00 0.00 56,589.17 31,850.00 127,875.00 262,725.00 221,400.00 980,000.00	Year 2016 2017 2018 2019 2021 2022 Totals	1st 73 78 72 75 76 78	2nd 67 73 72 74 73 78	3rd 70 73	4th 71 MDF	Total 281 151 217 149 149 156 1103	Rounds Played 4 2 3 2 2 2 2 15	Avg Score 70.25 75.50 72.33 74.50 74.50 78.00 73.53	Finish T38 CUT T74 CUT CUT CUT	Money 34,000.00 0.00 16,732.00 0.00 0.00 0.00 \$50,732.00
Totals					2148	30	71.60	\$	1,696,674.17	KJELD	SEN,	SOF	REN			Danada	A		
Year 2023 Totals	1st 79	2nd 75	3rd	4th	Total 154 154	Rounds Played 2	Avg Score 77.00 77.00	Finish CUT	Money 0.00 \$0.00	Year 2016 2017 Totals	1st 71 72	2nd 69 73	3rd 64 71	4th 74 81	Total 278 297 575	Rounds Played 4 4 8	Avg Score 69.50 74.25 71.88	Finish T20 T71	Money 88,642.85 17,139.00 \$105,781.85
KIM, WI	HFF									KLAUK	(, JEF	FF				Dde			
Year 2018 2019 Totals	1st 73 79	2nd 67 67	3rd 67	4th 73	Total 280 146 426	Rounds Played 4 2 6	Avg Score 70.00 73.00 71.00	Finish T29 CUT	Money 56,589.16 0.00 \$56,589.16	Year 2009 Totals	1st 76	2nd 71	3rd 79	4th 73	Total 299 299	Rounds Played 4 4	Avg Score 74.75 74.75	Finish T69	Money 12,120.00 \$12,120.00
KINGST	τοN	JΔM	FS		.20	·			400,000.10	KNOST						Rounds	Avg	.	
Year 2008 Totals	1st 76			4th		Rounds Played 2 2	Avg Score 80.50 80.50	Finish CUT	Money 0.00 \$0.00	Year 2011 2012 2015 Totals	70 78 70	2nd 76 76 75	3rd	4tn	146 154 145 445	Played 2 2 2 6	73.00 77.00 72.50 74.17	Finish CUT CUT CUT	Money 0.00 0.00 0.00 \$ 0.00
KIRK, C	CHRI	S				Rounds	Avg			KNOX,	KEN	NY							
Year 2011 2012 2013 2014 2015 2016 2017 2018 2021 2022 2023	1st 70 75 74 66 69 73 76 75 67 75 74	2nd 77 70 74 70 71 70 76 69 74 68 74	75 74 76 66 74 76	4th 71 68 69 75 73 75	Total 147 291 148 278 285 143 152 285 288 294 148	Played 2 4 4 4 2 2 4 4 4 4 2 2	73.50 72.75 74.00 69.50 71.25 71.50 76.00 71.25 72.00 73.50 74.00	Finish CUT T25 CUT T4 T36 CUT CUT T52 T26 T53 CUT	Money 0.00 40,776.93 0.00 272,800.00 29,837.50 0.00 0.00 20,754.80 67,890.00 27,994.29 0.00	Year 1986 1987 1988 1989 1990 1991 1992 1993 Totals	1st 72 68 76 71 76 71 75 81	2nd 69 71 73 76 78 71 77 75	3rd 73 75 73 72 74 73	4th 71 75 72 71 74	Total 285 289 294 290 228 289 152 156 1983	4 4 4 4 3 4 2 2	Avg Score 71.25 72.25 73.50 72.50 76.00 72.25 76.00 78.00 73.44	Finish T29 T54 T53 T24 T43 T38 CUT CUT	Money 3,628.00 2,710.00 2,784.00 8,921.67 2,922.00 4,560.00 0.00 0.00 \$25,525.67
Totals					2459	34	72.32		\$460,053.52	KNOX,				//th		Rounds Played	Avg	Einiak	Money
Year 2014 2015 2016 2017 2018 2019 2020 2023 Totals	1st 69 67 72 70 70 75 74 75		3rd 76 69 70 73 73	4th 69 70 71 MDF 72		Rounds Played 4 4 2 4 3 4 2 2 25	Avg Score 71.50 69.25 73.00 70.00 72.33 71.75 74.00 77.00 71.80	Finish	Money 18,062.67 179,800.00 0.00 281,662.50 16,732.00 31,850.00 0.00 0.00 \$528,107.17	Year 2014 2015 2016 2017 2018 2019 2021 2022 Totals	1st 73 66 73 71 74 68 72 81	73 74 69 70 69 73 73 76	73 70 78 69 72 75	68 75 76 72 71 75	146 281 287 295 284 284 295 157 2029	2 4 4 4 4 4 4 2	73.00 70.25 71.75 73.75 71.00 71.00 73.75	CUT T18 64 T65 T44 T27 T57 CUT	Money 0.00 78,120.00 18,020.00 18,183.00 25,721.00 63,245.00 21,111.00 0.00 \$224,400.00

косн	, GAF	RY				Rounds	Δνα			KUCH	AR, N	IATT				Rounds	Avg		
Year 1976 1978 1979 1983 1984 1985 1986 1988 Totals	1st 79 71 78 69 69 79 73 73	2nd 75 70 74 79 71 73 73 75	3rd 85 74 78 74 73 80 70	4th 77 80 73 71 74	Total 316 295 303 293 287 152 226 291 2163	Played 4 4 4 4 2 3 3 4	Avg Score 79.00 73.75 75.75 73.25 71.75 76.00 75.33 72.75 74.59	Finish 70 T24 T42 T41 T10 CUT WD T35	Money 300.00 1,969.83 1,270.00 2,108.33 12,500.00 0.00 5,011.67 \$23,159.83	Year 2002 2003 2007 2008 2009 2010 2011 2013 2014 2015	1st 74 76 68 68 73 71 69 68 74	2nd 72 75 73 72 67 68 71 70 69	3rd 67 69 71 71 69 68 70 69 70	71 68 77 71 70 65 68 70	Total 284 151 278 288 282 278 273 276 282 283	Played 4 2 4 4 4 4 4 4 4 4 4 4	71.00 75.50 69.50 72.00 70.50 69.50 68.25 69.00 70.50 70.75	Finish T32 CUT T13 T10 T5 T8 T2 1 T15 T26	Money 22,860.00 0.00 120,000.00 120,666.66 219,000.00 180,000.00 545,600.00 1,116,000.00 102,300.00 45,880.00
KODA	IRA, S	SATO	SHI			Rounds	Avg			2016 2017	66 69	66 70	70 67	74 73 73	275 279	4	68.75 69.75	T4 T4	334,687.50 382,800.00
Year 2018 Totals	1st 74	2nd 73	3rd	4th	Total 147 147	Played 2	73.50 73.50	Finish CUT	0.00 \$0.00	2018 2019 2020 2021	71 73 76	68 74 67	72 76	67 73	278 147 292	4 2 4	69.50 73.50 73.00	T13 CUT T32 WD	139,018.00 0.00 51,925.00 0.00
KOEPI	KA, B	ROO	KS			Rounds	Avg			2022 2023	70 79	75 67	72 69	74 84	291 299	4	72.75 74.75	T45 62	37,800.00 44,200.00
Year 2015	1st 71	2nd 70	3rd 69	4th 78	288	Played 4	Score 72.00	Finish T52	Money 14,458.40	Totals KUEH	NE L	V VIK			4536	64	70.88	\$	3,462,737.16
2017 2020 Totals	69 72	73 75	71 73	74 80	287 300 875		71.75 75.00 72.92	T31 T62	52,743.75 20,088.00 \$87,290.15	Year	1st		3rd	4th	Total	Rounds Played	Avg Score	Finish	Money
KOHLI	FS. B	EN			010		12.02		401,200.10	2003 2004	77 75	76 74			153 149 302	2 2 4	76.50 74.50 75.50	CUT	0.00 0.00 \$0.00
Year	1st	2nd	3rd	4th		Rounds Played	Avg Score	Finish	Money	Totals KUES	T. PE	ΓER			302	4	75.50		\$0.00
2013 Totals	76	75			151 151	2 2	75.50 75.50	CUT	0.00 \$0.00	Year	1st	2nd	3rd	4th	Total	Rounds Played		Finish	Money
KOKR	AK, J	ASO	N			Rounds	Avg			2020 Totals	77	73			150 150	2 2	75.00 75.00	CUT	0.00 0.00
Year 2013	1st 76	2nd 77	3rd	4th	153	Played 2	Score 76.50	Finish	Money 0.00	KURA	мот	O, MA	SAH	IRO		Rounds	Avg		
2015 2016 2017 2018 2019 2020 Totals	70 72 73 76 71 79	78 72 67 82 73	70 72	78 75	148 144 288 158 291 79 1261		74.00 72.00 72.00 79.00 72.75 79.00 74.18	CUT CUT T35 CUT T62 WD	0.00 0.00 42,891.00 0.00 19,474.00 0.00 \$62,365.00	Year 1982 1983 1984 1986 1989 1993	1st 76 74 73 74 74 75	2nd 79 71 76 70 82 79	3rd 69 72 74	78 72 74	Total 155 292 293 292 156 154	Played 2 4 4 4 2 2 2		Finish CUT T37 T32 T65 CUT CUT	Money 0.00 2,370.00 3,394.00 1,550.00 0.00 0.00
KRAF	Γ, GR	EG				Doundo	Aum			Totals	70	10			1342	18	74.56	001	\$7,314.00
Year 1994 1995	1st 74	2nd 78 73	3rd	4th	Total 152 147	Rounds Played 2 2	Avg Score 76.00	Finish CUT	Money 0.00 0.00	LABE Year	LLE II 1st	-		4th	Total	Rounds Played	Avg Score	Finish	Money
1995 1997 1998 1999	74 71 67 77	70 74 76	72 76	69	213 286 153	3 4 2	73.50 71.00 71.50 76.50	T26 T44	13,775.00 7,040.00 0.00	2007 Totals	74	74	0.4		148 148	2	74.00 74.00	CUT	0.00 \$0.00
2000 2008	70 71	73 81	68	71	282 152	4	70.50 76.00	CUT T13 CUT	58,125.00 0.00	LADE	HOFF	GRE	G			Rounds	Avg		
Totals					1385	19	72.89		\$78,940.00	Year 1988	1st 73	2nd 72	3rd 76	4th 74	295	Played 4	Score 73.75	Finish T58	Money 2,693.34
KRAF1			3rd	44h	Total	Rounds Played	Avg	Finish	Money	Totals LAHIF	DI ANI	DDA	N		295	4	73.75		\$2,693.34
Year 2012 2017 2018 2019 Totals	73 78 73 73 73	2nd 77 76 68 77	70	70	150 154 281 150 735	2 2 4 2	75.00 77.00 70.25 75.00 73.50	T35 CUT	Money 0.00 0.00 46,947.50 0.00 \$46,947.50	Year 2016 2017 2018 2019	1st 70 74 71 67	2nd 72 70 69 76	3rd 69 69 69 75	4th 75 65 73 71	286 278 282 289	Rounds Played 4 4 4 4	71.50 69.50 70.50 72.25	Finish T61 T2 T37 T52	Money 18,360.00 765,600.00 41,830.00 21,221.20
KRATZ						Rounds	Avg			2022 Totals	74	73			147 1282	2 18	73.50 71.22	CUT	0.00 \$847,011.20
Year 1977 1978 1979 1980 1981 1982 1985 1986 1987 1994 Totals	1st 77 72 81 78 80 73 69 84 72 73	2nd 82 70 76 70 72 71 80 72 74		74 81 72 79 73 76 75	Total 159 285 319 293 80 298 284 164 292 300 2474	Played 2	79.50 71.25 79.75 73.25 80.00 74.50 71.00 82.00 73.00 74.97	Finish CUT 2 74 T47 WD T67 3 CUT 65 T72	Money 0.00 28,500.00 1,000.00 1,680.00 0.00 1,525.00 37,780.00 0.00 2,575.00 2,955.00 \$76,015.00	Year 2010 2011 2013 2014 2015 2017 2018 2021 2022	72 75 71 78 72 71 72 71 72 74 72	2nd 71 71 75 74 74 68 66 72 73	3rd 73 71 75 72 74 71	4th 75 76 78 69 74 74	Total 291 146 293 152 146 292 279 294 290	Rounds Played 4 2 4 2 2 2 4 4 4 4 4 4 4	Avg Score 72.75 73.00 73.25 76.00 73.00 73.00 69.75 73.50 72.50	Finish T60 CUT T53 CUT CUT T52 T23 T53 T37	Money 13,020.00 0.00 14,353.00 0.00 0.00 20,288.40 76,985.00 21,994.50 51,000.00
KRES	GE, C	LIFF				Rounds	Avg			Totals					2183	30	72.77		\$197,640.90
Year 2001	1st 71	2nd 75	3rd 74	4th 75	295	Played 4	Score 73.75	Finish T60	Money 8,938.00	LAME	•			441.	T-4-1	Rounds	Avg	Fig.1-1	V
2007 2008 2009 Totals	70 73 79	79 73 72	74	68	149 288 151 883	2 4 2 12	74.50 72.00 75.50 73.58	CUT T10 CUT	0.00 120,666.67 0.00 \$129,604.67	Year 2010 2011 Totals	1st 75	2nd 72	3rd	4th	147 147	Played 2 2	73.50 73.50	Finish CUT WD	0.00 0.00 0.00 \$0.00

LANCA	STE	R, NE	AL						
Year 1992 1994 1995 1998 2000 Totals	1st 69 71 78 73 74	2nd 75 79 78 69 71	3rd 68 68 74	4th 72 71 76	Total 284 150 156 281 295 1166	Rounds Played 4 2 2 4 4 4 16	Avg Score 71.00 75.00 78.00 70.25 73.75 72.88	Finish T48 CUT CUT T16 T68	Money 3,267.33 0.00 0.00 30,863.00 6,169.00 \$40,299.33
LANDE	RY, Al	NDRE	W			Rounds	Avg		
Year 2018 2019 2020 Totals	1st 71 78 79	2nd 73 73 75	3rd 68	4th 76		Played 4 2 2 8	Score 72.00 75.50 77.00 74.13	Finish T65 CUT CUT	Money 18,423.00 0.00 0.00 \$18,423.00
LANGE	R, B	ERNI	HAR	D					
Year 2003 2005 Totals	1st 79 74	2nd 75 74	3rd	4th		Rounds Played 2 2 4	Avg Score 77.00 74.00 75.50	Finish CUT CUT	0.00 0.00 \$0.00
LANG	łAM,	FRA	NKL	IN					
Year 2000 2001 2002 Totals	1st 77 74 72	2nd 72 73 75	3rd 73	4th 72		Rounds Played 2 4 2 8	Avg Score 74.50 73.00 73.50 73.50	Finish CUT T49 CUT	Money 0.00 10,229.50 0.00 \$10,229.50
LANGL	EY, S	SCOT	T			Rounds	Avg		
Year 2014 2015 2016 Totals	1st 72 70 71	2nd 66 72 74	3rd 67 77	4th 79 75	Total 284 294 145 723	Played 4 4 2 10	Score 71.00 73.50 72.50 72.30	Finish T28 T68 CUT	Money 38,646.66 12,524.00 0.00 \$51,170.66
LANNE	R, M	ATS							
Year 1987 Totals	1st 78	2nd 80	3rd	4th		Rounds Played 2 2	Avg Score 79.00 79.00	Finish CUT	0.00 \$0.00
LARRA	ZAB	AL, A	ΙLΕJ	AND		Rounds	Avg		
Year 2003 Totals	1 st 88	2nd 77	3rd	4th		Played 2	Score 82.50 82.50	Finish CUT	0.00 \$0.00
LASHL	EY, N	IATE				Rounds	Avg		
Year 2020	1st	2nd	3rd	4th		Played	Score	Finish WD	Money 0.00
2022 Totals	75	74			149 149	2 2	74.50 74.50	CUT	0.00 0.00
LAWRE	ENCE	, THE	RIST	ON		Rounds	Aum		
Year 2023 Totals	1st 81	2nd 72	3rd	4th	Total 153 153	Played 2	Avg Score 76.50 76.50	Finish CUT	0.00 \$0.00
LAYCO	CK,	SCO	П			Rounds	Avg		
	1st	2nd	3rd	4th	Total 148	Played	Score 74.00	Finish CUT	Money 0.00
Year 2002 2003 Totals	75 74	73 73			147 295	4	73.50 73.75	CUT	0.00 \$0.00
Year 2002 2003	75 74	73	EN		295			CUT	

LEE, D	ANN	Y				Darmala	A		
Year 2009 2015 2016 2017 2018 2019 2020 2021 2022 Totals	1st 79 75 66 73 83 77 80 80 73	2nd 73 70 75 71 73 71 75 74	3rd 68 75	4th 75 72		Rounds Played 2 2 4 4 2 2 1 2 2 2 2	Avg Score 76.00 72.50 71.00 72.75 78.00 74.00 80.00 77.50 73.50 74.19	Finish CUT CUT T52 T49 CUT CUT CUT WD CUT CUT	Money 0.00 0.00 19,822.00 21,982.00 0.00 0.00 0.00 0.00 0.00 \$41,804.00
LEE, D	ONG	-HWA	AN "I	D.H."		Rounds	Avg		
Year 2016 Totals	1st 75	2nd 75	3rd	4th		Played 2	Score 75.00 75.00	Finish CUT	0.00 \$0.00
LEE, K	YOU	NG-H	001	I "K.		Davinda	A		
Year 2019 2021 2022 2023 Totals	1st 68 74 67 75	2nd 67 71 70 76	3rd 72 79 75	4th 79 74 82		Rounds Played 4 4 4 2 14	Avg Score 71.50 74.50 73.50 75.50 73.00	Finish T37 T65 T53 CUT	Money 41,860.00 19,902.00 27,994.28 0.00 \$89,756.28
LEE, N	IIN W	00				Rounds	Avg		
Year 2022 Totals	1st 77	2nd 72	3rd	4th	Total 149 149			Finish CUT	0.00 \$0.00
LEE, R	ICHA	RD F	ł.			Rounds	Avg		
Year 2013 2014 Totals	1st 73 76	2nd 71 68	3rd 72 76	4th 75 69		Played 4 4 8	Score 72.75 72.25 72.50	Finish T41 T57	Money 20,556.45 13,764.00 \$34,320.45
LEE, S	TAN					Dde	A		
Year 1977 1978 Totals	1st 75 76	2nd 76 74	3rd 71	4th 77	Total 299 150 449	Rounds Played 4 2 6	Avg Score 74.75 75.00 74.83	Finish T48 CUT	Money 890.00 0.00 \$890.00
LEGG	ATT, I	AN				Davinda	A		
Year 2002 2003 Totals	1st 72 70	2nd 75 76	3rd 74	4th 73	Total 147 293 440	Rounds Played 2 4 6	Avg Score 73.50 73.25 73.33	Finish CUT T40	Money 0.00 19,500.00 \$19,500.00
LEHMA	AN, T	ОМ				Rounds	Avg		
Year 1992 1993 1994 1995 1996 1997 1998 2000 2002 2003 2004 2007 2008 2009 2010 Totals	1st 71 77 67 71 73 68 70 72 68 74 74 71 76 71	2nd 72 69 67 69 72 70 70 73 71 73 69 71 70 74 73	3rd 71 67 71 74 70 70 73 72 71 73 71 72 74 70	4th 69 67 70 70 72 68 73 70 71 73 71 73 74	Total 283 146 268 281 287 213 280 284 288 282 147 286 289 292 287 4200		Score 70.75 73.00 67.00 67.00 70.25 71.75 71.00 70.50 73.50 72.25 73.00 71.75 71.79	Finish T42 CUT 1 T29 T30 T26 T11 T19 T41 T22 CUT T24 T45 T9 T45 T41	Money 4,420.00 0.00 270,000.00 11,050.00 10,240.00 13,775.00 46,640.00 30,906.00 11,780.00 0.00 39,725.00 17,160.00 84,000.00 18,600.00 21,600.00 \$623,096.00

LEISHI	MAN,	MAR	C			Rounds	A			LEWIS	, J.L.					Darmala	A		
Year 2009 2010 2011 2012 2013 2014 2015	1st 74 76 73 72 74 71 69	2nd 74 75 71 75 72 68 67	3rd 70 66 75 77 73 71	4th 77 81 75 68 73 69	Total 295 151 291 297 291 285 276	Played 4 2 4 4 4 4 4 4	Avg Score 73.75 75.50 72.25 74.25 72.75 71.25 69.00	Finish T58 CUT 62 T58 T41 T37 T5	13,320.00 0.00 13,392.00 13,702.00 20,556.44 25,420.00 226,300.00	Year 2000 2002 2003 2004 2006 Totals	1st 74 75 77 70 74	2nd 74 70 69 72 74	3rd 70 68 85 70 72	4th 68 72 76 71 74	Total 286 285 307 283 294 1455	Rounds Played 4 4 4 4 4 20	Avg Score 71.50 71.25 76.75 70.75 73.50 72.75	Finish T33 T42 69 T11 T52	Money 16,378.00 16,650.00 10,100.00 111,300.00 13,409.00 \$167,837.00
2016 2017	69 70	71 70	69 72	68 71	277 283	4 4	69.25 70.75	T11 T15	158,666.67 143,550.00	LI, HA	OTON	IG				Rounds	Avg		
2018 2019 2020 2021 2022 Totals	74 67 72 69 74	70 71 75 75 75	67 69 71 75	76 69 76 76	287 276 294 295 149 3747	4 4 4 2 52	71.75 69.00 73.50 73.75 74.50 71.80	T62 5 T40 T57 CUT	19,046.00 364,000.00 37,665.00 21,111.00 0.00 51,056,729.11	Year 2019 2020 2021 Totals	1st 69 74 74	2nd 72 77 79	3rd 74	4th 71	Total 286 151 153 590	Played 4 2 2 8	71.50 75.50 76.50 73.75	Finish T37 CUT CUT	Money 41,860.00 0.00 0.00 \$41,860.00
LEON/	ARD,	JUST	IN							LIANG	, WEI	NCHC	NG			Rounds	Avg		
Year 1995 1996	1st 73 74	2nd 75 72	3rd 68	4th 71	Total 148 285	Rounds Played 2 4	Avg Score 74.00 71.25	Finish CUT T21	Money 0.00 18,720.00	Year 2010 Totals	1st 72	2nd 75	3rd	4th	Total 147 147	Played 2 2	Score 73.50 73.50	Finish CUT	0.00 \$0.00
1997 1998	72 69	71 70	73 71	71	216 281	3 4	72.00 70.25	T46 T16	5,006.50 30,863.00	LICKLI	ITER	II, FR	ANK			Davinda	A		
1999 2000 2001 2002 2003 2004 2007 2011 2013 2014 2015 Totals	68 70 71 69 71 74 70 73 70 68 73	69 70 73 65 69 76 71 72 76 75 72	74 66 74 72 76 73 79 73 68	70 68 69 74 69 74 73 70 78	281 274 287 280 285 150 288 297 289 289 145 3795	4 4 4 4 4 4 4 4 4 2 53	70.25 68.50 71.75 70.00 71.25 75.00 72.00 74.25 72.25 72.25 72.50 71.60	T7 T2 T30 T16 T11 CUT T55 T71 T34 T57 CUT	76,818.75 272,800.00 24,365.71 72,000.00 120,000.00 0.00 13,620.00 12,152.00 33,480.00 13,764.00 0.00 \$693,589.96	Year 1998 1999 2000 2001 2002 2003 2004 2005 2007 2008 Totals	1st 72 73 76 73 69 72 71 77 75	2nd 70 65 71 76 72 72 75 73 70	3rd 69 73 69 70 81 73	4th 79 72 71 74 75 80	Total 290 283 287 149 285 300 299 150 294 154 2491	Rounds Played 4 4 2 4 4 4 2 2 4 2 34	Avg Score 72.50 70.75 71.75 74.50 71.25 75.00 74.75 75.00 73.50 77.00 73.26	Finish T61 T14 T39 CUT T42 T62 T71 CUT 69 CUT	Money 4,752.00 43,350.00 13,640.00 0.00 16,650.00 10,750.00 10,342.50 0.00 12,120.00 \$111,604.50
LETZIC	S, MIC	HAE	L			D				LIETZK	(F R	RUCE	=						****,***
Year 2009 2010 Totals	1 st 72 67	2nd 70 81	3rd 69	4th 75		Rounds Played 4 2 6	Avg Score 71.50 74.00 72.33	Finish T14 CUT	Money 90,133.33 0.00 \$90,133.33	Year 1976 1977 1978	1st 76 70 74	2nd 78 76 70	3rd 68 73 76	4th 72 74 73	294 293 293	Rounds Played 4 4	Avg Score 73.50 73.25 73.25	Finish T12 T17 T15	Money 3,866.67 3,036.50 3,750.00
LEVEN	SON	GA\	/IN			Rounds	Avg			1979 1980	75 67 74	74 72	72 74	75 75 73	296 288 293	4 4 4	74.00 72.00	T12 T20	6,075.00 3,250.00
Year 1984 Totals	1st 76	2nd 73	3rd 77	4th 73		Played 4 4	Score 74.75 74.75	Finish T60	Money 1,590.00 \$1,590.00	1981 1982 1984 1985 1986	73 68 72 69	75 70 75 79 72	71 71 77 70	70 70 70	293 284 290 151 281	4 4 2 4	73.25 71.00 72.50 75.50 70.25	T24 T6 T22 CUT T15	3,090.00 12,161.50 5,140.67 0.00 10,110.00
LEVI, V	VAYN	E				Rounds	Avg			1987 1988	72 76	71 70	72 71	67 75	282 292	4 4	70.25 70.50 73.00	T24 T41	7,793.33 3,837.14
Year 1979 1980 1981 1982 1984 1987 1988 1989	72 74 80 74 73 72 76 78	2nd 84 74 71 70 74 73 72 74	3rd 73 77 72 69 71 72 71	4th 74 78 86 70 73 69 76	Total 303 303 309 283 291 286 295 152	Played 4 4 4 4 4 4 4 2	Score 75.75 75.75 77.25 70.75 72.75 71.50 73.75 76.00	Finish T42 T72 76 T2 28 T39 T58 CUT	Money 1,270.00 1,501.66 1,500.00 23,100.00 4,200.00 3,980.00 2,693.33 0.00	1989 1990 1991 1994 1995 1996 1997 Totals	73 80 69 72 69 72 75	70 71 74 71 67 77	69 76 74 73 70	71 72 68 72	283 227 289 284 278 149 218 5065	4 3 4 4 4 2 3 70	70.75 75.67 72.25 71.00 69.50 74.50 72.67 72.36	T4 T38 T38 T19 T13 CUT T57	40,835.00 4,300.00 4,560.00 18,180.00 30,033.33 0.00 4,256.00 \$164,275.14
1990 1991	78 73	73 73	76 73	72	227 291	3 4	75.67 72.75	T38 T54	4,300.00 2,748.00	LINDS	EY, P	ΑT				Rounds	Avg		
1992 1993 1994 Totals	72 68 72	72 69 76	70 72 68	71 71 77	285 280 293 3598	4 4 49	71.25 70.00 73.25 73.43	T54 T12 T58	2,951.00 28,350.00 3,345.00 \$79,938.99	Year 1984 Totals	1st 75	2nd 76	3rd 72	4th 78	301 301	Played 4 4	75.25 75.25	Finish T65	Money 1,540.00 \$1,540.00
LEVET	, THC	MAS								LINGM	IERTH	l, DA	VID			Rounds	Avg		
Year 2005 2006 Totals	1st 74 76	2nd 70	3rd 76	4th 74		Rounds Played 4 1 5	73.50	Finish T75 WD	Money 10,395.00 0.00 \$10,395.00	Year 2013 2014 2015 2016	1st 75 72 67 68	2nd 70 72 65 73	3rd 72 70 72 68	4th 77 73 69 70	294 287 273 279	Played 4 4 4 4	73.50 71.75 68.25 69.75	T27	13,702.00 15,148.67 1,116,000.00 59,075.00
LEVIN,	SPE	NCE	₹			Rounds	Avg			2017 2018 2019	65 69 71	74 73 74	71 66 71	73 72 71	283 280 287	4 4 4	70.75 70.00 71.75	T15 T29 T41	143,550.00 56,589.16 31,850.16
Year 2010 2011 2012 2016 Totals	1st 68 77 67 73	2nd 68 71 72 69	3rd 71 69 70	4th 79 75 73		Played 4 2 4 4		Finish T33 CUT T4 T57	Money 30,375.00 0.00 272,800.00 18,955.00 \$322,130.00	2020 2021 2022 2023 Totals	71 82 75 74 78	74 82 73 72 73	73	73	164 148 292 151 2738	2 2 4 2	82.00 74.00 73.00 75.50 72.05	CUT CUT T48 CUT	0.00 0.00 32,040.00 0.00 1,467,954.83

LIPSK	Y, DA	VID								LOUP	E, AN	DREV	٧						
Year 2019 2022	1st 70 71	2nd 70 70	3rd 76 73	4th 72 76		Rounds Played 4 4	Avg Score 72.00 72.50	Finish T48 T37	Money 23,478.00 51,000.00	Year 2016 Totals	1st 76	2nd 77	3rd	4th	Total 153 153	Rounds Played 2 2	Avg Score 76.50 76.50	Finish CUT	Money 0.00 \$0.00
2023 Totals	69	69	72	77	287 865	4 12	71.75	T12	410,000.00 \$484,478.00	LOVE	III, D	AVIS							
LIST, L	UKE					Doundo	Aum			Year	1st	2nd	3rd	4th		Rounds Played	Score	Finish	Money
Year 2017 2018 2019 2020 2021 2022 2023 Totals	1st 73 71 77 70 76 67 73	2nd 75 67 76 68 72 71 74	3rd 73 79 72 71	4th 71 71 77 70		Rounds Played 2 4 2 4 2 4 2 4 2 2 2	Avg Score 74.00 70.50 76.50 72.00 74.00 71.75 72.00 72.45	Finish CUT T37 CUT T10 CUT T26 T16	Money 0.00 \$41,830.00 0.00 \$234,825.00 0.00 89,400.00 275,500.00 \$641,555.00	1986 1988 1989 1990 1991 1992 1993 1994 1995 1996	72 74 75 77 72 70 66 71 73 76	73 81 75 74 74 68 72 70 68 71	70 71 68 72 69 73 70 65 68	73 73 75 69 71 76 73 71	285 155 293 222 289 279 278 290 286 280 209	4 2 4 3 4 4 4 4 4 4 3	71.25 77.50 73.25 74.00 72.25 69.75 69.50 72.50 71.50 70.00 69.67	T29 CUT T41 T16 T38 T19 T10 T45 T53 T6 T10	3,628.00 0.00 5,100.00 14,500.00 4,560.00 16,315.00 36,400.00 4,392.00 3,898.67 56,340.00 45,600.00
LISTER	R, JO	HN				Rounds	Avg			1998 1999	66 76	73 77	66	73	278 153	4	69.50 76.50	T5 CUT	83,600.00 0.00
Year 1977 1978 Totals	1 st 75 76	2nd 74 78	3rd 74	4th 83	306 154 460	Played 4 2 6	76.50 77.00 76.67	Finish T71 CUT	750.00 0.00 \$750.00	2004 2005 2006 2007 2008	70 78 69 75 74	73 73 73 81 74	72 77 77	69 69 73	284 151 288 156 298	4 2 4 2 4	71.00 75.50 72.00 78.00 74.50	T16 CUT T29 CUT T60	84,000.00 0.00 39,962.50 0.00 13,140.00
LITTLE	R, G	ENE				Rounds	Avg			2009 2010	72 72	68 72	69 69	73 76 72	282 289	4	70.50 72.25	T5 T52	219,000.00 14,160.00
Year 1977 1980 1981 Totals	1st 76 76 77	2nd 75 68 76	3rd 70 76	4th 77 77		Played 4 4 2 10	74.50 74.25 76.50 74.80	Finish T45 T63 CUT	Money 940.00 1,546.50 0.00 \$2,486.50	2011 2012 2013 2016 Totals	69 74 73 76	73 72 69	72 71 72	72 72 74	286 289 288 76 5984	4 4 4 1 83	71.50 72.25 72.00 76.00 72.10	T37 T16 T29 WD	27,900.00 99,200.00 40,300.00 0.00 \$811,996.17
LOHR,	вов									LOVE	MAR	(, JAI	ΛIE			Rounds	Avg		
Year 1985 1986 1988 1989 1991	1st 71 72 74 77 71 73	2nd 74 71 83 70 78 70	3rd 77 76 71 75	4th 77 74 77 70	Total 299 293 157 295 149 288	Rounds Played 4 4 2 4 2 4	Avg Score 74.75 73.25 78.50 73.75 74.50 72.00	Finish T54 T67 CUT T51 CUT T68	Money 1,637.75 1,512.00 0.00 3,842.50 0.00 2,626.00	Year 2016 2017 2018 2021 Totals	1st 69 69 67 81	2nd 72 69 73 75	3rd 70 70 73	4th 73 73 69	Total 284 281 282 156 1003	Played 4 4 4 2 14	Score 71.00 70.25 70.50 78.00 71.64	Finish T52 T10 T37 CUT	Money 19,822.00 217,500.00 41,830.00 0.00 \$279,152.00
1994 1996 Totals	74 73	74 68	68 73	73 78	289 292 2062	4 4 28	72.25 73.00 73.64	T38 T65	6,150.00 3,762.00 \$19,530.25	LOWE	1st		3rd	4th	Total	Rounds Played	Avg Score	Finish	Money
LONAF	RD P	FTFF	2		2002	20	73.04		ψ13,330.23	2014 2022	74 74	75 76			149 150	2 2	74.50 75.00	CUT	0.00 0.00
Year	1st	2nd	3rd	4th	Total	Rounds Played	Avg Score	Finish	Money	2023 Totals	77	74			151 450	2 6	75.50 75.00	CUT	0.00 \$0.00
1997 2001	73 75	74 69	74 71	69	221 284	3 4 4	73.67 71.00	T67 T15	3,800.00 65,600.00	LOWE	RY, S	TEVE				Rounds	Avg		
2002 2003 2004 2005 2006 2007 2009 Totals	73 72 71 71 75 72 77	71 72 73 68 72 76 76	70 75 70 67 76	70 69 69 76 72	284 288 283 282 295 148 153 2238	4 4 4 4 2 2 31	71.00 72.00 70.75 70.50 73.75 74.00 76.50 72.19	T32 T21 T11 T17 T57 CUT CUT	22,860.00 56,000.00 111,300.00 79,750.00 12,765.00 0.00 \$352,075.00	Year 1994 1996 1997 1998 1999 2000 2001	1st 71 67 74 73 75 73 72	2nd 70 71 73 71 74 66 70	3rd 69 71 66 71 66 78	4th 72 72 67 73 77	Total 282 281 213 282 149 278 297	Played 4 4 3 4 2 4 4	70.50 70.25 71.00 70.50 74.50 69.50 74.25	Finish T11 T11 T26 T23 CUT T5 66	Money 34,500.00 43,200.00 13,775.00 19,580.00 0.00 113,150.00 8,528.00
LONG,	ADA	M				Rounds	Avg			2002 2003 2005	73 70 70	72 76 75	68 73 74	70 74 77	283 293 296	4 4 4	70.75 73.25 74.00	T27 T40 78	31,950.00 19,500.00 10,120.00
Year 2019 2020 2021 2022 2023	76 73 67 76 81	2nd 77 75 77 75 71	3rd 71	4th 73	Total 153 148 288 151 152	Played 2 2 4 2 2 2	76.50 74.00 72.00 75.50 76.00	Finish CUT CUT T26 CUT CUT	Money 0.00 0.00 67,890.00 0.00 0.00	2006 2007 2008 2009 Totals	75 68 70 76	75 70 71	73 75 71	73 71 77	75 289 286 295 3599	1 4 4 50	75.00 72.25 71.50 73.75 71.98	WD T59 T6 T58	0.00 13,200.00 201,000.00 13,320.00 \$521,823.00
Totals					892	12	74.33		\$67,890.00	LOWF	Y, SH	ANE				Rounds	Avg		
LONG,		ادعار	2-4	Ath		Rounds	Avg	Cinia!	V	Year 2013	1st 78	2nd 78		4th	156	Played 2	Score 78.00	CUT	Money 0.00
Year 2021 Totals	81	72	3ra	4tn	153 153	Played 2 2	76.50 76.50	Finish CUT	Money (A) \$0.00	2017 2018 2020 2021	72 73 73 69	68 69 75 71	70 73 72	73 70 70	283 285 148 282	4 4 2 4	70.75 71.25 74.00 70.50	T15 T52 CUT T6	143,550.00 20,754.80 0.00 313,875.00
LOTT,	LYN					Rounds	Avg			2021 2022 2023	69 69	72 76	72 70	76 73	289 288	4 4	72.25 72.00	T32 T16	68,520.00 275,500.00
Year 1976 1977	1st 74 71	2nd 76 75	3rd 79 74	4th 78 70		Played 4		Finish T60 T11	Money 395.00 4,950.00	Totals	III N				1731	24	72.13		\$822,199.80
1978 Totals	75	78	, 7	, 0	153 750	2	76.50 75.00	CUT	0.00 \$ 5,345.00	LU, Cl Year	IIEN 1st			4th	Total	Rounds Played	Avg Score	Finish	Money
										1983 1988 Totals	77 71	77 79	Jiu	701	154 150 304	2 2	77.00 75.00 76.00	CUT	0.00 0.00 \$ 0.00

LU, LIA	NG-I	HUAN	١			Daumda	A			MAG	EE, Al	NDRE	W			Davinda	A		
Year 1977 1978 1980 1981 1983 Totals	1st 75 73 75 76 70	2nd 77 76 74 76 84	3rd 78 75 79 78	4th 76 84 75 77	Total 306 308 303 307 154 1378	Rounds Played 4 4 4 4 2 18	Avg Score 76.50 77.00 75.75 76.75 77.00 76.56	Finish T71 T71 T72 72 CUT	Money 750.00 750.00 1,500.67 1,510.00 0.00 \$4,510.67	Year 1988 1989 1990 1991 1992 1993	70 76 80 78 71	2nd 70 72 74 74 67 73 75	3rd 68 69 76 71 81	4th 74 77 69 74		Rounds Played 4 4 3 2 4 4 4 2	Avg Score 70.50 73.50 76.67 76.00 69.50 75.00 77.00	Finish T4 T45 T59 CUT T14 73 CUT	Money 39,115.00 4,265.00 2,180.00 0.00 22,100.00 2,716.00 0.00
LUCK,	CUR	TIS				Rounds	Avg			1995 1997	74 69	72 75	71		146 215	2	73.00 71.67	CUT T38	0.00 7,600.00
Year 2017 2022 Totals	1st 77 78	2nd 70 73	3rd 75	4th 77	Total 299 151 450	Played 4 2 6	Score 74.75 75.50 75.00	Finish T73 CUT	Money 16,791.00 0.00 \$16,791.00	1998 1999 2000 2001 2002	67 71 76 74 72	71 74 71 70 74	68 70 71 74 71	69 68 66 74 71	275 283 284 292 288	4 4 4 4	68.75 70.75 71.00 73.00 72.00	2 T14 T20 T49 T56	237,600.00 43,350.00 34,844.00 10,229.50 10,125.00
LUITEN	1, JO	OST				Rounds	Avg			Totals					3473	48	72.35		\$414,124.50
Year 2011	1st 76	2nd	3rd	4th	Total 76	Played	Score 75.00	Finish DQ	Money 0.00	MAG	GERT	JEF	-			Rounds	Avg		
2019 Totals	73	71	74	73	291 367	4 5	72.75 73.40	T62	19,474.00 \$19,474.00	Year 1991 1992 1993		2nd 80 67 72	3rd 66 68	73 67	Total 151 277 280	Played 2 4 4	75.50 69.25 70.00	Finish CUT T12 T12	Money 0.00 28,600.00 28,350.00
LUNDE	, BIL	L				Rounds	Avg			1994 1995	71	74 73	66	70	281 146	4 2	70.25 73.00	T9 CUT	42,000.00 0.00
Year 2011 Totals	1st 74	2nd	3rd	4th	Total 74 74	Played 1 1	74.00 74.00	Finish WD	Money 0.00 \$0.00	1996 1997 1998 2000	74 71 75	71 76 69	71 74 74	69 73	285 221 291 151	4 3 4 2	71.25 73.67 72.75 75.50	T21 T67 T64 CUT	18,720.00 3,800.00 4,620.00
LYE, M	ARK					Rounds	Avg			2000 2002 2003	72 68	75 67 73	74 71	70 80	283 292	4 4	70.75 73.00	T27 T34	0.00 31,950.00 25,250.00
Year 1977 1978 1980 1981	1st 68 79 72 75	2nd 73 75 77 74	3rd 70 70 70 76	4th 82 77 72	Total 293 154 296 297	Played 4 2 4 4	Score 73.25 77.00 74.00 74.25	Finish T17 CUT T57 T41	Money 3,036.50 0.00 1,585.00 2,020.00	2003 2004 2006 2010 Totals	73 73 74	69 76 73	76	73	291 149 147 3245	4 2 2 45	72.75 74.50 73.50 72.11	T51 CUT CUT	12,521.25 0.00 0.00 \$195,811.25
1982 1983	75 77	72 72	76 76	71 72	294 297	4	73.50 74.25	T55 T58	1,680.00 1,706.50	MAH	AFFE'	/, JOH	IN			Rounds	Avg		
1984 1985 1986 1990 Totals	72 72 75 78	72 72 70 78	73 78 72 69	76 74 70	293 296 287 225 2732	4 4 3 37	73.25 74.00 71.75 75.00 73.84	T32 T41 T44 T30	3,394.00 2,500.00 2,220.00 6,650.00 \$24,792.00	Yea i 1978 1979 1980 1981	75 78 72 72	2nd 76 78 67 73	72 72 71	70 74 73	Total 151 298 285 289	Played 2 4 4 4	75.50 74.50 71.25 72.25	Finish CUT T22 T8 T12	Money 0.00 2,880.00 7,800.00 7,700.00
LYLE, S	SAND	Υ				Damete				1982 1983	77	74 75			152 152	2	76.00 76.00	CUT	0.00 0.00
Year 1987 1989 1990 1996 Totals	1st 69 76 79 72	2nd 70 73 80 74	3rd 69 73 77	4th 69 71 73	Total 277 293 159 296 1025	Rounds Played 4 4 2 4 14	Avg Score 69.25 73.25 79.50 74.00 73.21	Finish T6 T41 CUT T73	Money 26,038.34 5,100.00 0.00 3,474.00 \$34,612.34	1984 1985 1986 1987 1988 1989 1990	71 73 68 69 68 74 84 71	83 77 71 71 73 75 73 74	69 69 65 73 67 72 69	73 69 73 73 72 75	154 292 277 278 287 288 229 289	2 4 4 4 4 4 3 4	77.00 73.00 69.25 69.50 71.75 72.00 76.33 72.25	T24 T5 T9 T19 T16 T53 T50	0.00 4,784.71 21,110.00 19,480.00 12,283.33 15,056.00 2,293.34 3,328.00
MACKA	AY, R	OGE	R			Rounds	Avg			1994 1995	73 72	75 72	72 72	74 70	294 286	4	73.50 71.50	T60 T53	3,255.00 3,898.67
Year 1988 Totals	1st 72	2nd 75	3rd 80	4th	Total 227 227	Played 3	Score 75.67 75.67	Finish WD	0.00 \$0.00	Totals	AN, H	JNTE	R		4001	55 Rounds	72.75		\$103,869.05
MACKE	ENZIE	E, WII	LL							Year 2004		2nd 70	3rd 75	4th 74		Played	Avg Score 73.25	Finish 61	Money 11,445.00
Year 2007 2009 2014 2015 Totals	1st 67 70 72 73	2nd 73 73 75 77	3rd 65 73	4th 72 68	Total 277 284 147 150 858	Rounds Played 4 4 2 2 12	Avg Score 69.25 71.00 73.50 75.00 71.50	Finish T11 T10 CUT CUT	Money 144,000.00 150,000.00 0.00 0.00 \$294,000.00	2008 2009 2010 2011 2012 2013 2014	76 74 75 69 72 73 68	76 69 72 72 73 68 70	70 69 77 75 73	73 71 68 70 73	152 286 147 281 290 286 284	2 4 2 4 4 4 4	73.25 76.00 71.50 73.50 70.25 72.50 71.50 71.00	CUT T14 CUT T13 T19 T16 T28	90,133.33 0.00 112,840.00 72,540.00 93,000.00 38,646.67
MACPH	IERS	ON,	BRY	DEN		Rounds	Avg			2016 2017	80 75	72 73			152 148	2	76.00 74.00	CUT	0.00 0.00
Year 2012	1st 79	2nd 70	3rd	4th	Total 149	Played	Score 74.50	Finish CUT	Money 0.00	Totals					2319	32	72.47		\$418,605.00
Totals	. •				149	2	74.50	-0.	\$0.00		LINGE	-		4		Rounds	Avg	.	.,
										Year 2007 2008 2009 2010 Totals	75 71 75 76	2nd 73 74 74 70	3rd 74	4th 69	Total 148 288 149 146 731	Played 2 4 2 2 10	74.00 72.00 74.50 73.00 73.10	Finish CUT T10 CUT CUT	Money 0.00 120,666.67 0.00 0.00 \$120,666.67
										MAL	LON, I	BOB							

Year 1978 Totals | No. | No.

0.00 **\$0.00**

MALNA	TI, P	ETER	2							1	MARTI	N, DC	OUG							
Year 2016 2019 2021 2022 2023 Totals	1st 72 72 72 81 74 78	2nd 71 72 71 76 84	3rd 69	4th 69		Rounds Played 2 4 2 2 2 2 12	Avg Score 71.50 70.50 76.00 75.00 81.00 74.08	Finish CUT T17 CUT CUT CUT	Money 0.00 127,400.00 0.00 0.00 0.00 \$127,400.00		Year 1992 1994 1995 1996 1997 1998 Totals	1st 77 72 71 78 71 70	2nd 72 75 73 73 72 78	3rd 75 70 73	4th 74 68		Rounds Played 2 4 4 2 3 2 17	Avg Score 74.50 74.00 70.50 75.50 72.00 74.00 73.06	Finish CUT T67 T34 CUT T46 CUT	Money 0.00 3,105.00 8,967.50 0.00 5,006.50 0.00 \$17,079.00
MALTB						Rounds	Avg				MARU	YAMA	, SH	IGEK	1					
Year 1976 1977 1978 1979 1980 1981 1982 1983 1984 1985 1986 1987	71 72 71 73 76 72 68 74 70 72 71 73 73	2nd 71 75 76 92 77 74 66 74 73 70 75 71 72	70 70 80 75 75 74 73 72 75 71 70	76 78 81 72 74 74 67 75 70 74 75	288 295 308 165 153 293 283 296 283 289 291 289 290	Played 4 4 4 4 4 4 4 4 4 4 4 4 4 4 4 4 4 4 4	72.00 73.75 77.00 82.50 76.50 73.25 70.75 74.00 70.75 72.25 72.75 72.25 72.50	Finish P1 T29 T71 CUT CUT T24 T2 T52 T3 T10 T61 T54 T33	40,000.00 1,429.16 750.00 0.00 3,090.00 23,100.00 1,800.00 26,000.00 12,856.00 1,585.00 2,710.00 5,862.50		Year 1997 1999 2000 2001 2002 2003 2004 2005 2006 2007 Totals	1st 74 71 73 70 74 69 71 73 73 77	2nd 67 80 69 75 66 75 71 72	68 70 67 72 76 72	70 73 70 73 72 73	Total 141 151 280 288 277 289 290 290 73 149 2228	Rounds Played 2 2 4 4 4 4 4 1 1 2 31	Avg Score 70.50 75.50 70.00 72.00 69.25 72.25 72.50 73.00 74.50 71.87	Finish WD CUT T10 T37 T4 T24 T46 T57 WD CUT	Money 0.00 0.00 80,600.00 19,270.00 169,650.00 44,000.00 12,265.00 0.00 0.00 \$340,338.00
1989 1990 1991	79 77 84	73 73 75	78		152 228 159	2 3 2	76.00 76.00 79.50	CUT T43 CUT	0.00 2,922.00 0.00		MASSE				441-	T-4-1	Rounds	Avg	Fluide	
1992 1993 1994 1995 1996	73 72 75 71 76	72 77 77 75 75	71	71	287 149 152 146 151	4 2 2 2 2	71.75 74.50 76.00 73.00 75.50	T65 CUT CUT CUT CUT CUT	2,704.00 0.00 0.00 0.00 0.00		Year 1977 1978 1979 Totals	73 80 76	73 73 73 75	3rd 75 76	4th 74 79	295 153 306 754	Played 4 2 4 10	73.75 76.50 76.50 75.40	Finish T29 CUT 61	Money 1,429.17 0.00 1,045.00 \$2,474.17
1997 1998 1999	77 76 75	73 75 82			150 151 157	2 2 2	75.00 75.50 78.50	CUT CUT CUT	0.00 0.00 0.00		MASSE	RIO,	JIM				Rounds	Avg		
2000 2001 2002 Totals	84 72 84	79 78			84 151 162 5802	1 2 2 78	84.00 75.50 81.00 74.38	WD CUT CUT	0.00 0.00 0.00 0.00 \$124,808.66		Year 1976 1977 Totals	1st 81 77	2nd 78 73	3rd 74	4th 77	159 301 460	Played 2 4 6	79.50 75.25 76.67	Finish CUT T58	0.00 806.25 \$806.25
MANN,	вов	3				Rounds	Avg				MAST,	DICK					Rounds	Avg		
Year 1979 Totals	1st 76	2nd 76	3rd 78	4th 70		Played 4 4	75.00 75.00	Finish T30	Money 1,821.50 \$1,821.50		Year 1986 Totals	1st 80	2nd 70	3rd	4th	Total 150 150	Played 2 2	75.00 75.00	Finish CUT	0.00 \$0.00
MARIN	O, S1	ΓEVE				Rounds	Avg				MATHI	S, DA					Rounds	Avg		
Year 2007 2008 2009	1st 73 76 68	2nd 71 76 72	3rd 66 73	4th 72 74		Played 4 2 4		Finish T29 CUT T23	Money 41,700.00 0.00 55,200.00		Year 2012 Totals	1st 71	2nd 71	3rd 74	4th 75	291 291	Played 4 4	72.75 72.75	Finish T25	Money 40,776.92 \$40.776.92
2010 2011 2012	68 75 74	71 71 75	71	72	282 146 149	4 2 2	70.50 73.00 74.50	T19 CUT CUT	75,300.00 0.00 0.00		MATSU		A, HI 2nd	DEK 3rd	l 4th		Rounds Played	Avg	Finish	Manau
Totals	14	13			1298	18	72.11	COT	\$172,200.00		Year 2014 2015	1st 70 64	67 71	69 71	69 70	275 276	4	Score 68.75 69.00	P1 T5	Money 1,116,000.00 226,300.00
MARSH				411-		Rounds	Avg	Finish			2016 2017 2018	74 70 65	73 74 71	76 71	70 71	147 290 278	2 4 4	73.50 72.50 69.50	CUT T45 T13	0.00 26,187.00 139,018.00
Year 1979 Totals	1st 75	2nd 78	3rd 80	4th 71	304 304	Played 4 4	76.00 76.00	Finish T47	Money 1,151.43 \$1,151.43		2019 2020 2021	71 75 73	70 79 68	64 79	72 76	277 154 296	4 2 4	69.25 77.00 74.00	6 CUT T62	327,600.00 0.00 20,460.00
MARTI,	FRE	D				Rounds	Avg				2022 2023	72	65	75	76	288	4	72.00	DQ T16	0.00 275,500.00
Year 1976	1st 75	2nd 73	3rd 74	74	Total 296	Played 4	Score 74.00	Finish T18	Money 2,400.00 840.00		Totals MATTE	SON	TRO	١٧		2281	32	71.28	\$	2,131,065.00
1977 1978 1979	71 73 77	75 77 80	77 77	77 73	300 150 307	4 2 4	75.00 75.00 76.75	T55 CUT T62	840.00 0.00 1.036.50		Year	1st	2nd		4th		Rounds Played		Finish	Money
Totals					1002	14	71.57		\$4,276.50		2008 2009 2010	76 69 75	81 73 74	71	77	157 290 149	2 4 2	78.50 72.50 74.50	CUT T36 CUT	0.00 28,260.00 0.00
MARTII Year	N, BE 1st	EN 2nd	3rd	/th		Rounds Played		Finish	Money		2011 2012	73 72	69 69	68 76	75 75	285 292	4 4	71.25 73.00	T30 T38	36,845.71 24,800.00
2014 2015	72 75	72 71	65	78	287 146	4 2	71.75 73.00	T49 CUT	15,148.66 0.00		Totals MATTIA	ACF	IFN			1173	10	73.31		\$89,905.71
2016 2017 Totals	69 71	71 74	69 71	72 72	281 288 1002	4	70.25 72.00 71.57	T38 T35	34,000.00 42,891.00 \$92,039.66		Year	1st	2nd	3rd	4th	Total	Rounds Played	Avg Score		Money
Totalo					1002		71.01		\$52,000.00		1997 1998 1999 2001 2002 2003 2004 Totals	74 68 70 72 71 70 70	75 67 77 67 73 72 73	73 73 73 71 80 73	76 74 74 69 75 74	149 284 294 286 284 297 290 1884		74.50 71.00 73.50 71.50 71.00 74.25 72.50 72.46	CUT T31 T65 T24 T32 T52 T46	0.00 12,477.00 5,329.50 33,210.00 22,860.00 11,725.00 14,553.00 \$100,154.50

MAY, B	ОВ					Dde				MCCI	JMBE	R, MA	RK			Dde			
Year 2001	1st 75	2nd 71	3rd 76	4th 71	Total 293	Rounds Played	Score 73.25	Finish T53	Money 9,539.33	Year 1979	1st 84	2nd 83	3rd	4th	167	Rounds Played	Score 83.50	Finish CUT	Money 0.00
Totals MAYFA	IR R	III I Y			293	4	73.25		\$9,539.33	1980 1983 1984	71 77 73 74	79 74 75	78 75	73 64	301 151 287	4 2 4	75.25 75.50 71.75	T70 CUT T10	1,511.50 0.00 12,500.00
Year 1989 1990 1991 1994 1995 1996 1997	1st 72 78 82 69 72 75 69	2nd 74 77 69 71 74 76 74	3rd 73 71 72	4th 73	Total 292 226 151 291 146 151 211	Rounds Played 4 3 2 4 2 2 2 3	Avg Score 73.00 75.33 75.50 72.75 73.00 75.50 70.33	Finish T34 T32 CUT T50 CUT CUT T17	Money 6,115.71 5,533.33 0.00 3,652.50 0.00 0.00 27,550.00	1985 1986 1987 1988 1989 1990 1991 1991 1992	73 71 74 75 88 74 70 73	75 73 73 73 77 73 70 72	75 69 70 75 71 75 75	75 66 72 67 71 70 71	299 281 286 289 152 88 289 285 291	4 4 4 2 1 4 4	74.75 70.25 71.50 72.25 76.00 88.00 72.25 71.25 72.75	T54 T15 T39 T28 CUT DQ T38 T54 T60	1,637.75 10,110.00 3,980.00 6,758.00 0.00 4,560.00 2,951.00 3,066.00
1998 1999 2000	72 72 75	73 75 72	68 72 74	71 70 75	284 289 296	4 4 4	71.00 72.25 74.00	T31 T48 T76	12,477.00 6,579.00 5,828.00	1995 1996 Totals	68 74	73 68	68 72	71 75	280 289 3735	4 4 51	70.00 72.25 73.24	T21 T43	15,958.75 5,772.00 \$68,805.00
2001 2002	68 71	74 72	76 72	72 71	290 286	4	72.50 71.50	T43 T45	14,350.00 13,545.00	мсс	JMBEI	R, TY	LER			Danada	A		
2005 2006 2007 2008	72 70 68 77	70 72 71 79	68 78 71	76 73 68	286 293 278 156	4 4 4 2	71.50 73.25 69.50 78.00	T34 T46 T13 CUT	28,380.00 15,640.00 120,000.00 0.00	Year 2021 Totals	1st 76	2nd 71	3rd	4th	Total 147 147	Rounds Played 2	Avg Score 73.50 73.50	Finish CUT	Money 0.00 0.00
2009 2010 2011	74 73 78	75 73 70			149 146 148	2 2 2 2	74.50 73.00 74.00	CUT CUT CUT	0.00 0.00 0.00		WEL	L, GR	AEM	ΙE					
2012 Totals	74	78			152 4521	1 62	76.00 72.92	CUT	0.00 0.00 \$259,650.54	Year 2020	1st 79	2nd 76	3rd	4th	Total 155	Rounds Played 2	Avg Score 77.50	Finish CUT	Money 0.00
MCCAL	LLIST	ΓER, Ι	BLAI	NE		Rounds	Avg			Totals	:c 16	DDV			155	2	77.50		0.00
Year 1987 1989 1992 1993 Totals	73 79 77 72	2nd 69 78 71 75	3rd 68	4th 79		Played 4 2 2 2 10	Score 72.25 78.50 74.00 73.50 74.10	Finish T54 CUT CUT CUT	Money 2,710.00 0.00 0.00 0.00 \$2,710.00	Year 1976 1977 1978 1979	1st 71 70 77 77	2nd 73 68 76 78	3rd 72 79 76	4th 74 78 74	290 295 153 305	Rounds Played 4 4 2 4	Avg Score 72.50 73.75 76.50 76.25	Finish T4 T29 CUT T54	Money 8,800.00 1,429.16 0.00 1,080.00
MCCAF	RRON	N, SC	ОТТ			Rounds	Avg			1980 1981 Totals	74 76	72 68	76 78	77 73	299 295 1637	4 4 22	74.75 73.75 74.41	T67 T32	1,526.50 2,450.00 \$15,285.66
Year 1996	1st 73	2nd 73	3rd 67	4th 78	Total 291	Played 4	Score 72.75	Finish T56	Money 3,960.00		RT, W	ILLIA	M						¥ 10,200.00
1997 1998 1999 2001 2003 2004 2005 2009 2011 Totals	81 75 77 74 74 72 71 74 73	72 74 73 74 73 69 72 74 74	75 72 82	69 76 71	153 149 150 148 147 285 291 301 147 2062	2 2 2 2 2 4 4 4 2 28	76.50 74.50 75.00 74.00 73.50 71.25 72.75 75.25 73.50 73.64	CUT CUT CUT CUT T19 T61 T74 CUT	0.00 0.00 0.00 0.00 0.00 65,887.50 11,715.00 11,580.00 0.00 \$93,142.50	Year 2013 2014 2015 2016 2017 2018 2020 2021 2021	1st 73 77 70 70 71 74 76 75 69	2nd 73 77 70 68 72 74 69 73 78	3rd 71 70 64 70 73	4th 73 76 71 83 83	Total 290 154 286 273 296 146 301 148 147	Rounds Played 4 2 4 4 4 2 4 2 2 2	Avg Score 72.50 77.00 71.50 68.25 74.00 73.00 75.25 74.00 73.50	Finish T37 CUT T40 P1 T67 CUT T68 CUT CUT	Money 28,520.00 0.00 21,727.55 1,530,000.00 17,661.00 0.00 19,158.00 0.00
MCCAF	RTHY	, DEN	NNY			Rounds	Avg			2023 Totals	77	74			151 2192	2 30	75.50 73.07	CUT	0.00 0.00 1,617,066.55
Year 2020 2021	1st 75 75	2nd 71 73	3rd 76	4th 76	Total 298 148	Played 4 2	Score 74.50 74.00	Finish T58 CUT	Money 21,111.00 0.00	MCG	OVERI	N, JIN	ı						
2022 2023 Totals	68 71	69 72	73 68	72 70	282 281 1009	4 4 14	70.50 70.25 72.07	T5 P2	411,600.00 2,180,000.00 2,612,711.00	Year 1993 1994	1st 67 72	2nd 71 69	3rd 69 74	4th 70 74	277 289	4 4	Avg Score 69.25 72.25	Finish T4 T38	Money 50,750.00 6,150.00
MCCO	RD, G	ARY				Rounds	Avg			1995 1996 Totals	65 76	73 70	73 72	72 73	283 291 1140	4 4 16	70.75 72.75 71.25	T38 T56	6,630.00 3,960.00 \$67,490.00
Year 1976 1977 1978 Totals	1st 78 71 71	2nd 82 73 76	3rd 76 70	4th 76 86		Played 2 4 4 10	Score 80.00 74.00 75.75 75.90	Finish CUT T35 66	Money 0.00 1,111.00 770.00 \$1,881.00		DWAN 1st 79 76	, PAT 2nd 77 71	3rd 78 69	4th 77 76		Rounds Played 4	Avg Score 77.75 73.00	Finish 71 T24	Money 1,000.00 4,784.72
MCCUL	LLOU	IGH, I	MIKE			Rounds	Avg			1986 1987	67 71	71 72	75 76	75 77	288 296	4 4	72.00 74.00	T47 T72	1,858.00 2,500.00
Year 1976 1977 1978 1979 1983 Totals	78 74 72 70 75	2nd 80 74 76 82 78	76 74 76	77 75 72		Played 2 4 4 4 2 16	79.00 75.25 74.25 75.00 76.50 75.56	Finish CUT T58 T36 T30 CUT	Money 0.00 806.25 1,203.00 1,821.50 0.00 \$3,830.75	Totals					1187	16	74.19		\$10,142.72

MCILR	OY, R	ORY				Rounds	Avg		
Year 2010 2011 2012 2013 2014 2016 2018 2019 2020 2021 2022 2023 Totals	1st 72 66 71 78 63 71 74 75 70 72 70 72	2nd 68 72 79 69 78 66 70 71 72 72 69 68	68 71 75 69 70 64 72	71 68 72 72 68 69	Total 279 277 150 294 282 275 277 146 292 287 286 285 3130	Played 4 4 4 4 4 4 4 4 4 4 4 4 4 4 4 4 4 4 4	Score 69.75 69.25 75.00 73.50 70.50 68.75 69.25 73.00 71.75 71.50 71.25 71.14	5 CUT T57 T15 T4 T8 CUT T32	156,000.00 248,000.00
MCLAC	CHLIN	I, PA	RKE	R		Rounds	Avg		
Year 2008 2009 Totals	1st 73 81	2nd 77 78	3rd 76	4th 82		Played 4 2	Score 77.00 79.50 77.83	Finish 75 CUT	Money 11,400.00 0.00 \$11,400.00
MCLEN	IDON	I, MA	С			Damada	A		
Year 1976 1977 1978 1979 Totals	1st 80 75 74 71	79 75 74	75 75	70 73 75		4 4 4	Avg Score 79.50 73.75 74.00 77.00 75.57	Finish CUT T29 T30 T64	Money 0.00 1,429.17 1,517.84 1,025.00 \$3,972.01
MCNEA	ALY, I	VIAVE	RIC	K		~da	4		
Year 2020 Totals	1st 81	2nd 77	3rd	4th	Total 158 158	Rounds Played 2 2	Avg Score 79.00 79.00	Finish CUT	Money 0.00 0.00
MCNEI	LL, G	EOR	GE			Rounds	Δνα		
Year 2007 2008 2009 2010 2012 2013 2014 2015 2016 Totals	1st 74 73 76 74 72 74 73 72 71	2nd 75 73 69 72 76 71 76 71	75 75 71 67 69	4th 71 76 75 69 70		Played 2 4 4 2 2 4 4 2	Avg Score 74.50 73.00 74.00 74.00 72.75 74.50 69.75 70.25 72.54	Finish CUT T30 T63 CUT CUT T41 CUT T13 T38	0.00 34,133.34 12,660.00 0.00 0.00 20,556.45
MCNIC	KLE,	ART	ΙE			nnda	Ave		
Year 1979 Totals	1st 76	2nd 82	3rd	4th		Rounds Played 2 2	Avg Score 79.00 79.00	Finish CUT	Money 0.00 \$0.00
MCNUL	_TY, I	NAR	(Rounds	Avg		
Year 1982 1985 1995 Totals	1st 73 74 73		3rd 73 77	4th 71 84		Played 4 4 2	Score 72.75 77.00 75.00 74.90	Finish T40 71 CUT	Money 2,000.00 1,500.00 0.00 \$3,500.00
MCRO'	r, sp	IKE				Daniada	A		
Year 2003 Totals	1st 68		3rd 84	4th 71		Rounds Played 4 4	Avg Score 72.75 72.75	Finish T29	Money 32,500.00 \$32,500.00

MEDIA	TE, R	occ	0			D d.			
Year 1987 1988 1989 1990 1991 1992 1993 1996 1997 1999 2000 2002 2003 2004 2007 2008 2009 2011 Totals	1st 74 69 76 82 75 72 69 73 74 73 70 73 68	2nd 73 75 72 84 74 70 71 71 72 76 71 73 73 73 70 76	73 79 68 73 70 68 68 73 72 74 81 72	74 72 71 70 75 65 69 78 73	Total 147 293 299 166 149 284 285 285 214 149 282 281 292 279 286 302 289 4282	Rounds Played 2 2 4 4 4 4 4 4 4 4 4 4 4 4 60	Avg Score 73.50 73.25 74.75 83.00 71.00 71.25 71.25 71.25 70.50 70.50 70.25 73.00 69.75 71.50 75.50 72.25 71.37	Finish CUT T48 63 CUT T48 T30 T21 T32 CUT T13 T19 WD T55 T15 T6 T76 T51	Money 0.00 2.977.00 3,620.00 0.00 0.00 3.267.33 8,890.00 10,513.33 0.00 58,125.00 0.00 11,812.50 93,000.00 211,340.00 11,340.00 11,340.00 14,284.80 \$496,049.96
Year 1989 Totals	1st 84	2nd 82	3rd	4th	Total 166 166	Rounds Played 2 2	Avg Score 83.00 83.00	Finish CUT	Money (A) \$0.00
MELNY	K, S	TEVE							
Year 1976 1977	1st 78	2nd 85	3rd	4th	Total 163	Rounds Played 2	Avg Score 81.50	Finish CUT WD	Money 0.00 0.00
1978 1979 1982 1983 Totals	71 80 69 71	75 80 74 72	73 71 72	75 77 78	294 160 291 293 1201	4 2 4 4 16	73.50 80.00 72.75 73.25 75.06	T20 CUT T40 T41	2,650.00 0.00 2,000.00 2,108.34 \$6,758.34
MENNE	E. BO	В					. 0.00		40,100.01
Year 1976 1977 Totals	1st 72 78	2nd 80 79	3rd 76	4th 77	Total 305 157 462	Rounds Played 4 2 6	Avg Score 76.25 78.50 77.00	Finish T52 CUT	Money 470.00 0.00 \$470.00
MERRI	CK, J	IOHN				Rounds	Ave		
Year 2008 2010 Totals	1st 80 73	2nd 77 72	3rd 73	4th 74	Total 157 292 449		Avg Score 78.50 73.00 74.83	Finish CUT T64	Money 0.00 12,660.00 \$12,660.00
MERRI	TT, T	ROY				Rounds	Avg		
Year 2010 2015 2016 2019 2020 2021 2022 2023 Totals	1st 74 70 75 69 75 74 73 76	2nd 72 69 70 66 77 70 72 78	72 74 71 69	4th 77 73 78 80	Total 146 288 145 282 152 293 294 154 1754		73.00 72.00 72.50 70.50 76.00 73.25 73.50 77.00 73.08	Finish CUT T52 CUT T17 CUT T50 T53 CUT	Money 0.00 14,458.40 0.00 127,400.00 0.00 23,343.00 27,994.28 0.00 \$193,195.68
MESHI	AI, H	AJIM	E			Rounds	Avg		
Year 1994 1998 Totals	1st 73 81	2nd 74 74	3rd 71	4th 69	Total 287 155 442	Played 4 2 6		Finish T30 CUT	Money 9,315.00 0.00 \$9,315.00
MEYER	R, DE	NNIS				Rounds	Avg		
Year 1976 Totals	1st 75	2nd 76	3rd 75	4th 76	Total 302 302	Played 4 4	75.50 75.50	Finish T38	Money 780.00 \$780.00
MICHE	EL, S	HAU	N			Rounds	Avg		
Year 2004 2005 2006 2007 2008 2009 2011 Totals	1st 73 74 71 74 71 73 69	2nd 73 73 69 69 77 78 73	3rd 80 75 77 78 67	4th 72 75 73 79 75	Total 298 147 290 293 305 151 284 1768	Played 4 2 4 4 4 2 4 24	Score 74.50 73.50 72.50 73.25 76.25 75.50 71.00 73.67	Finish T69 CUT T34 68 T69 CUT T22	Money 10,552.50 0.00 30,331.25 12,240.00 12,000.00 0.00 54,405.00 \$119,528.75

MICHE	LUZZ	I, DA	VID							MITCH	łELL,	KEIT	Ή						
Year 2023	1st 75	2nd 78	3rd	4th		Rounds Played 2	Avg Score 76.50	Finish CUT	Money 0.00	Year 2018	1st 82	2nd 77	3rd	4th	Total 159	Rounds Played 2	Avg Score 79.50	Finish CUT	Money 0.00
Totals					153	2	76.50		\$0.00	2019 2020	73 74	69 71	70 73	76 73	288 291	4	72.00 72.75	T48 T22	23,478.00 78,120.00
MICKE			IL 3rd	4th	Tatal	Rounds Played	Avg Score	Finials	Manau	2022 2023 Totals	70 71	69 74	76 69	71 79	286 293 1317	4 4 18	71.50 73.25 73.17	T18 T48	142,800.00 52,600.00
Year 1991 1993	1st 75 73	2nd 71 70	77 72	73 68	296 283	4	74.00 70.75	Finish T66 T22	Money (A) 14,560.00	MIYAS	E. HI	ROFL	JMI		1317	10	13.11		\$296,998.00
1995 1996	70 73	73 74	71 76	73 72	287 295	4	71.75 73.75	T59 T71	3,740.00 3,546.00	Year	1st			4th	Total	Rounds Played	Avg Score	Finish	Money
1998 1999	70 69	78 73	69	71	148 282	2	74.00 70.50	CUT T11	0.00 58,650.00	2004 Totals	73	75	77	78	303 303	4 4	75.75 75.75	75	9,975.00 \$9,975.00
2002 2006 2007	73 69	66 70	70 70	69 70	278 279	4	69.50 69.75	T9 T4 WD	117,000.00 237,666.66 0.00	MIYAZ	ATO,	YUS	AKU			Rounds	Avg		
2008 2010	72 67	75 71	70 70	73 69	290 277	4	72.50 69.25	T20 T5	65,000.00 219,000.00	Year 2018	1st 73	2nd 71	3rd 70	4th 76	Total 290	Played 4		Finish T70	Money 17,622.00
2011 2012	72 79	70	72	67	281 79	4	70.25 79.00	T13 WD	112,840.00 0.00	Totals	LADE	nv.			290	4	72.50		\$17,622.00
2014 2015 2016	72 72 68	70 68 69	72 78 69	73 75 72	287 293 278	4 4 4	71.75 73.25 69.50	T49 T65 T20	15,148.67 12,896.00 88,642.86	MIZE, Year	1st	2nd	3rd	/th	Total	Rounds Played	Avg Score	Finish	Money
2017 2018	70 74	70 66	72 70	73 68	285 278	4 4	71.25 69.50	T22 T13	90,480.00 139,018.00	1983 1984	77 72	75 73	71	70	152 286	2	76.00 71.50	CUT T8	0.00 15,000.00
2019 2020	70 72	79 74	73	78	149 297	2 4	74.50 74.25	CUT T54	0.00 21,762.00	1985 1986	79 69	76 68	73	74	155 284	2 4	77.50 71.00	CUT T26	0.00 4,666.67
Totals MILLEI	5 A1	I EN			4942	69	71.62	\$	1,199,950.19	1987 1988 1989	68 71 72	72 74 74	69 70 73	70 73 69	279 288 288	4 4 4	69.75 72.00 72.00	T14 T22 T16	14,950.00 8,978.33 15.056.00
Year	۰, ۸∟ 1st		3rd	4th	Total	Rounds Played	Avg Score	Finish	Money	1990 1990 1991	81 72	70 69	71 73	67	222 281	3 4	74.00 70.25	T16 T8	14,500.00 30.000.00
1976 Totals	73	76	78	79	306 306	4	76.50 76.50	T55	430.00 \$430.00	1992 1993	73 72	66 74	69	68	276 146	4 2	69.00 73.00	T7 CUT	37,830.00 0.00
MILLE	R, AN	DY				D				1994 1995	74 72	67 72	71 73	72 69	284 286	4	71.00 71.50	T19 T53	18,180.00 3,898.67
Year 2003	1st 74	2nd 74	3rd	4th	Total 148	Rounds Played 2	Avg Score 74.00	Finish CUT	Money 0.00	1996 1997 1998	68 78 72	70 71 70	75 66	70 75	283 149 283	4 2 4	70.75 74.50 70.75	T14 CUT T28	31,500.00 0.00 15,620.00
Totals	, 4	, 4			148	2	74.00	001	\$0.00	1999 2000	71 74	68 71	76 67	69 73	284 285	4 4	71.00 71.25	T19 T25	30,906.00 22,669.00
MILLEI						Rounds	Avg			2008 Totals	77	88			165 4676	2 65	82.50 71.94	CUT	0.00 \$263,754.67
Year 1976 1977	1 st 72 74	2nd 74 72	3rd 79 77	4th 71 76	296 299	Played 4 4	74.00 74.75	Finish T18 T48	Money 2,400.00 890.00	MIZUI	/IAKI,	YOS	HINC	RI		Rounds	Avg		
1982 1983	70 71	72 73	71 76	75 73	288 293	4 4	72.00 73.25	T22 T41	3,404.00 2,108.33	Year 1994	1st 72	2nd 73	3rd 69	4th 70	Total 284	Played 4	Score 71.00	Finish T19	Money 18,180.00
1984 1985	73 76	73 74	75 73	73 74	294 297	4	73.50 74.25	T36 T45	2,753.43 2,014.00	Totals		DV0	_		284	4	71.00		\$18,180.00
1986 1987 1988	70 73 74	69 70 74	69 71 78	68 71 75	276 285 301	4 4 4	69.00 71.25	T3 T35 T70	32,225.00 4,863.75	MOLD		2nd		14h	Total	Rounds Played	Avg	Einich	Manay
1989 Totals	73	72	77	69	291 2920	4 40	75.25 72.75 73.00	T30	2,500.00 7,367.50 \$60,526.01	Year 2002 2010	1st 77 74	74 71	3rd 71	68	151 284	2 4	75.50 71.00	Finish CUT T23	Money 0.00 53,400.00
MILLE	R, LIN	IDY							***,******	2011 2012	68 75	73 83	76	68	285 158	4 2	71.25 79.00	T30 CUT	36,845.72 0.00
Year	1st		3rd	4th	Total	Rounds Played	Avg Score	Finish	Money	2013 2014	72 74	79 71			151 145	2	75.50 72.50	CUY	0.00
1979 Totals	75	78	79	78	310 310	4 4	77.50 77.50	T68	1,005.00 \$1,005.00	Totals MOLII	JA FI	ORF	NTIN	10	1174	16	73.38		\$90,245.72
MILLE	R, ZA	CK				Rounds	Avg			Year	1st				Total	Rounds Played	Avg Score	Finish	Money
Year 2011	1st 72	2nd 73	3rd 70	4th 70	285	Played 4	Score 71.25	Finish T30	Money 36,845.71	1978 Totals	74	76			150 150	2 2	75.00 75.00	CUT	0.0Ó \$0.00
Totals MILLS,	ION				285	4	71.25		\$36,845.71	MOLII	IARI,	EDO	ARD	0		Rounds	Ava		
Year			3rd	4th		Rounds Played	Avg Score	Finish	Money	Year 2006	1st 77	2nd 77	3rd	4th	Total 154	Played	Avg Score 77.00	Finish CUT	Money (A)
2008 Totals	73		74		291 291	4	72.75	T26	45,300.00 \$45,300.00	2011 Totals	72	69	76	75	292 446	4	73.00 74.33	T63	12,896.00 \$12,896.00
MITCH	ELL,	вов	BY			D				MOLII	IARI,	FRAI	NCES	sco		D d.			
Year 1976	1st 77	2nd 79	3rd 79	4th 80		Rounds Played	Avg Score 78.75	Finish 69	Money 310.00	Year 2015	1st 68	2nd 67	3rd 69	4th 71	Total 275	Rounds Played 4	Score 68.75	Finish T3	Money 359,600.00
Totals				00	315		78.75	00	\$310.00	2016 2022	71 71	76 68	70	78	147 287	2	73.50 71.75	CUT T26	0.00 89,400.00
MITCH				40.		Rounds	Avg	Et	м.	2023 Totals	81	74			155 864	2 12	77.50 72.00	CUT	0.00 \$449,000.00
Year 1978 1980	1st 73 76	2nd 76 75	3rd 75	4th 75	299 151	Played 4 2	74.75 75.50	T46 CUT	Money 910.00 0.00	MONT	GOM	ERY,	TAYL	.OR		Rounds	Avg		
1981 1982	71 79	76 74	71	78	296 153	4 2	74.00 76.50	T35 CUT	2,250.00 0.00	Year 2023		2nd 73		4th 72	Total 292	Played	Score 73.00	Finish T41	Money 71,000.00
Totals					899		74.92	551	\$3,160.00	Totals		, ,	. 0	12	292		73.00	. 41	\$71,000.00

									<u> </u>										
MOOD	Y, OR	VILL	E			Rounds	Avg			MOSE	LEY, .	JARR	OD			Rounds	Avg		
Year 1977 1978	1st 76 75	76 76	3rd 74	4th 74	300 151	Played 4 2	75.00 75.50	Finish T55 CUT	840.00 0.00	Year 1999 Totals	1st 73	2nd 74	3rd 73	4th 73	293 293	Played 4 4		Finish T59	Money 5,533.83 \$5,533.83
1979 Totals	75	79	76	72	302 753	4 10	75.50 75.30	T39	1,390.00 \$2,230.00	MORS	E, JO	HN							
MOOR	E, OS	SIE				D d .				Year	1st	2nd	3rd	4th	Total	Rounds Played	Avg Score	Finish	Money
Year 1986 1987 Totals	1st 78 72	2nd 72 73	3rd 76	4th 76		Rounds Played 2 4 6	Avg Score 75.00 74.25 74.50	Finish CUT T74	Money 0.00 2,500.00 \$2,500.00	1991 1994 1996 1997 Totals	76 78 75 74	77 72 69 74	74	76	153 150 294 148 745	2 2 4 2 10	76.50 75.00 73.50 74.00 74.50	CUT CUT T69 CUT	0.00 0.00 3,618.00 0.00 \$3,618.00
MOOR	E. RY	ΆN				·			42,000.00	MUDD	. JOD	ΙE							40,010.00
Year	1st		3rd	4th		Rounds Played	Avg Score	Finish	Money	Year	1st	2nd	3rd	4th		Rounds Played	Avg Score	Finish	Money
2006 2007	71 66	71 69	74 71	73 66	289 272	4	72.25 68.00	T31	35,650.00 648,000.00	1982 1986	73 72	79 73			152 145	2	76.00 72.50	CUT WD	0.00 0.00
2008 2009	73 75	71 80	75	69	288 155	4 2	72.00 77.50	T10 CUT	120,666.67 0.00	1987 1988	69 85	74	73	71	287 85	4	71.75 85.00	T46 WD	3,021.42 0.00
2010 2011	70 69	69 70	70 75	68 70	277 284	4	69.25 71.00	T5 T22	219,000.00 54,405.00	1989 1991	79 72	75 77			154 149	2	77.00 74.50	CUT	0.00 0.00
2012 2013	70 70	73 72	71 73	78 70	292 285	4	73.00 71.25	T38 T13	24,800.00 119,866.67	1992 Totals	79				79 1051	1 14	79.00 75.07	WD	0.00 \$3,021.42
2014 2015	68 67	70 67	72 75	73 72	283 281	4	70.75 70.25	T19 T18	65,237.78 78,120.00	MULLI	NAX,	TRE	Y			Davida	A		
2016 2017	70 76	67 75	70	76	283 151	4 2	70.75 75.50	T48 CUT	21,930.00	Year	1st		3rd	4th	Total	Rounds Played	Avg Score	Finish	Money
2018 2019	71 65	69 75	68 75	70 70	278 285	4	69.50 71.25	T13 T33	139,018.00 50,277.50	2018 2023	77 74	76 74			153 148	2	76.50 74.00	CUT	0.00
2020 2022	70 74	75 72	75 78	74 79	294 303	4	73.50 75.75	T40 70	37,665.00 24,600.00	Totals MULR	ov c	۸DTI			301	4	75.25		\$0.00
Totals MOOR	Е ТА	VI OF	,		4300	60	71.67	Þ	1,639,236.62	Year	1st	2nd		4th		Rounds Played	Avg	Finish	Money
Year	1st		3rd	4th		Rounds Played	Avg Score	Finish	Money	2012 Totals	77	76	Jiu	401	153 153	2 2	76.50 76.50	CUT	0.00 \$0.00
2022 Totals	75	77	Jiu	401	152 152	2 2	76.00 76.00	CUT	0.00 \$0.00	MUNO	7 SF	RAS.	ΓΙΔΝ		133	2	70.50		\$0.00
MORG	AN. C	AIL.			102	-	70.00		ψ0.00	Year	2, 0L 1st		3rd			Rounds Played	Avg Score	Finish	Money
Year	1st	2nd	3rd	4th		Rounds Played	Avg Score	Finish	Money	2020 2021	75 76	70 75	72	79	296 151	4 2	74.00 75.50	T48 CUT	23,839.00 0.00
1976 1977	76 76	71 75	74 68	79 80	300 299	4 4	75.00 74.75	T32 T48	Money 1,183.33 890.00	Totals					447	6	74.50		\$23,839.00
1978 1979	74 80	67 76	76 75	74 72	291 303	4	72.75 75.75	9 T42	6,750.00 1,270.00	MUNT	Z, RO	LF				Rounds	Avg		
1980 1981	71 72	72 72	68 78	78 77	289 299	4	72.25 74.75	T26 T54	2,380.00 1,710.00	Year 1991	1st 84	2nd 77	3rd	4th		Played 2		Finish CUT	Money (A)
1982 1983	72 72	70 75	67 75	74 75	283 297	4	70.75 74.25	T2 T58	23,100.00 1,706.50	Totals		T 4 1 4			161	2	80.50		\$0.00
1984 1985	67 70	73 72	74 75	71 71	285 288	4	71.25 72.00	T6 T8	17,375.00 16,665.00	MURA						Rounds	Avg		
1986 1988	70 76	74 73	70 73	71 72	285 294	4	71.25 73.50	T29 T53	3,628.00 2,784.00	Year 1976	1 st 76	2nd 75	3rd 76	4th 72	299	Played 4	74.75	Finish T26	Money 1,450.00
1989 1990	78 79	74 72	69	70	152 220	2	76.00 73.33	CUT T9	0.00 26,000.00	1978 Totals	78	77			155 454	2 6	77.50 75.67	CUT	0.00 \$1,450.00
1991 1992	73 72	73 70	73 69	72 75	291 286	4	72.75 71.50	T54 T60	2,748.00 2,808.00	MURP	HY, B	ОВ				D			
1993 1995	72 70	73 70	75 73	75 69	295 282	4	73.75 70.50	T66 T34	2,884.00 8,967.50	Year	1st	2nd	3rd	4th	Total	Rounds Played		Finish	Money
1996 Totals	74	75			149 5188	2 71	74.50 73.07	CUT	0.00 \$122,849.33	1976 1977 1979	76 72	76 72	70 73 74	77 72	299 289	4	74.75 72.25 76.25	T26 T7	1,450.00 6,375.00 1.080.00
MORG	AN, J	EDIA	Н			Rounds	Avg			1980 1981	76 70 74	77 71 69	75 71	78 69 76	305 285 290	4 4 4	71.25 72.50	T54 T8 T14	7,800.00 6,475.00
Year 2022 Totals	1st 76	2nd 81	3rd	4th		Played 2	Score 78.50 78.50	Finish CUT	Money 0.00 \$0.00	1982 1983 1984	73 78 67	76 71 73	74 69 76	73 68 71	296 286 287	4 4 4	74.00 71.50 71.75	T62 T9 T10	1,565.00 10,000.00 12,500.00
MORIF	(AWA	. COI	LIN			-	. 0.00		40.00	1985 1986	70 72	72 73	76 71	72 69	290 285	4	72.50 71.25	T15 T29	9,833.33 3,628.00
Year		2nd		4th		Rounds Played	Avg Score	Finish	Money	1987 1988	74 75	72 75		76	295 150	4 2	73.75	T69 CUT	2,505.00 0.00
2020 2021	76 66	70 72	73 66	77 71	296 275	4 4		T48	23,839.00 1,013,700.00	Totals					3357	46	72.98		\$63,211.33
2022 2023	71 71	77 73	68		148 212	2	74.00 70.67	CUT	0.00	MURR	AY, G	RAYS	SON			Rounds	Avg		
2023					931	13			1,037,539.00	Year 2017	72	2nd 71	3rd 71	4th 74		Played			Money
Totals										1 0040								T35	42,891.00
Totals MORL	EY, M					Rounds	Avg	_		2018 Totals	67	72	74	81	294 582	4	73.50	73	42,891.00 17,266.00 \$60,157.00
MORL Year 1976	EY, M 1st 76	2nd 78	3rd 76	76	Total 306	Played 4	Score 76.50	T55	Money 430.00		67	72	74	81		4	73.50		17,266.00
Totals MORL Year 1976 1977 1978	EY, M 1st 76 74 70	2nd 78 72 74	76 83 76	76 74 76	Total 306 303 296	Played 4 4 4	76.50 75.75 74.00	T55 T66 T30	430.00 766.50 1,517.83		67	72	74	81		4	73.50		17,266.00
Totals MORL Year 1976 1977	EY, M 1st 76 74	2nd 78 72	76 83	76 74	Total 306 303	Played 4 4	Score 76.50 75.75	T55 T66	430.00 766.50		67	72	74	81		4	73.50		17,266.00

NA, KE	VIN									NIC	HOLS	, B	ОВВ	Υ						
Year 2005 2008 2009 2012	1st 73 75 71 76	2nd 69 72 72 75	3rd 74 73 73	4th 72 82 73	Total 288 302 289 151	Rounds Played 4 4 4 2	Avg Score 72.00 75.50 72.25 75.50	Finish T45 66 T34 CUT	Money 15,415.72 12,480.00 33,150.00 0.00	Yea 197 197 197 Tota l	6 7 7 8 8 7	6 16 15	2nd 76 78 76	3rd 78	4th 75		Rounds Played 4 2 2 8	Avg Score 76.25 79.00 75.50 76.75	Finish T52 CUT CUT	Money 470.00 0.00 0.00 \$470.00
2014 2015	72 71	69 71	70 66	64 71	275 279	4	68.75 69.75	P2 T13	669,600.00 116,250.00	NIC	KLAU	S,	GAR	Υ						
2016 2018	71 78	71 73	74	77	293 151	4 2	73.25 75.50	T74 CUT	16,235.00 0.00	Yea			2nd	3rd		Total	Rounds Played	Avg Score	Finish	
2020 Totals	74	69	71	73	287 2315	4 32	71.75 72.34	9	272,025.00 1 ,135,155.72	200 200	1 7	2	68 72	74 70	71 70	285 284	4	71.25 71.00	T25 T15	22,669.00 65,600.00
NAKA	JIMA,	TOM	IMY			Rounds	Avg			200 200 Tota l	3 6	'8 9	73 75	77	74	151 295 1015	2 4 14	75.50 73.75 72.50	CUT T49	0.00 12,800.00 \$101,069.00
Year 1983	1st 74	2nd 71	3rd 70	4th 76	Total 291	Played 4	Score 72.75	Finish T33	Money 2.610.00		KLAU	S.	JACI	<		1010		12.00		\$101,000.00
1985 1988	74 74	74 77	73	78	299 151	4 2	74.75 75.50	T54 CUT	1,637.75 0.00	Yea	r 1s	st	2nd	3rd			Rounds Played	Avg Score	Finish	
1992 1993	73 70	68 73	76 74	68 72	285 289	4	71.25 72.25	T54 T50	2,951.00 3,328.00	197 197	7 7	2	75 68	73 70	73 71	292 281	4	73.00 70.25	T8 1	5,650.00 45,000.00
Totals	DAF	ı EV			1315	18	73.06		\$10,526.75	197 197	9 7	3	76 73	71 74	74 79	288 299	4 4 4	72.00 74.75	T4 T27	10,333.33
NEIL, E	1st	2nd	3rd	4th	Total	Rounds Played	Avg Score	Finish	Money	198 198 198	1 7		73 71 68	71 74 72	73 72 72	288 289 286	4 4 4	72.00 72.25 71.50	T20 T12 T11	3,250.00 7,700.00 7,420.00
2015 Totals	75	83	Jiu	401	158 158	2 2	79.00 79.00	CUT	(A) \$0.00	198 198	3 7	6	72 70	70 71	73 70	291 280	4	72.75 70.00	T33 P1	2,610.00 90,000.00
NELFO	RD,	JIM				_			*****	198 198	5 7		76 70	74 72	78 69	299 277	4	74.75 69.25	T54 T5	1,637.75 21,110.00
Year	1st	2nd	3rd	4th		Rounds Played	Avg Score	Finish		198 198	8 7		73 76	72	75	293 150	4	73.25 75.00	T66 CUT	2,552.50 0.00
1978 1979	74 73	76 78	75	72	150 298	2	75.00 74.50	CUT T22	0.00 2,880.00	198 199	0 7	28	78 73	77 73	75	302 224	4	75.50 74.67	67 T26	3,550.00 7,550.00
1980 1983	72 69	71 72	69 73	78 72	290 286	4	72.50 71.50	T29 T9	1,964.17 10,000.00	199 199	2 7	4	68 69	69 70	74 71	282 284	4 4 4	70.50 71.00	T15 T48	20,400.00 3,267.33
1984 1985 1988	72 74 83	78 74 78	75 76	71 71	296 295 161	4 4 2	74.00 73.75 80.50	T46 T38 CUT	1,886.00 2,890.00 0.00	199 199 199	4 7	0 5	75 77 75	81	72	298 152 153	2 2	74.50 76.00 76.50	72 CUT CUT	2,744.00 0.00 0.00
Totals	05	70			1776	24	74.00	001	\$19,620.17	199 199	67	7	75 70	69		152 208	2 3	76.00 69.33	CUT T8	0.00 0.00 57,000.00
NELSC	ON, L	ARRY	′			Rounds	Avg			199 199	87	4	77 74	76	73	151 297	2 4	75.50 74.25	CUT T70	0.00 5,074.50
Year 1976	1st 73	2nd 75	3rd 77	4th 72	Total 297	Played 4	Score 74.25	Finish 23	Money 1,880.00	200 200	1 7	5	73 73	72	73	293 148	4	73.25 74.00	T64 CUT	6,572.00 0.00
1977 1978	75 77	78 71	76 71	75 75	304 294	4	76.00 73.50	T68 T20	756.50 2,650.00	200 200	3 7	6	74 72	71	79	295 148	4 2 4	73.75 74.00	71 CUT	8,910.00 0.00
1979 1981 1982	77 71	79 75	74 73	74 79	304 298	4	76.00 74.50	T47 T46 WD	1,151.43 1,830.00 0.00	200 200 Total	5 7		73 77	77	71	295 152 7447	2 102	73.75 76.00 73.01	T63 CUT	11,130.00 0.00 \$325,681.41
1983 1984	74 68	77 73	75	70	151 286	2	75.50 71.50	CUT T8	0.00 15,000.00		OLET	TE	. MIK	Έ		1441	102	70.01		4020,001.41
1985 1986	76 71	74 76	70	83	303 147	4 2	75.75 73.50	T68 CUT	1,515.00 0.00	Yea			2nd	3rd	4th	Total	Rounds Played	Avg Score	Finish	Money
1987 1988	69 73	69 69	70 72	69 74	277 288	4	69.25 72.00	T6 T22	26,038.33 8,978.33	198 198	4 6	9	75 75	69 76	73 70	289 290	4	72.25 72.50	T25 T22	3,540.00 5,140.67
1989 1990	72 82	72	72	69	285 82	4 1 4	71.25 82.00	T8 WD	26,610.00 0.00	198 Tota l		9	80			159 738	2 10	79.50 73.80	CUT	0.00 \$8,680.67
1991 1992 1993	72 71 71	71 73 74	76 73 72	72 71 74	291 288 291	4 4 4	72.75 72.00 72.75	T54 T68 T60	2,748.00 2,626.00 3,066.00	NIE	MANN	l, J	OAQ	UIN			Rounds	Avg		
1994 1995	72 74	74 77	69	72	287 151	4 2	71.75 75.50	T30 CUT	9,315.00 0.00	Yea 201		st i5	2nd 68	3rd 70	4th 73	Total 276	Played 4	Score 69.00	Finish T6	Money 309,275.00
1996 Totals	72	70	75	71	288 4912	4 67	72.00 73.31	T39	7,560.00 \$111,724.59	201 202	9 7 0 7	2	71 75	68	73	284 148	4 2	71.00 74.00	T27 CUT	63,245.00 0.00
NESMI	TH, N	IATT	HEW	1						202 202	27		75 69	70	71	149 281	2	74.50 70.25	CUT T3	0.00 708,000.00
Year 2020	1st 74	2nd 79	3rd	4th	Total 153	Rounds Played 2	Avg Score 76.50	Finish CUT	Money 0.00	Total	s ΓIES, .	IΔ	MES			1138	16	71.13	,	51,080,520.00
2020 2021 2022	74 74 69	74 72	70	79	148 290	2 4	74.00 72.50	CUT T37	0.00 0.00 51,000.00	Yea				3rd	4th	Total	Rounds Played	Avg Score	Finish	Money
2023 Totals	73	76			149 740	2		CUT	0.00 \$51,000.00	200 201	9 7		78 78			151 152	2	75.50 76.00	CUT	0.00 0.00
NEWQ	UIST,	DAV	E						. ,	Total						303	4	75.75		\$0.00
Year			3rd	4th	Total	Rounds Played					BILO,				441-		Rounds	Avg	Fig. 1-1	
1976 Totals	82	77			159 159		79.50 79.50	CUT	0.00 \$0.00	199 199	77	1	2nd 67 72	68 69	4tn 69	206 281		68.67 70.25	7 T16	Money 63,650.00 30,863.00
NEWT	ON, J	ACK				Rounds	Avg			199 199 200	9 6		75 71	73 73	71 71	286 289	4	71.50 72.25	T31 T45	15,459.25 8,866.00
Year 1979	1st 77	2nd 85	3rd	4th	Total 162	Played			Money 0.00	200 Total	1 7	3	72	77	72	294 1356	4	73.50 71.37	T56	9,225.00 \$128,063.25
1980 1981	75 73	75 74	73 77	69 77	292 301	4	73.00 75.25	T45	1,720.00 1,610.00											
Totals					755	10	75.50		\$3,330.00											

NOH, S	SEUN	G-YU	IL			Rounds	A			OGILVI	E, JO	DΕ				Darmala	A		
Year 2010 2011	1st 75 76	2nd 72 72	3rd	4th		Played 2	Avg Score 73.50 74.00	Finish CUT CUT	Money 0.00 0.00	Year 2004 2005	1st 74 67	2nd 77 74	3rd 77	4th 73		Rounds Played 2 4	Avg Score 75.50 72.75	Finish CUT T61	Money 0.00 11,715.00
2012 2013 2014	72 78 73	73 74	75	75	295 78 147	4 1 2	73.75 78.00 73.50	T52 DQ CUT	14,539.00 0.00 0.00	2006 2008 2010	76 69 73	82 75 76	71	73	158 288 149	2 4 2	79.00 72.00 74.50	CUT T10 CUT	0.00 120,666.66 0.00
2015 Totals	70	78			148 963	2 13	74.00 74.08	CUT	0.00 \$14,539.00	Totals OGILV	Y GE				1037	14	74.07		\$132,381.66
NORE	N, AL	EX				Rounds	Avg			Year	1, OL 1st	2nd	3rd	4th		Rounds Played	Avg Score	Finish	Money
Year 2019 2020	1st 73 73	2nd 70 77	3rd 69	4th 75		Played 4 2	71.75 75.00	Finish T41 CUT	Money 31,850.00 0.00	2001 2002 2003	76 75 78	75 70 72	72	73	151 290 150	2 4 2	75.50 72.50 75.00	CUT T65 CUT	0.00 9,315.00 0.00
2021 2022 2023	73 75 72	69 73 74	75 71	68 77	285 148 294	4 2 4	71.25 74.00 73.50	T13 CUT T52	182,125.00 0.00 48,600.00	2004 2005 2006	74 70 70	68 71 72	71 66 74	74 75 73	287 282 289	4 4 4	71.75 70.50 72.25	T24 T17 T31	39,725.00 79,750.00 35,650.00
Totals					1164	16	72.75	132	\$262,575.00	2007 2008	70 69	67 71	69 73	70 74	276 287	4 4	69.00 71.75	T9 9	168,000.00 174,000.00
NORLA						Rounds	Avg	Flatak		2009 2010	72 65	74 77	63 69	75 76	284 287	4	71.00 71.75	T10 T41	150,000.00 21,600.00
Year 2020 2021 Totals	1st 74 78	2nd 66 72	3rd 71	4th 74	285 150 435	Played 4 2 6	71.25 75.00 72.50	Finish T6 CUT	Money 325,500.00 0.00 \$325,500.00	2012 2013 2016 Totals	71 77 68	74 76 69	79 70	73 73	297 153 280 3313	4 2 4 46	74.25 76.50 70.00 72.02	T58 CUT T33	13,702.00 0.00 45,900.00 \$737,642.00
NORM	AN, G	REG	ì			Rounds	Ava			OGLE,	BRE	TT				Rounds	Ava		
Year 1977	1st 78	2nd 78	3rd		Total 156	Played 2	Avg Score 78.00	Finish CUT	0.00	Year 1993	1st 77	2nd 84	3rd	4th	161	Played 2	Avg Score 80.50	Finish WD	0.00
1984 1985 1986	72 75 73	77 76 67	76 71	73 68	298 151 279	4 2 4	74.50 75.50 69.75	T56 CUT T10	1,625.00 0.00 13,335.00	1994 1995 1996	74 70 73	79 71 70	66 71	73 73	153 280 287	2 4 4	76.50 70.00 71.75	CUT T21 T30	0.00 15,958.75 10,240.00
1987 1988	70 71	72 74	69 67	72 71	283 283	4	70.75 70.75	T27 T6	6,700.00 26,880.83	Totals					881	12	73.42		\$26,198.75
1989 1990 1991	75 73 71	68 74 75	73 69 69	71 71	287 216 286	4 3 4	71.75 72.00 71.50	T12 1 T27	19,722.50 180,000.00 9,060.00	OGLET Year	1st	, ANL 2nd	3rd	4th		Rounds Played	Avg Score	Finish	Money
1992 1993 1994	69 68 70	73 68 69	67 74 70	72 67 64	281 277 273	4 4 4	70.25 69.25 68.25	T26 T4 2	8,847.22 50,750.00 162,000.00	2020 Totals	77	81			158 158	2 2	79.00 79.00	CUT	(A) 0.00
1995 1996	66 73	70 76	67	66	269 149	4 2	67.25 74.50	1 CUT	306,000.00 0.00	O'GRA	DY, N	/IAC				Rounds	Avg		
1997 1999 2000	71 76 70	69 71 71	64 75 76	74	204 296 217	3 4 3	68.00 74.00 72.33	T2 69 WD	167,200.00 5,151.00 0.00	Year 1985 1986	1st 77 68	2nd 73 77	3rd 71 70	4th 78 71	Total 299 286	Played 4 4	74.75 71.50	Finish T54 T39	Money 1,637.75 2,668.00
2001 Totals	82	73	70		155 4360	2 61	77.50 71.48	CUT	0.00 \$957,271.55	1987 1988	70 77	70 79	70	71	281 156	4 2	70.25 78.00	T21 CUT	9,660.00 0.00
NORRI	S, TII	M				Rounds	Avg			Totals OGRIN	. DA\	/ID			1022	14	73.00		\$13,965.75
Year 1983	1st 74	2nd 69	3rd 70	77	Total 290	Played 4	Score 72.50	Finish T28	Money 2,992.00	Year	1st	2nd	3rd	4th		Rounds Played	Avg Score	Finish	Money
1984 1985 Totals	71 73	79 74	74 75	72 75	296 297 883	4 4 12	74.00 74.25 73.58	T46 T45	1,886.00 2,014.00 \$6,892.00	1989 1990 1996	73 81 74	76 78 71	72 73	70 70	291 159 288	4 2 4	72.75 79.50 72.00	T30 CUT T39	7,367.50 0.00 7,560.00
NORTH	H, AN	DY				Rounds	Avg			1997 1998 Totals	76 74	72 70	70	79	148 293 1179	2 4 16	74.00 73.25 73.69	CUT T68	0.00 4,466.00 \$19,393.50
Year 1976	1st 77	2nd 77	3rd 75	4th 69	Total 298	Played 4	Score 74.50	Finish T24	Money 1,710.00	O'HAIF	R, SE	AN			1110				ψ10,000.00
1977 1978 1979	73 70 79	74 76 76	77 76 76	75 76 78	299 298 309	4 4 4	74.75 74.50 77.25	T48 T40 67	890.00 993.34 1,015.00	Year 2005	1st 69	2nd 73	3rd 69	4th 77	Total 288	Rounds Played 4	Score 72.00	Finish T45	Money 15,415.71
1980 1981	76 72	72 77	74 78	69 71	291 298	4	72.75 74.50	T41 T46	1,760.00 1,830.00	2006 2007	67 65	70 70	74 69	72 70	283 274	4 4	70.75 68.50	T12 T5	126,500.00 210,750.00
1982 1983 1984	79 75 71	75 74 78	71 78	73 72	154 293 299	2 4 4	77.00 73.25 74.75	CUT T41 T60	0.00 2,108.33 1,590.00	2008 2009 2010	75 76 68	75 71	69 68	74 73	293 76 280	4 1 4	73.25 76.00 70.00	T39 WD T12	24,000.00 0.00 117,600.00
1985 1986	72 72	72 70	72 70	75 73	291 285	4	72.75 71.25	T18 T29	7,390.00 3,628.00	2011 2014	76 75	70 74			146 149	2	73.00 74.50	CUT	0.00 0.00
1987 1988 1989	75 79 79	73 85 80			148 164 159	2 2 2		CUT	0.00 0.00 0.00	2015 2016 2017	71 77 73	78 69 74	74	71	149 146 292	2 2 4	73.00 73.00	CUT T52	0.00 \$0.00 20,288.40
1990 1991	75 76	75 84	76		226 160	3 2	75.33 80.00	T32 CUT	5,533.34 0.00	2018 Totals	75	72		•	147 2523	2 35	73.50	CUT	0.00 \$514,554.11
1992 1994 1995	78 76 77	74 71 77	72	76	152 295 154	2 4 2	73.75	CUT T64 CUT	0.00 3,165.00 0.00	O'HER	N, NI	CK				Rounds	Avg		
Totals			A DD4	ON:	4573	61		-	\$31,613.01	Year 2005	67	2nd 70	70	70	Total 277	Played 4	Score 69.25	T6	191,125.00
OBERI Year		2nd				Rounds Played	Avg Score	Finish	Money	2007 2008 2009	65 70 73	74 70 73	69 72 76	73 76 74	281 288 296	4 4 4	70.25 72.00 74.00	T23 T10 T63	51,900.00 120,666.66 12,660.00
2004 2005 2008 Totals	69 77 77	74 75 71	72	77 74	292 152 295 739	4 2 4	73.00 76.00 73.75 73.90	T55 CUT T46	11,812.50 0.00 16,045.71 \$27,858.21	2011 2012 Totals	73 74	72 73	70 74	74 71	289 292 1723	4 4	72.25	T51 T38	14,284.80 24,800.00 \$415,436.46

OHMA	CHI,	AKI								01	RTIZ,	ALV	ARO							
Year 1987 1988	1 st 75 69	2nd 77 73	3rd 72	4th 78	Total 152 292	Rounds Played 2 4 6	Avg Score 76.00 73.00	Finish CUT T41	0.00 3,837.14	2	ear 019 tals	1st 74	2nd 75	3rd	4th		Rounds Played 2 2	Avg Score 74.50 74.50	Finish CUT	0.00 \$0.00
Totals 444 6 74.00 \$3,837.14 OKUDA, SEIKI										OF	RTIZ,	CAR	RLOS				Rounds	Avg		
Year 1994 Totals	1st 78	2nd 75	3rd	4th	Total 153 153	Rounds Played 2 2	Avg Score 76.50 76.50	Finish CUT	Money 0.00 \$0.00	20	/ear 014 015 016	1st 75 74 74	2nd 68 70 73	3rd 76	4th 72	Total 291 144 147	Played 4 2 2	Score 72.75 72.00 73.50	Finish T65 CUT CUT	Money 12,834.00 0.00 0.00
OLAZA	BAL	. JOS	EΜ	ARIA		-	. 0.00		40.00	2	019	75 74	73 72	70	80	148 296	2	74.00 74.00	CUT T48	0.00 23,839.00
Year 1987 1992	1st 72 75	2nd 74 72	3rd 74	4th 67	Total 287 147	Rounds Played 4 2	71.75 73.50	Finish T46 CUT	3,021.43 0.00	20 20 To f	021 022 tals	71 71	68 72	72 75	75 78	286 296 1608	4 4 22	71.50 74.00 73.09	T16 T64	155,775.00 25,800.00 \$218,248.00
2003 2005	73 70	69 74	66 71	75 73	283 288	4	70.75 72.00	10 T45	135,000.00 15,415.71		VERT				441.	T-4-1	Rounds	Avg	Finish	
2006 2007 2009 Totals	74 74 74	69 77 74	71 68	68 74	282 151 290 1728	4 2 4 24	70.50 75.50 72.50 72.00	11 CUT T36	143,750.00 0.00 28,260.00 \$325,447.14	21 21 21	ear 008 009 010 2011	73 76 69	78 69 70	71 68	74 73	151 290 280	Played 2 4 4 2	75.50 72.50 70.00	Finish CUT T36 T12 CUT	0.00 28,260.00 117,600.00
OLESE	N, T	HORE	BJOF	RN		Rounds	Ava			2	012	75 72 76	72 72 78	78	70	147 292 154	4 2	73.50 73.00 77.00	T38 CUY	0.00 24,800.00 0.00
Year 2014	1st 71	2nd 67	3rd 74	4th 68	Total 280	Played 4	Score 70.00	Finish T8	Money 167,400.00	2	015 tals	71	71	67	74	283 1597	4 22	70.75 72.59	T26	45,880.00 \$216,540.00
2016 Totals	72	72	14	00	144 424	2 6	72.00 70.67	CUT	\$0.00 \$167,400.00		wen,	GRE	G			1331	22	12.33		φ210,340.00
O'MAL	LEY.	PETE	R		727	·	70.07		\$107,400.00		ear	1st	2nd	3rd	4th	Total	Rounds Played	Avg Score	Finish	Money
Year 1993 1996 2003	1st 80 73 72	2nd 70 74 71	3rd 70 76	4th 73 80		Rounds Played 2 4 4	Avg Score 75.00 72.50 74.75	Finish CUT T49 T58	Money 0.00 4,361.15 11,050.00	21 21 21 21	005 006 007 009 012	76 70 74 74 72	68 75 78 78 71	67 70	71 77 67	282 292 152 152 286	4 4 2 2 4	70.50 73.00 76.00 76.00 71.50	T17 T42 CUT CUT T9	79,750.00 20,700.00 0.00 0.00 167,400.00
Totals					739	10	73.90		\$15,411.15		tals					1164	16	72.75		\$267,850.00
O'MEARA, MARK Rounds Avg											ZAKI,	NAC					Rounds	Avg		
Year 1980 1981 1982 1984 1985 1986 1987 1988 1989 1990 1992	75 74 77 77 70 68 78 72 75 78 74	2nd 72 78 74 75 74 75 72 70 68 77 72	70 67 80 72 77	4th 76 76 75 66 72 69	Total 295 302 151 152 289 276 150 294 284 232 146	Played 4 4 2 2 4 4 4 3 3 2	73.75 75.50 75.50 76.00 72.25 69.00 75.00 73.50 71.00 77.33 73.00	Finish T53 T62 CUT CUT T10 T3 CUT T53 T6 T68 CUT	Money (A) 1,580.00 0.00 0.00 12,856.00 32,225.00 0.00 2,784.00 32,610.00 2,010.00 0.00	1! 1! 1! 1! 1! 1! 2! 2!	/ear 992 993 994 995 996 998 999 000 001 tals	73 67 72 72 70 75 70 72 69	2nd 69 73 76 75 71 70 70 71 69	3rd 68 76 75 71 72 71 74 74	4th 69 73 75 73 72 73 73 74	Total 279 289 298 147 285 289 284 290 286 2447	Played 4 4 4 4 4 4 4 4 4 4 4 34	Score 69.75 72.25 74.50 73.50 71.25 72.25 71.00 72.50 71.50 71.97	Finish T19 T50 70 CUT T21 T58 T19 T51 T24	Money 16,315.00 3,328.00 3,030.00 0.00 18,720.00 4,884.00 30,906.00 7,295.00 33,210.00 \$117,688.00
1993 1994	70 75	71 69	77 74	77 74	295 292	4	73.75 73.00	T66 T54	2,884.00 3,435.00	02	OZAKI, MASASHI "JUMBO" Rounds									
1995 1996 1997 1999	66 71 70 70	71 72 70 71	72 68 74 76	74 67 76	283 278 214 293	4 4 3 4	70.75 69.50 71.33 73.25	T38 T3 T32 T59	6,630.00 104,400.00 10,513.34 5,533.83	1	ear 993 tals	1st 67	2nd 70	3rd 73	4th 67	Total 277 277	Played 4 4	Avg Score 69.25 69.25	Finish T4	Money 50,750.00 \$50,750.00
2000 2001	73 74	69 77	73	75	290 151	4 2	72.50 75.50	T51 CUT	7,295.00 0.00	PA	AK, J	OHN					Rounds	Avg		
2002 2003 2004 2005	76 76 71 70	68 69 82 70	71 72 73	73 77 79	288 294 153 292	4 4 2 4	72.00 73.50 76.50 73.00	T56 T45 CUT T67	10,125.00 15,050.00 0.00 11,055.00	2	ear 022 tals	1st 77	2nd 76	3rd	4th	Total 153 153	Played 2 2	76.50 76.50	Finish CUT	0.00 \$0.00
2006 Totals	74	83	-	-	157 5851	2 80	78.50 73.14	CUT	0.00 \$260,986.17	PA	ALME	R, A	RNOI	_D			Rounds	Avg		
OOSTE	ERHU	IIS, P	ETEI	R						1	'ear 977	1st 79	2nd 74	3rd 70	4th 73	296	Played 4	Score 74.00	Finish T35	Money 1,111.00
Year 1977 1978 1979 1982 1984 Totals	1st 74 78 73 71 71	2nd 71 77 76 69 72	3rd 75 74 72 72			Rounds Played 4 2 4 4 4 4 18	Avg Score 73.50 77.50 75.00 71.75 73.00 73.78	Finish T21 CUT T30 T16 T29	Money 1,986.25 0.00 1,821.50 5,075.00 3,900.00 \$12,782.75	1! 1! 1! 1! 1! 1!	978 979 980 982 983 984 993 tals	77 75 77 72 73 75 77	71 81 75 72 81 79 81	75 74 73	76 73 78	299 303 152 295 154 154 158 1811	4 4 2 4 2 2 2 2 2	74.75 75.75 76.00 73.75 77.00 77.00	T46 T42 CUT T58 CUT CUT CUT	910.00 1,270.00 0.00 1,612.50 0.00 0.00 0.00 \$4,903.50
OOSTH	HUIZE	EN, LO	OUIS	6		Da	Auc			P/	ALME	R, R	YAN				Dad-	A		
Year 2012 2018 2019 2020 2021 Totals	1st 75 70 73 72 72	2nd 80 69 70 73 71	3rd 74 71 73 72	4th 65 76 79 72		Rounds Played 2 4 4 4 4 18	Avg Score 77.50 69.50 72.50 74.25 71.75 72.61	Finish CUT T13 T57 T54 T18	Money 0.00 139,018.00 20,202.00 21,762.00 110,670.00 \$291,652.00	20 20 20 21 22 20 21 20	/ear 0005 0006 0007 0009 0011 0020 0022 tals	1st 69 77 70 80 74 67 81	2nd 72 74 74 76 74 68 79	3rd 74 72 73	4th 72 70 74		Rounds Played 4 2 4 2 2 4 2 2 2 4 2 2 0	71.75 75.50 71.50 78.00 74.00 70.50 80.00	CUT	Money 22,000.00 0.00 17,160.00 0.00 0.00 1,013,700.00 0.00 1,052,860.00

PAMPI	PAMPLING, ROD Rounds Ava											STEV	/E				Rounds	Avg		
Year 2002 2003 2004 2005 2006 2007 2008 2010 2011 2012 2018 Totals	75 74 79 70 72 65 67 69 76 72 72 72 72 73	2nd 69 73 71 72 73 68 74 71 70 66 74 70 73 70	72 73 66 68 77 74 72 73 73 78	78 75 72 72 74 79 74 71 70 MDF		Played 4 2 2 4 4 4 4 4 4 4 4 4 4 4 4 4 4 4 4	Avg Score 71.75 73.50 75.00 73.25 71.50 68.25 72.50 72.00 73.00 72.25 73.25 71.50 73.25 71.50 73.25 72.67	Finish T49 CUT CUT T73 T18 T3 T20 T27 CUT T51 T46 T61 T57 79	Money 10,902.86 0.00 0.00 10,615.00 63,077.50 348,000.00 40,800.00 40,800.00 14,284.80 17,577.00 18,360.00 19,227.00 16,198.00 \$\$524,042.16		Year 1986 1987 1988 1989 1990 1991 1992 1993 1994 1995 1998 1999 2001 Totals	1st 81 74 70 77 75 69 73 70 76 73 66 74 73	2nd 78 66 74 78 75 75 70 72 75 74 74 75 77	70 71 70 72 76 74	4th 79 73 68 64 70	Total 159 289 288 155 220 284 283 286 151 147 292 149 150 2853	Played 2 4 4 4 2 2 2 4 4 2 2 3 39	79.50 72.25 72.00 77.50 73.33 71.00 70.75 71.50 73.50 73.50 74.50 75.00 74.50 75.00	Finish CUT T54 T22 CUT T9 T21 T42 T34 CUT CUT 67 CUT CUT	Money 0.00 2,710.00 8,978.33 0.00 26,000.00 13,920.00 4,420.00 0.00 0.00 4,532.00 0.00 \$67,630.33
PAN, CHENG-TSUNG "C.T." Rounds Avg										PATTC Year	JN, Cr 1st	2nd	2 rd	14h	Total	Rounds Played	Avg Score	Finish	Money	
Year 2017 2020	1st 76 72	2nd 68 74	3rd 70 75	4th 75 74	Total 289 295	Played 4 4	Avg Score 72.25 73.75	Finish T40 T44	Money 33,930.00 30,225.00		1990 Totals	84	81	Siu	401	165 165	2 2	82.50 82.50	CUT	(A) \$0.00
2020 2021 2022	74 76	70 68	74 76	77 74	295 295 294	4 4	73.75 73.50	T57 T53	21,111.00 27,994.29		PAULS	SON,	CARI	-			Rounds	Avg		
Totals PAPPA	AS, BI				1173	16 Rounds	73.31 Avg		\$113,260.29		Year 2001 2002 Totals	1st 71 75	2nd 73 69	3rd 76 74	4th 73 71	Total 293 289 582	Played 4 4	73.25 72.25 72.75	Finish T53 T60	Money 9,539.33 9,720.00 \$19,259.33
Year 2003	1st 68	2nd 76	3rd	4th	Total 144	Played 2	72.00	Finish WD	Money 0.00		PAULS	SON,	DENN	NIS		302				φ13,233.33
2004 Totals	73	74	72	73	292 436	4 6	73.00 72.67	T55	11,812.50 \$11,812.50		Year	1st	2nd	3rd	4th		Rounds Played	Avg Score	Finish	Money
PARK,	JIN					Rounds	Avg				1999 2000 2001	68 79 68	71 69 74	69 73 70	72 72 77	280 293 289	4 4 4	70.00 73.25 72.25	6 T64 T40	91,800.00 6,572.00 16,810.00
Year 2008 Totals	1st 75	2nd 75	3rd 76	4th 75		Played 4 4	75.25 75.25	Finish T64	Money 12,660.00 \$12,660.00		2002 Totals	74	72	70	71	287 1149	4 16	71.75 71.81	T49	10,902.86 \$126,084.86
PARNI	EVIK,	JESF	PER								PAVIN						Rounds	Avg		
Year 1994 1995 1996 1997 1998 1999 2001 2002 2003 2004 2005 2006 2007 2009 Totals	70 73 74 66 73 72 68 77 70 75 71 76 75 81	2nd 75 70 70 73 71 71 75 71 71 74 73 72 69	3rd 72 73 67 73 66 71 73 74 68	4th 72 74 73 70 74 71 72 70 74		Rounds Played 4 4 4 4 4 4 4 4 4 4 4 4 4 4 4 4 4 4 4	Avg Score 72.25 72.50 71.00 70.67 70.00 71.75 77.00 71.75 72.50 71.75 74.50 73.50 75.00 72.09	Finish T38 T66 T18 T21 T11 T43 T30 WD T13 T46 T39 CUT CUT	Money 6,150.00 3,451.00 25,200.00 19,760.00 46,640.00 8,415.00 24,365.72 0.00 91,000.00 14,553.00 22,000.00 0.00 0.00 0.00 \$261,534.72		Year 1984 1985 1987 1988 1989 1990 1991 1992 1993 1994 1995 1996 2000 2002 2004	72 72 79 76 71 73 66 73 69 76 75 73 77 73	72 74 73 76 74 76 71 72 70 69 72 73 69 71	75 70 73 75 67 67 69 70 72 76 72	70 70 71 71 67 72 69 71 69 77	297 286 152 288 224 275 283 275 287 147 148 283 295 283	Played 4 4 2 2 4 4 4 4 4 4 4 4 4 4 4 4 4 4 4	74.25 71.50 76.00 72.00 74.67 68.75 70.75 68.75 71.75 73.50 74.00 70.75 74.75 74.75	Finish T51 T4 CUT T16 T26 3 T42 2 T30 CUT T14 T68 T27 T71	Money 1,684,00 22,963,33 0.00 0.00 15,056,00 7,550,00 4,420,00 0.00 0.00 43,350,00 6,169,00 10,342,50
PARR'	Y, CR	AIG				Rounds	Ava				2005 2007	73 70	71 73	73 75	74 72	291 290 4555	4 4 63	72.75 72.50 72.30	T61 T62	11,715.00 12,780.00
Year 1992	1st 75	2nd 71	3rd	4th	Total 146	Played 2	Score 73.00	Finish CUT	Money 0.00		Totals PEAR	CE. E	DDIE			4333	03	12.30		\$410,094.83
1993 1994 1995 1997 2002 2003 2004	70 77 69 73 76 75 71	77 78 71 70 71 72 72	69 76 79	71 75	147 155 280 219 147 147 297	2 2 4 3 2 2 4	73.50 77.50 70.00 73.00 73.50 73.50 74.25	CUT CUT T21 T60 CUT CUT T66	0.00 0.00 15,958.75 4,104.00 0.00 0.00 10,815.00		Year 1976 1977 Totals	1st 75 82	2nd 83	3rd	4th	Total 158 82 240	Rounds Played 2 1 3	Avg Score 79.00 82.00 80.00	Finish CUT DQ	Money 0.00 0.00 \$0.00
2005 2006	69 69	74 72	77 73	67 70	287 284	4 4	71.75 71.00	T39 T14	22,000.00 100,625.00		Year	1st	2nd	3rd	4th				Finish	Money
Totals 2109 29 72.72 \$ PATE, JERRY							\$153,502.75		1977 1979 1982	79 79 72	76 79 72	69	75	155 158 288	2	77.50 79.00 72.00	CUT CUT T22	0.00 0.00 3,404.00		
Year 1976 1978 1979 1980 1981	1st 74 76 73 70 72	2nd 73 73 85 71 71	70 74 77 72	4th 73 69 70 76	7otal 290 292 158 288 291	Rounds Played 4 4 2 4 4	72.50 73.00 79.00 72.00 72.75	T4 T10 CUT T20 T16	Money 8,800.00 5,300.00 0.00 3,250.00 5,775.00		1983 1985 1986 1987 1989 Totals	72 74 72 71 77	71 74 72 71 84	69 69 70 71	73 79 76 74	285 296 290 287 161 1920	4 4 4 4 2	71.25 74.00 72.50 71.75	T7 T41 T57 T46 DQ	12,900.00 2,500.00 1,625.00 3,021.43 0.00 \$23,450.43
1982 1989	74 77	73 74	68	75	290 151	4 2	72.50 75.50	T34 CUT	2,275.00 0.00		PENDI				4		Rounds	Avg		•
1990 1991 2003 Totals	80 78 76	76 73 74	74		230 151 150 2291	3 2 2 31	76.67 75.50 75.00 73.90	T59 CUT CUT	2,180.00 0.00 0.00 \$27,580.00		Year 2023 Totals	1st 77			4th 76	Total 298 298		74.50 74.50	Finish T60	Money 44,800.00 \$44,800.00

PEOPL	LES, I	DAVII)			Daunda	Aug				PERRY	, KEI	VNY				Doundo	Ava		
Year 1990 1991 1993 2001 2002 2003 Totals	1st 75 70 70 74 69 77	2nd 76 73 75 72 74 68	3rd 77 72 76 74 65 77	74 75 71 68 75		Rounds Played 3 4 4 4 4 4 23	Avg Score 76.00 72.25 74.00 72.75 69.00 74.25 72.91	Finish T43 T38 69 T46 T2 T52	Money 2,922.00 4,560.00 2,828.00 11,944.66 396,000.00 11,725.00 \$429,979.66		Year 1987 1989 1990 1991 1992 1993 1994 1995	1st 75 73 77 70 73 67 71 68	2nd 75 78 75 63 73 74 73 74	76 69 69 71 68	4th 71 72 70 67	Total 150 151 228 273 146 282 285 277	Rounds Played 2 2 3 4 2 4 4 4 4	Avg Score 75.00 75.50 76.00 68.25 73.00 70.50 71.25 69.25	Finish CUT CUT T43 P1 CUT T19 T24 T11	Money 0.00 0.00 2,922.00 216,000.00 0.00 18,200.00 13,800.00 40,800.00
PERIE	RA, N	IITO				Rounds	Avg				1996 1997	70 75	70 70	71 76	73	284 221	4 3	71.00 73.67	T18 T67	25,200.00 3,800.00
Year 2022 Totals	1st 73	2nd 72	3rd 70	4th 70		Played 4 4	Score 71.25 71.25	Finish T13	Money 221,400.00 \$221,400.00		1998 1999 2000	71 73 69	69 66 72 69	76 71 70 71	70 72 76	286 282 287	4 4 4 4	71.50 70.50 71.75	T44 T11 T39 T7	7,040.00 58,650.00 13,640.00
PEREZ	Z, PA1					Rounds	Δνα				2001 2002 2003	72 74 65	68	74 70	69 73 72	281 289 275	4 4	70.25 72.25	T60 1	127,783.34 9,720.00
Year 2002 2003 2005 2006 2007 2008 2010 2011 2012 2013 2014	1st 79 74 75 79 76 70 71 71 74 72 71	2nd 71 74 76 81 72 73 70 74 73 69 70	73 71 73 72 72 77	75 70 67 72 71 74		Played 2 2 2 2 2 4 4 4 4 4 4 4 4 4	Avg Score 75.00 74.00 75.50 80.00 74.00 72.75 70.50 71.25 72.75 71.00 73.00	Finish CUT CUT CUT CUT T26 T19 T30 T25 T8 T69	Money 0.00 0.00 0.00 0.00 0.00 45,300.00 75,300.00 36,845.72 40,776.92 167,400.00 12,400.00		2003 2004 2005 2007 2008 2009 2010 2011 2013 2015 2018 Totals	65 72 69 69 66 72 71 80 76 71 73	68 72 74 71 73 68 70 74 73 72	70 66 71 67 74 75 68	69 72 63 69 68 74	275 279 284 273 280 288 281 150 150 144 145 6271	4 4 4 4 4 2 2 2 2 88	68.75 69.75 71.00 68.25 70.00 72.00 70.25 75.00 72.00 72.50 71.26	T6 T24 T3 1 T27 T17 CUT CUT CUT CUT	900,000.00 182,437.50 44,550.00 348,000.00 1,080,000.00 40,800.00 93,000.00 0.00 0.00 0.00 0.00 3,226,342.84
2015 2017	68 70	70 72	75 69	76 73	289 284	4	72.25 71.00	T57 T19	13,826.00 113,100.00		PERSO	ONS,	PETE	R			Rounds	Avg		
2018 2019 2022 Totals	72 75 72	70 70 70 72	74 71 73	74 74 70	290 290 287 3922	4 4 4 54	72.50 72.50 71.75 72.63	T70 T57 T26	17,622.00 20,202.00 89,400.00 \$632,172.64		Year 1990 1991 Totals	1st 73 76	2nd 77 71	3rd 76 72	4th 71	Total 226 290 516	Played 3 4 7	Score 75.33 72.50 73.71	Finish T32 T48	Money 5,533.33 3,016.00 \$8,549.33
PEREZ	Z, VIC	TOR				D					PETER	SON	, JOH	IN			D			
Year 2020 2021 Totals	1st 77 74	2nd 78 76	3rd	4th		Rounds Played 2 2 4	Avg Score 77.50 75.00 76.25	Finish CUT CUT	Money 0.00 0.00 \$0.00		Year 2015 Totals	1st 78	2nd 71	3rd	4th	Total 149 149	Rounds Played 2 2	Avg Score 74.50 74.50	Finish CUT	0.00 \$0.00
PERKI	NS, T	RAVI	s								PETRO	OVIC,	TIM				Rounds	Avg		
Year 2008 Totals	1st 76	2nd 74	3rd 75	4th 74		Rounds Played 4 4	Avg Score 74.75 74.75	Finish T62	Money 12,900.00 \$12,900.00		Year 2003 2004 2005 2006	1st 70 75 72 74	2nd 71 69 74 68	78 71 73 72	4th 75 74 73 70	294 289 292 284	Played 4 4 4	73.50 72.25 73.00 71.00	T45 T40 T67 T14	Money 15,050.00 19,950.00 11,055.00 100,625.00
PERKS	S, CR	AIG				Rounds	Avg				2008 2009	73 76	75 73	76	71	295 149	4 2	73.75 74.50	T46 CUT	16,045.72 0.00
Year 2002 2003 2004	1st 76 70 74	2nd 73 72 76	3rd 76	4th 80		Played 2 4 2	74.50 74.50 75.00	Finish CUT T56 CUT	Money 0.00 11,350.00 0.00		2010 2011 Totals	69 70	66 76	68	74	277 146 2026	4 2 28	69.25 73.00 72.36	T5 CUT	219,000.00 0.00 \$381,725.72
2005 Totals	80	71			151 748	2 10	75.50 74.80	CUT	0.00 \$11,350.00		PETTE						Rounds	Avg		
PERNI	CE, J	R., T	ОМ								Year 2003	1st 70	2nd 70	3rd 77	4th 75	292	Played 4	73.00	Finish T34	Money 25,250.00
Year 1999 2000 2002 2003 2004 2005 2006 2007 2008 2009 2010 Totals	1st 72 77 68 75 73 72 73 71 71 71 72	2nd 74 71 73 73 71 72 76 74 75 74	3rd 70 72 72 71 72 70 82 73 70	4th 72 73 73 69 68 70 70 76 77		4 4 4 2 4 4 2 4 4 4 4	Avg Score 72.00 73.25 71.50 74.00 71.00 74.50 74.50 73.50 71.50 72.38	Finish T43 T64 T45 CUT T16 T24 CUT T41 T60 T53 T33	Money 8,415.00 6,572.00 13,545.00 0.00 84,000.00 44,550.00 0.00 22,800.00 13,140.00 13,890.00 30,375.00 \$237,287.00		2005 2006 2007 2008 2009 2010 2011 2012 2013 2014 2015 2016 2017 2018 2020	73 69 68 68 73 69 76 71 72 72 76 77 75 72	69 67 75 78 70 73 75 71 72 67 76 73 77	70 69 70 74 76 73 73 72	74 71 70 71 70 73 73 74	286 276 283 288 151 285 149 151 288 290 285 152 150 152 293	4 4 4 4 2 2 2 4 4 4 4 2 2 2 2 4 4	71.50 69.00 70.75 72.00 75.50 71.25 74.50 72.00 72.50 71.25 76.00 75.00 76.00 73.25	T34 1 T31 T10 CUT T28 CUT CUT T29 T62 T36 CUT CUT CUT CUT	28,380.00 36,375.00 120,666.67 0.00 40,800.00 0.00 40,300.00 13,268.00 29,837.50 0.00 0.00 43,245.00
PERR\	r, CHI	RIS				Rounds	Avg				Totals					3771	52	72.52		1,413,122.17
Year 1985 1986 1988 1990 1991 1995 1997 1998 1999 2000 2001 Totals	1st 73 72 73 77 71 72 70 71 67 74	2nd 78 72 74 78 71 73 69 73 70 76	3rd 66 73 75 74 75 68 71 71	80 77 74 73 74 68		Played 2 4 4 4 1 1 3 4 4 4 4 2 2		Finish CUT T57 T63 T59 T48 WD T57 T16 T24 T17 CUT	Money 0.00 1,625.00 2,603.33 2,180.00 3,016.00 0.00 4,256.00 30,863.00 20,181.43 46,500.00 \$111,224.76		Year 1984 1985 Totals	1st 76 77		3rd 74	4th 72		Rounds Played 4 2 6	Avg Score 73.25 76.00 74.17	Finish T32 CUT	Money 3,394.00 0.00 \$3,394.00

PIERC	Y, SC	ОТТ				Rounds	Avg			POOLE
Year 2009 2011 2012 2013 2015 2016 2017 2020 Totals	1st 79 75 70 66 72 70 77 72	67 75 75 73 71 72 73	69 80 71 75	76 75 74 75 78		Played 1 4 4 4 2 4 4 2 4 4 2 4 4	79.00 71.75 75.00 71.50	Finish WD T42 68 T16 CUT T69 CUT T62	0.00 22,940.00 12,648.00 93,000.00 0.00 16,915.00 0.00	Year 1978 1979 1980 1981 1982 1983 1984 1985 1986
PILLEI	•					Rounds	Avg			1988 1989
Year 2018 Totals	1st 76	2nd 69	3rd	4th	Total 145 145		72.50 72.50	Finish CUT	Money 0.00 \$0.00	1990 1992 1993
PINCK	NEY,	sco	TT							1995 1996
Year 2016 Totals	1st 68	2nd 75	3rd	4th			Avg Score 71.50 71.50	Finish CUT		1997 1998 1999 2000 2001
PIOT, .	JAME	S				Rounds	Avg			Totals
Year 2022 Totals	1st 75	2nd 78	3rd	4th		Played 2		Finish CUT	0.00 \$0.00	PORTE Year
PLAYE	R, G	ARY				Rounds	A			1977 1978 Totals
Year 1977 1978 1980 1981 1982 1983 1984 Totals	1st 70 67 71 79 75 75 75	2nd 68 72 73 75 72 75 75	3rd 76 75 71 68 76 73	4th 75 74 75 74 77 75		Played 4 4 4 2 4 4 4	72.25 72.00 72.50 77.00 72.25	Finish T7 T4 T29 CUT T27 T69 T56	Money 6,375.00 10,333.33 1,964.16 0.00 2,641.86 1,605.00 1,625.00 \$24,544.35	POSTO Year 2019 2020 2021 2022 2023 Totals
POHL,						Rounds	Avg			POTGIE
Year 1980 1981 1982 1983 1984 1985 1986 1987 1989 Totals	75 80 70 75 73 73 72 71 78	2nd 88 72 72 75 70 73 71 71 76	69 70 74 76 70 71 68	73 72 71 71 76 69 70	Total 163 294 284 295 290 292 283 280 154 2335	4 4 4 4 4 4 2	81.50 73.50 71.00 73.75 72.50	Finish CUT T28 T6 T50 T22 T24 T23 T17 CUT	Money 0.00 2,661.50 12,161.50 1,880.00 5,140.66 4,784.71 5,723.33 12,222.50 0.00 \$44,574.20	Year 2023 Totals POTTEI Year 2013 2018 2019 Totals
POINT	S, D.	A.				Rounds	Avg			POULT
Year 2009 2010 2011 2012 2013 2014 2015 2017 Totals	1st 75 73 71 76 76 74 73 71		3rd 75 68 72 73	4th 80 72 68	Total 300 284 283 151 151 145 148 293 1755	Played 4 4 4 2 2 2 2 2 4	75.00 71.00 70.75 75.50 75.50 72.50 74.00	Finish T72 T23 T20 CUT CUT CUT CUT T57	11,820.00 53,400.00 77,500.00 0.00 0.00 0.00 0.00	Year 2005 2006 2007 2008 2009 2020 Totals
										Year 2022 2023

POOLE	Y, D	NC							
Year 1978 1978 1980 1981 1982 1983 1984 1985 1986 1987 1988 1989 1992 1993 1995 1996 1996 1997 1998 1999 1990 2000 2001	1st 71 74 69 72 73 75 69 70 76 75 73 68 74 72 77 76 76 71 75 76 77 77 77 77 77 77 77 77 77 77 77 77	2nd 76 84 69 75 68 72 77 75 67 72 76 71 72 76 71 72 75 72 76 71 72 75 75 77 75 77 75 77 75 77 75 77 77	3rd 74 72 74 73 72 74 70 65 70 74 70 78 72 72 73	4th 74 78 72 73 71 75 69 70 78 75 74 72 71	Total 295 158 288 293 287 290 295 153 275 296 151 218 8 153 212 228 150 296 148 5383	Rounds Played 4 4 4 4 4 4 4 4 4 4 4 4 4 4 4 4 4 4 4	Avg Score 73.75 79.00 72.00 73.25 71.75 72.50 68.75 68.75 68.75 68.70 74.00 74.25 72.00 74.25 72.00 74.00 74.00 74.00 74.00 74.00 74.00 74.00 74.00 74.00	Finish T24 CUT T20 T24 T16 T28 T43 CUT 2 1 T61 CUT T3 T73 T73 T70 T62 CUT T21 T51 CUT T76 CUT	Money 1,969.83 0,00 3,250.00 3,250.00 2,950.00 0,00 0,00 0,00 0,00 140,000.00 12,480.00 0,786.00 12,786.00 19,760.00 19,760.00 5,148.00 0,00 \$828.00 0,00 \$8318,897.33
PORTE						Rounds	Avg		
Year 1977 1978 Totals	1 st 75 76	2nd 74 77	3rd 72	4th 74	295 153 448	Played 4 2 6	73.75 76.50 74.67	Finish T29 CUT	Money 1,429.17 0.00 \$1,429.17
POSTO	N, J.	T.				Rounds			
Year 2019 2020 2021 2022 2023 Totals	72 76 69 78 76	2nd 73 74 74 68 70	3rd 71 78 74 72	4th 73 77 70 73	Total 289 150 298 290 291 1318		Avg Score 72.25 75.00 74.50 72.50 72.75 73.22	Finish T52 CUT T65 T37 T38	Money 21,221.20 0.00 19,902.00 51,000.00 91,000.00 \$183,123.20
POTGII	ETER	R, ALI	ORIC	Н					
Year 2023 Totals	1 st 74	2nd 76	3rd	4th	Total 150 150	Rounds Played 2 2	Avg Score 75.00 75.00	Finish CUT	Money (A) \$0.00
POTTE	R, JF	R., TE	D			Rounds	Avg		
Year 2013 2018 2019 Totals	1st 74 72 70	2nd 76 70 73	73 77	4th 71 80	Total 150 286 300 736	Played 2 4 4 10	75.00 71.50 75.00 73.60	Finish CUT T57 73	Money 0.00 19,758.00 17,654.00 \$37,412.00
POULT	ER, I	AN				Rounds	Avg		
Year 2005 2006 2007 2008 2009 2020 Totals	1st 68 73 70 75 75 76	2nd 72 71 78 72 71 73	3rd 73 79 76 74	4th 72 67 73 74	Total 285 290 148 296 294 149 1462	Played 4 4 2 4 4 2 20	71.25 72.50 74.00 74.00 73.50 74.50 73.10	Finish T30 T34 DQ T53 T53 CUT	Money 34,925.00 30,331.25 0.00 13,824.00 13,890.00 0.00 \$92,970.25
POWER	R, SE	AMU	S			Rounds	Avg		
Year 2022 2023 Totals	1st 72 70	2nd 76 73	3rd 75	4th 74	Total 148 292 440		Score 74.00 73.00 73.33	Finish CUT T41	Money 0.00 71,000.00 \$ 71,000.00
POWER	RS, G	REG				Da	Auc		
Year 1982 Totals	1st 70	2nd 74	3rd 71	4th 78	Total 293 293	Rounds Played 4 4	Avg Score 73.25 73.25	Finish T50	Money 1,760.00 \$1,760.00

PRICE,	NICI	<								PYMA	N, IAI	N							
Year 1983	1st 75	2nd 72	3rd 74	4th 73	Total 294	Rounds Played 4	Avg Score 73.50	Finish T47	Money 1,940.00	Year _1994	1st 76	2nd 73	3rd	4th	149		Avg Score 74.50	Finish CUT	(A)
1984 1985 1986	75 73 76	78 67	76	78	153 294 76	2 4 1	76.50 73.50 76.00	CUT T34 WD	0.00 3,320.00 0.00	Totals	LEY, E	RET	Г		149	2	74.50		\$0.00
1988 1989	74 79	67 73	71	72	284 152	4 2	71.00 76.00	T12 CUT	18,970.00 0.00	Year	1st	2nd	3rd	4th	Total	Rounds Played	Avg Score	Finish	Money
1995 2004 2006	71 74 69	71 73 74	69 72 74	65 72 72	276 291 289	4 4 4	69.00 72.75 72.25	10 T51 T31	45,900.00 12,521.25 35,650.00	1998 2001 2002	69 72 71	69 77 71	70 68	74 77	282 149 287	4 2 4	70.50 74.50 71.75	T23 CUT T49	19,580.00 0.00 10,902.85
Totals					2109	29	72.72		\$118,301.25	2005 2006	78 74	72 71	78	72	150 295	2	75.00 73.75	CUT T57	0.00 12,765.00
PRICE, Year	PHIL 1st		3rd	4th	Total	Rounds Played	Avg Score	Finish	Money	2007 2008 2009	70 67 74	69 78 73	71 74 78	67 69 71	277 288 296	4 4 4	69.25 72.00 74.00	T11 T10 T63	144,000.00 120,666.67 12,660.00
2005 Totals	70	72	72	73	287 287	4	71.75 71.75	T39	22,000.00 \$22,000.00	2010 2011	70 80	70 72	75	75	290 152	4	72.50 76.00	T55 CUT	13,560.00 0.00
PRIDE,	DIC	ΚY				Rounds	Avg			Totals	NEY, J	FFF			2466	34	72.53		\$334,134.52
Year 1995	1st 76	2nd 78	3rd	4th	154	Played 2	77.00	Finish CUT	Money 0.00	Year	1st	2nd	3rd	4th		Rounds Played	Avg Score	Finish	Money
Totals PRUGH	ΙΔΙΙ	FΥ			154	2	77.00		\$0.00	2007 2008 2009	74 71 75	72 79 72	71 71 74	70 71 72	287 292 293		71.75 73.00 73.25	T51 T30 T48	14,310.00 34,133.34 15,264.00
Year	1st	2nd	3rd	4th		Rounds Played	Avg Score	Finish	Money	Totals				12	872		72.67	140	\$63,707.34
2010 2011 Totals	74 74	80 72			154 146 300	2 2 4	77.00 73.00 75.00	CUT	0.00 0.00 \$0.00	Year	ERTY,	2nd		4th	Total	Rounds Played	Avg Score	Finish	Money
PRUITT	Γ, DIL	LAR	D		300				ψ0.00	1992 Totals	70	74	74	75	293 293	4	73.25 73.25	76	2,444.00 \$2,444.00
Year 1992	1st 71	2nd 70	3rd 70	4th 69	Total 280	Rounds Played 4	Avg Score 70.00	Finish T23	Money 12,480.00	RAHI	I, JON	l				Rounds	Avg		
1993 1995	70 70	74 74	72 72	71 72	287 288	4 4	71.75 72.00	T40 T62	5,040.00 3,621.00	Year 2017	1st 73	2nd 77	3rd	4th	150	Played 2	75.00	Finish CUT	Money 0.00
Totals PURDY	TEC	1			855	12	71.25		\$21,141.00	2020 2021 2022	69 69 72	67 65 70	68 64 73	75 69	279 198 284	4 3 4	69.75 66.00 71.00	1 WD T10	1,674,000.00 0.00 303,000.00
Year	1st	2nd	3rd	4th		Rounds Played	Avg Score	Finish	Money	2023 Totals	70	70	74	74	288 1199		72.00 70.53	T16	275,500.00 2 2,252,500.00
2004 2005	74 75	70 74	72 69	71 71	287 149 284	4 2 4	71.75 74.50 71.00	T24 CUT	39,725.00	RAI,	AROI	N				Doundo	Ava		
2006 2007 2009	69 68 67	75 69 79	72 75	72 69	281 290	4 4	70.25 72.50	T14 T23 T36	100,625.00 51,900.00 28,260.00	Year 2022	1st 74	2nd 72	3rd 69	4th 72	Total 287	Rounds Played 4	Avg Score 71.75	Finish T26	Money 89,400.00
Totals	ED 1	гом			1291	18	71.72		\$220,510.00	2023 Totals	74	79			153 440		76.50 73.33	CUT	0.00 \$89,400.00
PURTZ Year	1st	2nd	3rd	4th	Total	Rounds Played	Avg Score	Finish	Money	RAMI	Y, CH	AD				Rounds	Avg		
1977 1978	76 74	68 74	75 79	74 74	293 301	4	73.25 75.25	T17 T55	3,036.50 815.88	Year 2022	1st 76	2nd	3rd	4th	76		76.00	Finish WD	Money 0.00
1979 1980 1981	75 69 68	82 72 74	78 71 72	75 76 73	310 288 287	4 4 4	77.50 72.00 71.75	T68 T20 T3	1,005.00 3,250.00 16,800.00	2023 Totals	88	74			162 238		81.00 79.33	CUT	0.00 \$0.00
1982 1983	74 75	69 71	68 77	74 75	285 298	4 4	71.25 74.50	T8 T62	10,150.00 1,675.00		SAY, R			441-	T-4-1	Rounds	Avg	Florida	
1984 1985 1986	71 76 68	77 71 69	73 72 73	69 74 69	290 293 279	4 4 4	72.50 73.25 69.75	T22 T31 T10	5,140.66 3,833.33 13,335.00	Year 2007 Totals	1 st 77	2na 73	3ra	4tn	150 150		75.00 75.00	Finish CUT	Money (A) \$0.00
1987 1988	71 72	72 70	75 73	73 74	291 289	4	72.75 72.25	T63 T28	2,597.50 6,758.00		OLPH	I, SAI	M						
1989 1990 1991	78 85 71	73 74 69	71	74	151 159 285	2 2 4	75.50 79.50 71.25	CUT CUT T23	0.00 0.00 11,040.00	Year 1987	1st 71	2nd 71	3rd 70	4th 74	Total 286	Rounds Played 4	Avg Score 71.50	Finish T39	Money 3,980.00
1992 1993	70 72	69 74	69	70	278 146	4 2	69.50 73.00	T14 CUT	22,100.00 0.00	1988 Totals	74	74	74	76	298 584	4	74.50 73.00	66	2,570.00 \$6,550.00
1994 1996 1997	74 73 78	75 74 72	67	73	149 287 150	2 4 2	74.50 71.75 75.00	CUT T30 CUT	0.00 10,240.00 0.00	REAV	IE, CH	IEZ				Rounds	Avg		
2001 Totals	75	73			148 5257	7 2	74.00 73.01	CUT	0.00 \$111,776.87	Year 2008	1st 73	2nd 77	3rd 76	4th 75	301	Played 4	Score 75.25	Finish T64	Money 12,660.00
PUTNA	M, A	NDRI	EW			Rounds	Avg			2009 2011 2016	71 75 72	74 69 73	72 73	79 75	296 292 145	4	74.00 73.00 72.50	T63 T63 CUT	12,660.00 12,896.00 0.00
Year 2015	1st 72	66	3rd 74	4th 82	Total 294	Played 4	Score 73.50	Finish T68	Money 12,524.00	2020 2023	71 72	67 72	74 76	79 77	291 297	4	72.75 74.25	T22 T58	78,120.00 45,600.00
2019 2020 2022	68 76 72	70 80 79	74	70	282 156 151	4 2 2	70.50 78.00 75.50	T17 CUT CUT	127,400.00 0.00 0.00	Totals REBL	ILA, J	OVAN	ı		1622	22	73.73		\$161,936.00
2023 Totals	71	72	71	70	284 1167	4 16	71.00 72.94	T5	772,500.00 \$912,424.00	Year	1st	2nd		4th		Rounds Played			
PUTNA	M, M	ICHA	ÆL			Rounds	Avg			2019 Totals	78	69			147 147		73.50 73.50	CUT	0.00 \$0.00
Year 2014	71	2nd 73	3rd 73	4th 71	Total 288	Played 4	Score 72.00	T55	Money 14,198.00										
2015 Totals	75	73			148 436	2 6	74.00 72.67	CUT	0.00 \$14,198.00	182									

Vary Ital 2nd 3nd 4th Total Playard Service Playard Service Serv	REDMA	AN, D	ОС				D d.				RI	ILEY,	CHR	IS				D d.			
Traingle Part Par	2018 2020 2021	77 76	70 76			147 152 291	Played 2 2 4	73.50 76.00 72.75	CUT	0.00 0.00 33,015.00	1 2 2	999 001 002	77 72 72	72 76 76			Total 149 148 148	2 2 2	74.50 74.00 74.00	CUT CUT CUT	0.00 0.00 0.00
Var 1st Znd Znd And And Flayed Score Finish Money Score		PATE	RICK			330	٥	13.13		φ33,013.00	To	tals			11	UI				130	\$36,845.72
2016 68 71 68 68 27 68 4 690.0 17 245.500.00 1 202.2 67 71 17 75 285 4 7125 173 221.400.00 1 202.2 67 71 77 76 76 77 27 285 4 72.2 75 75 80 202.2 17 17 76 70 73 75 76 76 77 22 28 4 72.2 75 75 81.300.00 1 202.2 17 17 76 70 73 75 76 77 22 28 4 72.2 75 75 81.300.00 1 202.2 17 17 76 70 73 75 76 77 22 28 4 72.2 75 75 81.300.00 1 202.2 17 17 76 70 73 75 76 77 22 28 4 72.2 75 70 70 70 70 70 70 70 70 70 70 70 70 70						Total	Played	Score	Finish									Rounds	Avg		
2012 71 71 70 73 75 201 47 75 75 75 75 75 75 75	2016 2017 2018	68 76 71	71 71 68	69 75 73	68 71 68	276 293 280	4 4 4	69.00 73.25 70.00	T8 T57 T29	246,500.00 19,227.00 56,589.17	2 2	022	67	71	72	75	285 295	4	71.25 73.75	T13	221,400.00 47,200.00
Totals	2021	71	71	69	69	280	4	70.00	5	381,300.00	RI	ILEY,	WAY	NE				Rounds	Δνα		
REFFAM, DEAN		70	70	73	15			71.21	\$								Total	Played	Score		Money 2.535.00
Third Second Se								Avg			To	tals	D . A								
Page Table	1976			3rd	4th	159	2	79.50		0.00					2rd	/th	Total	Rounds		Einich	Monov
Pear Int		ADO	. VIC	TOR		133	2	13.30		φυ.υυ	1	984	74	80			154	2	77.00	CUT	0.00
1977 77 77 78 78 73 302 4 75.00 136 71.1100 1989 74 75 75 75 294 4 73.50 74.55 50.00 1987 78 75 75 75 75 75 75	Year			3rd		Total	Played	Score			1 1	986 987	74 75	69 71	71 74	74 75	288 295	4	72.00 73.75	T47	1,858.00 2,505.00
1990 75 69 75 72 26 4 75.50 75 75 75 74 75 226 4 75.50 75 75 75 75 75 75 75	1977	72	76	70	78	296	4	75.50 74.00	T35	1,111.00	1	997			74	76	153	2	76.50		0.00
Fig.	1979	75	79	73	75	302	4	75.50	T39	1,390.00			D 1 E	=			1485	20	74.25		\$10,208.00
Relicit Mile Figure Fi	1981					303	4	75.75		1,560.00					3rd	/th	Total	Rounds		Finish	Money
Page 15t 2nd 3rd 4rd Played Score Flinish Money 1998 74 73 77 73 77 73 74 73 77 73 75 75 75 75 75		MIKE				1730	24	74.50		\$11,200.01	1	995	70	70	72		284	4	71.00	T47	4,494.80
1998 69 73 70 70 85 62 73 70 70 70 72 72 74 74 75 73 73 73 73 73 73 73	Year		2nd	3rd	4th	Total	Played	Score	Finish	Money	1	998					147	2	73.50		0.00
1982 73 73 73 73 73 73 73 7	1979	79	85			164	2	82.00	CUT	0.00	R	OBE	RTS,	LORE	EN						
1989 77 71 71 76 295 47 7300 729 3,900.00 1990 84 81 74 76 298 4 74.50 62 3,640.00 1996 77 71 71 76 295 4 73.05 729 3,900.00 1990 84 81 74 70 71 286 4 71.50 72 72 74 74 75 729 74 74 75 729 74 74 75 729 74 74 75 72 75 75 76 75 75 75 75 74 74 75 72 75 75 75 74 74 75 72 75 75 75 74 74 75 75 75	1981	73	73	75	76	297	4	74.25	T41	2,020.00							Total	Played	Score		Money
1986 77	1983	83	77			160	2	80.00	CUT	0.00	1	989	74	74		76	298	4	74.50	62	3,640.00
1989 70 77 77 1 286 4 71.05 126 11.325.00 1994 71 74 70 71 286 4 71.50 126 11.325.00 1990 82 72 73 73 293 4 73.50 134 6.15.71 1991 71 76 77 75 299 4 74.75 173 2.364.00 1997 72 76 75 299 4 74.75 173 2.364.00 1997 72 76 75 299 4 74.75 173 2.364.00 1997 72 76 75 299 4 74.75 173 2.364.00 1997 72 76 75 299 4 74.75 173 2.364.00 1997 72 76 75 299 4 74.75 173 2.364.00 1997 72 76 75 299 4 74.75 173 2.364.00 1998 72 76 75 188 1 2013 3486 47 74.17 REIFERS, KYLE	1985	77	71	71	76	295	4	73.75	T38	2,890.00	1	991	73	69			287	4	71.75	T29	7,465.71
1997 71 76 77 75 299 4 74,75 773 2,364,00 2,000	1987 1989	72	75		74	292	4	73.00	CUT T34	0.00 6,115.71	1	996					293	4	71.50 73.25		11,325.00 3,690.00
Totals	1991	71	76		75	299	4	74.75	T73	2,364.00			-De	DATE	DICK.		1918	26	73.77		\$34,705.71
Reliferest Rel		12	70						CUI							∆ th	Total	Rounds		Finish	Money
Vear 1st 2nd 3rd 4th Total Played Score Finish Money 2017 70 77 72 77 296 4 74,00 767 17,61,00 2012 71 70 78 78 77 79 78 4 72,75 72,55 CUT 0.00 2018 68 73 78 78 71 79 79 145 2 72,55 CUT 0.00 2016 71 67 71 69 278 4 69,55 720 88,642,86 2022 73 76 70 72 78 290 4 72,50 730 117,250,00 2017 70 80 71 69 278 4 69,55 720 88,642,86 2022 73 76 70 72 78 290 4 72,50 730 117,250,00 70 70 70 70 70 70 70	REIFE	RS, K	YLE				Rounds	Ava			2	015	69	66			286	4	71.50	T40	21,727.56
2015 67 78 145 2 72.50 CUT 0.00 2021 77 79 156 2 78.00 CUT 0.00 2021 77 79 156 2 78.00 CUT 0.00 2021 77 79 79 79 79 79 79 7	2007	76	75			Total 151	Played 2	Score 75.50	CUT	0.00	2	018	70 68	73	68	68	277	4	74.00 69.25	T67 T8	17,661.00 240,300.00
Totals T	2015	67	78			145	2	72.50	CUT	0.00	2	021	77	79	71	77	156	2	78.00	CUT	0.00
Part	2017			/1	69	150	2	75.00	CUT	0.00	2	023			72	78	290	4	72.50		117,250.00
Vear 1st 2nd 3rd 4th Total Played Score Finish Money 1978 76 77 70 76 77 70 70 70		ER, J	ACK			1015		12.50		\$123,413.70			GUE	Z, CH	II CH	I	1007	20	12.50		\$524,015.50
1981 75 70 69 71 285 4 71.25 2 37,800.00 1978 76 76 152 2 76.00 CUT 0.00 1982 74 74 77 77 5 300 4 75.00 71 1,500.00 1983 73 68 71 74 286 4 71.50 79 10,000.00 1984 74 68 75 72 289 4 72.25 716 7,750.00 1986 72 69 74 75 290 4 72.50 75 1,625.00 1986 72 69 74 75 290 4 72.50 75 1,625.00 1986 72 69 74 75 290 4 72.50 75 1,625.00 1986 72 69 74 75 290 4 72.50 75 1,625.00 1987 76 73 70 70 72 72 72 72 72 72	Year	1st	2nd	3rd	4th	Total	Played	Score		Money	Y	ear	1st	2nd	3rd	4th	Total	Played	Score		Money
1983 73 68 71 74 286 4 71.50 T9 10.000.00 1986 76 73 70 69 288 4 72.25 T16 7.750.00 1986 76 73 70 69 288 4 72.25 T16 7.750.00 1986 72 69 74 75 290 4 72.50 T57 1.625.00 1986 72 69 74 75 290 4 72.50 T57 1.625.00 1986 72 70 89 74 75 290 4 72.50 T57 1.625.00 1986 72 70 89 74 75 290 4 72.50 T57 1.625.00 1986 72 70 89 74 75 290 4 72.50 T57 1.625.00 1986 72 70 89 74 75 290 4 72.50 T57 1.625.00 1986 72 70 89 74 75 290 4 72.50 T57 1.625.00 1987 80GERS, BILL ROGERS, BILL ROUNDS Avg 1977 82 76 72 73 295 4 73.75 T15 3.200.00 1980 70 70 72 74 286 4 71.50 T14 5.550.00 1980 70 70 72 74 286 4 71.50 T14 5.550.00 1980 70 70 70 72 74 287 4 71.50 T18 1.610.00 1980 70 70 70 74 287 4 71.50 T18 1.610.00 1980 70 70 70 74 287 4 71.50 T18 1.610.00 1980 70 70 70 74 287 4 71.50 T18 1.610.00 1980 70 70 70 74 287 4 71.50 T18 1.610.00 1980 70 70 70 74 287 4 71.50 T18 1.610.00 1980 70 70 70 74 287 4 71.50 T18 1.610.00 1980 70 70 70 70 74 287 4 71.50 T18 1.610.00 1980 70 70 70 70 74 287 4 71.50 T18 1.610.00 1980 70 70 70 70 74 287 4 71.50 T18 1.610.00 1980 70 70 70 70 74	1981	75	70			285	4	71.25	2	37,800.00	1	978	76	76			152	2	76.00	CUT	0.00
1985 76 73 70 69 288 4 72.00 78 16.655.00 1986 72 73 70 70 75 290 4 72.50 72.73 75.340.00 75.3	1983	73	68	71	74	286	4	71.50	T9	10,000.00	1	980					290	4	72.50		1,964.17
Totals	1985	76	73	70	69	288	4	72.00	T8	16,665.00			RS B	all I			1030	14	11.10		\$12,447.17
Right Righ	Totals								101						3rd	4th				Finish	Money
1991 75 74 149 2 74.50 CUT 0.00 1979 77 75 71 71 294 4 73.50 T7 9.350.00 RIDLEY, FRED Rounds Avg 1980 70 70 72 74 286 4 71.50 718 4.410.00 Year 1st 2nd 3rd 4th Total Played Score Finish Money 1984 76 77 77 78 79 79 79 79 79			-				Rounds	Avg			1	977	82	76	72	73	158	2	79.00	CUT	3,200.00 0.00
RIDLEY, FRED 1981 73 70 73 76 292 4 73,00 718 4,410,00 1982 72 73 73 77 295 4 73,75 75 1,611,50 1983 74 71 69 72 286 4 71,50 79 1,700,000 1976 79 84 163 2 81,50 CUT (A) 1985 73 70 70 74 287 4 71,75 7 18,610,00 1986 74 75 75 73 291 4 72,75 75 1,585,00 1986 74 75 76 76 77 77 78 78 78 1987 74 73 74 73 78 78 78 78 1988 74 74 73 78 78 78 78 1988 74 74 73 78 78 78 78 1988 74 74 73 78 78 78 1988 74 75 78 78 78 1988 74 75 78 78 78 1988 74 75 78 78 78 1988 74 75 78 78 1988 74 75 78 78 1988 74 75 78 78 1988 74 75 78 78 1988 74 75 78 78 1988 74 75 78 78 1988 75 78 78 1988 76 77 78 78 1988 78 78 78 78 1988 78 78 78 1988 78 78 78 1988 78 78 78 1988 78 78 78 1988 78 78 78 1988 78 78 78 1988 78 78 78 1988 78 78 78 1988 78 78 78 1988 78 1988 78 1988 78 1988 78 1988 78 1988 78	1991			3rd	4th	149	2	74.50		0.00	1	979	77	75			294	4	73.50	T7	9,350.00
No.		Y. FRI	ED			149	2	74.50		φυ.υ0	1	981	73	70	73	76	292	4	73.00	T18	4,410.00
1976 79 84 163 2 81.50 CUT (A) 1985 73 70 70 74 287 4 71.75 7 18.610.00 Totals 163 2 81.50 \$0.00 1986 71 72 75 73 291 4 72.75 161 1,585.00 1987 74 73 147 2 73.50 CUT 0.00	Year	-		3rd	4th		Played	Score	Finish	Money	1 1	983 984	74	71 77		72	286 153	4	71.50 76.50	T9	10,000.00 0.00
		79	84			163	2	81.50		(A)	1	986	71	72			287 291	4	71.75 72.75	7 T61	18,610.00 1,585.00
													/4	13						CUI	

ROLLII	NS, J	OHN									RYDER	R, SA	M							
Year 2002 2003 2004 2006 2007	1st 72 70 69 73 73	2nd 69 69 74 72 74	3rd 68 74 74 77	4th 70 72 72 74		Rounds Played 4 4 4 4 2	69.75 71.25	Finish T13 T11 T40 T62 CUT	Money 87,000.00 120,000.00 19,950.00 12,247.50 0.00		Year 2019 2022 2023 Totals	69 73 71	71 74 72	74 77	4th 76 76	Total 290 147 296 733	Rounds Played 4 2 4 10	Avg Score 72.50 73.50 74.00 73.30	Finish T57 CUT T56	Money 20,202.00 0.00 46,400.00 \$66,602.00
2008 2009 Totals	71 80	76 77	76	70	293 157 1746	4 2 24	73.25 78.50 72.75	T39 CUT	24,000.00 0.00 \$263,197.50		RYMEF Year	1st	2nd		4th	Total	Rounds Played	Avg Score	Finish	Money
ROME	RO, A	NDR	ES		1140	2.7	12.10		\$200,101.00		1995 Totals	74	72			146 146	2 2	73.00 73.00	CUT	0.00 \$0.00
Year	1st				Total	Rounds Played		Finish	Money		SABBA	ATINI,	ROR				Rounds	Avg		
2010 2012 Totals	67 69	75 73	70 72	72 67	284 281 565	4 4 8	71.00 70.25 70.63	T23 T2	53,400.00 545,600.00 \$599,000.00		Year 2000 2001	1st 83 73	2nd 73 69	3rd 77	4th 76	Total 156 295	Played 2 4	78.00 73.75	Finish CUT T60	Money 0.00 8,938.00
ROME	RO, E	DUA	RDO			Daumda	A				2003 2004	71 71	71 71	75 71	74 70	291 283	4	72.75 70.75	T29 T11	32,500.00 111,300.00
Year 1991 1995 Totals	1st 78 75	2nd 76 72	3rd	4th		2	Avg Score 77.00 73.50 75.25	Finish CUT CUT	Money 0.00 0.00 \$0.00		2005 2006 2010 2012 2014 2015	66 74 67 69 74	74 68 73 69 73 67	69 71 70 71 71	71 73 70 72 72	280 286 280 281 147 282	4 4 4 2 4	70.00 71.50 70.00 70.25 73.50 70.50	T15 T18 T12 T2 CUT T24	96,250.00 63,077.50 117,600.00 545,600.00 0.00 57,040.00
ROSE,	CLA	REN	CE			Rounds	Avg				2018 2019	72 73 73	66 71	73 70	72 70	284 284	4	71.00 71.00	T44 T27	25,721.00 63,245.00
Year 1986 1987	1st 69 75	2nd 73 71	3rd 65 72	4th 78 69		Played 4		Finish T29 T46	Money 3,628.00 3,021.43		2020 Totals	73	76			149 3298	46	74.50 71.70	CUT	0.00 1,121,271.50
1988 1989	70 75	73 74	74 67	75 74	292 290	4	73.00 72.50	T41 T24	3,837.14 8,921.66		SABO,						Rounds	Avg		
1990 1997 Totals	84 69	74 70	77		158 216 1528	2	79.00 72.00	CUT T46	0.00 5,006.50 \$24,414.73		Year 1977 Totals	1st 75	2nd 80	3rd	4th	155 1 55	Played 2 2	77.50 77.50	Finish CUT	0.00 \$0.00
ROSE,	JUS	TIN			.020				42 1, 11 0		SANDE	ELIN,	JARI	ON			Rounds	Avg		
Year 2004	1st 70	2nd 67	3rd 69	71	Total 277	Rounds Played 4	69.25	Finish 4	Money 252,000.00		Year 2001 Totals	1st 72	2nd 77	3rd	4th		Played 2	Score 74.50	Finish CUT	0.00 \$0.00
2005 2006	72 75	72 71	75 67	75 71	294 284	4	73.50 71.00	T75 T14	10,395.00 100,625.00		SANDE	ER, B	ILL							
2008 2009 2010 2011 2012 2013 2014	68 80 65 71 73 70 73	73 75 69 75 72 70 72	70 70 71 71	71 66 69 73	282 155 270 146 285 284 145	4 2 4 2 4 4 2	70.50 77.50 67.50 73.00 71.25 71.00 72.50	CUT 8 T8 CUT	396,000.00 0.00 1,080,000.00 0.00 192,200.00 167,400.00 0.00		Year 1977 1988 1990 1991 Totals	1st 79 76 75 74	2nd 77 70 72 74	73 72 70	4th 74 72		Rounds Played 2 4 3 4 13	Avg Score 78.00 73.25 73.00 72.50 73.69	Finish CUT T48 T7 T48	Money 0.00 2,977.00 32,250.00 3,016.00 \$38,243.00
2015 2018	68 71	67 66	66 69	72 70	273 276	4	68.25 69.00	P2 T6	669,600.00 309,275.00		SASAK	(I, HI	SAYU	KI			Danada	A		
2019 2020 Totals	75 73	63 76	71	71	280 149 3400	2	70.00 74.50 70.83	13 CUT \$	191,100.00 0.00 3,368,595.00		Year 1996 Totals	1st 72	2nd 75	3rd 77	4th 75	Total 299 299	Rounds Played 4	Avg Score 74.75 74.75	Finish T77	Money 3,330.00 \$3,330.00
ROZNE	ER, A	NTOI	NE			Rounds	Avg				SAUER	RS, G	ENE			233	7			ψ3,330.00
Year 2021 Totals	1st 72	2nd 72	3rd 69	4th 74		Played 4 4		Finish T18	Money 110,670.00 \$110,670.00		Year 1987 1988	1st 69 72	2nd 72 80	3rd 73	4th 72		Rounds Played 4 2	Avg Score 71.50 76.00	Finish T39 CUT	Money 3,980.00 0.00
RUDOI	LPH,	MAS	ON			Rounds	Avg				1989 1990	78 83	71	70	76	295 83	4	73.75 83.00	T51 WD	3,842.50 0.00
Year 1977 Totals	1st 79	2nd 80	3rd	4th		Played 2	Score 79.50 79.50	Finish CUT	0.00 \$0.00		1991 1992 1995 1996	77 78 70 73	77 77 73 72	74 76	73 78	154 155 290 299	2 2 4 4 4	77.00 77.50 72.50 74.75 73.25	CUT CUT T66 T77	0.00 0.00 3,451.00 3,330.00
RUFFE	LS, I	RYAN				Daumda	A				2003 Totals	70	75	70	78	293 2007	4 27	73.25 74.33	T40	19,500.00 \$34,103.50
Year 2016	1 st 67	2nd 71	3rd 70	4th 73		Rounds Played 4	Score 70.25	Finish T38	Money 34,000.00		SAUNE	DERS	, SAN	/			Rounds	Avg		
2017 Totals	81	76	70	10	157 438	2 6	78.50 73.00	CUT	0.00 \$34,000.00		Year 2010	83	74	3rd	4th	Total 157	Played	Score 78.50	CUT	0.00
RUMM	ELLS	6, DA\	/E			Daumda	A				2015 2017 Totals	76 68	80 74	71	80	156 293 606	4 8	78.00 73.25 75.75	T57	0.00 19,227.00 \$19,227.00
Year 1987	1st 70	2nd 70	3rd 69	4th 71		Rounds Played	Score 70.00	Finish T17	Money 12,222.50		SAXTO	N, R	EINIE	R		000	Ů	10.10		\$10,EE1.00
1988 1989 1990	72 72 80	70 72 76	74 72 75	73 71	289 287 231	4	72.25 71.75 77.00	T28 T12 T64	6,758.00 19,722.50 2,090.00		Year 2009	1st 69	2nd 75		4th 78	Total 294		73.50	Finish T53	Money (A)
1991 1992	67 74	74	68	74	283 74	1		T18 WD	16,800.00 0.00		Totals SCHAU	IFFF	IF X	ΔΝΠ	FR	294	4	73.50		\$0.00
1993 1994 Totals	68 74	73 71	77 77	70 80	288 302 2034	4	72.00 75.50 72.64	T48 74	3,738.00 2,910.00 \$64,241.00		Year		2nd			Total	Rounds Played	Avg Score	Finish	Money
ivais					2004	20	.2.04		40±11.00	184	2018 2019 2020 2021 2022 2023 Totals	75 69 78 68 70 77	71 70 69 70 73 66	72 72 74 73 72	70 70 72 70 74	146 281 289 284 286 289 1575	2 4 4 4 4 4	73.00	CUT T14 T13 T11 T18 T24	0.00 163,800.00 171,585.00 225,525.00 142,800.00 163,000.00 \$866,710.00

SCHE	FLEI	R, SC	отт	ΙE		D d.	•			SCOT	T, AD	AM				Dde			
Year 2020 2021 2023 Totals	1st 71 67 74	2nd 73 71 75	3rd 70 69 68	4th 77 70 67		Rounds Played 4 4 4 12	Avg Score 72.75 69.25 70.50 70.83	T22 3 3	Money 78,120.00 641,700.00 1,380,000.00 2,099,820.00	Year 2003 2005 2006 2007	1st 67 67 71 70	2nd 72 73 66 62	3rd 79 68 73 72	4th 73 81 69 70	291 289 279 274	Rounds Played 4 4 4 4	72.75 72.25 69.75 68.50	Finish T29 T52 T4 T5	Money 32,500.00 12,826.00 237,666.67 210,750.00
SCHE	NK, A	DAM								2009 2010	77 70	81 70	75	71	158 286	2	79.00 71.50	CUT T33	0.00 30,375.00
Year 2019 2022 2023 Totals	1st 71 74 75	2nd 74 72 71	3rd 72 69 68	4th 75 72 71		Rounds Played 4 4 4 12	73.00 71.75 71.25	Finish T65 T26 T7	Money 18,928.00 89,400.00 650,000.00 \$758,328.00	2012 2013 2014 2017 2018 2019 2021	70 73 69 76 72 71 74	72 70 70 66 66 66 66	77 69 68 71 70 66 71	74 73 71 74 73 68 73	293 285 278 287 281 271 286	4 4 4 4 4 4	73.25 71.25 69.50 71.75 70.25 67.75 71.50	T46 T13 T4 T31 T35 2 T16	17,577.00 119,866.66 272,800.00 52,743.75 46,947.50 982,800.00 155,775.00
SCHE	RRER	, TOI	И			Rounds	Avg			2022 2023	70 70	76 75	73 70	80 71	299 286	4	74.75 71.50	T67 T9	25,200.00 545,000.00
Year 1996 2000	1st 80 69	2nd 79 71	3rd 75	4th 75		Played 2 4		Finish CUT T51	Money 0.00 7,295.00	Totals SCRIV					4143	58	71.43		2,742,827.58
Totals					449	6	74.83		\$7,295.00	Year	1st	-		4th		Rounds Played	Avg Score	Finish	Money
SCHLE	E, J	DHN				Rounds	Avg			2020 Totals	74	78			152 152		76.00 76.00	CUT	0.00 \$0.00
Year 1976	1st 73	2nd 80	72	4th 77	302	Played 4 4	75.50	Finish T38	780.00	SEND	EN, J	OHN				D d.			
1977 1978 Totals	77 74	72 79	74	79	302 153 757	2 10	75.50 76.50 75.70	T62 CUT	781.50 0.00 \$1,561.50	Year 2007	1st 71	2nd 72	3rd 73	4th 70	Total 286	Rounds Played 4	Avg Score 71.50	Finish T45	Money 17,160.00
SCHNI	EDEF	RJAN	S, O	LLIE						2008 2009	71 71	78 74	73 74	81 75	303 294	4	75.75 73.50	67 T53	12,360.00 13,890.00
Year	1st	2nd			Total	Rounds Played		Finish		2010 2011	73 71	72 70	73 71	68 68	286 280	4	71.50	T33 T7	30,375.00 174,116.67
2017 2018	74 73	73 69	73 73	77 73	297 288	4	74.25 72.00	T71 T65	17,139.00 18,423.00	2012 2013	77 71	72 72	76	75	149 294	2	74.50 73.50	CUT T57	0.00 13,702.00
Totals SCHR(JEDE	ם ור	лы		585	8	73.13		\$35,562.00	2015 2016 2018	71 69 73	71 70 69	74 68 75	73 70 MDF	289 277 217	4 4 3	72.25 69.25	T57 T11	13,826.00 158,666.67
		2nd	3rd	4th		Rounds Played	Avg Score	Finish	Money	Totals	13	09	13	IVIDI	2675	37	72.33 72.30	T74	16,732.00 \$450,828.34
Year 1976 1977	1 st 74 74	77 73	77 74	74 73	302 294	4	75.50 73.50	T38 T21	780.00 1,986.25	SENIC	R, PE	TER				Rounds	Avg		
1978 1979	76 74	73 81	79 74	71 75	299 304	4 4	74.75 76.00	T46 T47	910.00 1,151.42	Year 1986	1st 72	2nd 73	3rd 73	4th 75		Played 4	Score 73.25	Finish T67	Money 1,512.00
1980 1981	76 73	77 76	67	76	153 292	2 4	76.50 73.00	CUT T18	0.00 4,410.00	Totals					293	4	73.25		\$1,512.00
1982 Totals	76	69	73	74	292 1936	4 26	73.00 74.46	T46	1,850.00 \$11,087.67	SHAR	MA, S	HUB	HAN	KAR		Rounds	Avg		
SCHUI	LZ, TE	ΕD								Year 2018	76	2nd 72			Total 148	Played 2	Score 74.00	CUT	Money 0.00
Year	1st	2nd	3rd	4th	Total	Rounds Played		Finish		2019 Totals	73	71	69	78	291 439	4 6	72.75 73.17	T62	19,474.00 \$19,474.00
1989 1990	76 78	77 76	77		153 231	2	76.50 77.00	CUT T64	2,090.00	SHAW	, TON	1							
1991 1992	69 72	71 69	67 71	74 71 69	281 283	4 4 4	70.25 70.75	T8 T42 T40	30,000.00 4,420.00	Year	1st 74	2nd	3rd 81	4th	Total	Rounds Played 4		Finish	Money 490.00
1993 1994 Totals	70 74	71 78	77	09	287 152 1387	2 19	71.75 76.00 73.00	CUT	5,040.00 0.00 \$41,550.00	1976 Totals	74	74	01	75	304 304	4	76.00 76.00	51	\$490.00
SCHW	AR N	ΙΔΤΤΙ	HIAS		1301	13	73.00		ψ+1,000.00	SHEA	RER,	BOB				Rounds	Avg		
Year	1st					Rounds Played	Avg Score	Finish	Money	Year 1976	1st 76	2nd 77	3rd 72	4th 77		Played 4	Score 75.50	Finish T38	Money 780.00
2020 Totals	74	79			153 153	2 2	76.50 76.50	CUT	0.0Ó \$0.00	1977 1978	77 72	79 72	70	75	156 289	2 4	78.00 72.25	CUT T7	0.00 7,686.50
SCHW	ARTZ	EL, C	CHAF	RL						1979 1982	86 78	79			86 157	1 2	86.00 78.50	WD CUT	0.00 0.00
Year	1st	2nd		4th	Total	Rounds Played		Finish		1984 Totals	74	72	77	74	297 1287	4 17	74.25 75.71	T51	1,684.00 \$10,150.50
2006 2007	71 70	75 74 68	80 72	70 74	296 290	4 4	74.00 72.50	T62 T62	12,247.50 12,780.00	SHEE	HAN,	PATR	ICK			Danada	A		
2009 2011 2012	72 72 73	71 72	77 70 73	71 71 72	288 284 290	4	72.00 71.00 72.50	T27 T22 T19	40,800.00 54,405.00 72,540.00	Year 2005	1st 72	2nd	3rd 77	4th	Total 291	Rounds Played	Score	Finish T61	Money 11,715.00
2012 2013 2014	65 72	71 69	76 67	72 72	284 280	4	71.00	T8 T8	167,400.00 167,400.00	Totals	12	70	11	12	291		72.75	101	\$11,715.00
2015 2016	74 68	72 69	72	68	146 277		73.00	CUT T11	0.00 158,666.67	SHEE	HAN,	PAUL	-			Rounds	Avg		
2017 2018	70 77	71 69	71	76	288 146	4 2	72.00 73.00	T35 CUT	42,891.00 0.00	Year 2005		2nd 71				Played		Finish T61	Money 11,715.00
2020 2021	75 70	74 72	75	77	149 294	2 4	74.50 73.50	CUT T53	0.00 21,994.50	Totals					291		72.75		\$11,715.00
Totals					3312	46	72.00		\$751,124.67	SHELT				400		Rounds	Avg		
										Year 2021 2023	1st 71 75	71	3rd 73	4th 74	289 150		72.25 75.00	T32	Money 53,103.00 0.00
										Totals	10	75			439		73.17	CUT	\$53,103.00

SHIMA	DA, I	(OSA	KU						
Year 1977 Totals	1st 75	2nd 74	3rd 76	4th 75	Total 300 300	Rounds Played 4 4	Avg Score 75.00 75.00	Finish T55	Money 840.00 \$840.00
SHORT	ΓJR,	WES							
Year 2006 Totals	1st 79	2nd 70	3rd	4th	Total 149 149	Rounds Played 2 2	Score 74.50 74.50	Finish CUT	0.00 \$0.00
SIECK	MAN	N, TO	M			Pounde	Δνα		
Year 1986 1989 1991 1992 1993 Totals	1st 70 76 79 72 72	2nd 76 77 74 75 76	3rd 70	4th 79	Total 295 153 153 147 148 896	Played 4 2 2 2 2 2 12	Score 73.75 76.50 76.50 73.50 74.00 74.67	Finish T72 CUT CUT CUT CUT	Money 1,500.00 0.00 0.00 0.00 0.00 \$1,500.00
CICEL	IAV								
Year 1980 1981 1982 Totals	1st 76 76 75	2nd 73 76 74	3rd 72 75 78	4th 71 78 72	Total 292 305 299 896	Played 4 4 4 12	Score 73.00 76.25 74.75 74.67	Finish T45 T66 T69	Money (A) (A) (A) \$0.00
SIKES,	DAN	ı							
Year 1977 Totals	1st 79	2nd 78	3rd	4th	Total 157 157	Rounds Played 2 2	78.50 78.50	Finish CUT	0.00 \$0.00
SILLS,	TON	Y				Rounds	Ava		
Year 1986 1987 Totals	1st 73 75	2nd 73 72	3rd 69	4th 73	Total 288 147 435	Played 4 2 6	Score 72.00 73.50 72.50	Finish T47 CUT	Money 1,858.00 0.00 \$1,858.00
SIM, M	ICHA	EL				Pounds	Δνα		
Year 2010 Totals	1st 69	2nd 79	3rd	4th	Total 148 148	Rounds Played 2 2	Score 74.00 74.00	Finish CUT	0.00 \$0.00
SIMON	IS, JII	M				Rounds	Ava		
Year 1976 1977 1978 1979 1980 1981 1982 1983 1985 1986 1987 1988 1989 1990 Totals	78 78 73 68 80 77 71 76 75 67 71 77 84 75 80	2nd 79 74 69 74 75 75 76 77 72 69 74 79 86	3rd 77 76 73 76 71 74 71	4th 78 73 74 76 75 69 72	Total 312 296 284 159 151 298 151 151 290 286 289 158 154 166 3145	Played 4 4 4 2 2 2 4 4 4 4 2 2 2 2 4 4 4 4 4	Score 78.00 74.00 74.00 71.00 75.50 74.50 75.50 72.50 71.50 72.50 77.00 83.00 74.88	Finish 67 T35 1 CUT CUT T46 CUT T15 T39 T54 CUT	Money 330.00 1,111.00 50,000.00 0.00 0.00 1,830.00 0.00 0.00 9,833.33 2,668.00 2,710.00 0.00 0.00 0.00 \$\circ\$ 0.00 \$\circ\$ 0.00 \$\circ
Year	1st	2nd	3rd	/lth	Total	Rounds	Avg	Finich	Money
1980 1981 1982 1983 1984 1986 1987 1988 1989 1990 1991 1992 1993 1994 1995 1999 Totals	72 71 71 71 79 70 68 71 78 81 76 75 68 68 74 75	72 74 69 77 74 72 68 73 72 73 71 70 70 72 70 69 70	69 72 71 73 68 72 69 75 72 71 74 72 74 74 76	72 75 74 75 68 70 77 75 65 71 68 80 70	285 292 285 296 153 278 290 300 226 283 146 290 283 280 297 291 4553	Rounds Played 4 4 4 4 4 4 4 4 4 4 4 4 4 4 4 4 4 4 4	71.25 73.00 71.25 74.00 69.50 69.50 72.50 75.00 75.30 70.75 73.00 72.50 70.75 70.00 74.25 72.75	T8 T18 T8 T52 CUT T7 T9 T33 T64 T32 T18 CUT T57 T14 T57 T14 T57 T54	7,800.00 4,410.00 10,150.00 1,800.00 0.00 17,313.34 19,480.00 5,562.50 3,600.00 5,533.33 16,800.00 0,00 3,136.00 25,500.00 15,958.75 3,420.00 \$146,603.92

SJOLA	AND, I	PATR	IK			D	A			SNEA	D, J.C	;.				Dde			
Year 1999 Totals	1st 83	2nd 77	3rd	4th		Rounds Played 2 2	Avg Score 80.00 80.00	Finish CUT	Money 0.00 \$0.00	Year 1977 1978	1st 71 74	2nd 73 76	3rd 77	4th 73	Total 294 150	Rounds Played 4 2	Avg Score 73.50 75.00	Finish T21 CUT	Money 1,986.25 0.00
SLOCI	UM, H	EATH	ł		100	-	00.00		ψ0.00	1979 1980	76 71	73 70	77 72	72 80	298 293	4	74.50 73.25	T22 T47	2,880.00 1,680.00
Year 2002	1st 73	2nd 66	3rd 69	4th 73		Rounds Played 4	Avg Score 70.25	Finish T19	Money 58,500.00	1981 1982 1983	73 76 73	74 69 76	73 71 73	79 75 74	299 291 296	4 4 4	74.75 72.75 74.00	T54 T40 T52	1,710.00 2,000.00 1,800.00
2002 2004 2006	74 74	77 71	74	72	151 291	2 4	75.50 72.75	CUT T38	0.00 25,300.00	1984 1987	76 72	75 74	74 74	76 71	301 291	4	75.25 72.75	T65 T63	1,540.00 2,597.50
Totals	A N I	ccc			723	10	72.30		\$83,800.00	1988 Totals	72	71	76	73	292 2805	4 38	73.00 73.82	T41	3,837.15 \$20,030.90
SLUM/ Year	1st	⊆ГГ 2nd	3rd	4th		Rounds Played	Avg Score	Finish	Money	SNEA	D, SA	M				Rounds	Avg		
1987 1988 1989 1990	76 72 76 85	76 71 70	72 74	77	152 292 220 85	2 4 3	76.00 73.00 73.33 85.00	CUT T41 DQ WD	0.00 3,837.14 0.00 0.00	Year 1976 1982 Totals	1st 76 81	2nd 83 77	3rd	4th		Played 2 2 4	Score 79.50 79.00 79.25	Finish CUT CUT	0.00 0.00 0.00 \$0.00
1992 1994	68 80	75 72	65	74	282 152	4 2	70.50 76.00	T35 CUT	6,137.85 0.00	SNED	EKER	, BR	ANDI	Г	011	•	10.20		ψ0.00
1995 1996	72 73	70 75	70	67	279 148	4	69.75 74.00	T19 CUT	22,950.00 0.00	Year	1st	2nd	3rd	4th	Total	Rounds Played	Avg Score	Finish	Money
1998 2000	73 73	70 71	75 70	77 71	295 285	4	73.75 71.25	70 T25	4,400.00 22,669.00	2004	75 74	74 74			149 148	2	74.50 74.00	CUT	0.00
2001 2002 2003	67 69 70	73 70 72	73 71 72	71 71 73	284 281 287	4 4 4	71.00 70.25 71.75	T15 T19 T18	65,600.00 58,500.00 70,000.00	2008 2010 2012	76 75 69	75 72 74			151 147 143	2 2 2	75.50 73.50 71.50	CUT CUT WD	0.00 0.00 0.00
2004 2005	70 65	73 71	73 68	72 72	288 276	4 4	72.00 69.00	T33 T3	27,150.00 286,000.00	2013 2022	72 72	80 74	72	77	152 295	2 4	76.00 73.75	CUT T60	0.00 0.00 26,640.00
2006 2007	76 72	72 71	76 75	71 70	295 288	4 4	73.75 72.00	T57 T55	12,765.00 13,620.00	2023 Totals	73	72	73	74	292 1477	4 20	73.00 73.85	T41	71,000.00 \$97,640.00
Totals	DAY	/ID			4189	58	72.22		\$593,628.99	SNEE	D, ED								
SMAIL			24	441-		Rounds	Avg	Finish	Manan	Year	1st	2nd	3rd	4th 76	Total	Rounds Played	Avg Score	Finish	Money
Year 2003 Totals	1 st 74	2nd 76	3rd	4th	150 150	Played 2 2	75.00 75.00	Finish CUT	Money 0.00 \$0.00	1976 1977 1978	73 74 69	71 74 70	73 75 78	76 71	293 299 288	4 4 4	73.25 74.75 72.00	T10 T48 T4	4,800.00 890.00 10,333.34
SMALI	LEY. A	ALEX			150	-	73.00		ψ0.00	1979 1980	71 73	78 77	75 73	69 73	293 296	4	73.25 74.00	6 T57	10,800.00
Year	1st	2nd	3rd	4th		Rounds Played	Avg Score	Finish	Money	1981 1982	72 74	72 72	74 72	79 72	297 290	4 4	74.25 72.50	T41 T34	2,020.00 2,275.00
2022 2023	74 80	77 73			151 153	2 2	75.50 76.50	CUT	0.00 0.00	1983 1984	75 74	76 74	75	80	151 303	2 4	75.50 75.75	CUT 70	0.00 1,500.00
Totals	DOI) E			304	4	76.00		\$0.00	Totals	IED E	D A NID	v		2510	34	73.82		\$34,203.34
SMITH		2nd	3rd	4th		Rounds Played	Avg Score	Finish	Monoy	SONN		2nd		4th		Rounds Played	Avg Score	Finish	Money
Year 1976 1977	75 76	75 71	76 72	75 75	301 294	4 4	75.25 73.50	T35 T21	Money 1,030.00 1,986.25	1985 Totals	1st 71	74	83	83	311 311	4 4	77.75 77.75	72	(A) \$0.00
1978 Totals	77	72	79	73	301 896	4 12	75.25 74.67	T55	815.88 \$3,832.13	SOWA	RDS,	вов			•	·			40.00
SMITH	I, CAN	/IERC	N							Year	1st	2nd	3rd	4th	Total	Rounds Played	Avg Score	Finish	Money
Year	1st	2nd	3rd	4th		Rounds Played	Avg Score	Finish	Money	2005 2008	73 78	73 82	74	77	297 160	4 2	74.25 80.00	79 CUT	10,010.00
2015 2017 2018	74 74 75	75 71 72	73	77	149 295 147	2 4 2	74.50 73.75 73.50	CUT T65 CUT	0.00 18,183.00 0.00	Totals SPAU	N II				457	6	76.17		\$10,010.00
2019 2020	77 74	74 72	76	79	151 301	2 4	75.50 75.25	CUT T68	0.00 0.00 19,158.00	Year	1st	2nd	3rd	4th		Rounds Played	Avg Score	Finish	Money
2021 2022	73 67	74 69	72	77	147 285	2 4	73.50 71.25	CUT T13	0.00	2017 2018	77	71	0.0		148	2	74.00	WD	0.00 0.00
Totals					1475	20	73.75		\$258,741.00	2019 2023	71 72	75 71	70	77	146 290	2	73.00 72.50	CUT T30	0.00 117,250.00
SMITH			01	441-	T-4-1	Rounds	Avg	Finish		Totals	CE C	DAIC			584	8	73.00		\$117,250.00
Year 2001 2002	1 st 66 75	2nd 71 69	3rd 81 71	76 73	294 288	Played 4	73.50 72.00	Finish T56 T56	Money 9,225.00 10,125.00	SPEN			3rd	4th		Rounds Played	Avg	Einich	Monov
2002 2003 2010	73 78	72 79	84	75	304 157	4 4 2	76.00 78.50	68 CUT	10,200.00	Year 2000 Totals	1st 78	2nd 72	Jiu	401	150 150	2 2	75.00	CUT	Money 0.00 \$0.00
Totals	70	13			1043	14	74.50	001	\$29,550.00	SPIET	H. JO	RDAI	N		130	_	75.00		ψ0.00
SMITH	l, JER	RY				Rounds	Avg			Year	1st	2nd		4th		Rounds Played	Avg Score	Finish	Money
Year 2000	1st 76	2nd 76	3rd	4th	152		76.00	Finish CUT	Money 0.00	2013 2014	72 69	73 72	82 67	68 75	295 283	4	73.75 70.75	T63 T19	13,206.00 65,237.77
Totals	MIL	_			152	2	76.00		\$0.00	2015 2016	68 70	70 68	72 74	65 73	275 285	4	68.75 71.25	T3 T57	359,600.00 18,955.00
SMITH		⊏ 2nd	3rd	/l+h		Rounds	Avg	Finish	Monov	2017 2018 2019	66 75 66	72 72 70	71 69	73 73	282 147 278	4 2 4	70.50 73.50	T13 CUT T7	174,000.00 0.00 293,475.00
Year 1985 1986	1st 75 72	80 82	Jiu	+ui	155 154	Played 2 2	77.50 77.00	CUT	Money 0.00 0.00	2020 2021	70 76	70 70 67	74 71	73 75 73	289 287	4 4 4	69.50 72.25 71.75	T13 T18	171,585.00 110,670.00
1991 Totals	76	70	75	76	297 606	4 8	74.25 75.75	T70	2,436.00 \$2,436.00	2022 2023	70 69	74 72	69 72	73 71	286 284	4	71.50 71.00	T18 T5	142,800.00 772,500.00
									•	Totals					2991	42	71.21		2,122,028.77

SPOS#	, MIŁ	Œ								STANL	EY. K	YLE							
Year	1st	2nd	3rd		Total	Rounds Played		Finish	Money	Year	1st	2nd	3rd	4th		Rounds Played		Finish	Money
2001 Totals	68	78	72	71	289 289	4 4	72.25 72.25	T40	16,810.00 \$16,810.00	2011	72 75	73 74	71	70	286 149	4	71.50 74.50	T37 CUT	27,900.00 0.00
SPRIN	GER,	MIKI	E			Rounds	Avg			2013 2014 2017	67 74 74	70 68 67	73 80 71	71 76 68	281 298 280	4 4 4	70.25 74.50 70.00	3 74 T6	421,600.00 11,904.00 281,662.50
Year 1993	1 st 73	2nd 74	3rd	4th		Played 2	Score 73.50	Finish CUT	Money 0.00	2018 2019	67 74	66 72	70	70	273 146	4 2	68.25 73.00	P2 CUT	783,200.00 0.00
1994 1995	72 72	71 78	78	69	290 150	4 2	72.50 75.00	T45 CUT	4,392.00 0.00	2021 Totals	70	71	75	75	291 2004	4 28	72.75 71.57	T42	33,015.00 1,559,281.50
Totals			•		587	8	73.38		\$4,392.00	STEEL	E, BF	REND	AN						. ,
STADL				441-		Rounds	Avg	Florida		Year	1st	2nd	3rd	4th		Rounds Played	Avg Score	Finish	Money
Year 1977 1978	1 st 84 72	2nd 79 75	3rd 79	4tn 76	163 302	Played 2 4	81.50 75.50	Finish CUT T63	Money 0.00 780.00	2011 2012 2013	70 72 79	71 75 81	76 74	72 77	289 298 160	4 4 2	72.25 74.50 80.00	T51 T62 CUT	14,284.80 13,206.00 0.00
1979 1980	76 73	80 72	67 76	76 73	299 294	4	74.75 73.50	T27 52	2,220.00 1,650.00	2014 2015	74 71	71 67	73	80	145 291	2 4	72.50 72.75	CUT T63	0.00 13,206.00
1981 1982	70 74	71 73	71 73	75 76	287 296	4 4	71.75 74.00	T3 T62	16,800.00 1,565.00	2016 2017	65 72	67 73	75 72	71 76	278 293	4 4	69.50 73.25	T20 T57	88,642.86 19,227.00
1983 1984	77 69	79 77	71	72	156 289	2	78.00 72.25	CUT T16	0.00 7,750.00	2019 2020	71 68	73 75	75 71	68 75	287 289	4	71.75 72.25	T41 T13	31,850.00 171,585.00
1985 1986 1987	76 72 71	72 69 67	72 71 71	77 67 69	297 279 278	4 4 4	74.25 69.75 69.50	T45 T10 T9	2,014.00 13,335.00 19,480.00	2021 2022 Totals	69 69	73 76	75 68	73 71	290 284 2904	4 4 40	72.50 71.00 72.60	T37 T10	42,315.00 303,000.00 \$697,316.66
1988 1989	78 77	71 71	72 69	67 73	288 290	4	72.00 72.50	T22 T24	8,978.34 8,921.67	STEFA	NI. S	HAWI	N		2304	40	12.00		\$007,010.00
1990 1991	77 71	74 70	75 70	68	226 279	3 4	75.33 69.75	T32 T4	5,533.33 52,800.00	Year	1st	2nd	3rd	4th		Rounds Played		Finish	Money
1992 1993	77 73	70 72	73	69	147 287	2 4 4	73.50 71.75	CUT T40	0.00 5,040.00 3,255.00	2015 2016	70 70	72 73	71	73	286 143	4 2	71.50 71.50	T40 CUT	21,727.56 \$0.00
1994 1995 1996	71 68 72	73 74 71	73 68 74	77 74 69	294 284 286	4 4	73.50 71.00 71.50	T60 T47 T26	4,494.80 13,590.00	Totals STENS	ON.	HENR	RIK		429	6	71.50		\$21,727.56
1997 1998	76 67	68 73	70	70	144 280	2	72.00 70.00	WD T11	0.00 46,640.00	Year	1st	2nd	3rd	4th	Total	Rounds Played	Avg Score	Finish	Money
2002 2003	73	69	70	70	282	4	70.50 0.00	T22 WD	43,200.00 0.00	2010 2011	73 79	70 67	72	76	291 146	4 2	72.75 73.00	T60 CUT	13,020.00 0.00
Totals STADL	FR I	(EVII	N.		6027	83	72.61		\$258,047.14	2012 2013 2018	74 71 71	68 73 66	71 75 72	80 72 69	293 291 278	4 4 4	73.25 72.75 69.50	T46 T41 T13	17,577.00 20,556.45 139,018.00
Year	1st	2nd	3rd	4th		Rounds Played	Avg Score	Finish	Money	2019 Totals	70	70	75	71	286 1585	4 22	71.50 72.05	T37	41,860.00 \$232,031.45
2005 2006	75 74	72 73	78	74	147 299	2 4	73.50 74.75	CUT 73	0.00 11,155.00	STERM	IE, RI	CHAI	RD						
2010 2011	69 71	75 68	72 75 71	74 70	290 284 289	4 4 4	72.50 71.00	T55 T22	13,560.00 54,405.00	Year	1st 74	2nd	3rd	4th 71	Total 290	Rounds Played 4		Finish	Money 28,260.00
2012 2013 2014	72 79 72	73 70 71	68	73 73	149 284	2 4	72.25 74.50 71.00	T16 CUT T28	99,200.00 0.00 38,646.66	2009 2015 Totals	74	71 72	74	/ 1	146 436	2 6	72.50 73.00 72.67	T36 CUT	0.00 \$28,260.00
Totals					1742	24	72.58	.20	\$216,966.66	STEVE	NS, S	SAM				·			V 20,200.00
STALL						Rounds	Avg	-		Year	1st	2nd	3rd	4th		Rounds Played		Finish	Money
Year 2011 2012	1 st 68 66	2nd 76 73	3rd 68 75	4tn 71 77	283 291	Played 4 4	70.75 72.75	Finish T20 T25	Money 77,500.00 40,776.92	2023 Totals	72	72	72	76	292 292	4 4	73.00 73.00	T41	71,000.00 \$71,000.00
2013 2014	70 72	70 71	75 77	67 71	282 291	4 4	70.50 72.75	T4 T65	272,800.00 12,834.00	STEW	ART, I	PAYN	E			Rounds	Avg		
2015 2019	70 69	76 74	73	72	146 288	2	73.00 72.00	CUT T48	0.00 23,478.00	Year 1982	1st 71	2nd 75	3rd 80	4th 72	298	Played 4	Score 74.50	Finish T67	Money 1,525.00
2022 2023	76 76	76 74			152 150 1883	2 2 26	76.00 75.00 72.42	CUT	0.00	1983 1984 1985	70 67	74 75 70	71 72	72 69	287 283 291	4 4 4	71.75 70.75	T14 T3 T18	7,200.00 26,000.00
Totals STAND	LY. N	IIKE			1003	20	12.42		\$427,388.92	1986 1987	71 72 74	69 69	75 69 70	75 68 71	278 284	4 4	72.75 69.50 71.00	T7 T30	7,390.00 17,313.33 5,769.00
Year	1st	2nd	3rd	4th	Total	Rounds Played	Avg Score	Finish	Money	1988 1989	72 70	69 73	67 73	75 65	283 281	4	70.75 70.25	T6 3	26,880.83 60,440.00
1992 1993	69 69	68 72	71 74	75 72	283 287	4	70.75 71.75	T42 T40	4,420.00 5,040.00	1990 1991	74 79	74 68	69 72	69	217 288	3	72.33 72.00	2 T36	108,000.00 6,030.00
1994 1997 Totals	76 69	74	74 73	/5	297 216 1083		74.25 72.00 72.20	69 T46	5,060.00 5,006.50 \$17,526.50	1992 1993 1994	69 78	70 66 74	67	74	274 276 152	4 4 2	68.50 69.00 76.00	3 CUT	75,400.00 95,200.00 0.00
STANK	ows	SKI, P	AUL		:003	13	12.20		ψ11,520.30	1995 1996	70 68	75 70	71 75	71 72	287 285	4	71.75 71.25	T59 T21	3,740.00 18,720.00
Year	1st	2nd	3rd	4th	Total	Rounds Played		Finish	Money	1997 1998	76 67	72 72	74	83	148 296	2	74.00 74.00	CUT 71	0.00 4,356.00
1996 1997	73 73	66 71	67 69	74	280 213	3	70.00 71.00	T6 T26	56,340.00 13,775.00	1999 Totals	75	65	73	72	285 4793	4 67	71.25 71.54	T24	20,181.43 \$484,145.59
2001 2002 Totals	72 75	71 71	74 74	75 76	292 296 1081	4	73.00 74.00 72.07	T49 72	10,229.50 8,820.00 \$89,164.50	STOCK	KTON	, DAV	Æ			Rounds	Avg		
iotais					.501	13	. 2.01		+00,10 1.00	Year 1976	1st 77	2nd 77	72	73	Total 299	Played 4	Score 74.75	T26	Money 1,450.00
										1977 1982 1983	71 76 72	76 77 76	73 76	74 70	294 153 303	4	73.50 76.50 75.75	T21 CUT	1,986.25 0.00 1,605.00

STOLZ	, ANI	DRE				Dde				STREE	LMA	N, KI	EVIN			D d.	•		
Year 2004 Totals	1st 86	2nd	3rd	4th		Rounds Played 1	Avg Score 86.00 86.00	Finish WD	Money 0.00 \$0.00	Year 2009 2010	1st 77 70	2nd 76 73	3rd 74	4th 69	Total 153 286	Rounds Played 2 4	Avg Score 76.50 71.50	Finish CUT T33	Money 0.00 30,375.00
STORM	/I, GR	AEM	Е							2011 2012	74 73	68 76	72	66	280 149	4	70.00 74.50	T7 CUT	174,116.67 0.00
Year 2000 2008 Totals	1st 81 79	2nd 72 81	3rd	4th		Rounds Played 2 2 4	Avg Score 76.50 80.00 78.25	Finish CUT CUT	Money 0.00 0.00 \$0.00	2013 2014 2015 2016 2017 2018	71 74 71 67 73 74	80 73 70 68 69 68	65 69 67 72	75 72 73 70	151 147 281 276 282 284	2 4 4 4 4	75.50 73.50 70.25 69.00 70.50 71.00	CUT CUT T18 T8 T13 T44	0.00 0.00 78,120.00 246,500.00 174,000.00 25,721.00
STRAF	ACI,	TYLE	R			Rounds	Avg			2019 2020	72 75	68 71	69 78	66 73	275 297	4	68.75 74.25	4 T54	436,800.00 21.762.00
Year 2021 Totals	1st 74	2nd 71	3rd 78	4th 72		Played 4 4	73.75 73.75	Finish T57	Money 21,111.00 \$21,111.00	2021 2022 2023 Totals	72 77 79	72 72 70	73	68	285 149 149 3444	4 2 2 48	71.25 74.50 74.50 71.75	T13 CUT CUT	182,125.00 0.00 0.00 1,369,519.67
STRAK	(A, S	EPP				Rounds	Avg			STRIC	KEB	STE	/F		J111	40	71.75	•	1,303,313.01
Year 2020	1 st 73	2nd 72	3rd 79	4th 75		Played	Score 74.75	Finish 61	Money 20,739.00	Year	1st	2nd	3rd	4th	Total	Rounds Played	Avg Score	Finish	Manay
2021 2022 2023 Totals	77 71 71	76 70 69	74 73	76 75	153 291 288 1031	2 4 4 14	76.50 72.75 72.00 73.64	CUT T45 T16	0.00 37,800.00 275,500.00 \$334,039.00	1994 1995 1996 1997 1998	72 73 72 73 71	75 72 70 72 72	69 72 70 70 68	73 73 70 73	289 290 282 215 284	4 4 4 3 4	72.25 72.50 70.50 71.67 71.00	T38 T66 13 T38 T31	Money 6,150.00 3,451.00 37,800.00 7,600.00 12,477.00
STRAN	IGE,	CUR	ΓIS			Rounds	Avg			1999 2000	69 74	70 72	73 73	73 76	285 295	4	71.25 73.75	T24 T68	20,181.43
Year 1978 1979 1980 1982 1983 1984 1985 1986 1987 1988 1989	1st 69 73 73 79 75 72 74 76 70 73 78	2nd 76 81 73 73 69 72 72 69 69 70	3rd 77 76 71 69 81 74 70 72 64 69 73	4th 70 75 73 75 72 73 71 74 67 73	Total 292 305 290 152 288 297 293 286 285 274 289 223		73.00 76.25 72.50 76.00 72.00 74.25 73.25 71.50 71.25 68.50 72.25 74.33	Finish T10 T54 T29 CUT T17 T51 T31 T39 T35 1 T21 T21	Money 5,300.00 1,080.00 1,964.17 0.00 5,060.00 1,684.00 3,833.34 2,668.00 4,863.75 160,000.00 11,680.00	2000 2001 2007 2009 2010 2011 2012 2014 2015 2017 2019 2020 Totals	74 74 72 70 69 68 73 71 69 74 69 73	72 70 75 74 70 67 70 73 68 76	73 72 73 71 69 75 70 76 69 67 77	76 72 71 71 68 76 68 78 71 73	295 288 147 288 281 272 294 279 286 289 283 290 4937	4 4 2 4 4 4 4 4 4 4 4 69	73.75 72.00 73.50 72.00 70.25 68.00 73.50 69.75 71.50 72.25 70.75 72.50 71.55	T37 CUT T27 T17 1 T50 T6 T40 T40 T42 T18	19,270.00 19,270.00 40,800.00 93,000.00 11,116,000.00 15,438.00 21,727.56 33,930.00 87,360.00 127,875.00 1,864,678.99
1991 1992	72 72	71 67	76 68	71 72	290 279	4	72.50 69.75	T48 T19	3,016.00 16,315.00	STROU	JD, C	HRIS	;			Rounds	Avg		
1993 1994 1995 1996 1997 1998 1999 2001	72 74 73 72 73 77 70 71	72 69 72 71 69 75 70	76 73 73 74 73 72 77	70 67 70 70 70	290 283 288 287 215 152 286 301	4 4 4 4 3 2 4	72.50 70.75 72.00 71.75 71.67 76.00 71.50 75.25	T57 T14 T62 T30 T38 CUT T31 69	3,136.00 25,500.00 3,621.00 10,240.00 7,600.00 0.00 15,459.25 8,282.00	Year 2009 2012 2013 2014 2015 Totals	1st 77 74 69 74 70	2nd 75 78 77 68 68	3rd 69 74 72	78 76 74	Total 152 152 293 292 284 1173	Played 2 2 4 4 4 4 16	Score 76.00 76.00 73.25 73.00 71.00 73.31	Finish CUT CUT T53 T69 T31	Money 0.00 0.00 14,353.00 12,400.00 36,766.00 \$63,519.00
2001 2002 Totals	75	75 75	11	70	150 6095	2 84	75.25 75.00 72.56	CUT	0.00 \$301,302.51	STUAF	RD, B	RIAN				Rounds	Avg		
STREE	R RO	RFR	г		0033	04	72.50		\$301,302.31	Year 2013	1 st 72	2nd 77	3rd	4th	Total 149	Played	Score 74.50	Finish CUT	Money 0.00
Year 2014 2015 2016 2018 2019 2021 2022	1st 72 73 68 71 76 77 71	2nd 67 67 73 72 73 74 76	3rd 69 71 64	4th 76 70 73 MDF		Rounds Played 4 4 4 3 2 2 2	Avg Score 71.00 70.25 69.50 74.33 74.50 75.50 73.50	Finish	Money 38,646.66 78,120.00 88,642.85 16,020.00 0.00 0.00 0.00	2014 2015 2016 2017 2018 2019 2020 Totals	74 68 69 70 72 78 75	73 75 72 74 70 65 75	74 77 71 72 71	73 73 77 76 71	147 290 291 292 290 285 150 1894	2 4 4 4 4 4 2 26	73.50 72.50 72.75 73.00 72.50 71.25 75.00 72.85	CUT T61 T69 T52 T70 T33 CUT	0.00 13,454.00 16,915.00 20,288.40 17,622.00 50,277.50 0.00 \$118,556.90
Totals					1513	21	72.05		\$221,429.51	SUH, J	UST	N				Rounds	Avg		
STREC	K, R	ON				Rounds	Avg			Year 2019	1st 74	2nd 72	3rd	4th		Played 2	Score 73.00	Finish CUT	Money 0.00
Year 1979	1st 74	2nd 78	3rd 77	4th 72	301	Played 4	Score 75.25	Finish T36	Money 1,490.66	2023 Totals	70	66	77	79	292 438	4 6	73.00 73.00	T41	71,000.00 \$71,000.00
1980 1981	75 80	75 71	71 74	75 81	296 306	4 4	74.00 76.50	T57 T70	1,585.00 1,525.00	SULLI	VΑN,	AND'	Y						
1982 1983 1984 1985 1986 Totals	73 73 75 78 72	76 76 79 74 75	82 72	78 72	309 293 154 152 147 1958	4 2 2 2 26	77.25 73.25 77.00 76.00 73.50 75.31	74 T41 CUT CUT CUT	1,500.00 2,108.34 0.00 0.00 0.00 \$8,209.00	Year 2015 Totals	1st 70	2nd 64	3rd 72	4th 73		Rounds Played 4 4	Avg Score 69.75 69.75	Finish T13	Money 116,250.00 \$116,250.00

SULLIVAN, MIKE	D	SVOBODA, ANDREW
Year 1st 2nd 3rd 4th Total 1979 74 85 159 1980 73 73 78 74 293 1981 71 73 70 79 293 1982 71 72 73 72 288	2 79.50 CUT 0.00 4 74.50 T65 1,536.50 4 73.25 T24 3,090.00 4 72.00 T22 3,404.00	Year 1st 2nd 3rd 4th Total Played Score Finish Money
1983 72 72 72 72 288 1984 72 71 72 73 288 1985 80 73 153 1986 71 75 69 71 286 1987 80 73 153 1989 72 74 74 73 293 1990 83 76 159 1995 67 76 77 72 292 Totals 288	4 72.00 T17 5,060.00 4 72.00 T13 10,000.00 2 76.50 CUT 0.00 4 71.50 T39 2,668.00 2 76.50 CUT 0.00 4 73.25 T41 5,100.00 2 79.50 CUT 0.00 4 73.00 72 3,332.00 40 73.75 \$34,190.50	Year 1st 2nd 3rd 4th Total Played 2015 71 70 79 71 291 4 72.75 T63 13.206.00
SUMMERHAYS, DANIEL	Rounds Avg	TANAKA, HIDEMICHI Rounds Avg
Year 1st 2nd 3rd 4th Total 2011 72 71 80 69 292 2012 69 71 74 69 283 2013 74 76 150 150 2014 74 70 68 72 284 2015 74 70 70 72 281 2016 72 267 70 72 281	Played Score Finish Money 4 73.00 T63 12,896.00 4 70.75 T4 272,800.00	Year 1st 2nd 3rd 4th Total Played Score Finish Money 1999 74 71 72 80 297 4 74.25 70 5,074.50 2001 74 75 149 2 74.50 CUT 0.00 2003 70 72 79 2 293 4 73.25 74 19,500.00 2004 73 75 72 68 288 4 72.00 73.36 27,150.00 Totals 1 1027 14 73.36 \$51,724.50
2017 66 69 68 78 281 2018 75 76 151	4 70.25 T10 217,500.00 2 75.50 CUT 0.00	TANIGUCHI, TORU Rounds Avg
Totals 1866 SURI, JULIAN	26 71.77 \$575,842.67	Year 1st 2nd 3rd 4th Total Played Score Finish Money 2001 68 74 69 69 280 4 70.00 T5 155,800.00 2002 74 68 75 73 290 4 72.50 T65 9,315.00
•	Rounds Avg Played Score Finish Money 4 70.00 T29 56,589.17	2005 75 73 148 2 74.00 CUT 0.00 Totals 718 10 71.80 \$165,115.00
Totals 280		TAPIE, ALAN Rounds Avg
SUTHERLAND, DAVID Year 1st 2nd 3rd 4th Total 2000 84 75 159 Totals 159	2 79.50 CUT 0.00	Year 1st 2nd 3rd 4th Total Played Score Finish Money 1976 74 71 71 78 294 4 73.50 712 3,86666 1977 78 76 154 2 77.00 CUT 0.00 1978 70 74 81 79 304 4 76.00 67 765.00 1979 75 76 73 73 297 4 74.25 716 4,350.00
SUTHERLAND, KEVIN	Rounds Ava	1980 71 71 75 71 288 4 72.00 T20 3,250.00 1981 73 73 76 74 296 4 74.00 T35 2,250.00 Totals 1633 22 74.23 \$14.481.66
	Played Score Finish Money	Totals 1633 22 74.23 \$14,481.66 TAYLOR, BEN
1998 70 73 70 78 291 1999 73 74 78 74 299 2000 76 73 149 2001 69 72 71 71 283	4 72.75 T64 4,620.00 4 74.75 T72 4,972.50 2 74.50 CUT 0.00 4 70.75 T11 90,200.00	Year 1st 2nd 3rd 4th Total Player 2023 73 80 153 2 76.50 CUT 0.00 Totals 153 2 76.50 CUT 0.00 \$0.0
2002 73 71 71 77 292 2003 73 71 73 77 294 2004 71 70 72 75 288	4 73.00 69 9,090.00 4 73.50 T45 15,050.00 4 72.00 T33 27,150.00	TAYLOR, NICK Rounds Avg
2009 69 75 73 70 287 2010 72 72 72 74 290 Totals 2621	4 72.00 133 27,130.00 4 71.75 T23 55,200.00 4 72.50 T55 13,560.00 36 72.81 \$219,842.50	Year 1st 2nd 3rd 4th Total Played Score Finish Money 2015 74 73 147 2 73.50 CUT 0.00 2017 69 76 71 75 291 4 72.75 149 21,982.00 2020 74 75 149 2 74.50 CUT 0.00
	Rounds Avg	2021 68 74 77 72 291 4 72.75 T42 33,015.00 Totals 878 12 73.17 \$54,997.00
Year 1st 2nd 3rd 4th Total 1981 78 77 155 1982 71 69 75 72 287		TAYLOR, VAUGHN Rounds Avg
1983 72 73 71 71 287 1984 71 73 73 68 285 1985 72 75 70 75 292 1986 68 69 66 68 271 1987 74 64 68 72 278 1988 75 70 69 77 291 1989 78 73 151	4 71.75 T14 7,200.00 4 71.25 T6 17,375.00	Year 1st 2nd 3rd 4th Total Played Score Finish Money 2005 72 70 70 72 284 4 71.00 T24 44,550.00 2006 70 72 70 68 280 4 70.00 T7 179,208.30 2010 75 69 71 76 291 4 72.75 T26 45,300.00 2011 72 76 148 2 74.00 CUT 0.00 2016 71 73 144 2 72.00 CUT 0.00
1990 79 78 71 228 1991 75 69 73 70 287	3 76.00 T43 2,922.00 4 71.75 T29 7,465.72	2017 73 71 77 78 299 4 74.75 T73 16,791.00 2019 67 72 72 77 288 4 72.00 T48 23,478.00
1992 70 74 73 74 291 1993 74 79 153 1994 73 76 149		2020 76 74 150 2 75.00 CUT 0.00 2021 69 72 71 75 287 4 71.75 T18 110,670.00 Totals 2462 34 72.41 \$433,017.34
1995 69 73 73 75 290 1996 74 72 67 73 286 1997 73 72 70 215	4 71.50 T26 13,590.00	TEATER, JOSH Rounds Avg
2000 71 71 67 70 279 2001 71 71 75 76 293 Totals 4768	4 69.75 T8 93,000.00 4 73.25 T53 9,539.34	Year 1st 2nd 3rd 4th Total Played Score Finish Money 2010 73 80 153 2 76.50 CUT 0.00 2011 67 72 77 72 288 4 72.00 T45 17,732.00
SVENSSON, ADAM		2013 67 79 75 73 294 4 73.50 T57 13,702.00 2014 71 72 76 72 291 4 72.75 T65 12,834.00
	Played Score Finish Money 4 72.75 T45 37,800.00	Totals 1026 14 73.29 \$44,268.00 TENNYSON, BRIAN
2023 77 74 151 Totals 442	2 75.50 CUT 0.00	Year 1st 2nd 3rd 4th Total Played Score Finish Money 1988 79 75 76 229 3 76.33 753 2,293.33 1990 78 75 76 229 3 76.33 753 2,293.33 1991 70 74 72 73 289 4 72.25 738 4,560.00 Totals 76 77 76 76 77 76 </td

TERAV	AINE	N, PE	ETER	₹		D d.				THOM	PSON	N, NIC	HOL	.AS		Dde			
Year 1997 Totals	1st 76	2nd 74	3rd	4th		Rounds Played 2 2	Avg Score 75.00 75.00	Finish CUT	Money 0.00 \$0.00	Year 2008 2009	1st 75 69	2nd 83 75	3rd 78	4th 73	Total 158 295	Rounds Played 2 4	Avg Score 79.00 73.75	Finish CUT T58	Money 0.00 13,320.00
TEWEL	L, D	OUG								2013 2014	78 70	73 75			151 145	2	75.50 72.50	CUT	0.00 0.00
Year	1st	2nd	3rd	4th	Total	Rounds Played	Avg Score	Finish	Money	Totals					749	10	74.90		\$13,320.00
1978 1980	73 77	73 76	75	80	301 153	4	75.25 76.50	T55 CUT	815.87 0.00	THORI						Rounds	Avg		
1983 1984 1985 1986 1988 1989 1991 1992 1998 1999 Totals	76 72 71 66 74 77 69 68 73 75	71 72 71 70 73 72 69 71 67 71	70 72 74 70 74 78 72 69 74 73	72 73 73 73 68 76 71 74 74 76	289 289 279 289 303 281 282 288 295 3338	4 4 4 4 4 4 4 4 4 4 4	72.25 72.25 72.25 69.75 72.25 75.75 70.25 70.50 72.00 73.75 72.57	T25 T16 T10 T10 T28 68 T8 T35 T51 T67	3,540.00 7,750.00 12,856.00 13,335.00 6,758.00 3,540.00 30,000.00 6,137.86 5,148.00 \$5,227.50 \$95,108.23	Year 1979 1983 1984 1985 1986 1987 1988 1990 1991 1992	1st 82 74 70 75 73 70 76 79 75 75	69 73 78 69 68 79 78 76 75	70 75 76 72 71	70 71 71 77 77	82 283 289 153 289 287 155 228 151 150 288	4 4 2 4 4 2 3 2 2 4	82.00 70.75 72.25 76.50 72.25 71.75 77.50 76.00 75.50 75.00 72.00	Finish DQ 4 T16 CUT T52 T46 CUT T43 CUT CUT T35	Money 0.00 19,200.00 7,750.00 0.00 1,686.00 3,021.43 0.00 2,922.00 0.00 0.00 7,725.00
THATC						Rounds	Avg	Einiah	Monoy	Totals TODD,	RDE	NDO	M		2355	32	73.59		\$42,304.43
Year 2011 Totals	1st 76	2nd 74	эra	4111	150 150	Played 2 2	75.00 75.00	Finish CUT	Money 0.00 \$0.00	1			3rd	4th	Total	Rounds Played	Avg	Einich	Monov
THEE	2 1 1 2	SVF	шты		150	2	75.00		\$0.00	Year 2014 2015	1st 71 67	2nd 68 68	69 71	72 74	280 280	4 4	70.00 70.00	Finish T8 17	Money 167,400.00 99,200.00
Year	1st	2nd	3rd	4th	Total	Rounds Played	Avg Score	Finish	Money	2016 2020	72 75	75 72	68	76	147 291	2 4	73.50 72.75	CUT T22	0.00 78,120.00
2021 2022	69 68	76 75	73 68	71 71	289 282	4	72.25 70.50	T32 T5	53,103.00 411,600.00	2020 2021 2023	72 79	72	74	76	294 79	4	73.50 79.00	T53 WD	21,994.50 0.00
2023 Totals	76	70	75	76	297 868	4 12	74.25 72.33	T58	45,600.00 \$510.303.00	Totals	7.0				1371	19	72.16	115	\$366,714.50
THOM	AS. J	USTII	N		-		. 2.00		40.0,000.00	TODD,	RIC	(Rounds	Avg		
Year 2014	1st 73	2nd 68	3rd 72	4th 72	Total 285	Rounds Played 4	Avg Score 71.25	Finish T37	Money 25,420.00	Year 1996 Totals	1st 71	2nd 73	3rd 72	4th 75	Total 291 291		Score 72.75 72.75	Finish T56	Money 3,960.00 \$3,960.00
2015 2016	69 77	76 77			145 154	2	72.50 77.00	CUT	0.00 0.00	TOLE	00, E	STEB	AN						
2017 2018	67 72	71 69	69 68	72 68	279 277	4	69.75 69.25	T4 T8	382,800.00 240,300.00	Year	1st	2nd	3rd	4th		Rounds Played	Avg Score	Finish	Money
2019 2020	71 74	80 67	75	74	151 290	2	75.50 72.50	CUT T18	0.00 127,875.00	1998 2001	73 76	70 70	73 82	73 74	289 302	4	72.25 75.50	T58 70	4,884.00 8,200.00
2021 2023	69 75	72 75	75	75	291 150	4 2	72.75 75.00	T42 CUT	33,015.00 0.00	Totals	е т	```	,		591	8	73.88		\$13,084.00
Totals THOMI	JSON	ΙRΛ	DNE	v	2022	28	72.21		\$809,410.00	TOLLE			3rd	4th	Total	Rounds Played	Avg	Einich	Monov
Year	1st	2nd				Rounds Played	Avg Score	Finish	Money	Year 1996 1997	73 70	2nd 73 64	72 71	68	286 205	4	71.50 68.33	Finish T26 T4	Money 13,590.00 78,533.34
1981 Totals	73	81	Jiu	701	154 154	2	77.00 77.00	CUT	0.00 \$0.00	1998 1999	74 76	74 80	,,		148 156	2 2	74.00 78.00	CUT	0.00 0.00
THOM	PSON	I. DA	VIS			-			V 0.00	Totals					795	11	72.27		\$92,123.34
Year	1st	2nd	3rd	4th	Total	Rounds Played	Avg Score	Finish	Money	TOMS,	DAV	ID				Rounds	Avg		
2023 Totals	72	75	76	73	296 296	4	74.00 74.00	T56	\$46,400.00 \$46,400.00	Year 1992	1st 71	2nd 72	3rd 71	4th 67	Total 281	Played 4	Score 70.25	Finish T26	Money 8,847.22
THOM	PSON	l, LEC	ONA	RD						1998 1999	72 75	73 79	70	73	288 154	4 2	72.00 77.00	T51 CUT	5,148.00 0.00
Year	1st	2nd	3rd	4th		Rounds Played	Avg Score	Finish	Money	2005 Totals	70	70	64	74	278 1001	4 14	69.50 71.50	Т8	148,500.00 \$162,495.22
1976 1977	77 76	77 72	83 78	83 73	320 299	4	80.00 74.75	71 T48	0.00 890.00	TRACY	r, eti	HAN							
1978 1979	73 78	72 75	75 72	80 73	300 298	4	75.00 74.50	T53 T22	865.00 2,880.00	Year	1st	2nd	3rd	4th		Rounds Played	Avg Score	Finish	Money
1980 1981	73 78	70 73	71 81	73 76	287 308	4	71.75 77.00	T16 T73	4,650.00 1,500.00	2016 Totals	71	75			146 146	2 2	73.00 73.00	CUT	\$0.00 \$0.00
1982 1983	74 81	72 75	73	75	294 156	4 2	73.50 78.00	T55 CUT	1,680.00 0.00	TRAHA	AN, D	.J.				Daniala	A		
1984 1990	72 77	80 75	78		152 230	3	76.00 76.67	CUT T59	0.00 2,180.00	Year	1st					Rounds Played			Money
Totals THOMI	SON.	ı Mic	:HA	-1	2644	33	75.54		\$14,645.00	2007 2008 2009	69 73 73	71 76 74	71 78 69	73 72 77	284 299 293	4	71.00 74.75 73.25	T35 T62 T48	28,950.00 12,900.00 15,264.00
Year	1st				Total	Rounds Played	Avg	Finieh	Money	2010 2010 2011	73 77	69	77	72	293 291 77	4	72.75	T60 WD	13,020.00
2012 2013	74 69	79 76	70	69	153 284	2	76.50 71.00	CUT T8	0.00 167,400.00	Totals	.,				1244		73.18	***	\$70,134.00
2014 2019	67 71	76 71	72 71	70 68	285 281	4	71.25 70.25	T37 T14	25,420.00 163,800.00	TRAIN	ER, N	//ART	IN			Rounds	Avg		
2021 Totals	70	73	73	81	297 1300	4		64	20,181.00 \$376,801.00	Year 2019	1st 75	2nd 83	3rd	4th		Played		Finish CUT	Money 0.00
									-	Totals					158		79.00		\$0.00

TRAUE	3, JO	HN								TWAY,	KEVI	N							
Year 1981 Totals	1st 81	2nd 77	3rd	4th		Rounds Played 2 2	79.00	Finish CUT	Money 0.00 \$0.00	Year 2017 2018	1st 77 75	2nd 75 67	3rd 74	4th 72		Rounds Played 2 4	Avg Score 76.00 72.00	Finish CUT T65	Money \$0.00 18,423.00
TREVI	NO, L	.EE								2020 Totals	78	79			157 597	2 8	78.50 74.63	CUT	\$0.00 \$18,423.00
Year	1st	2nd	3rd		Total	Rounds Played	Avg Score	Finish	Money	TWIGG	S, G	REG				Daumda	A		
1976 1977 1979	79 72 74	74 74 81	70 72	72 71	295 289 155	4 4 2	73.75 72.25 77.50	T15 T7 WD	3,200.00 6,375.00 0.00	Year 1989	1st 81	2nd 74	3rd	4th	Total 155	Rounds Played 2	Avg Score 77.50	Finish CUT	Money 0.00
1982 1983	78 75	73 73	75	73	151 296	2 4	75.50 74.00	CUT T52	0.00 1,800.00	1993 1994	70 78	69 82	71	72	282 160	4 2	70.50 80.00	T19 CUT	18,200.00 0.00
1984 Totals	74	78			152 1338	2 18	76.00 74.33	CUT	0.00 \$11,375.00	Totals		14/A D	_		597	8	74.63		\$18,200.00
TRING	ALE,	CAM	ERO	N		D				TWITT				441-		Rounds	Avg	Florida	
Year 2011	1st 77	2nd 69	3rd	4th		Rounds Played 2	Score 73.00	Finish CUT	Money 0.00	Year 1976 1977	72 73	2nd 84 84	3rd 72	4th 68	296 157	Played 4 2	74.00 78.50	Finish T18 CUT	Money 2,400.00 0.00
2012 2013	72 71	74 71	73 74	72 70	291 286	4	72.75 71.50	T25 T16	40,776.92 93,000.00	1978 1979	75 75	71 76	73 74	74 69	293 294	4	73.25 73.50	T15 T7	3,750.00 9,350.00
2014 2015	73 78	70 72	70	72	285 150	4	71.25 75.00	T37 CUT	25,420.00 0.00	1980 1981	73 76	75 81	74	77	299 157	4	74.75 78.50	T67 CUT	1,526.50 0.00
2016 2021	71 70	72 76	73	69	143 288	2	71.50 72.00	CUT T26	0.00 67,890.00	1982 1983	73 75	70 81	70	73	286 156	4 2	71.50 78.00	T11 CUT	7,420.00 0.00
2022 Totals	73	70	71	78	292 1881	4 26	73.00 72.35	T48	32,040.00 \$259,126.92	1987 1988 1993	75 73 75	77 75 77	72	77	152 297 152	2 4 2	76.00 74.25 76.00	CUT T63 CUT	0.00 2,603.34 0.00
TRIPLI	ETT, I	KIRK				Rounds	Avg			1994 Totals	78	78			156 2695	2 36	78.00 74.86	CUT	0.00 0.00 \$27,049.84
Year 1992	1st 84	2nd 66	3rd	4th	Total 150	Played 2	Score 75.00	Finish CUT	Money 0.00	UIHLEI	N, PE	ETER							
1994 1995 1996	72 73 75	71 75 77	69	73	285 148 152	4 2 2	71.25 74.00 76.00	T24 CUT CUT	13,800.00 0.00 0.00	Year 2017	1st 76	2nd 69	3rd 68	4th 73		Rounds Played 4	Avg Score 71.50	Finish T25	Money 66,410.00
1997 1998	70 67	72 71	72 70	73	214 281	3 4	71.33 70.25	T32 T16	10,513.33 30,863.00	2018 2019	69 77	70 71	70	66	275 148	4 2	68.75 74.00	5 CUT	356,000.00 0.00
1999 2004	78 75	76 77			154 152	2 2	77.00 76.00	CUT	0.00	Totals					709	10	70.90	001	\$422,410.00
2005 2006	74 73	69 70	71 73	70 70	284 286	4	71.00 71.50	T24 T18	44,550.00 63,077.50	UPPER						Rounds	Avg		
Totals	TEI	n			2106	29	72.62		\$162,803.83	Year 1985	1st 73	2nd 73 74	3rd 72	74	292	Played 4	73.00	Finish T24	Money 4,784.71
																- 1	72 25	T67	1 512 00
TRYBA Year			3rd	4th		Rounds Played	Avg Score	Finish	Money	1986 Totals	72	74	74	73	293 585	4 8	73.25 73.13	T67	1,512.00 \$6,296.71
Year 1994 1996	1st 70 72	2nd 76 72	3rd 76 74	4th 68 76	Total 290 294	Played 4 4	72.50 73.50	T45 T69	Money 4,392.00 3,618.00	Totals UREST	I, ON	IAR			585	8 Rounds	73.13 Avg		\$6,296.71
Year 1994 1996 1997 1998	1st 70 72 80 67	2nd 76 72 71 71	76 74 68	68 76 73	290 294 151 279	Played 4 4 2 4	72.50 73.50 75.50 69.75	T45 T69 CUT T7	4,392.00 3,618.00 0.00 66,275.00	Totals UREST Year 1996	I, ON 1st 76	1AR 2nd 73	3rd	4th	585 Total 149	Rounds Played	Avg Score 74.50	Finish CUT	\$6,296.71 Money 0.00
Year 1994 1996 1997 1998 1999 2000	1st 70 72 80	2nd 76 72 71	76 74	68 76	Total 290 294 151 279 300 294	Played 4 4 2 4 4 4	72.50 73.50 75.50 69.75 75.00 73.50	T45 T69 CUT	4,392.00 3,618.00 0.00 66,275.00 4,896.00 6,448.00	Totals UREST Year	I, ON	IAR 2nd			585 Total	Rounds Played	73.13 Avg Score	Finish	\$6,296.71 Money
Year 1994 1996 1997 1998	1st 70 72 80 67 73 72	2nd 76 72 71 71 74 74	76 74 68 78 72	68 76 73 75	290 294 151 279 300	Played 4 4 2 4 4	72.50 73.50 75.50 69.75 75.00	T45 T69 CUT T7 74	4,392.00 3,618.00 0.00 66,275.00 4,896.00	Totals UREST Year 1996 1997	'I, ON 1st 76 75	MAR 2nd 73 70	3rd 76	4th	585 Total 149 221 370	Rounds Played 2 3 5	73.13 Avg Score 74.50 73.67 74.00	Finish CUT	\$6,296.71 Money 0.00 3,800.00
Year 1994 1996 1997 1998 1999 2000 Totals TURNE	1st 70 72 80 67 73 72 ESA,	2nd 76 72 71 71 74 74 74 MAR	76 74 68 78 72 C	68 76 73 75 76	Total 290 294 151 279 300 294 1608	Played 4 4 4 4 4 2 8 A Played	72.50 73.50 75.50 69.75 75.00 73.50 73.09 Avg Score	T45 T69 CUT T7 74 67	4,392.00 3,618.00 0.00 66,275.00 4,896.00 6,448.00 \$85,629.00	Totals UREST Year 1996 1997 Totals UTLEY Year 1990	'I, ON 1st 76 75	MAR 2nd 73 70	3rd 76	4th	70tal 149 221 370 Total 162	Rounds Played 2 3 5 Rounds Played 2	73.13 Avg Score 74.50 73.67 74.00 Avg Score 81.00	Finish CUT	\$6,296.71 Money 0.00 3,800.00 \$3,800.00 Money 0.00
Year 1994 1996 1997 1998 1999 2000 Totals	1st 70 72 80 67 73 72	2nd 76 72 71 71 74 74	76 74 68 78 72	68 76 73 75 76	Total 290 294 151 279 300 294 1608	Played 4 4 2 4 4 2 2 2 2 Rounds	72.50 73.50 75.50 69.75 75.00 73.50 73.09	T45 T69 CUT T7 74 67	4,392.00 3,618.00 0.00 66,275.00 4,896.00 6,448.00 \$85,629.00	Totals UREST Year 1996 1997 Totals UTLEY Year 1990 Totals	1st 76 75 , STA 1st 84	2nd 73 70 N 2nd 78	3rd 76 3rd	4th	585 Total 149 221 370 Total	Rounds Played 2 3 5 Rounds Played	73.13 Avg Score 74.50 73.67 74.00 Avg Score	Finish CUT T67	\$6,296.71 Money 0.00 3,800.00 \$3,800.00
Year 1994 1996 1997 1998 1999 2000 Totals TURNE Year 2009	1st 70 72 80 67 73 72 ESA, 1st 72	2nd 76 72 71 71 74 74 MAR (2nd 73	76 74 68 78 72 C 3rd 78	68 76 73 75 76 4th 78	Total 290 294 151 279 300 294 1608 Total 301	Played 4 4 4 4 4 22 Rounds Played 4 4 Rounds	72.50 73.50 75.50 69.75 75.00 73.50 73.09 Avg Score 75.25	T45 T69 CUT T7 74 67	4,392.00 3,518.00 0.00 62,275.00 4,896.00 6,448.00 \$85,629.00 Money 11,580.00 \$11,580.00	Totals UREST Year 1996 1997 Totals UTLEY Year 1990 Totals VALEN Year	1st 76 75 , STA 1st 84	2nd 73 70 N 2nd 78	3rd 76 3rd	4th 4th	Total 149 221 370 Total 162 162 Total	Rounds Played 2 3 5 Rounds Played 2 2 Rounds Played Played Played	73.13 Avg Score 74.50 73.67 74.00 Avg Score 81.00 81.00 Avg Score	Finish CUT Finish	Money 0.00 3,800.00 \$3,800.00 Money 0.00 \$0.00
Year 1994 1996 1997 1998 1999 2000 Totals TURNE Year 2009 Totals TWAY,	1st 70 72 80 67 73 72 ESA, 1st 72 BOB 1st 76	2nd 76 72 71 71 74 74 74 MAR 2nd 73	76 74 68 78 72 C 3rd 78	68 76 73 75 76 4th 78	Total 290 294 151 279 300 294 1608 Total 301 301	Played 4 4 4 4 4 22 Rounds Played 4 Rounds Played 4 Rounds Played 4	72.50 73.50 75.50 75.50 75.50 75.00 73.50 73.09 Avg Score 75.25 75.25 Avg Score 76.25	T45 T69 CUT T7 74 67 Finish T74	4,392.00 3,618.00 0.00 66,275.00 4,896.00 6,448.00 \$85,629.00 Money 11,580.00 \$11,580.00	Totals UREST Year 1996 1997 Totals UTLEY Year 1990 Totals VALEN Year 1982 1983	1st 76 75 , STA 1st 84	2nd 73 70 N 2nd 78	3rd 76 3rd	4th 4th	Total 149 221 370 Total 162 162 Total 159 155	Rounds Played 2 3 5 5 Rounds Played 2 2 2 Rounds Played 2 2 2	73.13 Avg Score 74.50 73.67 74.00 Avg Score 81.00 81.00 Avg Score 79.50 77.50	Finish CUT T67 Finish CUT	Money 0.00 3,800.00 \$3,800.00 \$0.00 \$0.00 \$0.00 \$0.00 \$0.00 \$0.00 \$0.00 \$0.00 \$0.00 \$0.00 \$0.00 \$0.00 \$0.00 \$0.00
Year 1994 1996 1997 1998 1999 2000 Totals TURNE Year 2009 Totals TWAY, Year 1981 1986	1st 70 72 80 67 73 72 ESA, 1st 72 BOB	2nd 76 72 71 71 74 74 74 MAR 2nd 73 73 73 76	76 74 68 78 72 C 3rd 78 3rd 74 72	68 76 73 75 76 4th 78 4th 82 70	Total 290 294 151 279 300 294 1608 Total 301 301 Total 305 285 149	Played 4 4 4 2 4 4 22 Rounds Played 4 Rounds Played 4 4 2 2 Rounds Played 4 4 4 4 4 4 4 4 4 4 4 4 4 4 4 4 4 4 4	Score 72.50 73.50 69.75 75.00 73.50 73.09 Avg Score 75.25 75.25 Avg Score 76.25 71.25 74.50	T45 T69 CUT T7 74 67 Finish T74	4,392.00 3,618.00 0.00 66,275.00 4,896.00 6,448.00 \$85,629.00 Money 11,580.00 \$11,580.00 \$11,580.00	Totals UREST Year 1996 1997 Totals UTLEY Year 1990 Totals VALEN Year 1983 Totals	1st 76 75 , STA 1st 84 TINE 1st 78 78	2nd 73 70 N 2nd 78 78 , TON 2nd 81 77	3rd 76 3rd MMY 3rd	4th 4th	Total 149 221 370 Total 162 162 Total 159	Rounds Played 2 3 5 5 Rounds Played 2 2 2 Rounds Played 2 2	73.13 Avg Score 74.50 73.67 74.00 Avg Score 81.00 81.00 Avg Score 79.50	Finish CUT Finish CUT	Money 0.00 3,800.00 \$3,800.00 \$0.00 Money 0.00 Money 0.00
Year 1994 1996 1997 1998 1999 2000 Totals TURNE Year 2009 Totals TWAY, Year 1981 1981 1987 1988	1st 70 72 80 67 73 72 ESA, 1st 72 BOB 1st 76 70 73 74 71	2nd 76 72 71 71 74 74 74 MAR(2nd 73 73 76 74 69	76 74 68 78 72 C 3rd 78	68 76 73 75 76 4th 78	Total 290 294 1608 Total 301 301 Total 305 285 149 297	Played 4 4 4 2 4 4 4 22 Rounds Played 4 4 Rounds Played 4 4 4 4 4 4 4 4 4 4 4 4 4 4 4 4 4 4 4	72.50 73.50 75.50 69.75 75.00 73.50 73.50 73.09 Avg Score 75.25 75.25 74.50 74.00 69.25	T45 T69 CUT T7 74 67 Finish T74 Finish T66 T29 CUT T61 1	4,392.00 3,612.00 0,00 60.275.00 4,896.00 6,448.00 \$85,629.00 Money 11,580.00 \$11,580.00 \$0.00 0.00 2,647.50 160,000.00	Totals UREST Year 1996 1997 Totals UTLEY Year 1990 Totals VALEN Year 1982 1983 Totals	1st 76 75 75 STA 1st 84 TINE 1st 78 78	2nd 73 70 N 2nd 78 2nd 81 77	3rd 76 3rd MMY 3rd	4th 4th N	Total 149 221 370 Total 162 162 Total 159 155 314	Rounds Played 2 3 5 5 Rounds Played 2 2 2 Rounds Played 2 2 4 Rounds Rounds	73.13 Avg Score 74.50 73.67 74.00 Avg Score 81.00 81.00 Avg Score 79.50 77.50 78.50	Finish CUT Finish CUT	Money 0.00 3,800.00 \$3,800.00 \$0.00 \$0.00 \$0.00 \$0.00
Year 1994 1996 1997 1998 1999 2000 Totals TURNE Year 2009 Totals TWAY, Year 1981 1986 1987 1988 1989 1990 1991	1st 700 72 80 67 73 72 ESA, 1st 72 BOB 1st 76 70 73 74	2nd 76 72 71 74 74 74 MAR 2nd 73 73 76 69 83 70	76 74 68 78 72 C 3rd 78 3rd 74 72 76	68 76 73 75 76 4th 78 4th 82 70	Total 290 294 151 279 300 294 1608 Total 301 301 Total 305 285 149 296	Played 4 4 2 4 4 22 Rounds Played 4 4 Rounds Played 4 2 4 4 2 4 4 4 4 1 1	72.50 73.50 75.50 69.75 75.00 73.50 73.09 Avg Score 75.25 75.25 74.50 74.00 69.25 79.00 71.25	T45 T69 CUT T7 74 67 Finish T74 Finish T66 T29 CUT T61 1 CUT T23 WD	4,392.00 3,618.00 0.00 66,275.00 4,896.00 6,448.00 \$85,629.00 Money (1),580.00 \$11,580.00 Money (A) 3,628.00 0.00 2,647.50	Totals UREST Year 1996 1997 Totals UTLEY Year 1990 Totals VALEN Year 1983 Totals	1st 76 75 , STA 1st 84 TINE 1st 78 78	2nd 73 70 N 2nd 78 2nd 81 77	3rd 76 3rd MMY 3rd	4th 4th N	Total 149 221 370 Total 162 162 Total 159 155 314	Rounds Played 2 3 5 5 Rounds Played 2 2 2 Rounds Played 2 4 Rounds Played 2 4 Rounds Played 2 4	73.13 Avg Score 74.50 73.67 74.00 Avg Score 81.00 81.00 Avg Score 79.50 77.50 78.50	Finish CUT Finish CUT CUT	Money 0.00 3,800.00 \$3,800.00 \$0.00 \$0.00 \$0.00 \$0.00 \$0.00 \$0.00 \$0.00 \$0.00 \$0.00 \$0.00 \$0.00 \$0.00 \$0.00 \$0.00
Year 1994 1996 1997 1998 1999 2000 Totals TURNE Year 2009 Totals TWAY, Year 1981 1986 1987 1988 1999 1990 1991 1992 1993 1994 1995	1st 700 72 80 67 73 72 ESA, 1st 72 BOB 1st 76 70 73 74 71 75 69 76 76 77 71 75 69 76 76 77 71 75 76 76 77 71 75 76 76 77 77 77 77 77 77 77 77 77 77 77	2nd 76 72 71 71 74 74 74 81 81 73 73 73 76 74 69 83 70 76 77	76 74 68 78 72 C 3rd 74 72 76 68 74	68 76 73 75 76 4th 78 4th 82 70 72 69 72	Total 2900 294 151 279 3000 294 1608 Total 3011 301 301 294 296 277 76 152 285 76 152 289	Played 4 4 4 4 22 4 4 4 4 22 Rounds Played 4 4 4 4 2 4 4 1 1 2 4	Score 75.25 Avg Score 76.25 71.25 Avg Score 75.25 Avg Score 76.25 74.00 69.25 74.00 69.25 74.20 76.00 72.25	T45 T69 CUT T7 74 67 Finish T74 Finish T66 T29 CUT T61 1 CUT T23 WD CUT T38	4,392.00 3,618.00 0.00 66,275.00 4,896.00 6,448.00 \$85,629.00 Money 11,580.00 \$11,580.00 \$11,580.00 0.00 0.00 1,040.00 0.00 1,040.00 0.00 6,150.00	Totals UREST Year 1996 1997 Totals UTLEY Year 1990 Totals VALEN Year 1982 1983 Totals VAN DI Year	1st 76 75 STA 1st 84 TINE 1st 78 78 E VEI 1st 75	2nd 78 70 N 2nd 78 2, TON 2nd 81 77 LDE, 2nd 73	3rd 76 3rd MMY 3rd	4th 4th N	Total 159 155 314 Total 148 148	Rounds Played 2 2 2 Rounds Played 2 2 4 Rounds Played 2 2 2 4 Rounds Played 2 2 2 4 Rounds Played 2 2 2	73.13 Avg Score 74.50 73.67 74.00 Avg Score 81.00 81.00 Avg Score 79.50 77.50 78.50 Avg Score 79.50 74.00	Finish CUT Finish CUT Finish CUT Finish	Money 0.00 3,800.00 \$3,800.00 \$0.00
Year 1994 1996 1997 1998 1999 2000 Totals TURNE Year 2009 Totals TWAY, Year 1981 1986 1987 1988 1990 1991 1992 1993 1994 1995	1st 70 72 80 67 73 72 ESA, 1st 72 BOB 1st 76 69 76 76 76 76 77 72 72 72 72	2nd 76 72 71 71 74 74 74 74 MAR(2nd 73 73 76 74 76 69 83 70 76 77 66 74	76 74 68 78 72 CC 3rd 74 72 76 68 74 69 70 71	68 76 73 75 76 4th 78 4th 82 70 72 69 72	Total 2900 294 1511 2799 3000 294 1608 Total 301 301 Total 305 285 149 2966 277 158 285 766 289 2811 289	Played 4 4 4 4 2 4 4 4 22 Rounds Played 4 4 Rounds Played 4 4 2 2 4 4 1 2 4 4 4 4 4 4 4 4 4 4 4 4	Score 73.50 Avg Score 76.25 71.25 76.25 71.25 76.25 71.25 76.25 70.25	T45 T69 CUT T7 74 67 Finish T66 T29 CUT T61 1 CUT T23 WD T23 WD T38 T29 T43	4,392.00 3,618.00 0.00 66,275.00 4,896.00 6,448.00 \$85,629.00 Money 11,580.00 \$11,580.00 \$11,580.00 0.00 0.00 1,040.00 0.00 0.00 1,040.00 1,050.00 11,050.00 11,050.00 11,050.00 15,772.00	Totals UREST Year 1996 1997 Totals UTLEY Year 1990 Totals VALEN Year 1982 1983 Totals VAN DI Year 2001 Totals	1st 76 75 75 75 75 75 75 75 75 75 75 75 75 75	2nd 73 70 N 2nd 78 4, TON 2nd 81 77 LDE, 2nd 73	3rd 76 3rd MMY 3rd	4th 4th N	Total 162 162 Total 162 162 Total 149 149 149 148 148 Total 148 Total 148	Rounds Played 2 2 2 Rounds Played 2 2 2 4 Rounds Played 2 2 2 2 Rounds Played 2 2 2 Rounds Played Played Played 2 2 Rounds Played	73.13 Avg Score 74.50 73.67 74.00 Avg Score 81.00 Avg Score 77.50 77.50 78.50 Avg Score 74.00 Avg Score	Finish CUT Finish CUT Finish CUT Finish CUT	Money 0.00 3,800.00 \$3,800.00 \$0.00
Year 1994 1996 1997 1998 1999 2000 Totals TURNE Year 2009 Totals TWAY, Year 1981 1986 1987 1988 1990 1990 1991 1992 1993 1994 1995 1996 1997	1st 70 72 80 67 73 72 85A, 1st 72 86A 76 76 76 76 76 76 77 72 72 74 70 70 70 70 70 70 70 70 70 70 70 70 70	2nd 76 72 71 74 74 74 MAR(73 73 76 74 66 74 66 73 76 77 66 73 76 77 66 74 66 73 75 75 75 75 75 75 75 75 75 75 75 75 75	76 74 68 78 72 C 3rd 78 3rd 74 72 76 68 74 69 70 71 69 68	68 76 73 75 76 4th 78 4th 82 70 72 69 72 72 73 72 70	Total 2900 294 1511 2799 3000 294 1608 Total 301 301 Total 305 285 149 296 277 158 285 76 152 289 281 289 209 281	Played 4 4 4 4 4 4 22 Rounds Played 4 4 Rounds Played 4 4 4 4 4 4 4 4 4 4 4 4 4 4 4 4 4 4 4	Score 73.50	T45 T69 CUT T7 74 67 Finish T66 T29 CUT T61 1 CUT T23 WD CUT T38 WD CUT T38 T29 T43 T10 T16	4,392.00 3,618.00 0.00 66.275.00 4,896.00 6,448.00 \$85,629.00 Money 11,580.00 \$11,580.00 \$11,580.00 0.00 0.00 2,647.50 160,000.00 0.00 1,040.00 0.00 1,040.00 0.00 6,150.00 11,050.00 5,772.00 45,600.00 45,600.00 30,863.00	Totals UREST Year 1996 1997 Totals UTLEY Year 1990 Totals VALEN Year 1982 1983 Totals VAN DI Year 2001 Totals VAN PI Year 2001 Totals	1st 76 75 , STA 1st 84 TINE 1st 78 78 78 E VEI 1st 75 ELT, E	2nd 78 70 N 2nd 78 77 2nd 81 77 2nd 73 2nd 73 30 2nd 75 77	3rd 76 3rd //MY 3rd 3rd 3rd 69	4th 4th 4th 4th 68	Total 162 162 155 314 Total 148 Total 151 276 276 276 276 276 276 276 276 276 276	Rounds Played 2 2 2 Rounds Played 2 2 4 Rounds Played 2 2 4 Rounds Played 2 2 2 Rounds Played 2 2 Rounds Rounds	73.13 Avg Score 74.50 74.00 Avg Score 81.00 Avg Score 79.50 77.50 77.50 74.00 Avg Score 74.00 Avg Score 74.00 Avg Score 75.50	Finish CUT Finish CUT Finish CUT Finish CUT Finish CUT	Money 0.00 3,800.00 \$3,800.00 \$0.00
Year 1994 1996 1997 1998 1999 2000 Totals TURNE Year 2009 Totals TWAY, Year 1981 1986 1987 1988 1989 1990 1991 1991 1992 1993 1994 1995 1996 1997 1998 1999 2000 2001	1st 70 72 80 67 73 72 85A, 1st 72 86BOB 1st 76 76 76 76 76 77 72 74 70 72 74 72 74 72	2nd 76 72 71 74 74 74 MARk 2nd 73 73 73 74 69 83 70 76 67 74 66 67 37 75 69 72	76 74 68 78 72 CC 3rd 74 72 76 68 74 69 70 71 70 68 71 70 68	68 76 73 75 76 4th 78 4th 82 70 72 69 72 70 69 76	Total 2904 1511 2799 3000 2944 1608 Total 3011 3011 3011 3011 3015 2855 2855 2855 2859 2099 2811 287 2922 2889 289 281 287 292 288	Played 4 4 22 4 4 4 4 4 4 4 4 4 4 4 4 4 4 4 4	Score 75.25 74.50 79.20 79.25 70.25 70.25 70.25 71.25 70.25 70.25 71.25 70.25 70.25 70.25 70.25 70.25 70.25 70.25 70.25 70.25 70.25 71.25 70.25	T45 T69 CUT T7 74 67 67 Finish T74 Finish T66 T29 CUT T61 1 CUT T38 WD CUT T38 T29 T43 T10 T16 T35 63 T37 T37	4,392.00 3,618.00 0.00 66,275.00 4,896.00 6,448.00 \$85,629.00 Money 11,580.00 \$11,580.00 \$11,580.00 10,000 0.00 1,040.00 11,040.00 0.00 11,040.00 0.00 11,040.00 0.00 11,040.00 0.00 11,050.00 11,050.00 11,777.38 6,696.00 11,777.38 6,696.00	Totals UREST Year 1996 1997 Totals UTLEY Year 1990 Totals VALEN Year 1982 1983 Totals VAN DI Year 2001 Totals VAN PI Year 2004 2005 2006 2007 2008	1st 78 78 78 1st 78 78 78 1st 75 1st 75 1st 76 77 70 74 71 71	2nd 78 2nd 81 77 2nd 73 70 2nd 73 70 2nd 73 80 2nd 75 72 72 72 76 76	3rd 76 3rd MMY 3rd JEAI 3rd	4th 4th N 4th	Total 149 221 370 Total 162 162 Total 148 148 148 Total 151 276 293 281 292 292	Rounds Played 2 2 2 2 Rounds Played 2 2 4 4 4 4 4 4 4 4	73.13 Avg Score 74.50 73.67 74.00 Avg Score 79.50 81.00 81.00 Avg Score 79.50 78.50 Avg Score 74.00 73.25 70.25	Finish CUT Finish CUT Finish CUT Finish CUT Finish CUT T3 T46 T23 T30 T30	Money 0.00 3,800.00 \$3,800.00 \$0.00
Year 1994 1996 1997 1998 1999 2000 Totals TURNE Year 2009 Totals TWAY, Year 1981 1986 1987 1988 1990 1991 1992 1993 1994 1995 1996 1997 1998 1999 2000 2001 2002	1st 70 72 80 67 73 72 80 67 73 72 80 80 8 1st 72 8 8 8 8 8 1 8 1 72 8 1 74 75 76 76 76 76 77 72 72 74 74 75 66 69	2nd 76 72 71 74 74 74 89 83 70 76 66 74 66 73 75 69 69 72 71 72	76 74 68 78 72 CC 3rd 78 74 74 69 70 71 69 68 71 70	68 76 73 75 76 4th 78 82 70 72 69 72 70 69 79	Total 301 301 Total 305 285 285 289 209 281 287 282 288 277 292 288 277 292	Played 4 4 4 4 4 4 4 4 4 4 4 4 4 4 4 4 4 4 4	Score 75.25 Avg Score 76.25 Avg Score 76.25 71.25 Avg Score 75.25 71.25 74.50 69.25 74.50 71.25 74.50 69.25 74.50 71.25 72.25 69.67 71.25 72.30 73.30	T45 T69 CUT T7 74 67 Finish T74 Finish T66 T29 CUT T61 1 1 CUT T23 WD CUT T38 T29 T43 T10 T16 T35 63 T37 T4 T34 T34	4,392.00 3,618.00 0.00 66,275.00 4,896.00 6,448.00 \$85,629.00 Money 11,580.00 \$11,580.00 \$11,580.00 10,000 0.00 0.00 11,040.00 0.00 0.00 11,040.00 0.00 0.00 11,040.00 0.00 0.00 11,040.00 0.00 11,040.00 0.00 11,040.00 0.00 11,040.00 0.00 11,040.00 0.00 11,040.00 0.00 11,040.00 0.00 11,040.00 0.00 11,040.00 0.00 11,040.00 0.00 11,040	Totals UREST Year 1996 1997 Totals UTLEY Year 1990 Totals VALEN Year 1982 1983 Totals VAN DI Year 2001 Totals VAN PI Year 2001 Totals VAN PI 2005 2006 2007 2008 2009 2010	1st 76 75 STA 1st 84 1st 78 78 1st 78 78 1st 76 67 70 74 71 81 70	## A Property of the control of the	3rd 76 3rd MMY 3rd 3rd 3rd 69 73 70 73 68	4th 4th 4th 4th 688 78 65 72 69	Total 149 221 370 Total 162 162 Total 159 155 314 Total 148 148 Total 276 293 292 151 276 292 151 276	Rounds Played 2 2 2 2 Rounds Played 2 2 2 4 4 Rounds Played 2 2 2 Rounds Played 2 4 4 4 4 4 4 4 4 4 4 4 4 4 4 4 4 4 4	73.13 Avg Score 74.50 74.00 Avg Score 81.00 81.00 Avg Score 77.50 77.50 78.50 Avg Score 75.50 Avg Score 75.50 74.00 74.00	Finish CUT Finish CUT Finish CUT Finish CUT Finish CUT T3 T46 T23 T46 CUT T3 T47 T3 T48	Money 0.00 3,800.00 \$3,800.00 \$0.00
Year 1994 1996 1997 1998 1999 2000 Totals TURNE Year 2009 Totals TWAY, Year 1981 1996 1997 1998 1990 1991 1992 1993 1994 1995 1996 1997 1998 1999 2000 2001 2002 2003 2004	1st 70 72 80 67 73 72 80 80 80 8 1st 72 80 80 8 1st 75 75 69 76 77 72 72 74 75 69 73 72 74 75 69 73 72 74 75 69 73 72 74 75 69 73 72 75 75 75 75 75 75 75 75 75 75 75 75 75	2nd 76 772 711 744 74 MARR 2nd 73 73 73 76 69 74 669 73 75 69 72 71 72 80 73 73 73 75 69 72 71 72 80 73 73 73 75 69 73 75 69 73 75 69 73 75 69 73 75 69 73 75 69 73 75 69 73 75 69 73 75 69 73 75 69 73 75 69 73 75 69 73 75 69 73 75 75 75 75 75 75 75 75 75 75 75 75 75	76 74 68 78 72 3rd 78 3rd 74 72 76 68 71 70 68 87 74 71 70 68 74 71	68 76 73 75 76 4th 78 4th 82 70 72 69 79 76 77 74	Total 301 301 301 Total 305 285 76 6 152 289 281 287 292 288 825 292 253 290 291 53 290	Played 4 4 4 4 4 4 4 4 4 4 4 4 4 4 4 4 2 2 4 4	Score 75.25 74.50 74.50 75.25 75.25 74.50 74.25 74.50 75.25 75.25 74.50 75.25 74.50 75.25 74.50 75.25 74.50 75.25 74.50 75.25 74.50 75.25 74.50 75.25 74.50 75.25 74.50 75.25 74.50 75.25	T45 T69 CUT 77 4 67 67 Finish T74 Finish T66 T29 CUT 1 1 CUT T38 WD CUT T38 S T37 T16 T35 63 T37 T4 4 CUT T57 T57 T57 T57 T57 T57 T57 T57 T57 T5	4,392.00 3,618.00 0.00 66.275.00 4,896.00 6,448.00 \$85,629.00 Money 11,580.00 \$11,580.00 \$11,580.00 0.00 2,647.50 160,000.00 0.00 1,040.00 0.00 1,040.00 1	Totals UREST Year 1996 1997 Totals UTLEY Year 1990 Totals VALEN Year 1982 1983 Totals VAN DI Year 2001 Totals VAN PI Year 2004 2005 2006 2007 2008 2009 2010 2011 2012	1st 76 75 STA 1st 84 TINE 1st 78 78 SELT, E 1st 76 67 70 74 71 81 70 72 73 73	## A Property of the control of the	3rd 76 3rd MMY 3rd 3rd 3rd 69 73 70 73 68 72 75	4th 4th 4th 8th 68 78 65 72 69 67 71	Total 149 2211 162 162 162 170 181 181 181 181 181 181 181 181 181 18	Rounds Played 2 2 2 2 Rounds Played 2 2 2 4 4 Rounds Played 2 2 4 4 4 4 4 4 2 4 4 4 4 4 4 4 4 4 4	73.13 Avg Score 74.50 Avg Score 81.00 Avg Score 81.00 Avg Score 77.50 78.50 Avg Score 74.00 Avg Score 75.50 Avg Score 75.50 74.00 75.50 Avg Score 75.50 75.50 75.50 75.50 75.50 75.50 75.50 75.50 75.50 75.50 75.50 75.50 75.50 75.50 75.50 75.50	Finish CUT Finish CUT Finish CUT Finish CUT Finish CUT T3 T42 T42 T3 T30 CUT T3 T13 T13	Money 0.00 3,800.00 \$3,800.00 \$0.00
Year 1994 1996 1997 1998 1999 2000 Totals TURNE Year 2009 Totals TWAY, Year 1981 1986 1987 1988 1989 1990 1991 1992 1993 1994 1995 1996 1997 1998 1999 2000 2001 2002 2003	1st 70 72 80 67 73 72 15t 72 15t 72 15t 76 76 76 76 76 77 72 74 72 74 72 75 69 73 73 75 69 76 76 77 72 74 72 75 69 73 73 75 75 69 77 72 74 72 75 75 77 77 77 77 77 77 77 77 77 77 77	2nd 76 772 71 71 74 74 74 74 74 2nd 73 76 76 77 66 66 73 75 69 77 17 28 80	76 74 68 78 72 C 3rd 78 74 72 76 68 74 69 70 71 69 68 71 70 68 68 74	68 76 73 75 76 4th 78 82 70 72 69 72 73 72 70 69 79 76 73 77	Total 301 301 Total 301 301 Total 288 285 76 277 292 281 287 292 282 287 292 281 313 301 301 301 301 301 301 301 301 30	Played 4 4 22 4 4 4 4 4 4 4 4 4 4 4 4 4 4 4 4	Score 73.50 73.50 73.50 73.50 73.50 73.50 73.50 73.09 Score 75.25 75.25 74.50 74.00 69.25 70.25 70.25 70.25 70.25 70.25 70.25 70.25 70.25 70.26	T45 T69 T67 T74 T67 T67 T67 T67 T68 T29 T68 T29 T43 T10 T16 T18 T18 T19	4,392.00 3,618.00 0.00 66,275.00 4,896.00 6,448.00 \$85,629.00 Money 11,580.00 \$11,580.00 \$11,580.00 \$10,000 0.00 10,000 11,040.00 0.00 11,040.00 0.00 11,050.00 5177.00 45,600.00 30,863.00 11,777.38 6,696.00 11,277.38 6,696.00 12,270.00 169,650.00 25,250.00	Totals UREST Year 1996 1997 Totals UTLEY Year 1990 Totals VALEN Year 1983 Totals VAN DI Year 2001 Totals VAN DI Year 2001 Totals VAN PI Year 2004 2006 2007 2008 2009 2010	1st 76 75 , STA 1st 84 TINE 1st 78 78 78 75 1st 76 77 70 74 71 81 70 72	2nd 73 70 NN 2nd 81 77 LDE, 2nd 73 80 2nd 75 72 72 72 76 70 69 70 70	3rd 76 3rd MMY 3rd 3rd 3rd 69 73 70 73 68 72	4th 4th 4th 4th 68 78 65 72 69 67	Total 149 221 370 Total 162 162 Total 159 155 314 Total 148 148 Total 151 276 293 2811 276 293 2811 276 281	Rounds Played 2 2 2 Rounds Played 2 2 4 4 4 4 4 4 4 4 4 4 4 4 4 4 4 4 4	73.13 Avg Score 74.50 Avg Score 81.00 81.00 Avg Score 77.50 77.50 74.00 Avg Score 74.00 75.50 69.00 75.50 69.00 75.50 69.00 75.50 70.25 70.25	Finish CUT Finish CUT T3 T46 T23 T3 T3 T3 T3 T13 T13 T13 T13 T13 T13 T1	Money 0.00 3.800.00 \$3,800.00 \$0.00

VAN R	OOYI	EN, E	RIK			Danuala	A			WADK	INS, I	вове	3Y			Daumda	A		
Year 2020 2022 Totals	1st 76 75	2nd 69 73	3rd 73	4th 73	Total 291 148 439	Rounds Played 4 2 6	Avg Score 72.75 74.00 73.17	Finish T22 CUT	Money 78,120.00 0.00 \$78,120.00	Year 1977 1978 1979 1980	1st 68 70 77 70	2nd 72 69 85 80	3rd 69 81 73	4th 81 79 82		Rounds Played 4 4 2 4	Avg Score 72.50 74.75 81.00 76.25	Finish T11 T46 CUT 75	Money 4,950.00 910.00 0.00 1,500.00
VARNE	ER III,	HAR	OLD)		Rounds	Avg			1981 1982	82 76	73 73	70	74	155 293	2 4	77.50 73.25	CUT T50	0.00 1,760.00
Year 2016 2017 2019 2020 2021 Totals	1st 68 73 74 77 72	2nd 67 71 75 72 73	3rd 71 70 75	4th 79 70 72	Total 285 284 149 149 292 1159	Played 4 4 2 2 2 4 16	Score 71.25 71.00 74.50 74.50 73.00 72.44	Finish T57 T19 CUT CUT T47	Money 18,955.00 113,100.00 0.00 0.00 26,009.00 \$158,064.00	1983 1984 1985 1986 1987 1988 1989 1990	76 74 77 78 76 70 71 77 78	73 74 73 70 73 76 78 84	70 75 75 70 72 74	71 76 73 71 66	288 302 151 289 286 287 155 162	4 4 2 4 4 4 2 2	72.00 75.50 75.50 72.25 71.50 71.75 77.50 81.00	T17 T68 CUT T52 T39 T19 CUT CUT	5,060.00 1,515.00 0.00 1,686.00 3,980.00 12,283.34 0.00
VEGAS	S, JH	ONAT	TAN			Rounds	Avg			1991 1993	71 68	73 72	76 72	71 72	291 284	4	72.75 71.00	T54 T25	2,748.00 10,920.00
Year 2011 2012 2016	1st 79 74 76	2nd 68 73 77	3rd 75	4th 74	Total 147 296 153	Played 2 4 2	Score 73.50 74.00 76.50	Finish CUT T56 CUT	Money 0.00 14,074.00 0.00	1994 1998 Totals	77 71	74 72	65	73	151 281 4431	2 4 60	75.50 70.25 73.85	CUT T16	0.00 30,863.00 \$78,175.34
2018 2019	75 72	67 74	68	73	283 146	4 2	70.75 73.00	T40 CUT	35,600.00 0.00	WADK	INS, I	LANN	IY			Rounds	Avg		
2022 Totals	69	69	71	81	290 1315	4 18	72.50 73.06	T37	51,000.00 \$100,674.00	Year 1976	1st 77	2nd 79	3rd 74	4th 78	Total 308	Played 4	Score 77.00	Finish T62	Money 370.00
VERIA	TO, S	TEVE	Ē							1979 1980	69 71	79 72	73 71	71 71	292 285	4	73.00 71.25	T4 T8	13,200.00 7,800.00
Year 1978 Totals	1st 77	2nd 73	3rd	4th	Total 150 150	Rounds Played 2 2	Avg Score 75.00 75.00	Finish CUT	Money 0.00 \$0.00	1981 1982 1983 1984	68 72 67 72 69	72 72 72 76 72	75 69 75 74 67	73 83 72 74 74	288 296 286 296 282	4 4 4 4	72.00 74.00 71.50 74.00 70.50	T7 T62 T9 T46 2	10,185.00 1,565.00 10,000.00 1,886.00
VERPL	ANK	, scc	TT			Doundo	Aum			1985 1986	67	78	71	67	283	4	70.75	T23	60,000.00 5,723.33
Year 1987 1988 1989 1990 1991 1995 1996 1998 1999 2000 2001	1st 73 73 72 77 76 74 73 72 71 71	2nd 74 69 73 77 80 69 76 70 73 72 72	3rd 68 69 71 71 71 70 73 72	4th 75 70 67 72 75 68 76	Total 147 285 284 225 156 281 149 285 289 284	Rounds Played 2 4 4 3 2 4 2 4 4 4 4 4 4	Avg Score 73.50 71.25 71.00 75.00 78.00 70.25 74.50 71.25 72.25 71.00 71.50	Finish CUT T15 T6 T30 CUT T29 CUT T38 T48 T20 T24	Money 0.00 15,833.33 32,610.00 6,650.00 0.00 11,050.00 0.00 9,240.00 6,579.00 33,210.00	1987 1988 1989 1990 1991 1992 1993 1994 1995 1996 1998 Totals	70 79 77 73 72 71 73 77 69 72 74	70 66 73 76 70 69 72 73 72 71 75	69 71 69 73 73 73 73 73 76	76 67 71 71 74 74 79	285 283 290 222 286 213 292 150 288 298 149 5372	4 4 3 4 3 4 2 4 4 2 74	71.25 70.75 72.50 74.00 71.50 71.00 73.00 75.00 74.50 74.50 72.59	T35 T6 T24 T16 T27 DQ 62 CUT T62 76 CUT	4,863.75 26,880.84 8,921.67 14,500.00 9,060.00 0.00 3,024.00 0.00 3,621.00 3,384.00 0.00 \$184,984.59
2002 2003	66 72 69	68 78	74	73	287 147	4 2	71.75 73.50	T49 CUT	10,902.86	WADS	WOR	TH, F	RED			Rounds	Avg		
2005 2006 Totals	75 73	66 75	67 74	71 72	279 294 3678	4 4 51	69.75 73.50 72.12	T13 T52	110,000.00 13,409.00 \$284,328.19	Year 1987 1988 Totals	1 st 68 76	2nd 68 73	3rd 71 78	4th 75 74	Total 282 301 583	Played 4 4 8	Score 70.50 75.25 72.88	Finish T24 T70	Money 7,793.33 2,500.00 \$10,293.33
VILLE	GAS,	CAM	ILO			Rounds	Avg			WAGN	ER, J	IOHN	SON						
Year 2006 2007 2009 2010 2011 2012 2013 2014 2015	1st 77 69 71 77 73 73 72 71 73	2nd 76 71 74 68 69 74 71 68 68	72 73 70 71 82 76 72 72	71 71 70 72 74 72 74 73	153 283 289 285 285 303 291 285 286	Played 2 4 4 4 4 4 4 4 4 4 4 4 4 4 4 4 4 4 4	76.50 70.75 72.25 71.25 71.25 75.75 72.75 71.25 71.50	Finish CUT T31 T34 T28 T30 T70 T41 T37 T40	Money 0.00 36,375.00 33,150.00 40,800.00 36,845.71 12,338.00 20,556.44 25,420.00 21,727.55	Year 2008 2009 2011 2012 2013 2016 2017 Totals	1st 78 69 71 72 79 71 78	2nd 67 74 74 72 72 76	3rd 74 76 77 73	4th 73 73 70 75	Total 292 292 292 292 79 143 154 1544	Rounds Played 4 4 4 1 2 2 2 21	Avg Score 73.00 73.00 73.00 73.00 79.00 71.50 77.00 73.52	Finish T30 T45 T63 T38 WD CUT CUT	Money 34,133.33 18,600.00 12,896.00 24,800.00 \$0.00 \$0.00 \$0.00 \$90,429.33
2016 2017	69 74	72 68	72 75	75 77	288 294	4	72.00 73.50	T65 T63	17,765.00 18,531.00	WAITE	, GR	ANT							
2021 2022 Totals	73 73	75 72	78	71	148 294 3484	2 4 48	74.00 73.50 72.58	CUT T53	0.00 27,994.29 \$291,502.99	Year 1993 1994	1st 69 77	2nd 72 75	3rd 74	4th 70	Total 285 152	4 2	Avg Score 71.25 76.00	Finish T30 CUT	Money 8,890.00 0.00
VOGE	-					Rounds	Avg			2001 Totals	68	71	72	76	287 724	4 10	71.75 72.40	T30	24,365.71 \$33,255.71
Year 1992	1st 87	2nd 71	3rd	4th	158	Played 2	79.00	Finish CUT	Money (A)	WALD	ORF,	DUFF	Υ						
Totals					158	2	79.00		\$0.00	Year 1992 1993 1995 1996 1997 2000 2001 2004 2004 2005 2006 Totals	1st 74 75 71 71 73 74 68 76 72 73	2nd 71 75 71 74 71 68 75 80 70 72	3rd 67 73 70 75 75 80 73 73	4th 69 69 74 73 73 71 75		4 3 4 4 2 4	Avg Score 70.25 75.00 71.00 72.25 73.00 72.50 74.00 78.00 71.50 73.25 72.69	Finish T26 CUT T47 T43 T60 T51 T63 CUT T34 T46	Money 8,847.22 0.00 4,494.80 5,772.00 4,104.00 7,295.00 8,692.00 0.00 28,380.00 28,360.00 \$83,225.02

WALK	ER, J	IMMY	,			D				WATS	ON, D	ENIS				D			
Year 2010 2011 2012 2013 2020 2021 Totals	1st 74 73 72 72 70 74	2nd 78 74 73 75 72 69	78 77 81 74	75 80 77 65	Total 152 147 298 304 300 282 1483	Rounds Played 2 2 4 4 4 4 20	Avg Score 76.00 73.50 74.50 76.00 75.00 70.50 74.15	Finish CUT CUT T62 73 T62 T6	Money 0.00 0.00 13,206.00 12,028.00 20,088.00 313,875.00 \$359,197.00	Year 1982 1983 1985 1986 1987 1988 Totals	1st 73 79 76 76 75 76	2nd 68 74 69 66 68	3rd 71 71 72 65 74	4th 74 75 73 70 77	73 292 296 290 276 295 1522	Rounds Played 1 4 4 4 4 21	Avg Score 73.00 73.00 74.00 72.50 69.00 73.75 72.48	Finish DQ T37 T41 T57 T3 T58	Money 0.00 2,370.00 2,500.00 1,625.00 40,443.34 2,693.33 \$49,631.67
WALL,	ART					Rounds	Avg			WATS	ON, T	OM				Rounds	Ava		
Year 1976 1977 1979 Totals	1st 80 72 74	2nd 80 81	3rd 73 73	4th 76 74	Total 80 301 302 683		Score 80.00 75.25 75.50 75.89	Finish WD T58 T39	Money 0.00 806.25 1,390.00 \$2,196.25	Year 1977 1978 1979 1980 1981	1st 71 73 73 74 72	2nd 70 72 69 67 72	3rd 73 72 72 72 69 69	4th 71 75 71 71 74	Total 285 292 285 281 287	Played 4 4 4 4 4	Avg Score 71.25 73.00 71.25 70.25 71.75	Finish 3 T10 1 2 T3	Money 15,975.00 5,300.00 54,000.00 32,400.00 16,800.00
WALL	ACE,	MAT	Γ			Rounds	Avg			1982 1983	74 73	73 67	70 72	70 76	287 288	4 4	71.75 71.75 72.00	T16 T17	5,075.00 5,060.00
Year 2020 2021 2023 Totals	1st 72 71 68	2nd 70 76 74	3rd 70 75	4th 72 76	Total 284 147 293 724	Played 4 2 4 10	Score 71.00 73.50 73.25 72.40	Finish T4 CUT T48	Money 418,500.00 0.00 52,600.00 \$471,100.00	1984 1985 1987 1988 1989 1990	72 75 67 76 78 77	72 72 69 76 73 74	71 76 71 71	74 71 72	289 294 279 152 151 222	4 4 4 2 2 3	72.25 73.50 69.75 76.00 75.50 74.00	T16 T34 T14 CUT CUT T16	7,750.00 3,320.00 14,950.00 0.00 0.00 14,500.00
WALTE	RS,	EUAN	1			Rounds	Avg			1991 1992	68 72	73 70	70 70	71 69	282 281	4	70.50 70.25	T15 T26	20,400.00 8,847.23
Year 2005 Totals	1st 76	2nd 70	3rd 74	4th 73	Total 293 293	Played 4 4	73.25 73.25	Finish T73	Money 10,615.00 \$10,615.00	1993 1994 1995 1996	72 77 67 70	76 69 71 68	70 68 66	72 69 70	148 288 275 274	2 4 4 4	74.00 72.00 68.75 68.50	CUT T35 T5 1	0.00 7,725.00 57,630.00 324,000.00
WALZE						Rounds	Avg			1997 Totals	72	69	75		216 5156	3 72	72.00 71.61	T46	5,006.50 \$598,738.73
Year 1976 1977 1978	1st 78 82 72	2nd 79 81 77	3rd 78	4th 74 72	309 163 295	Played 4 2 4	77.25 81.50 73.75	Finish T65 CUT T24	Money 345.00 0.00 1.969.84	WATTS	•					Rounds	Avg		
1979 1980 Totals	73 67	78 76	75 73	72 74	298 290 1355	4 4 18	74.50 72.50 75.28	T22 T29	2,880.00 1,964.17 \$7,159.01	Year 1993 1999 2000	76 70 74	2nd 72 74 75	3rd 66	4th 73	148 283 149	Played 2 4 2	74.00 70.75 74.50	Finish CUT T14 CUT	0.00 43,350.00 0.00
14/4 D.D.											17	10							
WARR	EN, C	HAR	LES			Danada	A			Totals					580	8	72.50		\$43,350.00
Year 2008	1st 84	2nd 76	Sard	4th	Total 160	Rounds Played 2	Avg Score 80.00 77.50	Finish CUT CUT	Money 0.00 0.00	WEAV	ER, D	REW	3rd	4th		Rounds	Avg		
Year 2008 2009 Totals	1st 84 77	2nd 76 78		4th	Total	Played	Score		0.00	WEAV	1st 79	2nd 80	3rd	4th 72	Total 159		Avg Score 79.50	Finish CUT	Money (A)
Year 2008 2009 Totals	1st 84 77 EY, N	2nd 76 78	3rd		Total 160 155 315	Played 2 2 4 Rounds	80.00 77.50 78.75	CUT	0.0Ó 0.00 \$0.00	WEAV!	1st	2nd		4th 72	Total	Rounds Played 2	Avg Score	Finish	Money
Year 2008 2009 Totals WATNI Year 2007 2008	1st 84 77 EY, N 1st 68 68	2nd 76 78 ICK 2nd 69 80	3rd 3rd 73 68	4th 75 75	Total 160 155 315 Total 285 291	Played 2 2 4 Rounds Played 4 4	80.00 77.50 78.75 Avg Score 71.25 72.75	CUT CUT Finish T41 T26	0.00 0.00 \$0.00 \$0.00 Money 22,800.00 45,300.00	Year 2008 2011 Totals	1st 79 71 LEY,	2nd 80 70 BOO	3rd 75	72	Total 159 288 447	Rounds Played 2 4 6 Rounds	Avg Score 79.50 72.00 74.50	Finish CUT T45	Money (A) 17,732.00 \$17,732.00
Year 2008 2009 Totals WATNI Year 2007 2008 2009 2010	1st 84 77 EY, N 1st 68 68 73 74	2nd 76 78 ICK 2nd 69 80 71 82	3rd 3rd 73	4th 75	Total 160 155 315 Total 285 291 286 156	Played 2 4 Rounds Played 4 4 4 2	Score 80.00 77.50 78.75 Avg Score 71.25 72.75 71.50 78.00	Finish T41 T26 T14 CUT	0.00 0.00 \$0.00 \$0.00 Money 22,800.00 45,300.00 90,133.34 0.00	Year 2008 2011 Totals WEEK Year 2007	1st 79 71 LEY,	2nd 80 70 BOO 2nd 69	3rd		Total 159 288 447 Total 282	Rounds Played 2 4 6 Rounds Played 4	Avg Score 79.50 72.00 74.50 Avg Score 70.50	Finish T45	Money (A) 17,732.00 \$17,732.00
Year 2008 2009 Totals WATNI Year 2007 2008 2009 2010 2012 2013	1st 84 77 EY, N 1st 68 68 73 74 73 82	2nd 76 78 ICK 2nd 69 80 71 82 75 77	3rd 73 68 74	4th 75 75 68	Total 160 155 315 Total 285 291 286 156 148 159	Played 2 2 4 Rounds Played 4 4 4 2 2 2 2	80.00 77.50 78.75 Avg Score 71.25 72.75 71.50 78.00 74.00 79.50	Finish T41 T26 T14 CUT CUT CUT	0.00 0.00 \$0.00 \$0.00 Money 22,800.00 45,300.00 90,133.34 0.00 0.00 0.00	Year 2008 2011 Totals WEEK Year 2007 2008 2010	1st 79 71 LEY, 1st 69 76 72	2nd 80 70 BOO 2nd	3rd 75 3rd	72 4th	Total 159 288 447 Total 282 153 148	Rounds Played 2 4 6 Rounds Played	Avg Score 79.50 72.00 74.50 Avg Score 70.50 76.50 74.00	Finish T45 Finish T29 CUT CUT	Money (A) 17,732.00 \$17,732.00 Money 41,700.00 0.00 0.00
Year 2008 2009 Totals WATNI Year 2007 2009 2010 2012 2013 2014 2015	1st 84 77 EY, N 1st 68 68 73 74 73 82 69 71	2nd 76 78 ICK 2nd 69 80 71 82 75 77 71 72	3rd 73 68 74	4th 75 75 68	Total 160 155 315 Total 285 291 286 156 148 159 288 293	Played 2 2 4 Rounds Played 4 4 4 2 2 2	80.00 77.50 78.75 Avg Score 71.25 72.75 71.50 78.00 74.00 79.50 72.00 73.25	Finish T41 T26 T14 CUT CUT CUT T55 T65	0.00 0.00 \$0.00 \$0.00 Money 22,800.00 45,300.00 90,133.34 0.00 0.00 0.00 14,198.00 12,896.00	Year 2008 2011 Totals WEEK Year 2007 2008 2010 2012 2019	1st 79 71 LEY, 1st 69 76	2nd 80 70 BOO 2nd 69 77	3rd 75 3rd	72 4th	Total 159 288 447 Total 282 153 148 82 297	Rounds Played 2 4 6 Rounds Played 4 2 2 1 1	Avg Score 79.50 72.00 74.50 Avg Score 70.50 74.00 82.00 74.25	Finish T45 Finish T29 CUT	Money (A) 17,732.00 \$17,732.00 \$17,732.00 Money 41,700.00 0.00 0.00 0.00 17,927.00
Year 2008 2009 Totals WATNI Year 2007 2008 2009 2010 2012 2013 2014	1st 84 77 EY, N 1st 68 68 73 74 73 82 69	2nd 76 78 ICK 2nd 69 80 71 82 75 77 71	3rd 73 68 74	4th 75 75 68	Total 160 155 315 Total 285 291 286 156 148 159 288 293 286 283 158	Played 2 2 4 4 4 4 4 4 4 4 4 4 2 2 2 2 4 4 4 4 4 2 2 2 2 2 4 4 4 4 4 2 2 2 2 2 4 4 4 4 4 4 2 2 2 2 2 4 4 4 4 4 4 4 4 4 4 2 2 2 2 2 4 4 4 4 4 4 4 4 4 4 4 4 2 2 2 2 2 4	Score 80.00 77.50 78.75 Avg Score 71.25 72.75 71.50 74.00 79.50 72.00 73.25 71.50 70.75 79.00	Finish T41 T26 T14 CUT CUT CUT T55	0.00 0.00 \$0.00 \$0.00 \$0.00 22,800.00 45,300.00 0.01 33.34 0.00 0.00 14,198.00 12,896.00 19,758.00 87,360.00 0.00	VEAVI Year 2008 2011 Totals VEEK Year 2007 2008 2010 2012 2019 Totals	1st 79 71 LEY, 1st 69 76 72 82 74	2nd 80 70 BOO 2nd 69 77 76 71	3rd 75 3rd 72	72 4th 72	Total 159 288 447 Total 282 153 148 82	Rounds Played 2 4 6 Rounds Played 4 2 2 1	Avg Score 79.50 72.00 74.50 Avg Score 70.50 76.50 74.00 82.00	Finish T45 Finish T29 CUT CUT WD	Money (A) 17,732.00 \$17,732.00 \$17,732.00 Money 41,700.00 0.00 0.00 0.00
Year 2008 2009 Totals WATNI Year 2007 2008 2009 2010 2012 2013 2014 2015 2018 2019 2022 Totals	1st 84 77 EY, N 1st 68 68 73 82 69 71 71 74 81	2nd 76 78 ICK 2nd 69 80 71 82 75 77 71 72 69 68 77	3rd 73 68 74 74 77 70 69	4th 75 75 68 74 73 76	Total 160 155 315 Total 285 291 286 156 148 159 288 293 286 283	Played 2 2 4 4 4 4 4 4 4 4 4 4 4 4 4 4 4 4 4	80.00 77.50 78.75 Avg Score 71.25 71.50 78.00 74.00 79.50 72.00 73.25 71.50 70.75	Finish T41 T26 T14 CUT CUT T55 T65 T57 T22	0.06 0.00 \$0.00 \$0.00 Money 22,800.00 45,300.00 0.00 0.00 14,198.00 12,896.00 19,758.00 87,360.00	Year 2008 2011 Totals WEEK Year 2007 2008 2010 2012 2019	1st 79 71 LEY, 1st 69 76 72 82 74	2nd 80 70 BOO 2nd 69 77 76 71 D.A.	3rd 75 3rd 72	72 4th 72	Total 159 288 447 Total 282 153 148 82 297 962	Rounds Played 6 Rounds Played 4 2 2 1 4 13	Avg Score 79.50 72.00 74.50 Avg Score 70.50 76.50 74.00 82.00 74.25 74.00 Avg	Finish T29 CUT CUT WD T71	Money 17,732.00 \$17,732.00 \$17,732.00 Money 41,700.00 0.00 0.00 0.00 17,927.00 \$59,627.00
Year 2008 2009 Totals WATNI Year 2007 2008 2009 2010 2012 2013 2014 2015 2018 2029 Totals WATSO	1st 84 77 1st 84 77 1st 68 87 37 47 73 82 69 71 74 81 1st 74 81	2nd 76 78 ICK 2nd 69 80 71 82 75 77 71 72 69 68 77	3rd 73 68 74 74 77 70 69	4th 75 75 68 74 73 76 72	Total 160 155 315 315 286 156 291 286 148 293 286 283 158 2633	Played 2 2 4 Rounds Played 4 4 4 4 4 2 2 2 3 6 Rounds	Score 80.00 77.50 78.75 Avg Score 71.25 72.75 71.50 78.00 74.00 79.50 71.50 70.75 79.00 73.14 Avg	Finish T41 T26 T14 CUT CUT T55 T65 T57 T22 CUT	0.06 0.00 \$0.00 \$0.00 \$0.00 22,800.00 45,300.00 0.00 0.00 14,198.00 12,896.00 19,758.00 0.00 \$7,360.00 0.00 \$292,445.34	WEAVI Year 2008 2011 Totals WEEK Year 2007 2008 2010 2012 2019 Totals WEIBF Year 1979	1st 79 71 LEY, 1st 69 76 72 82 74 RING, 1st 79	2nd 80 70 BOO 2nd 69 77 76 71 D.A. 2nd 82	3rd 75 3rd 72 79	72 4th 72 73	Total 159 288 447 Total 282 153 148 82 297 962	Rounds Played 2 4 6 Rounds Played 4 2 2 1 4 13	Avg Score 79.50 72.00 74.50 Avg Score 70.50 76.50 74.00 82.00 74.25 74.00 Avg Score 80.50	Finish T29 CUT CUT WD T71	Money (A) 17,732.00 \$17,732.00 \$17,732.00 Money 41,700.00 0.00 0.00 0.00 17,927.00 \$59,627.00
Year 2008 2009 Totals WATNI Year 2007 2008 2009 2010 2012 2013 2014 2015 2018 2019 2022 Totals WATSO Year 2006	1st 84 77 1st 68 68 73 74 73 82 69 71 74 81 1st 72	2nd 76 78 ICK 2nd 69 80 71 82 75 77 71 72 69 68 77	3rd 73 68 74 74 77 70 69	4th 75 75 68 74 73 76 72	Total 160 155 315 315 291 286 283 158 2633 Total 290 288 2633	Played 2 2 4 4 8 Rounds Played 4 4 4 4 4 4 4 4 4 4 2 2 3 36	Score 80.00 77.50 78.75 Avg Score 71.25 72.75 71.50 78.00 74.00 73.25 71.50 70.75 79.00 73.14 Avg Score 72.50	Finish T22 CUT Finish T34 Finish T34	0.06 0.00 \$0.00 \$0.00 \$0.00 22,800.00 45,300.00 0.00 0.00 14,198.00 12,896.00 19,758.00 0.00 \$7,360.00 0.00 \$7,360.00 \$7,363.0	WEAVI Year 2008 2011 Totals WEEK Year 2007 2008 2010 2012 2019 Totals WEIBF	1st 79 71 LEY, 1st 69 76 72 82 74 RING,	2nd 80 70 BOO 2nd 69 77 76 71 D.A.	3rd 75 3rd 72	72 4th 72	Total 159 288 447 Total 282 153 148 82 297 962 Total 161	Rounds Played 6 Rounds Played 4 2 2 1 4 13 Rounds Played 2	Avg Score 79.50 72.00 74.50 Avg Score 70.50 74.00 82.00 74.25 74.00 Avg Score	Finish T29 CUT CUT WD T71	Money 17,732.00 \$17,732.00 \$17,732.00 Money 41,700.00 0.00 0.00 17,927.00 \$59,627.00
Year 2008 2009 Totals WATNI Year 2007 2008 2010 2012 2013 2014 2015 2019 2022 Totals WATSO Year 2006 2007 2008 2010 2010 2010 2010 2010 2010 2010	1st 84 77 EY, N 1st 68 68 73 74 73 82 69 71 71 74 81	2nd 76 78 ICK 2nd 69 80 71 82 75 77 71 72 69 68 77 SUBB. 2nd 70 68 84 71	3rd 3rd 73 68 74 74 77 70 69 A 3rd 77 73 70	4th 75 75 68 74 73 76 72	Total 1600 1555 315 291 2866 1566 1488 2933 158 2633 158 2633 156 287 2881 1566 287 2881 1566 287 2881 1566 287 287 2881 1566 287 287 287 287 287 287 287 287 287 287	Played 2 2 4 4 4 4 4 4 4 2 3 3 6 Rounds Played 4 4 4 4 4 4 4 4 4 4 4 4 4 4 4 4 4 4 4	Score 80.00 77.50 78.75 8.75 8.75 8.75 71.25 72.75 71.25 71.20 74.00 73.25 71.50 72.00 73.14 8.00 73.14 8.00 70.75 79.00 73.14 71.75 78.00 70.75 79.10 71.75 71.75 71.75 71.75 71.75 71.75 71.75 71.75 71.75 71.75 71.75	Finish T41 T26 CUT CUT T55 T65 T57 T22 CUT Finish T34 T23 CUT T23 CUT T23 CUT T23 CUT T23	0.06 0.00 \$0.00 \$0.00 \$0.00 \$22,800.00 45,300.00 0.00 0.00 14,198.00 12,896.00 19,758.00 0.00 \$7,360.00 0.00 \$3,360.00 \$3,312.5 51,900.00 0.00	WEAVI Year 2008 2011 Totals WEEK Year 2007 2008 2010 2012 2019 Totals WEIBF Year 1979 1980 1981 1982 1984	1st 79 71 LEY, 1st 69 76 72 82 74 RING, 1st 79 72 68 76 75 72	2nd 80 70 BOO 2nd 69 77 76 71 D.A. 2nd 82 75 75 72 75 74	3rd 75 3rd 72 79 3rd 70 70 73 71 73	72 4th 72 73 4th 76 79 70 78 72	Total 159 288 447 Total 282 153 148 82 297 962 Total 293 292 291 299 299 291	Rounds Played 6 Rounds Played 4 2 2 1 4 13 Rounds Played 4 4 4 4 4 4 4	Avg Score 79.50 72.00 Avg Score 70.50 74.00 82.00 74.00 Avg Score 80.50 74.00 Avg Score 73.25 73.00 72.75 72.75 72.75	Finish T29 CUT T71 WD T71 Finish T47 T47 T47 T47 T18 T40 T60 T18	Money (A) 17,732.00 \$17,732.00 \$17,732.00 \$17,732.00 0.00 0.00 0.00 17,927.00 \$59,627.00 Money 0.00 1,680.00 4,410.00 2,000.00 1,590.00
Year 2008 2009 Totals WATNI Year 2007 2008 2010 2012 2013 2014 2015 2019 2022 Totals WATSO Year 2006 2007 2008 2010 2010 2010 2010 2010 2010 2010	1st 84 77 EY, N 1st 68 68 73 74 71 71 74 81 DN, E 1st 72 66 72 71 69 75	2nd 76 78 80 71 80 71 82 75 77 71 72 69 68 77 80 80 77 81 82 75 77 71 72 69 68 77	3rd 73 68 74 74 77 70 69 3rd 77 70 70 77 70 70 77 70 70 77 70 70 70	4th 75 75 68 74 73 76 72	Total 1600 281 155 315 315 315 315 315 315 315 315 31	Played 2 2 4 4 4 4 4 2 2 3 3 6 Rounds Played 4 4 4 4 2 2 3 4 4 4 4 4 4 4 4 4 4 4 4 4	Score 71.25 72.75 78.00 79.50 78.00 79.50 78.00 79.50 78.00 79.50 72.00 79.50 72.00 79.50 72.00 79.50 72.50 70.75 71.50 70.75 71.50 70.75 71.50 70.75 71.50 70.75 71.75 71.75 71.75 71.75 71.75 71.75 71.75 71.75	Finish T41 T55 T65 T65 T72 CUT	0.06 0.00 \$0.00 \$0.00 \$0.00 \$22,800.00 45,300.00 0.00 0.00 14,198.00 12,896.00 19,758.00 0.00 \$7,360.00 0.00 \$7,360.00 \$7,360.00 \$7,58.00 0.00 0.00 0.00 0.00 0.00 0.00 0.00	WEAVI Year 2008 2011 Totals WEEK Year 2007 2008 2010 2012 2019 Totals WEIBF Year 1979 1980 1981 1982 1984 1985 1986	1st 79 71 LEY, 1st 69 76 72 82 74 RING, 1st 79 72 68 76 75 72 72 77 71	2nd 80 70 BOO 2nd 69 77 76 71 D.A. 2nd 82 75 75 72 75 74 71 69	3rd 75 3rd 72 79 3rd 70 70 73 71 73 75 75 73	72 4th 72 73 4th 76 79 70 78 72 68 67	Total 159 288 447 Total 282 153 148 82 297 962 Total 161 293 292 291 299 291 286 280	Rounds Played 4 6 6 Rounds Played 4 2 2 2 1 4 4 13 Rounds Played 4 4 4 4 4 4 4 4 4 4 4 4 4 4 4 4 4 4 4	Avg Score 70.50 74.50 Avg Score 70.50 74.00 82.00 74.25 74.00 Avg Score 73.25 74.00 74.75 72.75 71.70 70.00	Finish T29 CUT T47 WD T71 Finish T48 T48 T48 T48 T48 T48 T49 T60 T18 T39 T17	Money 17,732.00 \$17,732.00 \$17,732.00 \$17,732.00 41,700.00 0.00 0.00 17,927.00 \$59,627.00 Money 0.00 1,680.00 4,410.00 2,000.00 1,590.00 7,390.00 2,668.00 12,222.50
Year 2008 2008 2007 Totals WATNI Year 2007 2008 2010 2012 2013 2014 2015 2018 2019 2022 Totals WATSO Year 2006 2007 2008 2010 2021 2011 2012 2011 2012 2011 2012 2011 2012 2011 2012 2011 2012 2013	1st 84 77 1st 84 77 1st 68 68 73 74 73 82 69 71 74 81 20 76 76 77 75 75 75 77	2nd 76 78 ICK 2nd 69 80 71 182 75 77 71 72 69 68 77 71 72 69 68 84 71 73 69 74 67 67 67	3rd 3rd 73 68 74 74 77 70 69 A 3rd 77 70 70 71 73 70 74 71 75	4th 75 75 68 74 71 74 75 70 72 75	Total 1600 1555 315 315 315 315 315 315 315 315 31	Played 2 2 4 4 4 4 4 4 4 2 2 3 36 6 6 6 7 1 8 6 7 1 8	Score 87.255 Avg Score 71.255 72.75 78.00 79.50 72.00 79.50 73.25 71.50 79.50 73.25 71.50 79.50 73.25 71.50 71.50 71.50 71.50 72.00	Finish T34 T22 CUT Finish T34 T22 CUT T23 T33 T42 CUT T29 T29 T34 T29 T37 T29 T37 T29 T37 T29	0.00 0.00 \$0.00 \$0.00 \$0.00 \$2.800.00 45,300.00 90,133.34 0.00 0.00 12,896.00 19,758.00 87,360.00 0.00 \$292,445.34 \$\$ \$\$ \$\$ \$\$ \$\$ \$\$ \$\$ \$\$ \$\$ \$\$ \$\$ \$\$ \$\$	WEAVI Year 2008 2011 Totals WEEK Year 2007 2008 2010 2012 2019 Totals WEIBF 1980 1981 1982 1984 1985 1986 1987 1989	1st 79 71 LEY, 1st 69 76 72 82 74 RING, 79 72 68 76 75 72 72 71 70 73	2nd 80 70 BOO 2nd 69 77 76 71 D.A. 2nd 82 75 75 75 72 75 74 71 69 75 75 75 75 75 75 75 75 75 75 76 77 76 77 76 77 76 77 77 77 77 77 77	3rd 75 3rd 72 79 3rd 70 70 73 71 73 75	72 4th 72 73 4th 76 79 70 78 72 68	Total 159 288 447 Total 282 153 148 82 297 962 Total 161 293 292 291 286 280 288 288 286 296	Rounds Played 6 6 Rounds Played 4 2 2 2 1 1 4 4 13 Rounds Played 4 4 4 4 4 4 4 4 4 4 4 4 4 4 4 4 4 4 4	Avg Score 79.50 72.00 74.50 82.00 74.50 76.50 76.50 74.00 74.25 74.00 82.00 72.05 76.70.50 70.70.70 70	Finish CUT T45 Finish T29 CUT WD T71 Finish CUT T47 T18 T40 T60 T18 T39 T17 T22 T55	Money 17,732.00 \$17,732.00 \$17,732.00 \$17,732.00 0.00 0.00 0.00 17,927.00 \$59,627.00 Money 0.00 1,680.00 4,410.00 2,000.00 1,590.00 7,390.00 2,688.00 12,222.50 8,978.34
Year 2008 2009 Totals WATNI Year 2007 2008 2010 2012 2013 2014 2015 2018 2019 2022 Totals WATSO Year 2007 2008 2010 2011 2011 2011 2011 2011 2011	1st 84 77 1st 84 77 1st 68 68 68 73 382 29 71 74 81 2DN, B 1st 72 666 72 71 666 72 75 75 71 666 72	2nd 76 78 ICK 2nd 69 80 71 182 75 77 71 72 69 86 77 2ud 68 84 77 2ud 68 84 77 3ud 70 68 84 71 73 69 74	3rd 3rd 73 68 74 74 77 70 69 A 3rd 77 73 70 74 77 73 73 74 77 70 71 73 73 73 73 73 73 73 73 73 73	4th 75 75 68 74 73 76 72 75 70 72 75 72 72 75 72 72	Total 1600 1555 315 315 315 2866 297 2886 293 2886 283 283 283 286 287 286 287 286 287 149 149	Played 2 2 4 4 4 4 4 2 2 3 36 Rounds Played 4 4 4 4 2 2 4 4 4 4 4 2 4 4 4 4 4 4 4	Score 71.25 72.75 74.50 73.14 Avg Score 71.50 70.25 78.00 71.75 71	Finish T23 CUT Finish T41 Finish T55 T65 T65 T67 T22 CUT Finish T23 CUT CUT CUT CUT CUT CUT CUT CU	0.00 0.00 \$0.00 \$0.00 \$0.00 \$0.00 45,300.00 90,133.34 0.00 0.00 14,198.00 12,896.00 19,758.00 87,360.00 \$3,331.25 51,900.00 \$292,445.34 Money 30,331.25 51,900.00 0.00 0.00 55,200.00 0.00 0.00 40,300.00 40,300.00 41,600.00 41,600.00 17,765.00	WEAVI Year 2008 2011 Totals WEEK Year 2007 2010 2012 2019 Totals WEIBF 1979 1980 1981 1982 1984 1985 1986 1987 1988 1989 1990 1991	1st 79 71 LEY, 1st 69 76 72 82 74 RING, 79 72 68 87 76 75 72 72 72 71 70 73 84 72	2nd 80 70 80 70 2nd 69 77 76 71 D.A. 2nd 82 75 75 75 74 71 69 97 75 75 75 76 77 75 76 77 75 75 75 75 75 75 75 75 75 75 75 75	3rd 75 3rd 72 79 3rd 70 73 71 73 75 73 71 75	72 4th 72 73 4th 76 79 70 78 72 68 67 72 75 74	Total 159 288 447 Total 2822 153 148 82 297 962 Total 1611 293 292 2911 286 280 288 296 160 288	Rounds Played 4 4 2 2 1 1 1 4 13 Rounds Played 4 4 4 4 4 4 4 4 4 4 4 4 4 4 4 4 4 4 4	Avg Score 70.50 74.00 82.00 74.25 74.00 82.00 72.75 74.75 74.25 74.00 80.00 72.75 74.76 80.00 80.00 72.70 72.00 72.00 72.00 72.00 80	Finish CUT T45 Finish T29 CUT WD T71 Finish CUT T47 T18 T18 T39 T17 T18 T39 T17 T22 T55 CUT T68	Money (A) 17,732.00 \$17,732.00 \$17,732.00 .000 .000 .000 17,927.00 \$59,627.00 Money 0.00 1,680.00 4,410.00 2,000.00 1,590.00 7,390.00 2,668.00 12,222.50 .000 2,626.00
Year 2008 2009 Totals WATNI Year 2007 2008 2010 2012 2013 2014 2015 2018 WATSO WATSO Year 2006 2007 2000 2010 2011 2012 2013 2014 2015 2018 2019 2010 2011 2012 2013 2014 2016 2016 2016 2017 2018 2019 2010 2011 2012 2013 2014 2016	1st 84 77 EY, N 1st 68 68 68 73 74 74 81 DN, B 1st 72 66 67 72 71 69 75 75 75 76 66	2nd 76 78 ICK 2nd 69 80 071 82 755 777 711 722 69 68 777 EUBB 2nd 70 68 844 73 69 67 69 70 70	3rd 3rd 73 68 74 74 77 70 69 A 3rd 74 77 70 74 71 75 69 74 71 75 79 74 71	4th 75 75 75 68 74 4th 71 74 75 70 72 75 72	Total 1600 155 315 315 315 315 315 315 315 315 315	Played 4 4 4 4 4 4 4 4 4 4 4 4 4 4 4 4 4 4 4	Score 80.00 77.50 78.75 Avg Score 71.25 71.25 71.27 71.25 72.76 70.73.25 80.00 73.24 Avg Score 72.50 70.75 70.75 70.25 7	Finish T41 T26 T14 CUT CUT T55 T65 T57 T22 CUT Finish T34 T23 CUT T23 T42 CUT T23 T42 CUT T29 T65	0.06 0.00 \$0.00 \$0.00 \$0.00 \$22,800.00 45,300.00 0.00 0.00 14,198.00 19,758.00 0.00 \$7,360.00 0.00 \$7,360.00 0.00 \$292,445.34 \$\$0.00 0.00 \$292,445.34	WEAVI Year 2008 2011 Totals WEEK Year 2007 2008 2010 2012 2019 Totals WEIBF Year 1979 1980 1981 1982 1985 1986 1987 1988 1989	1st 79 71 LEY, 1st 69 76 72 82 74 RING, 79 72 68 75 72 71 70 73 84 84	2nd 80 70 BOO 2nd 69 77 76 71 D.A. 2nd 82 75 75 75 74 71 69 75 73 76	3rd 75 3rd 72 79 3rd 70 70 73 71 73 75 73 71 75	72 4th 72 73 4th 76 79 70 78 72 68 67 72 75	Total 159 288 447 Total 282 153 3148 82 297 962 Total 161 293 292 291 299 291 288 296 280 288 296 160	Rounds Played 4 2 2 1 1 4 13 Rounds Played 4 4 4 4 4 4 4 4 4 4 4 4 2 2 8 1 1 1 1 1 1 1 1 1 1 1 1 1 1 1 1 1	Avg Score 79.50 Avg Score 70.50 74.50 82.00 74.25 74.00 Avg Score 80.50 74.25 73.00 72.75 71.50 72.75 71.50 72.00 74.00 80.00 80.00	Finish CUT T45 Finish T29 CUT T71 WD T71 Finish T47 T18 T40 T18 T39 T17 T22 T55 CUT	Money (A) 17,732.00 \$17,732.00 \$17,732.00 \$17,732.00 Money 41,700.00 0.00 0.00 0.00 0.00 17,927.00 \$59,627.00 Money 0.00 1,680.00 1,680.00 1,590.00 7,390.00 2,668.00 12,222.50 8,978.34 3,740.00 0.00

WEIR,	MIKE									WIEB	E, MA	RK							
Year 1999 2000 2001 2002 2003 2005 2006 2007 2008 2009	1st 73 74 72 74 72 76 71 74 71 69	72 65 69 68 70 75 71 75 72 69	3rd 74 68 71 72 71 74 68 75	4th 66 69 75 70 65 76 71 71	Total 285 276 287 284 278 151 292 149 282 284	4 4 4 2 4 2 4 4	71.25 69.00 71.75 71.00 69.50 75.50 73.00 74.50 70.50 71.00	T24 4 T30 T32 3 CUT T42 CUT T2 T10	Money 20,181.43 148,800.00 24,365.71 22,860.00 340,000.00 0.00 20,700.00 0.00 396,000.00 150,000.00	Year 1986 1987 1988 1989 1990 1991 1993 1996 1998 Totals	1st 75 74 75 71 79 75 69 78 72	2nd 71 74 71 75 70 75 71 73 70	3rd 69 70 75 72 73 68	69 72 68 71 72	Total 284 148 288 289 221 150 284 151 282 2097	Rounds Played 4 2 4 4 3 2 4 2 4 2 9	Avg Score 71.00 74.00 72.00 72.25 73.67 75.00 71.00 75.50 70.50 72.31	Finish T26 CUT T22 T21 T13 CUT T25 CUT T23	Money 4,666.67 0.00 8,978.33 11,680.00 19,333.34 0.00 10,920.00 0.00 19,580.00 \$75,158.34
2010 2011 2012 2013 2014	77 76 83 75 73	75 82 81 72 72	75	71	152 158 164 293 145	2 2 4	76.00 79.00 82.00 73.25 72.50	CUT CUT CUT T53 CUT	0.00 0.00 0.00 14,353.00 0.00	Year 2020 Totals	1st 75	-			Total 151 151	Rounds Played 2 2	Avg Score 75.50 75.50	Finish CUT	Money 0.00 \$0.00
Totals					3480		72.50		1,137,260.14	WILKI	NSON	I, TIM	l			Rounds	Δνα		
WEISK	OPF,	TOM				Rounds	Avg			Year 2008	1st 72	2nd 75	3rd 75	4th 74	Total 296	Played 4		Finish T53	
Year 1976	1st 77	2nd 74	3rd 70	72	293		73.25	Finish T10	Money 4,800.00	Totals	TT D	A NINI'	v		296	4			\$13,824.00
1977 1978 1979 1980 1981 1982 1983 1986	71 72 76 69 71 80 70	71 77 73 71 73 79 78	73 74 74 71 71 74	82 72 74 72 75	297 295 297 283 290 80 288 158	4 4 1 4 2	74.25 73.75 74.25 70.75 72.50 80.00 72.00 79.00	T40 T24 T16 T4 T14 WD T17 CUT	980.00 1,969.84 4,350.00 13,200.00 6,475.00 0.00 5,060.00 0.00	Year 2019 2020 2021 2022 2023 Totals	1st 69 74 75 76 69		3rd 72 70 69	4th 74 82 73	Total 284 292 288 152 295 1311	2 4	71.00 73.00 72.00 76.00 73.75	Finish T27 T32 T26 CUT T54	Money 63,245.00 51,925.00 67,890.00 0.00 47,200.00 \$230,260.00
1990 1992	80 77	76 72	76		232 149 2662	2	77.33 74.50 73.94	T68 CUT	2,010.00 0.00	WILLI	AMSC	N, J	ΔY						
Totals WENT\	NOR'	TH, K	EVI	N					\$38,844.84	Year 2003	1 st 73	2nd 73	3rd 70	4th 74	Total 290	Rounds Played 4	72.50	Finish T27	37,750.00
Year 2000	1st 78	2nd 74	3rd	4th			Avg Score 76.00	Finish CUT	Money 0.00	Totals WILLI	AMSC	N D	FTFE	,	290	4			\$37,750.00
Totals					152		76.00		\$0.00	Year	1st	-			Total	Rounds Played	Avg Score	Finish	Money
WEREI Year	NSKI. 1st			4th		Rounds	Avg	Finish	Money	2013 Totals	81	77			158 158		79.00	CUT	(A) \$0.00
2021 Totals	73	78	Siu	401	151 151		75.50 75.50	CUT	0.00 \$0.00	WILLI	S, GA					Rounds	Avg		
WEST	NER,	WAY	NE			Rounds	Avg			2001	1st 72	70	3rd 73	75	290		72.50	Finish T43	14,350.00
Year 1990 1996	1 st 83 68	2nd 82 70	3rd 71	4th 78	165 287	Played 2 4	Score 82.50 71.75	Finish CUT T30	0.00 10,240.00	2002 Totals WILS	73 DN, C I	69 HRIS	73	79	294 584	4 8	73.50 73.00	70	9,000.00 \$23,350.00
Totals WEST\	MOO	n 1 =	_		452	6	75.33		\$10,240.00	Year	1st		3rd	4th	Total	Rounds Played		Finish	Money 0.00
Year 2003	1st 72	2nd		4th 76		Rounds Played	Avg Score 72.75	Finish T29	Money 32,500.00	2009 2010 Totals	79 78	77 79			156 157 313	2	78.00 78.50 78.25	CUT	0.00 0.00 \$0.00
2013 Totals	76				76 367	1 5	72.75 76.00 73.40	WD	0.00 \$32,500.00	WILSO	ON, DI	EAN				Rounds	Avg		
WETTE	RICI	l, BR	ETT			Rounds	Avg			2006	1st 80	2nd 73	3rd	4th	153	Played 2	76.50	Finish CUT	0.00
Year 2002	1st 78	2nd 71	3rd		149	Played 2	Score 74.50	Finish CUT	Money 0.00	2008 Totals	78	72	83	74	307 460	4 6	76.75 76.67	T73	11,580.00 \$11,580.00
2006 2007 2008	69 77 76	69 76 73	73 81	67 75	278 153 305	2	69.50 76.50 76.25	T2 CUT T69	506,000.00 0.00 12,000.00	WILSO			2 md	14h	Total	Rounds Played	Avg	Finish	Monov
2010 2011	71 70	74 71	77 70	74 70	296 281	4 4	74.00 70.25	70 T13	12,000.00 112,840.00	Year 1996 Totals	1 st 74	2nd 71	74	71	290 290	- 4	72.50 72.50	T49	
Totals WHEA	TCRC	FT S	TFV	/F	1462	20	73.10		\$642,840.00	WILSO	ON, M	ARK				Rounds	Δνα		
Year 2015 Totals		2nd 73					Avg Score 72.00 72.00	Finish CUT	Money 0.00 \$0.00	Year 2007 2008 2009	1st 71 73 68	2nd 75 74 70	3rd 68 74 69	4th 75 71 73	Total 289 292 280	Played 4 4	Avg Score 72.25 73.00 70.00	Finish T59 T30 T3	Money 13,200.00 34,133.33 348,000.00
WI, CH	ARLI	E								2010 2011	75 70	79 73	66	71	154 280	2 4	77.00 70.00	CUT T7	0.00 174,116.66
Year 2011 2012 2013 Totals	1st 73 71 67	2nd 72 75 74	3rd 73 75 77	4th 74 74 78	Total 292 295 296 883	4	Avg Score 73.00 73.75 74.00 73.58	Finish T63 T52 T65	Money 12,896.00 14,539.00 12,896.00 \$40,331.00	2012 2013 2014 Totals	70 74 69	76 75 74	78 74	75 76	299 149 293 2036	4 2 4 28	74.75 74.50 73.25 72.71	T66 CUT T72	12,834.00 0.00 12,090.00 \$594,373.99

WISE,	AAR	ON								WOOD	WAR	D, JII	M						
Year 2018	1st 75	2nd 71	3rd	4th		Rounds Played 2	Avg Score 73.00	Finish CUT	Money 0.00	Year 1992	1st 71	2nd 69	3rd 70	4th 71		Rounds Played 4	Avg Score 70.25	Finish T26	Money 8,847.22
2019 2021	74 72	72 70	70	71	146 283	2 4	73.00 70.75	CUT T9	0.00 262,725.00	Totals			10		281	4	70.25	120	\$8,847.22
2022 Totals	70	69	69	71	279 854	4 12	69.75 71.17	2 \$	1,308,000.00 1,570,725.00	WOOS Year	NAM 1st	, IAN 2nd	3rd	4th	Total	Rounds Played	Avg Score	Finish	Money
WITTE	NBE	RG, C	ASE	Υ		Rounds	Avg			1987 Totals	71	69	73	73	286 286	4	71.50 71.50	T39	3,980.00 \$3,980.00
Year 2013	1st 76	2nd 75	3rd	4th	151	Played 2 2	75.50	Finish CUT	0.00	WREN	N, RC	BER	T			Doundo	Ava		
Totals WOLC	отт.	вов			151	2	75.50		\$0.00	Year 1988	1st 74	2nd 74	3rd 72	4th 72	Total 292	Rounds Played 4	Score 73.00	Finish T41	Money 3,837.15
Year	1st	2nd				Rounds Played		Finish	Money	1989 1990	76 83	74 81	69	78	297 164	4 2	74.25 82.00	T59 CUT	3,680.00 0.00
1991 Totals	76	72	70	74	292 292		73.00 73.00	T58	2,652.00 \$2,652.00	1991 Totals	74	71	73	74	292 1045	4 14	73.00 74.64	T58	2,652.00 \$10,169.15
WOLF	F, MA					Rounds	Avg			WU, BI						Rounds	Avg		
Year 2020 2022	1st 77 75	2nd 68 73	3rd 70	4th 76	Total 291 148	Played 4 2	72.75 74.00	Finish T22 CUT	Money 78,120.00 0.00	Year 2022	1st 71 74	2nd 69 77	3rd 80	4th 80	Total 300 151	Played 4 2	75.00	Finish 69 CUT	Money 24,840.00
Totals					439	6	73.17	CUI	\$78,120.00	2023 Totals					451	6	75.50 75.17	CUI	0.00 \$24,840.00
WOLS						Rounds	Avg	.		WYNN,						Rounds	Avg	.	
Year 1992 Totals	1st 79	2nd 77	3rd	4th	Total 156 156	Played 2 2	78.00	Finish CUT	Money (A) \$0.00	Year 1976 1977	73 76	2nd 72 75	3rd 75 69	4th 79 73	299 293	Played 4 4	74.75 73.25	Finish T26 T17	Money 1,450.00 3,036.50
WONG	, EUC	SENE			100	-	10.00		ψο.οο	1978 Totals	76	70	75	77	298 890	4 12	74.50 74.17	T40	993.33 \$5,479.83
Year	1st		3rd	4th	Total	Rounds Played		Finish	Money	XIONG	, NO	RMAI	N			Davida	A		
2011 Totals	80	72			152 152		76.00 76.00	CUT	\$0.00	Year 2019	1st 72	2nd 73	3rd 76	4th 72	Total 293	Rounds Played 4	Score 73.25	Finish T68	Money 18,382.00
WOOD						Rounds	Avg			Totals					293	4	73.25		\$18,382.00
Year 1984 1985	72 73	2nd 75 70	3rd 73 73	4th 70 75	290 291	Played 4 4	72.50 72.75	Finish T22 T18	Money 5,140.67 7,390.00	YABE, Year	AKIH 1st	A 2nd	2rd	4th	Total	Rounds Played	Avg Score	Finish	Money
1986 1987	75 73	71 67	72 69	77 75	295 284	4	73.75 71.00	T72 T30	1,500.00 5,769.00	1983 Totals	77	75	Jiu	401	152 152	2	76.00 76.00	CUT	0.00 \$0.00
1990 1997	84 72	79 78			163 150 1473	2 2 20	81.50 75.00 73.65	CUT	0.00 0.00 \$19,799.67	YAMAI	иото), YO	SHIT	AKA		Rounds	Avg		
Totals WOOE	LANI	D, GA	RY		1473	20	13.03		\$15,155.01	Year 1979	1 st 82	2nd 76	3rd	4th	158	Played 2	Score 79.00	Finish CUT	Money 0.00
Year	1st	2nd	3rd	4th		Rounds Played	Avg Score	Finish	Money	Totals YANG,	GUN	N			158	2	79.00		0.00
2011 2012 2013	72 77 70	69 79 73	69 70	68 73	278 156 286	4 2 4	69.50 78.00 71.50	6 CUT T16	223,200.00 0.00 93,000	Year	1st	2nd	3rd	4th	Total	Rounds Played	Avg Score	Finish	Money
2014 2015	71 76	68 69	75	75	289 145	4 2	72.25 72.50	T57 CUT	13,764.00 0.00	2015 Totals	72	82			154 154	2 2	77.00 77.00	CUT	\$0.00
2016 2017 2018	68 72 69	65 73 68	69 72 75	73 74 67	275 291 279	4 4 4	68.75 72.75 69.75	T4 T49 T23	334,687.50 21,982.00 76,985.00	YANG,	YON	G-EU	IN "Y	′.Ε."		Rounds	Avg		
2019 2020	69 68	71 70	74 76	75 77	289 291	4	72.25 72.75	T52 T22	21,221.20 78,120.00	Year 2007	1st 74	2nd 76	3rd	4th	150	Played 2	Score 75.00	Finish	Money 0.00
2021 2022 2023	75 73 75	73 76 68	71	75	148 149 289	2 2 4	74.00 74.50 72.25	CUT CUT T24	0.00 0.00 163,000.00	2008 2009 2010	77 73 70	76 72 74	74 67	72 73	153 291 284	2 4 4	76.50 72.75 71.00	CUT T41 T23	0.00 22,800.00 53,400.00
Totals			/ 1	13	3165	44	71.93		1,025,959.70	2014 Totals	78	67	O1	10	145 1023	2 14	72.50 73.07	CUT	0.00 \$76,200.00
WOOD	•					Rounds	Avg	.		YATES	, DAI	YNN				Doundo	Ava		
Year 1997 1998	72 70	75 74	74 71	4th 73	221 288	Played 3 4	73.67 72.00	Finish T67 T51	Money 3,800.00 5,148.00	Year 1989	1 st 80	2nd 78	3rd	4th	Total 158	Rounds Played 2	Score 79.00	Finish CUT	Money (A)
1999 2000	68 71	66 63	70 65	69 70	273 269	4	68.25 67.25	1 1	459,000.00 558,000.00	Totals					158	2	79.00		\$0.00
2001 2002 2003	68 74 67	69 70 71	68 72 76	66 66 65	271 282 279	4 4 4	67.75 70.50 69.75	1 T22 T4	738,000.00 43,200.00 220,000.00	YOKO	1st	ANAIV 2nd		4th		Rounds Played	Avg	Finish	Money
2004 2005	72 69	68 68	67 71	69 68	276 276	4 4	69.00 69.00	3 T3	357,000.00 286,000.00	1999 2001	73 73	70 80	67	71	281 153	4 2	70.25 76.50	T7 CUT	Money 76,818.75 0.00
2007 2009	70 69	72 74	70 68	67 65	279 276	4 4 4	69.75 69.00	T15 1	93,000.00 1,080,000.00	2002 Totals	77	75			152 586	2 8	76.00 73.25	CUT	0.00 \$76,818.75
2010 2012 2013	72 70 71	69 69 74	69 73 79	72 67 72	282 279 296	4 4 4	70.50 69.75 74.00	T19 1 T65	75,300.00 1,116,000.00 12,896.00	YOUNG	G, CA					Rounds	Avg		
2015 2018	73 72	70 67	85 68	74 72	302 279	4	75.50 69.75	71 T23	12,276.00 76,985.00	Year 2022 2023	1st 67 74	2nd 71 75	3rd 73	4th 84	Total 295 149	Played 4	73.75 74.25	Finish T60 CUT	Money 26,640.00 0.00
2019 2020	70 71	72 76	70 71	67 76	279 294 5001	4 4 71	69.75 73.50 70.44	T9 T40 \$	236,600.00 37,665.00 5,410,870.00	Totals	14	75			149 444		74.25 74.00	CUI	\$26,640.00
Totals									., -,	1									

ZALAT	ORIS	, WIL	.L			Rounds	Avg		
Year 2018 2022 Totals	1st 75 68	2nd 73 73	3rd 71	4th 70		Played 2 4 6	Score 74.00 70.50 71.67	Finish CUT T5	Money 0.00 411,600.00 411,600.00
ZARLE	Y, KE	ERMI'	Т						
Year 1976 1979 1980 Totals	1st 80 80 77	2nd 77 81 69	3rd 70 73			Rounds Played 4 2 4 10	Avg Score 75.75 80.50 72.50 75.40	Finish T47 CUT T29	Money 535.00 0.00 1,964.17 \$2,499.17
ZENDE	R, B	OB							
Year 1978 1979 Totals	1st 74 76	2nd 72 79	3rd 71 74	4th 79 75	Total 296 304 600	Rounds Played 4 4 8	Avg Score 74.00 76.00 75.00	Finish T30 T47	Money 1,517.83 1,151.43 \$2,669.26
ZHANG	3, LIA	N-W	ΕI			D d.			
Year 2004 Totals	1st 77	2nd 77	3rd	4th	Total 154 154	Rounds Played 2 2	Avg Score 77.00 77.00	Finish CUT	Money 0.00 \$0.00
ZHANG	S, XIN	IJUN				Doundo	Ava		
Year 2020 2021 Totals	1st 72 73	2nd 73 68	3rd 70 75	4th 73 72		Rounds Played 4 4 8	Avg Score 72.00 72.00 72.00	Finish T10 T26	Money 234,825.00 67,890.00 \$302,715.00
ZOELL	ER, F	UZZ	Y			Rounds	Avg		
Year 1977 1978 1979 1980 1981 1982 1983 1984 1985 1986 1987 1990 1991 1992 1993 1994 1995 1996 1997 1998 1999 1991 1995 1996 1997 1998 1990 1991 1995 1996 1997 1998 1998	72 71 79 74 73 76 72 71 78 72 69 74 71 76 70 71 78 73 73 75 78	69 73 67 69 69 75 72 75 70	3rd 78 73 71 80 72 66 70 69 69 72 75 69 73 75 70 73 82	71 70 72 77 71 73 73 73 71 76 72 70 69 68 73 71 74		Played 4 4 4 4 4 4 4 4 4 4 4 4 4 4 4 4 4 4 4	Score 72.00 71.75 74.00 75.75 72.00 71.75 72.00 71.75 72.00 71.75 72.00 70.75 75.00 70.75 75.00 70.25 74.50 71.25 75.00 74.00 72.53	Finish T5 3 112 172 177 116 1716 1717 1716 1717 1716 1717 1719 2 CUT 1715 1716 CUT 1715 1716 CUT 1716 CUT 1716 CUT 1717 1717 1717 1717 1717 1717 1717 17	Money 8,661.50 17,750.00 6,075.00 1,501.67 10,185.00 5,075.00 5,075.00 5,060.00 0.00 12,283.33 96,000.00 20,400.00 48,847.23 22,400.00 4,080.00 43,200.00 3,971.00 0.00 4,450.00 4,450.00 0.00 4,450.00 4,450.00 0.00 \$276,058.07
ZOKOL	•			441		Rounds	Avg	Finial	Manay
Year 1988 1992 1993 Totals	73 73 78	2nd 75 75 74	3rd 78	4th 75	301 148 152 601	Played 4 2 2 8	75.25 74.00 76.00 75.13	Finish T70 CUT CUT	Money 2,500.00 0.00 0.00 \$ 2,500.00

Media Information

Please direct all media requests and correspondence to Tom Sprouse, Director of Communications, the Memorial Tournament, 5760 Memorial Dr., Dublin, OH 43017. The Tournament fax number is (614) 889-6026. The Tournament office telephone number is (614) 889-6700.

Media

Requests will only be honored from accredited media outlets. Credential Requests may be completed by visiting www. pgatourmedia.com. Space in the Media Center is always a primary consideration when granting requests for credentials. Therefore, no Media Center credentials will be available for non-working members of an organization.

Media Center

The Media Center is located on the ground floor level of the Memorial Tournament Pavilion. The entrance to the Media Center is located on the service road side of the Pavilion.

The Media Center Registration Desk will be open beginning at 7 a.m. Monday, June 3, 2024. The Registration Desk, located just inside the doors of the Media Center, is headquarters for all media information and credential pickup.

Photojournalism Room

The Memorial Tournament Photojournalism Room is located on the main floor of the Memorial Tournament Pavilion, adjacent to the Media Center. Access to the Photojournalism Room will be granted through the main Media Center Registration Desk. The room has been designed to cater to the needs of today's photojournalist with access to wireless networking for internet/e-mail access, PGA TOUR scoring terminals, lockers and seating available upon request. Note: Seating in the Photojournalism Room is limited and will be assigned on a first come, first serve basis.

Inside/Outside the Ropes Access

Inside/outside the ropes access is issued expressly by the PGA TOUR. Photographers must display an inside/outside the ropes credential in a visible location at all times. This will allow photographers access to the golf course with their photography equipment. Those with inside the ropes access are to be no more than one arm-length inside the ropes. Credentials will be issued to photographers of major daily newspapers, major golf publications, and cameramen (only) of television stations. Credentials may be obtained at the PGA TOUR desk located inside the Media Center.

Inside the ropes access will be issued to writers of major daily newspapers and major golf publications. Credentials may be

obtained at the PGA TOUR desk located inside the Media Center.

Food and Beverage Service

Soft drinks, coffee, water and food will be available to members of the Working Media in the Media Lounge, located in the lower level of the Pavilion. The Media Lounge will open each morning at 8:00 a.m. with a continental breakfast. Lunch will be available between 11:00 a.m. and 2:00 p.m. with snacks available beginning at 4:00 p.m. Note: Only properly credentialed Media will be permitted in the Media Lounge.

Parking

Media parking for the 2024 Memorial Tournament is available in A-Lot.

Tournament Directory

	rournament Directory	
Memorial Tournament Contacts	•	
Jack Nicklaus II	General Chairman	(614) 889-6786
Dan Sullivan	Executive Director	(614) 889-6781
Chris Stiffler	Tournament Administrator	(614) 889-6704
Heather Ditty	Director of Marketing and Community Relations	(614) 889-6786
Elizabeth O'Grady	Manager of Advertising & Creative Services	(614) 889-6811
Tom Sprouse	Director of Communications	(614) 889-6791
Ashley Grimmer	Communications Manager	(513) 349-3389
Trey Herring	Manager of Digital Media	(717) 475-1369
Denise McBride	Tournament Coordinator	(614) 889-6820
Kristina Khalili	Director of Client Activation	(614) 889-6821
Paul Howard	Director of Sales	(614) 889-6759
Ryan Beech	Ticket Office	(614) 889-6812
Mary Peterson	Executive Assistant	(614) 889-6819
Nicholas LaRocca	General Manager, Muirfield Village Golf Club	(614) 889-6800
Chad Mark	Director of Grounds Operations, Muirfield Village Golf Club	(614) 889-6780
Peter Dornisch	Head Golf Professional, Muirfield Village Golf Club	(614) 889-6701
PGA TOUR Contact		
Laura Neal	Senior Vice President Communications	(904) 285-3700
Joel Schuchmann	Vice President Communications	(904) 285-3700
Tracey Veal	Manager, Media Relations	(904) 285-3700
Nationwide Children's Hospital Cont	act	
Donna Teach	Chief Marketing and Communications Officer	(614) 722-4587
Audrey Hasson	Senior Media Relations Strategist	(614) 581-5407
Media Center (Tournament Week)		
Registration Desk	(614) 889-679	1 / 6792 / 6793 / 6794
Scores, Tee Times	(014) 000 010	(614) 889-6791
333.33, .33		(0) 000 0.01

Black & White Logos



- PRESENTED BY -





PRESENTED BY



For more information concerning additional logos contact Tom Sprouse at (614) 899-6791 or tsprouse@tbememorialtournament.com

Notes